

Savanna tree evolutionary ages inform the reconstruction of the paleoenvironment of our hominin ancestors

T. Jonathan Davies, Barnabas Daru, Bezeng Bezeng, Tristan Charles-Dominique, Gareth Hempson, Ronny Kabongo, Olivier Maurin, A. Muthama Muasya, Michelle van Der Bank, William Bond

▶ To cite this version:

T. Jonathan Davies, Barnabas Daru, Bezeng Bezeng, Tristan Charles-Dominique, Gareth Hempson, et al.. Savanna tree evolutionary ages inform the reconstruction of the paleoenvironment of our hominin ancestors. Scientific Reports, 2020, 10 (1), 10.1038/s41598-020-69378-0. hal-02998947

HAL Id: hal-02998947 https://hal.science/hal-02998947

Submitted on 17 Nov 2020

HAL is a multi-disciplinary open access archive for the deposit and dissemination of scientific research documents, whether they are published or not. The documents may come from teaching and research institutions in France or abroad, or from public or private research centers. L'archive ouverte pluridisciplinaire **HAL**, est destinée au dépôt et à la diffusion de documents scientifiques de niveau recherche, publiés ou non, émanant des établissements d'enseignement et de recherche français ou étrangers, des laboratoires publics ou privés.



Distributed under a Creative Commons Attribution 4.0 International License

SCIENTIFIC REPORTS

natureresearch

Check for updates

OPEN Savanna tree evolutionary ages inform the reconstruction of the paleoenvironment of our hominin ancestors

T. Jonathan Davies^{1,2^I}, Barnabas H. Daru³, Bezeng S. Bezeng¹, Tristan Charles-Dominique^{4,5}, Gareth P. Hempson^{6,7}, Ronny M. Kabongo¹, Olivier Maurin⁸, A. Muthama Muasya⁴, Michelle van der Bank¹ & William J. Bond^{4,7⊠}

Ideas on hominin evolution have long invoked the emergence from forests into open habitats as generating selection for traits such as bipedalism and dietary shifts. Though controversial, the savanna hypothesis continues to motivate research into the palaeo-environments of Africa. Reconstruction of these ancient environments has depended heavily on carbon isotopic analysis of fossil bones and palaeosols. The sparsity of the fossil record, however, imposes a limit to the strength of inference that can be drawn from such data. Time-calibrated phylogenies offer an additional tool for dating the spread of savanna habitat. Here, using the evolutionary ages of African savanna trees, we suggest an initial tropical or subtropical expansion of savanna between 10 and 15 Ma, which then extended to higher latitudes, reaching southern Africa ca. 3 Ma. Our phylogenetic estimates of the origin and latitudinal spread of savannas broadly correspond with isotopic age estimates and encompass the entire hominin fossil record. Our results are consistent with the savanna hypothesis of early hominin evolution and reignite the debate on the drivers of savanna expansion. Our analysis demonstrates the utility of phylogenetic proxies for dating major ecological transitions in geological time, especially in regions where fossils are rare or absent or occur in discontinuous sediments.

The emergence of savannas and other tropical grassy biomes has been a topic of intense research interest, not least because it coincides with early hominin evolution. The savanna hypothesis of human evolution suggests that the transition from a predominately arboreal lifestyle in forest to one in open habitats favoured an upright posture and selected for bipedalism along with a shift in diet that necessitated travel over greater distances across the landscape¹. The early support for the savanna hypothesis waned, in part, due to confusion as to the definition of prehistoric savannas—as open grassland or as a grassland-tree mosaic—nonetheless, it continues to influence thinking about the selective landscape that shaped human evolution, and generate large interest in the palaeo-environments of Africa where our ancestors emerged²⁻⁶. However, while our understanding of hominin evolution is continually updated by new fossil finds, the palaeontological reconstruction of the ancient African environment has been greatly limited by the sparse record of fossil bones and palaeosols that capture the signature of these past ecosystems⁷.

¹Department of Botany and Plant Biotechnology, African Centre for DNA Barcoding, University of Johannesburg, Johannesburg 2006, South Africa. ²Departments of Botany, Forest and Conservation Sciences, Biodiversity Research Centre, University of British Columbia, Vancouver, BC V6T, 1Z4, Canada. ³Department of Life Sciences, Texas A&M University-Corpus Christi, Corpus Christi, TX 78412, USA. ⁴Department of Biological Sciences, University of Cape Town, Rondebosch 7701, South Africa. ⁵Xishuangbanna Tropical Botanical Garden, Chinese Academy of Sciences, Center for Integrated Conservation, Community Ecology and Conservation, Menglun 666303, Yunnan, China. ⁶School of Animal, Plant and Environmental Sciences, University of the Witwatersrand, Wits 2050, South Africa. ⁷South African Environmental Observation Network, National Research Foundation, Pretoria 0083, South Africa. ⁸Royal Botanic Gardens, Kew Richmond, Surrey TW9 3DS, UK. ^{Sem}email: j.davies@ubc.ca; william.bond@uct.ac.za

The origin and spread of savannas is thought to be closely linked to the attributes of the C_4 grasses that dominate the herbaceous layer^{8,9}. An influential hypothesis for the spread of the savanna biome suggests that C_4 grasses likely first evolved when atmospheric CO_2 decreased below a threshold of 500 ppm, which was thought to have occurred in the Late Miocene, appearing first at the equator with warm growing season temperatures and progressively moving to higher latitudes with cooler climates^{10,11}. Low CO_2 concentrations and high temperatures during the growing season would have favoured the C_4 photosynthetic pathway, a CO_2 concentrating mechanism, allowing C_4 grasses to thrive relative to C_3 plants¹¹. Subsequent studies suggested that pCO_2 fell below the threshold favouring C_4 photosynthesis in the Oligocene, leading to rejection of the physiological model for a late Miocene origin of savannas¹²⁻¹⁴. However, new proxies support a steep decline in pCO_2 from ~ 7 Ma^{15,16} which again raises the question of whether the timing of savanna origins along a latitudinal gradient is rooted in C_3 versus C_4 photosynthetic physiology.

Much of the evidence for a shift from forests to savannas comes from analyses of carbon isotopes in fossil soils and fossil bones. For example, it is possible to estimate tree cover in savannas from the ratio of C¹³ to C¹² in current and fossil soil carbon². Similarly, the dietary mix of fossil hominins can be traced from carbon isotope analysis¹⁷. Other proxies for reconstructing ancient habitats include pollen, alkanes, and rates of dust deposition into lakes or marine cores^{3,5,6,18}. Together, these proxies are providing increasingly detailed reconstructions of environmental conditions and their variability over the past few million years. However, sites with suitable temporal continuity are few and largely restricted to East Africa. Fossil sites elsewhere in Africa are patchily distributed in space and time, and therefore provide only snapshots of environmental conditions in the past^{3,19}.

Dated phylogenetic trees reconstructed using molecular sequence data and calibrated from the fossil record, offer an alternative source of information, and insights deeper in time. For example, the phylogenetic structure of modern species assemblages can reveal insights into historical biogeography, while the timing of lineage diversification and evolutionary radiations may be linked to shifts in dominant habitat types and climates^{20,21}. New ecological opportunity brought about by dispersal to a new environment, the acquisition of a key innovation, or extinction of a competitor, might trigger adaptive radiations. The appearance of new clades sharing a particular adaptive trait can therefore capture important ecological shifts that might not be detectable in the fossil record^{22,23}.

It would seem reasonable to use phylogenetic methods to date the origin of savannas by dating the origin of C_4 grasses from C_3 ancestors, yet phylogenetic analyses of C_4 grasses²⁴ have placed their evolutionary origin in the Oligocene, ca. 30 Ma ago, and more than 20 Ma before isotopic evidence supporting the spread of savannas^{10,19}. Diverse proxies indicate a steep decline in CO_2 in the early Oligocene¹², consistent with the physiological arguments for the advantages of the C_4 CO₂ concentration mechanism. However, environmental conditions favouring selection for C_4 photosynthesis were not the same as those favouring the assembly and spread of C_4 grassy biomes²⁵: the evolution of the C_4 pathway was a necessary but not sufficient prerequisite. The C_4 pathway appears to have been a preadaptation to the more seasonal, open environments which were to emerge later. The phylogeny of the grasses that define the biome does not, therefore, allow us to date the key ecological transition from closed forests to open grassy ecosystems.

Rather than focus on the age of taxa that define a habitat, the dating of lineages that have diversified within that habitat might better capture information on its origins. For example, epiphytes or lianas, rather than trees, can be used as markers of closed forest: trees create the closed canopy, but epiphytes and lianas that are restricted to forest, provide a much better indicator of the presence and extent of forest habitat²⁶. Predicated on the reasonable assumption that speciation rates correlate with available area²⁷, lineage diversification within a habitat may provide an indicator of its geographical extent. Thus, by dating the radiation of clades tightly associated with a particular biome, we may infer its likely age²⁸. Knowledge on the ecology of radiating clades can additionally provide insights into the environmental context that favoured important ecological and evolutionary transitions. For example, in the Cerrado, a South American C₄ savanna, the evolution of fire-resistance arose multiple times independently within the last 4 to 10 Ma, and suggests a relatively recent, fiery, origin of Cerrado vegetation²⁹. Here we use the evolutionary relationships between savanna and forest trees to explore the origins of African savanna.

Results

Using a well-sampled, time-calibrated phylogenetic tree of the woody flora, we examine the timing of 139 evolutionary splits between savanna trees in Africa as a marker for the age of the savanna biome. Because we are interested in capturing the oldest diversifications, as these will most closely align to the age of the biome, we focus on these older dates. We then project the distribution of branching times on to a map of southern Africa to explore the geographic arrangement in the timing of expansion of the savanna biome across latitudes.

Our results provide unique phylogenetic evidence supporting a latitudinal gradient in the spread of savanna across Africa (Fig. 1). The phylogenetic signature of savanna expansion indicates a southerly progression from more tropical latitudes over several millions of years (slop = 0.28 [s.e. = 0.11], t = 2.59, p < 0.02, from the quantile linear regression on the top 10% oldest savanna tree ages; Fig. 2). One obvious outlier (see Fig. 2), representing the evolutionary split between *Bolusanthus speciosus* and *Pericopsis angolensis* within Fabaceae, was excluded from the quantile regression. Divergence times for this sister pair were likely overestimated because of the relatively poor sampling of closely related species within these clades (see ref.³⁰). In contrast, we observed no obvious gradient in divergence times across latitude for forest trees (slop = 0.08 [s.e. = 0.14], t = 0.55, p = 0.58, from the quantile linear regression on the top 10% oldest forest tree ages; see Supplementary Figure S1, which shows the latitudinal trend in evolutionary splits in forest sister taxa, excluding divergences older than 25 Ma for comparison with Fig. 2). If the latitudinal trend indicating younger ages at higher latitudes was simply a sampling artefact (e.g. a greater sampling of taxa at high latitudes more finely splitting evolutionary branch lengths separating sister species), such bias should be equally apparent in forest and savanna trees. The quantile

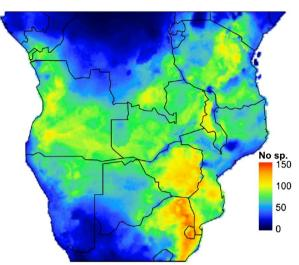
-30

-loepiter -20-

c. Subset average ages

a. Savanna tree average ages

b. Savanna tree richness



d. Subset richness

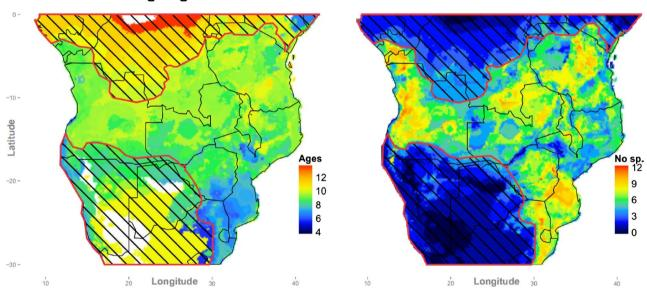


Figure 1. Geographical distribution of splits between savanna sister tree species. (**a**), distribution of mean ages in millions of years for savanna tree evolutionary splits (Supplementary Table 1); (**b**), species richness of savanna trees; (**c**), distribution of savanna tree sister ages estimated from the 90th quantile of evolutionary splits fit to the regression in Fig. 2; and (**d**), richness of savanna tree species used for the estimation in (**c**). Hatched areas correspond to low diversity regions not supporting savanna vegetation (in the south) and under-sampling in the north. Maps were generated in the R statistical computing environment (version 3.2.0; https://www.r-proje ct.org/) using the R library ggplot2 (version 1.0.1; https://ggplot2.tidyverse.org/).

regression through the top 5% oldest ages reveals a similar distinction between latitudinal trends in forest and savanna tree ages (slope = 0.46 [s.e. = 0.14], t = 3.38, p < 0.01 and slope = 0.18 [s.e. = 0.21], t = 0.86, p = 0.39, for savanna and forest trees, respectively), and suggests an older age of savanna trees at the equator, although this estimate is informed by only few divergence times.

In Supplementary Figures S2 and S3 we show data for savanna and forest sister taxa, respectively, calculating mean latitude from ranges truncated at 15° North and excluding evolutionary splits between sister taxa older than 25 Ma (see above). Results are qualitatively similar to those truncating species distributions at the equator, supporting a strong latitudinal gradient in evolutionary splits between savanna trees, with older ages at lower latitudes, but little evidence for any latitudinal trend among forest species.

We found biome membership was significantly phylogenetically conserved (D=0.59, and D=0.57, for forest and savanna biome membership, respectively, where D=1 indicates random phylogenetic structure and D=0matches to a Brownian motion model of trait evolution³¹, indicating that evolutionary transitions between biome type are relatively rare. Thus even if biomes shifted geographically, the composition of lineages that comprise them may have changed little.

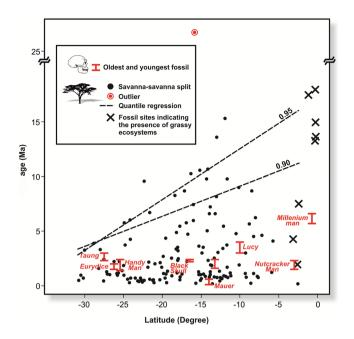


Figure 2. Quantile regression of savanna tree evolutionary splits across latitudes. The dashed lines indicate the 90th and 95th quantiles of divergence times between savanna trees (see "Methods" section), and is referenced to the age of hominin fossils at equivalent latitudes extracted from the literature (Supplementary Table 2). Latitude indicates degrees south. The age and latitude of fossil sites indicating the presence of grassy ecosystems (data from ref.³² and included in Supplementary Table 3) shown with X's, and highlight the sparsity of fossil data at higher latitudes.

Our analysis indicates a best estimate of tropical savanna age of ca. 10–15 Ma, while at 30° S the savanna biome may date back to only ca. 3 Ma. Nonetheless, we recognise that there is uncertainty in our age estimates, reflecting phylogenetic uncertainty in phylogenetic node calibrations. Supplementary Figures S4 and S5 show the 95% Highest Posterior Density (HPD) intervals for divergence times between savanna trees (from ranges truncated at the equator and 15° North, respectively). Fitted lines are through the 10% quantile of the mean HPD (black) upper 95% HPD (red) and lower 5% HPD (blue). These figures suggest that tropical savanna could be as old as 20 + Ma, and as young as ~ 1–2 Ma. The latter estimate is highly implausible given current knowledge of the fossil record, and both upper and lower extremes do not reflect the true distribution of evolutionary splits represented by any single phylogenetic reconstruction (i.e. no one reconstructed phylogeny encompasses the plotted variation in evolutionary splits), but rather sample the maximum and minimum estimates of evolutionary splits between sister taxa across the entire posterior distribution of dated phylogenies, and we present them here simply to bracket the bounds of age estimates, and to illustrate the robustness of the latitudinal gradient in savanna age.

Discussion

Using evolutionary divergence times between savanna trees, we infer a latitudinal gradient in the age of the savanna biome in Africa. Our best estimates of subtropical savanna ages suggest a date of biome expansion between 10 and 15 Ma, while more southerly savanna has origins that may be no older than 3–4 Ma. Our results also match closely to fossil evidence supporting dates for the first appearance of grassy ecosystems at tropical to subtropical latitudes around this time. In East Africa, earliest evidence of grasslands dates to between 15 and 17.5 Ma [see ref³² and citations therein], with a transition to C₄ dominated grassland from 10 Ma³³. While pockets of C₄ grassland may have existed prior to this latter date, there was a general transition towards an increasing proportion of C₄ to C₃ grasses from 10 Ma to present³⁴, which likely reflected a more extensive shift to C₄ grasslands across East and Southern Africa³².

The large-scale vegetation change from forest to savanna would have triggered major evolutionary shifts in faunal communities and perhaps facilitated hominin evolution of bipedalism (suggesting ground-living *vs.* treeclimbing in apelike hominins), and larger brains, precipitating the development of speech, use of fire, stone tool making, and hunting³⁵. Although our analysis provides no direct evidence linking early hominin evolution to the spread of savanna, it is notable that our savanna age estimates match closely to the hominin fossil record (Fig. 2), which shows oldest lineages, with ages going back to 6–7 Ma, near the equator, and younger lineages arising at higher latitudes, as suggested by the fossil deposits in South Africa from about 2 Ma and coincident with the extraordinary recent discovery of at least 15 *Homo naledi* individuals in the Dinaledi Chamber, which, although not yet geologically dated, appear to be younger than 1 Ma based on a phylogenetic 'morphological clock'³⁶.

Cerling et al.¹⁰ predicted that savannas arose earliest in the tropics and only later at higher latitudes from the photosynthetic response of C_3 and C_4 plants to temperature and partial pressure of CO_2 (pCO_2). With continued decline of pCO_2 from the Late Miocene, C_4 grass photosynthesis would be favoured over C_3 plants by lower growing season temperatures in cooler southern latitudes¹¹. While there is some support for this pattern, the fossil

record does not provide sufficient details to detect evidence for a latitudinal gradient in the spread of savannas to southern Africa¹⁹. We here infer the age of African savanna by examining the evolutionary splits between tree species that likely diverged in the savanna biome, and derive age estimates broadly consistent with Cerling et al.'s¹⁰ original prediction on savanna spread.

Phylogenetic data offer a valuable source of information on past environments in Africa that complements that from the fossil record. Fossils provide detailed point information, whereas phylogenetic data are spatially and temporally extensive, but nonetheless rely on accurately dated and identified fossils for calibration. Importantly, however, while we calibrate our phylogeny using the fossil record, the fossil calibrations are not restricted to fossils from Africa but are informed by the global angiosperm fossil record and our Bayesian posterior distribution of node ages simultaneously integrates across multiple calibration points, providing more reliable estimates than any single data point.

Phylogenetic approaches additionally allow us to step through evolutionary time (see ref.³⁷), and thus infer time sequence in the latitudinal expansion of savanna, independent from, although consistent with, isotopic evidence. The timing of origin of lineages with particular adaptations, such as the underground lifeform of trees in fire maintained savannas³⁸, can also reveal the ecological context within which early hominin evolution played out. A natural extension would be to explore other signature clades, which, when calibrated using different fossils, could provide independent lines of evidence. For example, different elements of the biota characterizing the African savanna (e.g., spiny plants³⁹, bovids⁴⁰, carnivores⁴¹), have diversified since the mid Miocene, contemporaneous with our tree ages. Our focus on trees here provides a broad-brush approach to the origin and spread of savanna. With the addition of better resolved and dated phylogenies, we may gain further insights into our prehistory.

Methods

Phylogenetic and spatial data. We focused on the woody plants of sub-Saharan Africa, and sample all the major lineages of southern African trees, following recent taxonomic rearrangements (notably, the quintessentially African genus *Acacia* is now recognised as polyphyletic and African *Acacia* are included in our dataset as two separate genera, *Senegalia* and *Vachellia*, following ref.⁴²). Phylogenetic relationships and divergence times were extracted from the dated phylogenetic tree of Charles-Dominique and colleagues³⁹, sampling over 1800 of the *ca*. 2000 woody taxa of sub-Saharan Africa. This phylogenetic hypothesis was generated using DNA sequences for the core plant barcodes *matK* and *rbcL* using maximum likelihood (ML) and Bayesian inference. The ML analysis was run in raxmlGUI⁴³, enforcing topological constraint based on an APG III backbone in Phylomatic⁴⁴. Branch lengths were made proportional to time using BEAST⁴⁵ assuming an uncorrelated lognormal distribution for the molecular clock model and 20 secondary calibration points obtained from ref.⁴⁶ as minimum age constraints. Full details are provided in refs.³⁸ and³⁹.

Species range maps were obtained from ref.³⁸, and represent outputs from MaxEnt⁴⁷ species distribution models fitted to point data from the African plants database (https://www.ville-ge.ch/cjb/) supplemented by records from the Naturalis Biodiversity Center (https://www.naturalis.nl/) and the Global Biodiversity Information Facility (GBIF; https://www.gbif.org). The MaxEnt presence-absence maps were estimated from the 19 WorldClim⁴⁸ bioclimatic variables using the equal training sensitivity and specificity threshold⁴⁹ and imposing spatial filters to account for geographically restricted ranges, following ref.⁵⁰.

Because our focus here was on the southward expansion of savanna from the tropics and geographical sampling is increasingly sparse as we move to northern latitudes, we truncated species distributions at the equator. We evaluate sensitivity of our analyses by changing this latitudinal threshold to match distribution data from ref.³⁹ (see below), but note that more northerly distributions have generally been less well sampled.

Taxa were coded as primarily associated with one of three broad habitat types: savanna, forest and fynbos, using regional floras and expert knowledge (see ref. 38). Savannas were defined as tree–grass mixtures where C_4 grasses form a near-continuous herbaceous layer which is absent from forest⁵¹.

Statistical analysis. It is not straightforward to assess the directionality of an evolutionary split between forest and savanna trees across the forest-savanna boundary without information on the ancestral state; therefore, we identified early lineage diversification events that likely occurred within the savanna biome by considering only splits in which both sister lineages were savanna trees and extracted their divergence times. The phylogenetic positions of savanna sister pairs are shown in Supplementary Figures S6. We assume the sister pair divergence most likely occurred within the habitat type in which they are both present (i.e., savanna species pairs diverged in the savanna biome). The maximum age between sister pairs thus represents a minimum date for the age of the biome. Younger divergences observed within this time frame would not invalidate the age estimate for the biome, indeed we might predict multiple evolutionary splits between taxa that span the age of the biome must be at least this old for us to observe an evolutionary divergence between taxa restricted to the biome). To evaluate potential bias in sampling, we repeated the process for forest sister pairs. Because the forest habitat type is ancient, we should not detect any strong trend in the age of forest sister pairs with latitude.

We explored the relationship between latitude (mean of the two species latitudinal distribution ranges) and age of splits between savanna trees using quantile linear regression in the R package quantreg⁵². When we had data on the geographic distribution for only one of the species in a sister pair, we used the mean latitudinal position of that species in our model. The quantile linear regression was performed on the top 10% and 5% of oldest ages as the young splits are uninformative about the first spread of savannas (see above). We tested the regression by Markov chain marginal bootstrapping (999 permutations) and used the model coefficients to infer the timing of savanna establishment.

We believe our approach, focussing on divergence times between sister taxa, has multiple strengths: (1) the relative young age of the savanna has typically not provided sufficient time for tree species to radiate within the biome, thus the sample size of such 'savanna clades' would be small. While some clades have radiated spectacularly within some biomes in southern Africa, even these remarkable evolutionary events tend to play-out over time spans that may be greater than the age of the savanna biome (e.g. see refs⁵³ and⁵⁴). (2) By focussing on sister taxa we avoid the necessity of inferring ancestral states (i.e. biome affinity) for clades, which is not straightforward and often associated with large uncertainty. (3) Our phylogeny, which is the largest reconstructed phylogeny for African woody taxa, is obviously incomplete; woody taxa are not a monophyletic group, and as we move towards the root of the phylogeny clades are more likely to include species that occur outside Africa, and which are therefore not included in our sample. By contrast, we are fairly confident that the sister pairs we identify represent true sister pairs. Nonetheless, we also recognise limitations to a sister-taxon approach. Divergence times between extant sister pairs can be influenced by both speciation and extinction (extinction of a sister taxon can draw back divergence times to the most recent common ancestor of extant taxa). Although for our purposes, here, this distinction is not important unless the probability of a sister taxon going extinct varies both across latitude and between forest and savanna trees. It is also possible that by focussing on sister taxa, we miss information on diversification events deeper in the tree. However, if the signature of savanna-mediated diversification was deeper in the phylogeny, we would not expect to see any latitudinal signature in sister taxa ages, thus, this provides a reasonable null expectation to test in our analysis.

Our analysis additionally assumes that species present-day distributions provides a meaningful approximation of their historical origins. It has been suggested that the paleoclimate of southern Africa was been relatively stable through the Quaternary⁵⁵, with larger climatic shifts, such as those associated with changes in the Benguela Current upwelling system⁵⁶, occurring over the evolutionary time spans of our data, and are likely part of the explanation for the patterns we observe. To explore evolutionary lability in biome affinity, we recoded each biome type as a binary variable, estimated strength of phylogenetic niche conservatism in biome membership using the D-statistic³¹, a measure of phylogenetic signal in a binary trait, and tested significance using permutations (n = 1000).

The geographical distribution of evolutionary split ages was projected by overlaying species distributions on a $0.1^{\circ} \times 0.1^{\circ}$ grid, and weighting cells by the mean divergence time of overlapping species. The value of each map cell therefore represents the average evolutionary age of the savanna sisters species with ranges that overlap with it.

Received: 3 March 2020; Accepted: 31 March 2020 Published online: 24 July 2020

References

- Domínguez-Rodrigo, M. Is the "Savanna Hypothesis" a dead concept for explaining the emergence of the earliest hominins?. Curr. Anthropol. 55, 59–81 (2014).
- 2. Cerling, T. E. et al. Woody cover and hominin environments in the past 6 million years. Nature 476, 52-56 (2011).
- 3. Potts, R. Hominin evolution in settings of strong environmental variability. Q. Sci. Rev. 73, 1–13 (2013).
- Magill, C. R., Ashley, G. M. & Freeman, K. H. Ecosystem variability and early human habitats in eastern Africa. Proc. Natl Acad. Sci. USA 110, 1167–1174 (2013).
- 5. Levin, N. E. Environment and climate of early human evolution. *Annu. Rev. Earth Planet. Sci.* **43**, 405–429 (2015).
- 6. Uno, K. T., Polissar, P. J., Jackson, K. E. & deMenocal, P. B. Neogene biomarker record of vegetation change in eastern Africa. *Proc. Natl Acad. Sci. USA* **113**, 6355–6363 (2016).
- Jacobs, B. F. Paleobotanical studies from tropical Africa: relevance to the evolution of forest, woodland, and savannah biomes. *Phil. Trans. R. Soc. B* 359, 1573–1583 (2004).
- 8. Beerling, D. J. & Osborne, C. P. The origin of the savanna biome. Glob. Chang. Biol. 12, 2023-2031 (2006).
- 9. Bond, W. J. What limits trees in C₄ grasslands and savannas?. *Annu. Rev. Ecol. Evol. Syst.* **39**, 641–659 (2008).
- 10. Cerling, T. E. et al. Global vegetation change through the Miocene/Pliocene boundary. Nature 389, 153-158 (1997).
- 11. Ehleringer, J. R., Cerling, T. E. & Helliker, B. R. C₄ photosynthesis, atmospheric CO₂, and climate. *Oecologia* **112**, 285–299 (1997).
- Beerling, D. J. & Royer, D. L. Convergent cenozoic CO₂ history. *Nat. Geosci.* 4, 418–420 (2011).
 Pagani, M., Zachos, J. C., Freeman, K. H., Tipple, B. & Bohaty, S. Marked decline in atmospheric carbon dioxide concentrations during the Paleogene. *Science* 309, 600–603 (2005).
- Pagani, M., Freeman, K. H. & Arthur, M. A. Late Miocene atmospheric CO2 concentrations and the expansion of C4 grasses. Science 285, 876–879 (1999).
- 15. Bolton, C. T. et al. Decrease in coccolithophore calcification and CO2 since the middle Miocene. Nat. Commun. 7, 10284 (2016).
- 16. Herbert, T. D. et al. Late Miocene global cooling and the rise of modern ecosystems. Nat. Geosci. 9, 843–847 (2016).
- 17. Sponheimer, M. et al. Isotopic evidence of early hominin diets. Proc. Natl Acad. Sci. USA 110, 10513–10518 (2013).
- 18. Feakins, S. J. et al. Northeast African vegetation change over 12 my. Geology 41, 295–298 (2013).
- Ségalen, L., Lee-Thorp, J. A. & Cerling, T. E. Timing of C₄ grass expansion across sub-Saharan Africa. J. Hum. Evol. 53, 549–559 (2007).
- Pennington, R. T., Cronk, Q. C. B. & Richardson, J. A. Introduction and synthesis: plant phylogeny and the origin of major biomes. *Phil. Trans. R. Soc. B.* 359, 1455–1464 (2004).
- Pennington, R. T., Richardson, J. E. & Lavin, M. Insights into the historical construction of species-rich biomes from dated plant phylogenies, neutral ecological theory and phylogenetic community structure. *New Phytol.* 172, 605–616 (2006).
- 22. Bytebier, B., Antonelli, A., Bellstedt, D. U. & Linder, H. P. Estimating the age of fire in the Cape flora of South Africa from an orchid phylogeny. *Proc. R. Soc. B* 278, 188–195 (2010).
 - Crisp, M. D., Burrows, G. E., Cook, L. G., Thornhill, A. H. & Bowman, D. M. Flammable biomes dominated by eucalypts originated at the Cretaceous-Palaeogene boundary. *Nat. Comm.* 2, 193 (2011).
 - Vicentini, A., Barber, J. C., Aliscioni, S. S., Giussani, L. M. & Kellogg, E. A. The age of the grasses and clusters of origins of C₄ photosynthesis. *Glob. Chang. Biol.* 14, 2963–2977 (2008).
 - 25. Scheiter, S. et al. Fire and fire-adapted vegetation promoted C4 expansion in the Late Miocene. New Phytol. 195, 653-666 (2012).
- Ramírez, S. R., Gravendeel, B., Singer, R. B., Marshall, C. R. & Pierce, N. E. Dating the origin of the Orchidaceae from a fossil orchid with its pollinator. *Nature* 448, 1042–1045 (2007).

- 27. Losos, J. B. & Schluter, D. Analysis of an evolutionary species-area relationship. Nature 408, 847-850 (2000).
- Linder, H. P. & Verboom, G. A. The evolution of regional species richness: the history of the southern African flora. Annu. Rev. Ecol. Evol. Syst. 46, 393–412 (2015).
- Simon, M. F. et al. Recent assembly of the Cerrado, a neotropical plant diversity hotspot, by in situ evolution of adaptations to fire. Proc. Natl Acad. Sci. USA 106, 20359–20364 (2009).
- Cardoso, D. et al. A molecular-dated phylogeny and biogeography of the monotypic legume genus Haplormosia, a missing African branch of the otherwise American-Australian Brongniartieae clade. Mol. Phylogenet. Evol. 107, 431–442 (2017).
- Fritz, S. A. & Purvis, A. Selectivity in mammalian extinction risk and threat types: a new measure of phylogenetic signal strength in binary traits. *Conserv. Biol.* 24, 1042–1051 (2010).
- 32. Linder, H. P. East African Cenozoic vegetation history. Evol. Anthropol. 26, 300-312 (2017).
- Retallack, G. J. Middle Miocene fossil plants from Fort Ternan (Kenya) and evolution of African grasslands. Paleobiology 18, 383-400 (1992).
- Uno, K. T. et al. Late Miocene to Pliocene carbon isotope record of differential diet change among East African herbivores. Proc. Natl. Acad. Sci. USA 108, 6509–6514 (2011).
- 35. Dart, R. A. Australopithecus africanus: the man-ape of South Africa. Nature 115, 195-199 (1925).
- Dembo, M. et al. The evolutionary relationships and age of Homo naledi: An assessment using dated Bayesian phylogenetic methods. J. Hum. Evol. 97, 17–26 (2016).
- Davies, T. J. & Buckley, L. B. Phylogenetic diversity as a window into the evolutionary and biogeographic histories of present-day richness gradients for mammals. *Phil. Trans. R. Soc. B* 366, 2414–2425 (2011).
- 38. Maurin, O. et al. Savanna fire and the origins of the 'underground forests' of Africa. New Phytol. 204, 201-214 (2014).
- Charles-Dominique, T. *et al.* Spiny plants, mammal browsers, and the origin of African savannas. *Proc. Natl Acad. Sci. USA* 113, E5572–E5579 (2016).
- 40. Bibi, F. A multi-calibrated mitochondrial phylogeny of extant Bovidae (Artiodactyla, Ruminantia) and the importance of the fossil record to systematics. *BMC Evol. Biol.* **13**, 166 (2013).
- 41. Nyakatura, K. & Bininda-Emonds, O. Updating the evolutionary history of Carnivora (Mammalia): a new species-level supertree complete with divergence time estimates. *BMC Biol.* **10**, 12 (2012).
- Kyalangalilwa, B., Boatwright, J. S., Daru, B. H., Maurin, O. & van der Bank, M. Phylogenetic position and revised classification of Acacia s.l. (Fabaceae: Mimosoideae) in Africa, including new combinations Vachellia and Senegalia. *Bot. J. Linn. Soc.* 172, 500–523 (2013).
- 43. Silvestro, D. & Michalak, I. raxmlGUI: a graphical front-end for RAxML. Org. Divers. Evol. 12, 335–337 (2012).
- 44. Webb, C. O. & Donoghue, M. J. Phylomatic: tree assembly for applied phylogenetics. Mol. Ecol. Notes 5, 181-183 (2005).
- Drummond, A. J., Suchard, M. A., Xie, D. & Rambaut, A. Bayesian Phylogenetics with BEAUti and the BEAST 1.7. *Mol. Biol. Evol.* 29, 1969–1973 (2012).
- 46. Bell, C. D., Soltis, D. E. & Soltis, P. S. The age and diversification of the angiosperms re-revisited. Am. J. Bot. 97, 1296–1303 (2010).
- 47. Phillips, S. J. et al. Maximum entropy modeling of species geographic distributions. Ecol. Model. 190, 231-259 (2006).
- Hijmans, R. J., Cameron, S. E., Parra, J. L., Jones, P. G. & Jarvis, A. Very high resolution interpolated climate surfaces for global land areas. *Int. J. Climatol.* 25, 1965–1978 (2005).
- Liu, C., Berry, P. M., Dawson, T. P. & Pearson, R. G. Selecting thresholds of occurrence in the prediction of species distributions. *Ecography* 28, 385–393 (2005).
- Blach-Overgaard, A., Svenning, J. C., Dransfield, J., Greve, M. & Balslev, H. Determinants of palm species distributions across Africa: the relative roles of climate, non-climatic environmental factors, and spatial constraints. *Ecography* 33, 380–391 (2010).
- 51. Ratnam, J. et al. When is a 'forest' a savanna, and why does it matter?. Glob. Ecol. Biogeogr. 20, 653-660 (2011).
- 52. Koenker, R. quantreg: Quantile Regression. R package version 5.05 (https://CRAN.R-project.org/package=quantreg, 2013).
- Richardson, J. E. *et al.* Rapid and recent origin of species richness in the Cape flora of South Africa. *Nature* 412, 181–183 (2001).
 Verboom, G. A. *et al.* Origin and diversification of the Greater Cape flora: ancient species repository, hot-bed of recent radiation, or both?. *Mol. Phylog. Evol.* 51, 44–53 (2009).
- Dynesius, M. & Jansson, R. Evolutionary consequences of changes in species' geographical distributions driven by Milankovitch climate oscillations. Proc. Natl Acad. Sci. USA 97, 9115–9120 (2000).
- 56. deMenocal, P. B. African climate change and faunal evolution during the Pliocene-Pleistocene. *Earth Planet. Sci. Lett.* **220**, 3–24 (2004).

Acknowledgements

We thank the Government of Canada through Genome Canada and the Ontario Genomics Institute (2008-OGI-ICI-03), and the University of Johannesburg (Analytical Facility) for financial support.

Author contributions

W.J.B. and T.J.D. designed the study, B.H.D., B.S.B, G.P.H., R.M.K., O.M., A.M.M. and M.v.d.B. helped with data processing, and T.J.D., B.H.D. and T.C.-D. performed the analyses. W.J.B., B.H.D. and T.J.D. wrote the manuscript with substantial contributions from all authors.

Competing interests

The authors declare no competing interests.

Additional information

Supplementary information is available for this paper at https://doi.org/10.1038/s41598-020-69378-0.

Correspondence and requests for materials should be addressed to T.J.D. or W.J.B.

Reprints and permissions information is available at www.nature.com/reprints.

Publisher's note Springer Nature remains neutral with regard to jurisdictional claims in published maps and institutional affiliations.

Open Access This article is licensed under a Creative Commons Attribution 4.0 International License, which permits use, sharing, adaptation, distribution and reproduction in any medium or format, as long as you give appropriate credit to the original author(s) and the source, provide a link to the Creative Commons license, and indicate if changes were made. The images or other third party material in this article are included in the article's Creative Commons license, unless indicated otherwise in a credit line to the material. If material is not included in the article's Creative Commons license and your intended use is not permitted by statutory regulation or exceeds the permitted use, you will need to obtain permission directly from the copyright holder. To view a copy of this license, visit http://creativecommons.org/licenses/by/4.0/.

© The Author(s) 2020