

Volume uncertainty of (7) Iris shape models from disc-resolved images

G. Dudziński, E. Podlewska-Gaca, P. Bartczak, S. Benseguane, M. Ferrais, L. Jorda, J. Hanuš, P. Vernazza, N. Rambaux, B. Carry, et al.

▶ To cite this version:

G. Dudziński, E. Podlewska-Gaca, P. Bartczak, S. Benseguane, M. Ferrais, et al.. Volume uncertainty of (7) Iris shape models from disc-resolved images. Monthly Notices of the Royal Astronomical Society, 2020, 499 (3), pp.4545-4560. 10.1093/mnras/staa3153. hal-02988321

HAL Id: hal-02988321

https://hal.science/hal-02988321

Submitted on 29 Mar 2021

HAL is a multi-disciplinary open access archive for the deposit and dissemination of scientific research documents, whether they are published or not. The documents may come from teaching and research institutions in France or abroad, or from public or private research centers.

L'archive ouverte pluridisciplinaire **HAL**, est destinée au dépôt et à la diffusion de documents scientifiques de niveau recherche, publiés ou non, émanant des établissements d'enseignement et de recherche français ou étrangers, des laboratoires publics ou privés.

Downloaded from https://academic.oup.com/mnras/article/499/3/4545/5923576 by CNRS user on 29 March 202

Advance Access publication 2020 October 14

Volume uncertainty of (7) Iris shape models from disc-resolved images

G. Dudziński, ^{1★} E. Podlewska-Gaca, ¹ P. Bartczak, ¹ S. Benseguane, ² M. Ferrais, ³ L. Jorda, ³ J. Hanuš ⁶, ⁴

P. Vernazza, N. Rambaux, B. Carry, F. Marchis, M. Marsset, M. Viikinkoski, M. Brož, M. Brož, M. Brož, M. Brož, M. Brož, M. Brož, B. Carry, F. Marchis, M. Marsset, M. Viikinkoski, M. Brož, M. B

R. Fetick, A. Drouard, T. Fusco, M. Birlan, 5,10 E. Jehin, J. Berthier, J. Castillo-Rogez, 12

F. Cipriani, ¹³ F. Colas, ⁵ C. Dumas, ¹⁴ A. Kryszczynska, ¹ P. Lamy, ¹⁵ H. Le Coroller, ³ A. Marciniak, ¹

T. Michalowski, P. Michel, T. Santana-Ros, 16,17 P. Tanga, F. Vachier, A. Vigan, O. Witasse 14 and B. Yang¹⁸

Accepted 2020 October 2. Received 2020 September 30; in original form 2020 July 16

ABSTRACT

High angular resolution disc-resolved images of (7) Iris collected by VLT/SPHERE instrument are allowed for the detailed shape modelling of this large asteroid revealing its surface features. If (7) Iris did not suffer any events catastrophic enough to disrupt the body (which is very likely) by studying its topography, we might get insights into the early Solar system's collisional history. When it comes to internal structure and composition, thoroughly assessing the volume and density uncertainties is necessary. In this work, we propose a method of uncertainty calculation of asteroid shape models based on light curve and adaptive optics (AO) images. We apply this method on four models of (7) Iris produced from independent Shaping Asteroids using Genetic Evolution and All-Data Asteroid Modelling inversion techniques and multiresolution photoclinometry by deformation. Obtained diameter uncertainties stem from both the observations from which the models were scaled and the models themselves. We show that despite the availability of high-resolution AO images, the volume and density of (7) Iris have substantial error bars that were underestimated in the previous studies.

Key words: instrumentation: adaptive optics – methods: numerical – techniques: photometric – minor planets, asteroids: individual: (7) Iris.

1 INTRODUCTION

In 2017, asteroid (7) Iris was observed by the VLT/ SPHERE/ ZIMPOL instrument (Hanuš et al. 2019) as part of an ESO Large program (Vernazza et al. 2018). Because of the angular resolution of ~20 mas at 600 nm (Schmid et al. 2017) and the large diameter of the target ($D \sim 200 \, \mathrm{km}$), the adaptive optics (AO) images had a spectacular resolution of 2.35 km per pixel. They did not only reveal the global shape of the body, but also some topographic features like large craters. The 2017 data supported by AO images and light curves from previous years yielded a detailed 3D shape model (Hanuš et al. 2019) using All-Data Asteroid Modelling (ADAM) algorithm (Viikinkoski, Kaasalainen & Durech 2015). This model's volume

¹Astronomical Observatory Institute, Faculty of Physics, Adam Mickiewicz University, Stoneczna 36, PL-60-286 Poznań, Poland

²LGL-TPE, UMR 5276, CNRS, Claude Bernard Lyon 1 University, ENS Lyon, F-69622 Villeurbanne Cedex, France

³Aix Marseille Université, CNRS, CNES, Laboratoire d'Astrophysique de Marseille, F-13388 Marseille cedex 13, France

⁴Institute of Astronomy, Charles University, Prague, V Holešovičkách 2, CZ-18000 Prague 8, Czech Republic

⁵IMCCE, CNRS, Observatoire de Paris, PSL Université, Sorbonne Université, F-75014 Paris, France

⁶Université Côte d'Azur, Observatoire de la Côte d'Azur, CNRS, Laboratoire Lagrange, F-06364 NICE Cedex 4, France

⁷SETI Institute, Carl Sagan Center, 189 Bernado Avenue, Mountain View, CA 94043, USA

⁸Department of Earth, Atmospheric and Planetary Sciences, MIT, 77 Massachusetts Avenue, Cambridge, MA 02139, USA

⁹Mathematics and Statistics, Tampere University, FI-33720 Tampere, Finland

¹⁰Astronomical Institute of the Romanian Academy, 5-Cuțitul de Argint, 040557 Bucharest, Romania

¹¹Space sciences, Technologies and Astrophysics Research Institute, Université de Liège, Allée du 6 Août 17, B-4000 Liège, Belgium

¹² Jet Propulsion Laboratory, California Institute of Technology, 4800 Oak Grove Drive, Pasadena, CA 91109, USA

¹³ European Space Agency, ESTEC - Scientific Support Office, Keplerlaan 1, Noordwijk NL-2200 AG, The Netherlands

¹⁴TMT Observatory, 100 W. Walnut Street, Suite 300, Pasadena, CA 91124, USA

¹⁵Laboratoire Atmosphères, Milieux et Observations Spatiales, CNRS & UVSQ, 11 Bd d'Alembert, F-78280 Guyancourt, France

¹⁶Departamento de Fisica, Ingeniería de Sistemas y Teoría de la Señal, Universidad de Alicante, E-03690 Alicante, Spain

¹⁷Institut de Ciències del Cosmos (ICCUB), Universitat de Barcelona (IEEC-UB), Martí Franquès 1, E-08028 Barcelona, Spain

¹⁸European Southern Observatory (ESO), Alonso de Cordova 3107, 1900 Casilla Vitacura, Santiago, Chile

^{*} E-mail: g.dudzinski@amu.edu.pl

together with an average of mass estimates from the literature yields a density of $2.7 \pm 0.3 \, \mathrm{g \, cm^{-3}}$, which is consistent with LL ordinary chondrites, which match Iris' surface composition (Vernazza et al. 2014). The identification of a large excavation near the equator of the body indicates a large collision in the past, however, no asteroid family has yet been associated with (7) Iris.

Still, the 2017 AO images were obtained only under a single aspect angle, i.e. $\sim 150^{\circ}$, showing only the Southern hemisphere. Other AO images of Iris collected in previous years either covered roughly the same region or had much worse resolution. The global shape of the model, hence the volume and density estimates, could be affected by the fact that major parts of the body might have been poorly represented in the data. It is hard to judge the reliability of the density value reported by Hanuš et al. (2019) given that its uncertainty is based only in mass estimation uncertainty.

The method we use for calculating uncertainties of physical parameters of asteroid models, including volume, has been proposed by Bartczak & Dudziński (2019). However, the later study dealt only with visual disc-integrated photometry. The authors concluded that the least known parameter of light curve-based models is the extent of the body along the spin axis (i.e. z-scale), which has a huge impact on the volume estimate. The success of determining this parameter strongly depends on the coverage of aspect angles in supplementary absolute disc-integrated or disc-resolved observations.

Adding to the already impressive pool of AO images of (7) Iris, especially the ones that revealed surface features, the ESO Large programme allocated additional observation time in 2019. Although the resolution achieved in that campaign was not as spectacular as in 2017, observations were carried under a different aspect angle of close to 20°. This new data led to the creation of new models using ADAM, Shaping Asteroids using Genetic Evolution (SAGE; Bartczak & Dudziński 2018) and Multiresolution Photoclinometry by Deformation (MPCD; Capanna et al. 2013; Jorda et al. 2016) methods. The SAGE method has been extended in this work to incorporate AO images alongside light curves. In addition, the uncertainty assessment method presented in Bartczak & Dudziński (2019) has also been modified to include disc-resolved data, thus enabling to test (7) Iris models created independently with all three methods. As a result, the volume error bars reported here offer new insights into the density of this large asteroid.

In Section 2, we describe the methods used to assess the uncertainty and calculate the size of the shape models based on AO images. Section 3 describes the light-curve observations used in this study and images obtained with VLT/SPHERE instrument. The uncertainties in the shape model, sizes, and densities are presented in Section 4, which is followed by the conclusions in Section 5.

2 METHODS

2.1 SAGE method extension

For the purposes of this study, the SAGE algorithm (Bartczak & Dudziński 2018) has been extended to include AO images alongside light curves. Using genetic algorithm, the method gradually forms the resultant shape and spin state. The discrepancy between the synthetic data (created based on intermediate models) and observations expressed in root-mean-square deviaiton (RMSD) value is used as the measure of fitness in the modelling procedure.

Combining two types of observations (light curves and AO images) in one minimalization procedure is challenging due to the existence of two separate criteria: $RMSD_{LC}$ in magnitudes and $RMSD_{AO}$ in pixels. In order to combine the two, the observations' weighting

procedure of SAGE method has been modified. In short, for every observation obtained with a given technique, a minimal value of the fit found in the history of a model's evolution is stored and used to calculate a weighting factor for normalization. After normalization, a single fitness function can be used in the evolution process.

2.2 Uncertainty assessment

The method for uncertainty assessment used in this work is a direct extension of the one presented in Bartczak & Dudziński (2019). It was augmented with a module for comparing AO images with asteroids' shape models, and the uncertainty calculation procedure has been updated.

In brief, the method is a modelling-technique independent sensitivity analysis of an asteroid model's parameters: shape, pole, rotational period, and rotational phase at the reference epoch. It transforms deterministic model into a stochastic one by introducing random changes to the model's parameters yielding a uniform population of clones. The vertices of the shape are moved inwards or outwards in a range between 0.5 and 1.5 of the nominal distance to the center of a model, whereas the pole's longitude and latitude are modified up to 30°. Then, some fraction of the clones is either accepted or rejected based on the confidence level of the nominal model. Parameters' uncertainty values are then calculated from the range of values found in the accepted clones population. This population also serves as the basis for determining the size of a model by taking into account both observations' and model's uncertainties in result offering volume and density with reliable errorbars.

The confidence level is a single number when one type of data is used, e.g. light curves. When more types of observations are added to the pool, for each type t a confidence level \mathcal{E}^t is calculated separately in the following way:

$$\mathcal{E}^t = \frac{RMSD_{\text{ref}}^t}{\sqrt{N^t - n}},\tag{1}$$

where $RMSD_{ref}^t$ stands for the root-mean-square deviation of datatype t for the nominal model, N the number of observations, and n the number of model's degrees of freedom, i.e. number of parameters. For the clone to be accepted it has to satisfy the following equation for each datatype t:

$$RMSD_c^t \leqslant RMSD_{ref}^t + \mathcal{E}^t, \tag{2}$$

where $RMSD_c^l$ is the root-mean-squre deviation of a particular clone. The AO images were converted into binary form, i.e. pixel values are set either at 0 for the background, or 1 where the target is visible. The binary images were created by thresholding operation with iterative procedure implemented in IMAGEI¹ image processing software, and based on ISODATA algorithm (Ridler & S. 1978).

The corresponding synthetic per clone images were made by rendering a computer-generated scene simulating observations' viewing and illumination geometries. These images are also binary. That way, during the comparison, the whole emphasis is put on the silhouettes while ignoring the flux changes on the surface of the body, which can be strongly affected by the deconvolution procedure, small and unknown local topographic features beyond the image resolution, and by the choice of the scattering law in synthetic images.

For more technical details of the method, please refer to section 4 in Bartczak & Dudziński (2019).

¹https://imagej.net

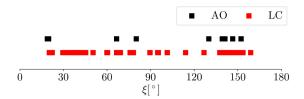


Figure 1. The coverage of aspect angles ξ of (7) Iris for the sets of used light curves (in red) and AO images (in black). Nominal pole solutions were used in calculations.

2.3 Size determination

Once a population of accepted clones is created, its members can be used to determine the size of the target. One size measurement is performed by comparing a synthetic image based on a accepted clone with an AO image. The synthetic image is scaled and moved in x and y axes in search of the best fit, i.e. the smallest number of pixels that have different values on both images. The obtained model projection's scale in pixels combined with the distance to the target yields a mesh with vertex positions expressed in physical units. The volume of a scaled mesh is then used to determine its equivalent sphere diameter D, i.e. the diameter of a sphere with the same volume. The collection of diameters of all the accepted clones for all of the AO images gives a range of diameters that target body could have.

2.4 Observations' weighting

Each clone-image pair has a different size associated with it. Images have varied resolutions (expressed in km per pixel) and different clone shapes will yield different results. Moreover, observations have been obtained under different geometries showing different parts of the body. To get the final diameter, a weighting procedure based on image resolution and aspect angle is introduced.

In the set of images \mathcal{I} , an *i*th image has been taken under ξ_i aspect angle with a resolution δ_i . When a projection of a clone c is compared with an *i*th image we get an equivalent sphere diameter $D_{i,c}$. When all of the clones are compared to an *i*th image, we get a range of diameters between D_i^{min} and D_i^{max} . For the nominal model we get $D_{i,nom}$.

The final diameter D is calculated as follows. First, images are grouped into subsets Ξ_j by aspect angle. In the case of (7) Iris, we established four such subsets: $\Xi_1 = [18^\circ, 20^\circ]$, $\Xi_2 = [50^\circ, 80^\circ]$, $\Xi_3 = [130^\circ, 142^\circ]$, $\Xi_4 = [146^\circ, 152^\circ]$, see Fig. 1. For each subset of images \mathcal{I}_j (index j means that images in a given subset have aspect angles from a set Ξ_j), a weighted average D_j is computed:

$$D_{j} = \frac{\sum_{i} 1/\delta_{i} D_{i}}{\sum_{i} 1/\delta_{i}}, \quad \text{where} \quad \xi_{i} \in \Xi_{j}.$$
 (3)

Then, to get diameter D, another average is computed:

$$D = \frac{\sum_{j} 1/\overline{\delta_{j}} D_{j}}{\sum_{j} 1/\overline{\delta_{j}}},\tag{4}$$

where $\overline{\delta_j}$ is an average resolution of images in a subset \mathcal{I}_j .

When $D_i = D_{i,\,\mathrm{nom}}$ in equation (3), we get the nominal diameter value. When $D_i = D_{i,\,c}$ and when we perform calculations for all of the clones, we get a set of diameters from which error bars can be extracted, i.e. the maximum D^{max} and the minimum D^{min} values found in this set.

2.5 Multiresolution Photoclinometry by Deformation

Apart from SAGE and ADAM, the MPCD method was used as well to extract even more details from AO images. Additionally, this method has been modified for the purposes of this work as well to allow the calculation of errors from the fitting procedure.

The MPCD method of 3D shape reconstruction takes an initial shape model (in our case the model produced with the ADAM method) and then further modifies it to give the best fit to the AO images. The details can be found in Capanna et al. (2013) and Jorda et al. (2016). In the case of the MPCD model presented in this work, the error bars on the parameters associated with the reconstructed shape model were additionally calculated with a different method than the one described above.

The process involves two steps. First, the residuals (square of the difference between the observed and the synthetic pixel values, expressed in DN) are calculated for each pixel of the images used during the reconstruction. In this process, we exclude all the pixels located at the limbs and terminators on the images. These residuals are then reprojected on to the triangular facets of the reconstructed shape model. This leads to a residual for all the facets illuminated and visible on a given image. We then compute the change of the signal in DN associated with a small variation of the direction of the normal vector of the facet. This allows us to derive the slope error of the facet (in degrees) associated with its residual value (in DN). Multiplying the slope error of the facet by the mean length of its edges leads us to a height error estimate (in km). For a given facet, these height error estimates are averaged to provide an 'error map' (in km) associated with the facets of the shape model.

In the second step, we convert this local error map into uncertainties on integrated parameters such as the volume of the model. Applying a random displacement to the vertices of the model from the above error map would lead to physically unrealistic models with very high slopes.² As a result, we apply instead a 'fractal deformation' to the reconstructed shape model. The deformation follows a fractal law in which the sigma of the Gaussian random displacement distribution follows a power law with respect to the sampling of the multiresolution models used in the MPCD method (Capanna et al. 2013). The sampling of each model is calculated as the mean edge length of all triangles. In order to ensure that our displacements match the error map calculated in the first step, the sigma value of the fractal law applied to the latest (highest resolution) model is set equal to the standard deviation of the map values. The fractal dimension is taken between 2.1 and 2.3, following the analysis of NEAR/NRL laser altimetry measurements performed by NEAR for the surface of asteroid (433) Eros (Cheng et al. 2002). A large number (10000) of such 'fractal random models' are generated in this way. The physical parameters are calculated for each model and the calculated values represent their error distribution, which is fitted by a Gaussian curve. The adopted error associated with each parameter is the fitted sigma value of the Gaussian.

3 OBSERVATIONS

This study uses 133 light curves in total, which were obtained at phase angles between 2.6° and 31.9° spanning 62 yr (1950–2012) with amplitudes ranging from 0.02 to 0.35 mag. Observation characteristics are shown in Table A1. In addition, 57 AO images were used. Of which, 35 were obtained by the VLT/SPHERE/ZIMPOL

²This also is why a 'smoothness' regularization term is very often added to the objective function in clinometry methods.

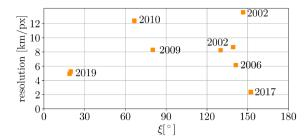


Figure 2. Resolution of AO images in km per pixel against aspect angle ξ .

instrument, reduced and deconvoluted with the ESO pipeline. This process is described in Vernazza et al. (2018). More information on the AO images is provided in Table A2.

The coverage of aspect angles for all of the data is shown in Fig. 1. In Fig. 2, the resolution of AO images is shown against their aspect angles. The best quality images from VLT/SPHERE in 2017 with 2.35 km per pixel resolution were accompanied by Keck observations with aspect angles between 130° and 146°, but with significantly worse resolution. Another set of VLT/SPHERE observations in 2019 at aspect 20° covered the asteroid's Northern hemisphere, a part of the body not visible earlier. Unfortunately, due to the greater distance to the target than in 2017, the resolution of \sim 5 km per pixel did not allow distinguishing topographical features on the surface. Also, the fact that the aspects of two of the best quality image sets are 130° from each other looking at the target from opposite poles limits proper shape determination mostly at the low-latitude regions. When it comes to putting the limits on the z-scale of the (7) Iris models, the 2009 and 2010 data sets are critical as they were obtained at aspects 80° and 67° . Their resolution, however, is rather low (>8 km per pixel).

4 RESULTS

4.1 Models of (7) Iris

Light curve and AO data of (7) Iris were used to analyse four models of this object denoted hereafter as ADAM, ADAM_2, SAGE, and MPCD. The first model was created by Hanuš et al. (2019) with the ADAM technique and did not utilize the 2019 AO images. In this work, we created three additional models (denoted as ADAM_2, SAGE, and MPCD) with the ADAM, SAGE, and MPCD methods. The ADAM_2 and SAGE models are based on the full data set including 2019 images. The SAGE method was developed to create light-curve-based models of asteroids (Bartczak & Dudziński 2018) and extended here to include AO images as well. The MPCD model was created with the ADAM model as a starting point that was modified to give the best fit to the subset of AO images from 2017 to 2019. (see Tables 1 and A2 for the exact epochs). The rotational periods of the models are almost identical, and the pole solutions differ only by a few degrees. These values are shown in Table 2.

The ADAM and MPCD models were created with the goal to reproduce surface details. In the first case, the model was created in two steps. In the first one, light curves and AO data had the same weights giving preliminary model. Then, the weights of the data were lowered with the exception of VLT/SPHERE images. In result, the topographical features were reproduced at the cost of the fit to the light curves. This model was fed to the MPCD method, which used 2017 and 2019 AO images alone to reproduce topographical features, and their reliability, in even more detail. The ADAM_2 and

Table 1. Summary of the input data used to create the models. Note that MPCD model uses ADAM model as a starting point. The usage of individual AO images is shown in Table A2.

	SAGE	ADAM	ADAM_2	MPCD
Light curves	√	√	√	Х
AO (2002)	✓	✓	✓	X
AO (2006)	✓	✓	✓	X
AO (2009)	✓	✓	✓	X
AO (2010)	✓	✓	✓	X
AO (2017)	✓	✓	✓	✓
AO (2019)	✓	X	✓	✓

SAGE models focused on explaining light curves and AO images simultaneously, meaning that the weights for light curves and AO data were not altered. Therefore, the first two models have worse fits to the light curves (0.0301 mag for ADAM and 0.0304 mag for MPCD) compared to the latter two (0.0254 mag for ADAM_2 and 0.0252 mag for SAGE), but they reproduce topographical features much better. The light-curve comparison is featured in Fig. B1, while the comparison of AO images and the models' projections is featured in Figs B2 and B3.

4.2 Uncertainty assessment

All four models were subjected to uncertainty assessment using the complete data set of light curves and AO images. It should be mentioned that the 2019 VLT/SPHERE observations were not used to create the ADAM model of (7) Iris, and the MPCD model used the ADAM model as a starting point and used a subset of 2017 and 2019 images only. The population of accepted clones is the basis of the uncertainty of all physical parameters reported in this section.

The projections of the models with the uncertainty of the shape colour-coded on the surface are presented in Fig. 3. The colours correspond to the level of deviation of a given vertex from the nominal position in the clone population.

To incorporate the models' uncertainties in the size determination, the dimensionless clones were fitted to the AO images. From those fits, a range of values was extracted and compared with the sizes of nominal models. The diameters from different images were weighted as described in Section 2.4. The resulting equivalent sphere diameters for the models are $D_{\rm eq}^{\rm SAGE}=199_{-8}^{+10}\,{\rm km},\,D_{\rm eq}^{\rm ADAM}=199_{-9}^{+12}\,{\rm km},\,D_{\rm eq}^{\rm ADAM.2}=200_{-18}^{+10}\,{\rm km},\,$ and $D_{\rm eq}^{\rm MPCD}=198_{-17}^{+19}\,{\rm km}.$ The fits to individual images are shown in Fig. 4, while uncertainties of the diameter, volume, rotational period, and pole solution are given in Table 2.

4.3 Uncertainty reported by MPCD method

The uncertainty values for MPCD model were also obtained independently based on AO images alone and using the method described in Section 2.5. The resulting values and uncertainties diverge from the one reported in the previous section because both the method and data set used were different.

The Northern and Southern hemispheres of (7) Iris were observed at different resolutions during two distinct apparitions in 2017 and 2019. We thus applied the process separately for the two resolutions and added the resulting uncertainties quadratically. Finally, we doubled the uncertainty along the rotation axis because no images with an equatorial view were used.

Table 2. Uncertainty values of models' parameters in reference to the nominal model; $D_{\rm eq}$ – equivalent sphere diameter, $u(D_{\rm eq})$ – relative diameter uncertainty, u(V) – relative volume uncertainty, P – rotational period, λ and β – coordinates of the spin axis. The relative uncertainties were calculated according to the formula: $u_{rel}(x) = \frac{1}{2}(\delta_x^+ - \delta_x^-)/x \cdot 100\%$, where δ_x^+ and δ_x^- are the upper and lower uncertainties of x. The MPCD* corresponds to the values produced independently using the MPCD method (see Section 2.5).

Method	D _{eq} (km)	<i>u</i> (D _{eq}) (%)	u(V) (%)	Р	λ (°)	β (°)
SAGE	199+10	4.5	13.7	$7.138843^{+0.000003}_{-0.000009}$	21^{+1}_{-1}	23^{+1}_{-2}
ADAM	199^{+12}_{-9}	5.5	16.6	$7.138843^{+0.0001}_{-0.0001}$	19^{+1}_{-2}	26^{+3}_{-3}
ADAM_2	200^{+10}_{-18}	6.8	19.7	$7.138844^{+0.000004}_{-0.00001}$	20^{+1}_{-5}	23^{+3}_{-3}
MPCD	198^{+19}_{-17}	9.2	27.9	$7.138843^{+0.0001}_{-0.0001}$	19^{+1}_{-6}	26^{+8}_{-1}
MPCD*	204^{+10}_{-10}	4.9	14.7	$7.138843^{+0.000003}_{-0.000009}$	19^{+3}_{-3}	26^{+3}_{-3}

The uncertainties on the spin-vector coordinates correspond to an offset of $\sim 1 px$ at the limbs. The associated χ^2 (square of the difference between the observed and synthetic images, in units of the instrumental noise) are also within 30 per cent from the χ^2 of the best-fitting solution.

The resulting model parameters with uncertainties are $D_{eq} = 204 \pm 10$ km, $\lambda = 19 \pm 3^{\circ}$, and $\beta = 26 \pm 3^{\circ}$.

4.4 Density

Finally, the models' volumes were combined with the mass estimates available in the literature to calculate densities. The values are shown in Table C1 and plotted in Fig. 5. The density uncertainties come both from mass estimates' and model uncertainties. The values vary significantly: from 1.52 to 11.51 g cm⁻³, averaging at 4 g cm⁻³ (or 3.28 g cm⁻³ when four outliers above 6 g cm⁻³ are disregarded). Fig. 6 shows the ratios of mass to volume uncertainties as contributing factors to the overall density uncertainty. The ratio for a given density puts it into one of two categories, i.e. mass and volume dominant, when the ratio is above or below 1, respectively.

To give per model density of (7) Iris, we used the procedure described in Hanuš et al. (2019), i.e. we took the median mass value from the values reported in the literature after excluding five estimates with the highest uncertainties. The value with 1σ confidence level is $(13.75 \pm 1.3) \times 10^{18}$ kg. The mass and diameter uncertainties were added in quadrature, yielding $\rho^{\text{SAGE}} = 3.27 \pm 0.54$, $\rho^{\text{ADAM}} = 3.25 \pm 0.61$, $\rho^{\text{ADAM}.2} = 3.47 \pm 0.80$, and $\rho^{\text{MPCD}} = 3.33 \pm 0.97$ g cm⁻³. The values are shown in Fig. 7.

5 CONCLUSIONS

We have developed the method to assess the uncertainties of an asteroid shape modelled from light curves and AO images. The method was used to test three models of (7) Iris produced independently by the SAGE, ADAM, and MPCD modelling techniques. As a result, we calculated the uncertainties of physical parameters of the models (volume, rotational period, pole coordinates). The population of accepted clones was then used to scale the models by comparing the clones' projections with AO images and infer the diameter of (7) Iris taking into account models' uncertainties. The values were then used to calculate the densities.

When establishing the size of the models, the fits were weighted based on observations' aspect angles and image resolutions to balance the information content in the data. We found the equivalent sphere diameters to be $D_{eq}^{SAGE}=199_{-8}^{+10}\ km,\ D_{eq}^{ADAM.2}=199_{-9}^{+12}\ km,$ and $D_{eq}^{MPCD}=198_{-17}^{+19}\ km$. The relative dimerical displacements of the state of the stat

ameter uncertainties of these models are 4.5 per cent, 5.5 per cent, 6.8 per cent, and 9.2 per cent, respectively, which translate into 13.7 per cent, 16.6 per cent, 19.7 per cent, and 27.9 per cent relative uncertainties in the volume. An independent uncertainty assessment with MPCD method based on a subset of AO images alone yielded $D_{\rm eq}=204\pm10\,\rm km$. The size of (7) Iris established in this work lies within the error bars of the one presented in Hanuš et al. (2019), i.e. $214\pm5\,\rm km$. However, the relative uncertainty is more than four times greater.

A closer look at the models' projections (Fig. 3) indicates that the equatorial regions are well determined while the biggest source of uncertainty comes from the pole regions. This is consistent with the fact that relative light curves in practice carry close to zero information about the z-scale. Hence, the resulting z-scale was for the most part dependent on AO images with aspect angles near 90°; since the resolution of those was poor, there was a significant amount of free play for models' parameters at high latitudes. It is also not surprising that the Northern hemisphere modelled in the SAGE model has smaller uncertainty than in the ADAM model since the data from 2019 covering the Northern hemisphere were not used in modelling of the latter. The ADAM_2 model is taller in z-axis from the others but has larger negative uncertainty values. This reflects the fact that the weight put on AO data compared to light curves in this example was smaller than in the ADAM model.

The differences between the level of detail on the surfaces of the models are due to the different weights put on the data during the modelling. The ADAM model favoured VLT/SPHERE images sacrificing the goodness of the fit of the light curves. This indicates some inconsistency among the two data types, which could be a result of several factors, e.g. albedo variations on the surface of (7) Iris or particular scattering law used during the modelling, both influencing the light curves and AO images in different ways. The light curves and AO images also covered different epochs, hence different aspect and phase angles. The reliability of the topographical features should be therefore interpreted with this in mind. However, the results of the MPCD method, that used AO images alone with success, indicate that the topographical features are at least consistent among AO images themselves. The presence of topographical features does not influence the volume of the body in significant way, though, and do not alter our results on volume and density uncertainties.

The densities were calculated based on the mass estimates available in the literature (Table C1). The results are rather humbling in regards to what is possible to be known about the internal structure and composition of (7) Iris. First, the mass estimates are not consistent with each other, hence, the computed densities vary

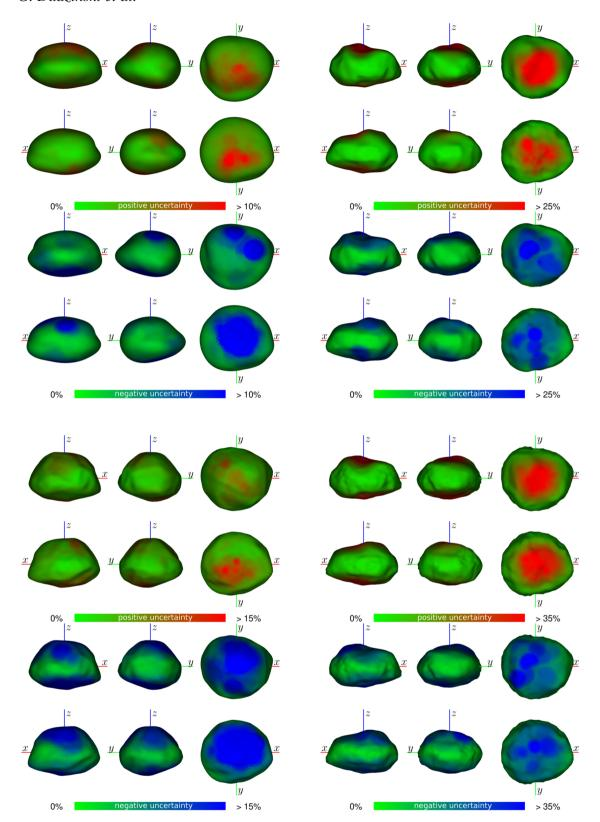


Figure 3. Projections of (7) Iris SAGE (top left), ADAM (top right), ADAM_2 (bottom left), and MPCD (bottom right) models. Colours represent positive (red) and negative (blue) local surface uncertainties expressed as percentage of the length of the longest vector in the model. These values come from the discrepancy of vertex positions in the population of accepted clones. Note different ranges of values for each model.

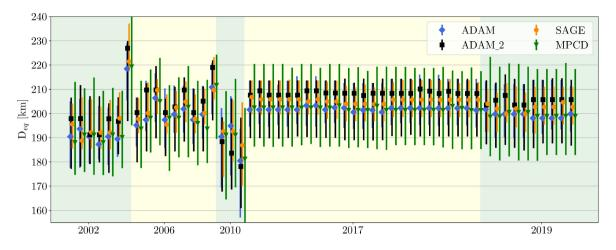


Figure 4. Diameters of (7) Irismodels fitted to individual AO images.

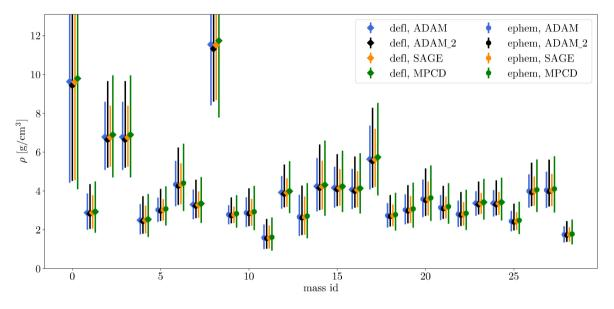


Figure 5. Densities of (7) Iris models. Masses obtained via deflection method are marked by the diamond shapes, while the circles mark the ones obtained with the ephemeris method. Density and mass values with references can be found in Table C1.

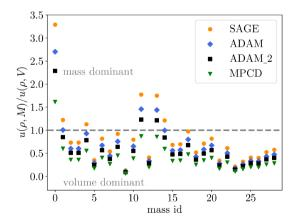


Figure 6. The ratios of mass to volume uncertainties $u(\rho, M)/u(\rho, V)$ as contributing factors to the overall density uncertainty. The values above or below 1 indicate that the density uncertainty is dominated by mass or volume uncertainty, respectively.

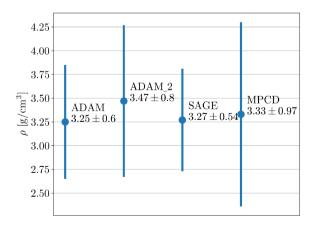


Figure 7. Density values of the models based on the median mass value $(13.75 \pm 1.3) \times 10^{18}$ kg.

greatly between 1.56 and 11.74 g cm⁻³. However, the great variability in mass estimates indicates that the error bars for the masses are vastly underestimated, thus clouding our judgement. Secondly, despite the use of a big number of light curves and excellent quality AO images, the uncertainty method used in this work revealed that the models themselves are a source of considerable ambiguity as well. The majority of densities' uncertainties are still volume dominant, as shown in Fig. 6.

If we consider the median mass after discarding five mass values with the greatest error bars and calculating 1σ confidence level, i.e. $(13.75\pm1.3)\times10^{18}$ kg, we get $\rho^{\rm SAGE}=3.27\pm0.54$, $\rho^{\rm ADAM}=3.25\pm0.61$, $\rho^{\rm ADAM.2}=3.47\pm0.80$ and $\rho^{\rm MPCD}=3.33\pm0.97$ g cm⁻³ density values. The use of the median mass is dictated by the use of different methods and data sets when producing the masses. Also, because of that, the confidence level of the median comes from the dispersion of the mass values rather than the combination of uncertainties reported in the literature.

The SAGE model has the smallest uncertainty of the four models. The uncertainty was calculated with the use of all of the available light curves and AO images, and the SAGE model was produced with the same data set. Moreover, the surface details were not reproduced the aim of this model being to explain all of the data as well as possible simultaneously and focusing on the volume. Because the craters and other topographic features have minimal impact on the volume, the opposite happened for the MPCD model. This model reproduces the surface features with great detail, while not being considerate of the light curves as much. Each data type has its pitfalls and careful uncertainty assessment is essential in evaluating the results. The analysis can also be very useful in planning the future observations, e.g. to aim at the epochs that will potentially contribute new information on the target.

ACKNOWLEDGEMENTS

Based on observations collected at the European Organization for Astronomical Research in the Southern hemisphere under ESO programme 199.C-0074 (principal investigator: P. Vernazza). This work has been supported by the Czech Science Foundation through grant 20-08218S (JH, MB) and by the Charles University Research program No. UNCE/SCI/023. This work has been partially supported by Horizon 2020 grant no. 871149 'EPN-2024-RI'.

DATA AVAILABILITY

The data underlying this article will be shared on reasonable request to the corresponding author.

REFERENCES

Aslan Z., Gumerov R., Hudkova L., Ivantsov A., Khamitov I., Pinigin G., 2007, Mass Determination of Small Solar System Bodies with Groundbased Observations. Astronomical Society of the Pacific, San Francisco, California, p. 52

Baer J., Chesley S. R., 2017, AJ, 154, 76

Baer J., Milani A., Chesley S., Matson R. D., 2008, in AAS/Division for Planetary Sciences Meeting Abstracts #40. AAS/Division for Planetary Sciences Meeting Abstracts. American Astronomicla Society, Washington, DC, p. 52.09

Baer J., Chesley S. R., Matson R. D., 2011, AJ, 141, 143

Bartczak P., Dudziński G., 2018, MNRAS, 473, 5050

Bartczak P., Dudziński G., 2019, MNRAS, 485, 2431

Capanna C., Gesquière G., Jorda L., Lamy P., Vibert D., 2013, The Visual Computer. Springer, New York, p. 825

Chang Y. C., Chang C. S., 1963, Acta Astron. Sin., 11, 139

Cheng A. F. et al., 2002, Icarus, 155, 51

Chernetenko Y. A., Kochetova O. M., 2002, in Warmbein B., ed., ESA Special Publication Vol. 500, Asteroids, Comets, and Meteors: ACM 2002, Springer, New York, p. 437

Fienga A., Manche H., Laskar J., Gastineau M., 2008, A&A, 477, 315

Fienga A., Kuchynka P., Laskar J., Manche H., Gastineau M., 2011, EPSC-DPS Joint Meeting 2011. American Astronomicla Society, Washington, DC, p. 1879

Fienga A., Manche H., Laskar J., Gastineau M., Verma A., 2013, preprint (arXiv:1301.1510)

Fienga A., Manche H., Laskar J., Gastineau M., Verma A., 2014, preprint (arXiv:1405.0484)

Foglia S., 1992, Minor Planet Bull., 19, 19

Folkner W. M., Williams J. G., Boggs D. H., 2009, Interplanet. Netw. Prog. Rep., 42, 1

Gehrels T., Owings D., 1962, ApJ, 135, 906

Goffin E., 2014, A&A, 565, A56

Grice J., Snodgrass C., Green S. F., Carry B., 2017, in Tancredi G., Gallardo T., Fernández J. A., eds, Asteroids, Comets, Meteors 2017. Montevideo, Uruguay

Groeneveld I., Kuiper G. P., 1954, ApJ, 120, 200

Hanuš J. et al., 2019, A&A, 624, A121

Hoffmann M., Geyer E. H., 1993, A&AS, 101, 621

Ivantsov A., 2008, Planet. Space Sci., 56, 1857

Jorda L. et al., 2016, Icarus, 277, 257

Kochetova O. M., 2004, Solar Syst. Res., 38, 66

Kochetova O. M., Chernetenko Y. A., 2014, Solar Syst. Res., 48, 295

Konopliv A. S. et al., 2011, Icarus, 211, 401

Krasinsky G. A., Pitjeva E. V., Vasilyev M. V., Yagudina E. I., 2001, Estimating Masses of Asteroids, Communications of the Institute of Applied Astronomy Russian Academy of Sciences. Russian Academy of Sciences, Saint Petersburg

Kuchynka P., Folkner W. M., 2013, Icarus, 222, 243

Lagerkvist C. I., Williams I. P., 1987, A&AS, 68, 295

Pitjeva E. V., 2004, 35th COSPAR Scientific Assembly. European Space Agency, Paris, France, p. 2014

Pitjeva E. V., 2005, Solar Syst. Res., 39, 176

Pitjeva E. V., 2009, Proc. Int. Astron. Union, 5, 170

Pitjeva E. V., 2013, Solar Syst. Res., 47, 386

Ridler T. W. S. C., 1978, IEEE Trans. Syst. Man Cybern., 8, 630

Schmid H. M. et al., 2017, A&A, 602, A53

Taylor R. C., 1977, AJ, 82, 441

van Houten-Groeneveld I., van Houten C. J., 1958, ApJ, 127, 253

Vasilyev M., Yagudina E., 1999, Trans. Inst. Appl. Astron. Russ. Acad. Sci., 4, 98

Vernazza P. et al., 2014, ApJ, 791, 120

Vernazza P. et al., 2018, A&A, 618, A154

Viikinkoski M., Kaasalainen M., Durech J., 2015, A&A, 576, A8

Viikinkoski M., Hanuš J., Kaasalainen M., Marchis F., Ďurech J., 2017, A&A, 607. A117

Viswanathan V., Fienga A., Gastineau M., Laskar J., 2017, Notes Scientifiques et Techniques de l'Institut de Mecanique Celeste. Institut de mécanique céleste et de calcul des éphémérides, CNRS, Paris, p. 108

Zhou X. H., Yang X. Y., Wu Z. X., 1982, Acta Astron. Sin., 23, 349 Zielenbach W., 2011, AJ, 142, 120

APPENDIX A: OBSERVATIONS

Table A1. Details of the light curves used in the modelling process. N_p denotes the number of photometric points in a light curve and φ denotes the phase angle.

Date	N_p	φ (°)	Reference			
1950-08-12.2	34	17.4	Groeneveld & Kuiper (1954)			
1950-08-13.2	25	17.7	Groeneveld & Kuiper (1954)			
1950-08-14.2	22	18.0	Groeneveld & Kuiper (1954)			
1950-08-16.2	9	18.6	Groeneveld & Kuiper (1954)			
1952-01-28.3	82	5.2	Groeneveld & Kuiper (1954)			
1955-12-28.5	39	23.4	van Houten-Groeneveld & van Houten (1958)			
1955-12-29.4	39	23.3	van Houten-Groeneveld & van Houten (1958)			
1956-01-02.5	35	22.7	van Houten-Groeneveld & van Houten (1958)			
1956-01-05.5	18	22.1	van Houten-Groeneveld & van Houten (1958)			
1956-03-08.4	64	4.3	van Houten-Groeneveld & van Houten (1958)			
1958-11-05.2	62	8.7	Gehrels & Owings (1962)			
1963-02-02.7	63	13.0	Chang & Chang (1963)			
1963-02-03.6	99	13.4	Chang & Chang (1963)			
1968-06-12.2	18	8.4	Taylor (1977)			
1968-06-13.3	45	8.8	Taylor (1977)			
1973-10-28.4	27	29.1	Taylor (1977)			
1973-12-15.3	46	8.8	Taylor (1977)			
1973-12-16.3	58	8.2	Taylor (1977)			
1974-02-16.3	17	22.8	Taylor (1977)			
1974-02-17.2	7	23.0	Taylor (1977)			
1980-10-14.6	49	14.3	Zhou, Yang & Wu (1982)			
1980-11-08.6	40	24.8	Zhou et al. (1982)			
1984-09-29.4	52	31.9	Lagerkvist & Williams (1987)			
1989-01-02.9	18	18.7	Hoffmann & Geyer (1993)			
1989-01-04.1	538	18.4	Hoffmann & Geyer (1993)			
1989-04-29.9	70	23.4	Hoffmann & Geyer (1993)			
1989-05-02.9	42	23.4	Hoffmann & Geyer (1993)			
1990-02-05.2	33	19.4	Hoffmann & Geyer (1993)			
1990-02-06.2	15	19.5	Hoffmann & Geyer (1993)			
1991-08-19.0	38	12.6	Hoffmann & Geyer (1993)			
1991-09-03.0	75	6.4	Hoffmann & Geyer (1993)			
1991-09-04.0	26	6.1	Hoffmann & Geyer (1993)			
1991-09-05.0	40	5.9	Hoffmann & Geyer (1993)			
1991-09-18.0	44	7.7	Hoffmann & Geyer (1993)			
1991-11-01.9	9	26.4	Foglia (1992)			
1991-11-06.9	23	27.7	Foglia (1992)			
2010-12-10.1	623	22.9	Gerald Rousseau			
2010-12-11.1	589	22.5	Gerald Rousseau			
2013-08-15.0	173	4.4	Patrick Sogorb			
2006-10-11	47	20.2	Grice et al. (2017)			
2006-11-27	40	8.8	Grice et al. (2017)			
2006-11-28	41	9.3	Grice et al. (2017)			
2006-11-29	42	9.9	Grice et al. (2017)			
2006-11-30	92	10.5	Grice et al. (2017)			
2006-12-05	72	13.3	Grice et al. (2017)			
2006-12-06	76	13.8	Grice et al. (2017)			
2008-01-31	47	20.3	Grice et al. (2017)			
2008-02-21	87	17.0	Grice et al. (2017)			
2008-02-27	39	15.5	Grice et al. (2017)			
2008-02-28	42	15.3	Grice et al. (2017)			
2008-02-28	44	15.3	Grice et al. (2017)			
2008-03-01	59	14.8	Grice et al. (2017)			
2008-03-01	74	14.8	Grice et al. (2017)			
2008-03-02	56	14.5	Grice et al. (2017)			
2008-03-02	81	14.5	Grice et al. (2017)			
2008-03-10	67 	12.1	Grice et al. (2017)			
2008-03-13	57	11.1	Grice et al. (2017)			
2008-03-19	58	8.9	Grice et al. (2017)			
	95	18.9	Grice et al. (2017)			
2008-06-10						
2008-06-10 2008-06-22	39	20.0	Grice et al. (2017)			
2008-06-10 2008-06-22 2008-06-24	39 63	20.1	Grice et al. (2017)			
2008-06-10 2008-06-22	39					

Table A1 - continued

Table A1 – continued			
Date	Np	φ (°)	Reference
2010-10-25	39	30.6	Grice et al. (2017)
2010-10-26	91	30.5	Grice et al. (2017)
2010-12-12	127	21.8	Grice et al. (2017)
2010-12-13	55	21.4	Grice et al. (2017)
2010-12-27	75	15.5	Grice et al. (2017)
2010-12-31	76	13.5	Grice et al. (2017)
2011-01-01	52	13.0	Grice et al. (2017)
2011-01-02	79 56	12.5	Grice et al. (2017)
2011-01-03 2011-01-04	56 63	12.0 11.4	Grice et al. (2017) Grice et al. (2017)
2011-01-04	65	10.9	Grice et al. (2017) Grice et al. (2017)
2011-01-06	50	10.4	Grice et al. (2017)
2011-01-07	50	9.9	Grice et al. (2017)
2011-01-10	48	8.3	Grice et al. (2017)
2011-02-18	119	13.6	Grice et al. (2017)
2011-02-19	86	14.1	Grice et al. (2017)
2011-02-20	72	14.5	Grice et al. (2017)
2011-02-21	99	14.9	Grice et al. (2017)
2011-02-22	103	15.2	Grice et al. (2017)
2011-02-23	103	15.6	Grice et al. (2017)
2011-02-24	103	16.0	Grice et al. (2017)
2011-02-25	77 95	16.3 17.7	Grice et al. (2017) Grice et al. (2017)
2011-03-01 2011-03-02	93	18.0	Grice et al. (2017) Grice et al. (2017)
2012-02-19	41	19.6	Grice et al. (2017)
2012-02-20	43	19.5	Grice et al. (2017) Grice et al. (2017)
2012-02-21	43	19.4	Grice et al. (2017)
2012-02-23	47	19.3	Grice et al. (2017)
2012-02-24	49	19.2	Grice et al. (2017)
2012-02-25	49	19.2	Grice et al. (2017)
2012-02-26	43	19.1	Grice et al. (2017)
2012-03-01	47	18.7	Grice et al. (2017)
2012-03-02	51	18.6	Grice et al. (2017)
2012-03-03	51	18.4	Grice et al. (2017)
2012-03-06	65 51	18.0	Grice et al. (2017)
2012-03-07 2012-03-07	51 75	17.9 17.9	Grice et al. (2017) Grice et al. (2017)
2012-03-08	81	17.7	Grice et al. (2017) Grice et al. (2017)
2012-03-08	89	17.8	Grice et al. (2017)
2012-03-09	82	17.6	Grice et al. (2017)
2012-03-13	79	16.9	Grice et al. (2017)
2012-03-17	63	16.1	Grice et al. (2017)
2012-03-18	71	15.9	Grice et al. (2017)
2012-03-19	72	15.7	Grice et al. (2017)
2012-03-20	43	15.5	Grice et al. (2017)
2012-03-20	52	15.5	Grice et al. (2017)
2012-03-25	56 50	14.3	Grice et al. (2017)
2012-03-25 2012-03-31	59 44	14.3 12.7	Grice et al. (2017) Grice et al. (2017)
2012-03-31	79	12.7	Grice et al. (2017)
2012-04-01	93	12.4	Grice et al. (2017)
2012-04-02	87	12.1	Grice et al. (2017)
2012-04-02	101	12.1	Grice et al. (2017)
2012-04-03	79	11.7	Grice et al. (2017)
2012-04-03	89	11.8	Grice et al. (2017)
2012-04-04	54	11.4	Grice et al. (2017)
2012-04-05	47	11.1	Grice et al. (2017)
2012-04-05	84	11.1	Grice et al. (2017)
2012-04-10	125	9.5	Grice et al. (2017)
2012-04-11	121	9.1	Grice et al. (2017)
2012-04-11	131 99	9.1	Grice et al. (2017)
2012-04-12 2012-04-12	99 109	8.8 8.8	Grice et al. (2017) Grice et al. (2017)
2012-04-12	98	8.8 7.7	Grice et al. (2017) Grice et al. (2017)
2012 0T-1J	70	/./	Gree et al. (2017)

Table A1 - continued

Date	N_{p} φ (°)		Reference
2012-04-20	55	5.8	Grice et al. (2017)
2012-04-23	43	4.7	Grice et al. (2017)
2012-04-29	55	2.6	Grice et al. (2017)
2012-04-29	57	2.6	Grice et al. (2017)
2012-04-29	59	2.6	Grice et al. (2017)
2012-06-06	58	12.6	Grice et al. (2017)

Table A2. Details of adaptive optics observations used in the modelling process. φ – phase angle, ξ – aspect angle, δ – resolution. A letter corresponding to a model appears in the 'usage' column if an image has been used during the modelling: S – SAGE, a – ADAM, A – ADAM_2, M – MPCD.

2002-08-05 14:42:06 Keck/NIRC2 12.3 139.3 8.69 SaA N10N2	Time	Instrument	φ (°)	ξ (°)	$\delta (\mathrm{km} \mathrm{px}^{-1})$	Usage	Reference
2002-08-05 14:48:25 Keck/NIRC2 12.3 139.3 8.69 SaA N10N2 2002-08-05 15:11:44 Keck/NIRC2 12.3 139.3 8.69 SaA N10N2 2002-08-05 15:14:34 Keck/NIRC2 12.3 139.3 8.69 SaA N10N2 2002-09-07 09:54:15 Keck/NIRC2 17.5 130.1 8.23 SaA Vikinkoski et al. (2017) 2002-12-29 04:35:18 Keck/NIRC2 30.4 146.6 13.59 SaA Vikinkoski et al. (2017) 2006-11-17 07:06:23 Keck/NIRC2 30.4 146.6 13.59 SaA Vikinkoski et al. (2017) 2006-11-17 07:13:20 Keck/NIRC2 3.3 141.2 6.14 SaA Vikinkoski et al. (2017) 2006-11-17 07:18:58 Keck/NIRC2 3.3 141.2 6.14 SaA Vikinkoski et al. (2017) 2006-11-17 07:53:59 Keck/NIRC2 3.3 141.2 6.14 SaA Vikinkoski et al. (2017) 2006-11-17 07:53:59 Keck/NIRC2 3.3 141.2 6.14 SaA Vikinkoski et al. (2017) 2006-11-17 08:02:23 Keck/NIRC2 3.3 141.3 6.14 SaA Vikinkoski et al. (2017) 2006-11-17 08:02:23 Keck/NIRC2 3.3 141.3 6.14 SaA Vikinkoski et al. (2017) 2006-11-17 08:02:23 Keck/NIRC2 3.3 141.3 6.14 SaA Vikinkoski et al. (2017) 2006-11-17 08:02:50 Keck/NIRC2 3.3 141.3 6.14 SaA Vikinkoski et al. (2017) 2006-11-17 08:30:57 Keck/NIRC2 3.3 141.3 6.14 SaA Vikinkoski et al. (2017) 2009-08-16 07:50:06 Keck/NIRC2 3.3 141.3 6.14 SaA Vikinkoski et al. (2017) 2009-08-16 08:15:57 Keck/NIRC2 18.1 80.1 8.2 SaA Vikinkoski et al. (2017) 2009-08-16 08:15:57 Keck/NIRC2 18.1 80.1 8.2 SaA Vikinkoski et al. (2017) 2010-12-13 06:05:38 VILT/NaCo 21.7 66.6 12.41 SaA O86C-0785 2010-12-14 05:24:30 VILT/NaCo 21.7 66.6 12.41 SaA O86C-0785 2017-10-10 3:56:12 VILT/SPHERE 13.2 152.2 2.36 SaA 199.C-0074 2017-10-10 3:59:43 VILT/SPHERE 13.2 152.2 2.36 SaA 199.C-0074 2017-10-10 4:00:55 VILT/SPHERE 13.2 152.2 2.36 SaA 199.C-0074 2017-10-10 4:00:55 VILT/SPHERE 12.7 152.3 2.35 SaA 199.C-0074 2017-10-11 4:44:16 VILT/SPHERE 12.7 1	2002-08-05 14:42:06	Keck/NIRC2	12.3	139.3	8.69	SaA	N10N2
2002-08-05 15:11-44 Keck/NIRC2 12.3 139.3 8.69 SaA N10N2 2002-09-07 09:54:15 Keck/NIRC2 17.5 130.1 8.23 SaA Viikinkoski et al. (2017) 2002-12-29 04:35:18 Keck/NIRC2 30.4 146.6 13.59 SaA Viikinkoski et al. (2017) 2006-11-17 07:06:23 Keck/NIRC2 3.3 141.2 6.14 SaA Viikinkoski et al. (2017) 2006-11-17 07:13:20 Keck/NIRC2 3.3 141.2 6.14 SaA Viikinkoski et al. (2017) 2006-11-17 07:18:58 Keck/NIRC2 3.3 141.2 6.14 SaA Viikinkoski et al. (2017) 2006-11-17 07:53:59 Keck/NIRC2 3.3 141.2 6.14 SaA Viikinkoski et al. (2017) 2006-11-17 08:02:23 Keck/NIRC2 3.3 141.2 6.14 SaA Viikinkoski et al. (2017) 2006-11-17 08:02:23 Keck/NIRC2 3.3 141.2 6.14 SaA Viikinkoski et al. (2017) 2006-11-17 08:02:23 Keck/NIRC2 3.3 141.3 6.14 SaA Viikinkoski et al. (2017) 2006-11-17 08:02:23 Keck/NIRC2 3.3 141.3 6.14 SaA Viikinkoski et al. (2017) 2006-11-17 08:37:22 Keck/NIRC2 3.3 141.3 6.14 SaA Viikinkoski et al. (2017) 2006-11-17 08:37:22 Keck/NIRC2 3.3 141.3 6.14 SaA Viikinkoski et al. (2017) 2006-11-17 08:37:57 Keck/NIRC2 3.3 141.3 6.14 SaA Viikinkoski et al. (2017) 2009-08-16 07:50:06 Keck/NIRC2 18.1 80.1 8.2 SaA Viikinkoski et al. (2017) 2009-08-16 08:15:57 Keck/NIRC2 18.1 80.1 8.2 SaA Viikinkoski et al. (2017) 2009-08-16 08:15:57 Keck/NIRC2 18.1 80.1 8.2 SaA Viikinkoski et al. (2017) 2009-08-16 08:15:57 Keck/NIRC2 18.1 80.1 8.2 SaA Viikinkoski et al. (2017) 2009-08-16 08:15:57 Keck/NIRC2 18.1 80.1 8.2 SaA Viikinkoski et al. (2017) 2010-12-13 06:55:02 VII/NaC0 21.7 66.6 12.41 SaA 086C-0785 2010-12-14 05:24:30 VII/NaC0 21.7 66.6 12.41 SaA 086C-0785 2017-10-10 13:59:43 VII/SPHERE 13.2 152.2 2.36 SaA 199.C-0074 2017-10-10 3:59:43 VII/SPHERE 13.2 152.2 2.36 SaA 199.C-0074 2017-10-10 4:00:55 VII/SPHERE 13.2 152.2 2.36 SaA	2002-08-05 14:45:29	Keck/NIRC2		139.3	8.69	SaA	N10N2
2002-09-27 09-54:15 Keck/NIRC2 17.5 130.1 8.23 SAA VIIkinkoski et al. (2017) 2002-19-29 04:35:18 Keck/NIRC2 30.4 146.6 13.59 SAA VIIkinkoski et al. (2017) 2002-11-29 04:35:18 Keck/NIRC2 30.4 146.6 13.59 SAA VIIkinkoski et al. (2017) 2006-11-17 07:06:23 Keck/NIRC2 3.3 141.2 6.14 SAA VIIkinkoski et al. (2017) 2006-11-17 07:13:20 Keck/NIRC2 3.3 141.2 6.14 SAA VIIkinkoski et al. (2017) 2006-11-17 07:13:25 Keck/NIRC2 3.3 141.2 6.14 SAA VIIkinkoski et al. (2017) 2006-11-17 07:13:59 Keck/NIRC2 3.3 141.2 6.14 SAA VIIkinkoski et al. (2017) 2006-11-17 07:53:59 Keck/NIRC2 3.3 141.2 6.14 SAA VIIkinkoski et al. (2017) 2006-11-17 08:02:23 Keck/NIRC2 3.3 141.2 6.14 SAA VIIkinkoski et al. (2017) 2006-11-17 08:02:23 Keck/NIRC2 3.3 141.3 6.14 SAA VIIkinkoski et al. (2017) 2006-11-17 08:02:23 Keck/NIRC2 3.3 141.3 6.14 SAA VIIkinkoski et al. (2017) 2006-11-17 08:02:23 Keck/NIRC2 3.3 141.3 6.14 SAA VIIkinkoski et al. (2017) 2006-11-17 08:02:23 Keck/NIRC2 3.3 141.3 6.14 SAA VIIkinkoski et al. (2017) 2006-11-17 08:30:57 Keck/NIRC2 3.3 141.3 6.14 SAA VIIkinkoski et al. (2017) 2006-11-17 08:03:057 Keck/NIRC2 18.1 80.1 S.2 SAA VIIkinkoski et al. (2017) 2009-08-16 08:15:57 Keck/NIRC2 18.1 80.1 S.2 SAA VIIkinkoski et al. (2017) 2009-08-16 08:15:57 Keck/NIRC2 18.1 80.1 S.2 SAA VIIkinkoski et al. (2017) 2010-12-13 06:05:38 VLT/NAC0 21.7 66.6 12.41 SAA 086C-0785 2010-12-13 06:05:38 VLT/NAC0 21.7 66.6 12.41 SAA 086C-0785 2010-12-14 05:24:30 VLT/NBC0 21.7 66.6 12.4	2002-08-05 14:48:25	Keck/NIRC2	12.3	139.3	8.69	SaA	N10N2
2002-09-27 09:54-15 Keck/NIRC2 30.4 146.6 13.59 SaA Viikinkoski et al. (2017) 2002-12-29 04:35:18 Keck/NIRC2 30.4 146.6 13.59 SaA Viikinkoski et al. (2017) 2006-11-17 07:06:23 Keck/NIRC2 3.3 141.2 6.14 SaA Viikinkoski et al. (2017) 2006-11-17 07:13:20 Keck/NIRC2 3.3 141.2 6.14 SaA Viikinkoski et al. (2017) 2006-11-17 07:35:59 Keck/NIRC2 3.3 141.2 6.14 SaA Viikinkoski et al. (2017) 2006-11-17 07:55:52 Keck/NIRC2 3.3 141.2 6.14 SaA Viikinkoski et al. (2017) 2006-11-17 07:57:52 Keck/NIRC2 3.3 141.2 6.14 SaA Viikinkoski et al. (2017) 2006-11-17 08:22:30 Keck/NIRC2 3.3 141.3 6.14 SaA Viikinkoski et al. (2017) 2006-11-17 08:24:30 Keck/NIRC2 3.3 141.3 6.14 SaA Viikinkoski et al. (2017) 2006-11-17 08:27:22 Keck/NIRC2 3.3 141.3 6.14 SaA Viikinkoski et al. (2017) 2006-11-17 08:27:22 Keck/NIRC2 3.3 141.3 6.14 SaA Viikinkoski et al. (2017) 2006-11-17 08:30:57 Keck/NIRC2 3.3 141.3 6.14 SaA Viikinkoski et al. (2017) 2009-08-16 08:15:57 Keck/NIRC2 18.1 80.1 8.2 SaA Viikinkoski et al. (2017) 2010-12-13 06:55:50 VLT/NaCo 21.7 66.6 12.41 SaA 086.C-0785 2010-12-14 05:24:30 VLT/NaCo 21.7 66.6 12.41 SaA 086.C-0785 2010-12-14 05:24:30 VLT/NaCo 21.4 66.6 12.41 SaA 086.C-0785 2010-12-14 05:25:30 VLT/NaCo 21.4 66.6 12.35 SaA 086.C-0785 2017-10-10 3:56:12 VLT/SPHERE 13.2 152.2 2.36 SaA 199.C-0074 2017-10-10 3:59:43 VLT/SPHERE 13.2 152.2 2.36 SaA 199.C-0074 2017-10-10 4:00:55 VLT/SPHERE 13.2 152.2 2.36 SaA 199.C-0074 2017-10-10 4:10:12 VLT/SPHERE 12.7 152.3 2.35 SaA 199.C-0074 2017-10-11 4:41:53 VLT/SPHERE 12.7 152.3 2	2002-08-05 15:11:44	Keck/NIRC2	12.3	139.3	8.69	SaA	N10N2
2002-12-29 04;35:18 Keck/NIRC2 3.3 141.2 6.14 SaA Viikinkoski et al. (2017) 2006-11-17 07:06:23 Keck/NIRC2 3.3 141.2 6.14 SaA Viikinkoski et al. (2017) 2006-11-17 07:18:58 Keck/NIRC2 3.3 141.2 6.14 SaA Viikinkoski et al. (2017) 2006-11-17 07:18:58 Keck/NIRC2 3.3 141.2 6.14 SaA Viikinkoski et al. (2017) 2006-11-17 07:53:59 Keck/NIRC2 3.3 141.2 6.14 SaA Viikinkoski et al. (2017) 2006-11-17 08:02:23 Keck/NIRC2 3.3 141.2 6.14 SaA Viikinkoski et al. (2017) 2006-11-17 08:02:23 Keck/NIRC2 3.3 141.3 6.14 SaA Viikinkoski et al. (2017) 2006-11-17 08:22:30 Keck/NIRC2 3.3 141.3 6.14 SaA Viikinkoski et al. (2017) 2006-11-17 08:27:22 Keck/NIRC2 3.3 141.3 6.14 SaA Viikinkoski et al. (2017) 2006-11-17 08:30:57 Keck/NIRC2 3.3 141.3 6.14 SaA Viikinkoski et al. (2017) 2009-08-16 08:15:57 Keck/NIRC2 3.3 141.3 6.14 SaA Viikinkoski et al. (2017) 2009-08-16 08:15:57 Keck/NIRC2 18.1 80.1 8.2 SaA Viikinkoski et al. (2017) 2010-12-13 06:05:38 VLTINACO 21.7 66.6 12.41 SaA 08.6C-0785 2010-12-14 05:24:30 VLTINACO 21.7 66.6 12.41 SaA 08.6C-0785 2010-12-14 05:24:30 VLTINACO 21.7 66.6 12.41 SaA 08.6C-0785 2017-10-10 3:56:12 VLTISPHERE 13.2 152.2 2.36 SaA 199.C-0074 2017-10-10 3:59:33 VLTISPHERE 13.2 152.2 2.36 SaA 199.C-0074 2017-10-10 4:07:50 VLTISPHERE 13.2 152.2 2.36 SaA 199.C-0074 2017-10-10 4:11:22 VLTISPHERE 13.2 152.2 2.36 SaA 199.C-0074 2017-10-10 4:11:22 VLTISPHERE 13.2 152.2 2.36 SaA 199.C-0074 2017-10-10 4:11:22 VLTISPHERE 12.7 152.3 2.35 SaA 199.C-0074 2017-10-11 4:43:05 VLTISPHERE 12.7 152.3 2.35 SaA 199.C-	2002-08-05 15:14:34	Keck/NIRC2	12.3	139.3	8.69	SaA	N10N2
2006-11-17 07:06:23 Keck/NIRC2 3.3 141.2 6.14 SaA Viikinkoski et al. (2017) 2006-11-17 07:13:20 Keck/NIRC2 3.3 141.2 6.14 SaA Viikinkoski et al. (2017) 2006-11-17 07:13:55 Keck/NIRC2 3.3 141.2 6.14 SaA Viikinkoski et al. (2017) 2006-11-17 07:53:59 Keck/NIRC2 3.3 141.2 6.14 SaA Viikinkoski et al. (2017) 2006-11-17 07:57:52 Keck/NIRC2 3.3 141.2 6.14 SaA Viikinkoski et al. (2017) 2006-11-17 08:02:23 Keck/NIRC2 3.3 141.3 6.14 SaA Viikinkoski et al. (2017) 2006-11-17 08:24:30 Keck/NIRC2 3.3 141.3 6.14 SaA Viikinkoski et al. (2017) 2006-11-17 08:22:22 Keck/NIRC2 3.3 141.3 6.14 SaA Viikinkoski et al. (2017) 2006-11-17 08:30:57 Keck/NIRC2 3.3 141.3 6.14 SaA Viikinkoski et al. (2017) 2009-81-607:50:06 Keck/NIRC2 18.1 80.1 8.2 SaA Viikinkoski et al. (2017) 2009-98-16 07:50:06 Keck/NIRC2 18.1 80.1 8.2 SaA Viikinkoski et al. (2017) 2010-12-13 06:05:38 VLT/NaCo 21.7 66.6 12.41 SaA 086.C-0785 2010-12-14 06:55:02 VLT/NaCo 21.7 66.6 12.41 SaA 086.C-0785 2010-12-16 06:55:02 VLT/NaCo 21.4 66.6 12.35 SaA 086.C-0785 2010-12-16 06:55:02 VLT/SPHERE 13.2 152.2 2.36 SaAM 199.C-0074 2017-10-10 3:56:12 VLT/SPHERE 13.2 152.2 2.36 SaA 199.C-0074 2017-10-10 4:07:50 VLT/SPHERE 13.2 152.2 2.36 SaA 199.C-0074 2017-10-10 4:10:12 VLT/SPHERE 13.2 152.2 2.36 SaA 199.C-0074 2017-10-10 4:10:12 VLT/SPHERE 13.2 152.2 2.36 SaA 199.C-0074 2017-10-10 4:10:12 VLT/SPHERE 12.7 152.3 2.35 SaA 199.C-0074 2017-10-10 4:10:12 VLT/SPHERE 12.7 152.3 2.35 SaA 199.C-0074 2017-10-1	2002-09-27 09:54:15	Keck/NIRC2	17.5	130.1	8.23	SaA	Viikinkoski et al. (2017)
2006-11-17 07:13:20 Keck/NIRC2 3.3 141.2 6.14 SaA Viikinkoski et al. (2017) 2006-11-17 07:53:59 Keck/NIRC2 3.3 141.2 6.14 SaA Viikinkoski et al. (2017) 2006-11-17 07:57:52 Keck/NIRC2 3.3 141.2 6.14 SaA Viikinkoski et al. (2017) 2006-11-17 08:02:23 Keck/NIRC2 3.3 141.3 6.14 SaA Viikinkoski et al. (2017) 2006-11-17 08:22:23 Keck/NIRC2 3.3 141.3 6.14 SaA Viikinkoski et al. (2017) 2006-11-17 08:22:22 Keck/NIRC2 3.3 141.3 6.14 SaA Viikinkoski et al. (2017) 2006-11-17 08:27:22 Keck/NIRC2 3.3 141.3 6.14 SaA Viikinkoski et al. (2017) 2006-11-17 08:02:23 Keck/NIRC2 3.3 141.3 6.14 SaA Viikinkoski et al. (2017) 2006-11-17 08:02:25 Keck/NIRC2 3.3 141.3 6.14 SaA Viikinkoski et al. (2017) 2006-11-17 08:02:25 Keck/NIRC2 3.3 141.3 6.14 SaA Viikinkoski et al. (2017) 2009-08-16 08:15:57 Keck/NIRC2 18.1 80.1 8.2 SaA Viikinkoski et al. (2017) 2009-08-16 08:15:57 Keck/NIRC2 18.1 80.1 8.2 SaA Viikinkoski et al. (2017) 2010-12-13 06:05:38 VILT/NaC0 21.7 66.6 12.41 SaA 086.C-0785 2010-12-13 06:55:02 VILT/NaC0 21.7 66.6 12.41 SaA 086.C-0785 2010-12-14 05:24:30 VILT/NaC0 21.4 66.6 12.35 SaA 086.C-0785 2017-10-10 3:55:12 VILT/SPHERE 13.2 152.2 2.36 SaA 199.C-0074 2017-10-10 3:59:43 VILT/SPHERE 13.2 152.2 2.36 SaA 199.C-0074 2017-10-10 4:07:50 VILT/SPHERE 13.2 152.2 2.36 SaA 199.C-0074 2017-10-10 4:10:12 VILT/SPHERE 13.2 152.2 2.36 SaA 199.C-0074 2017-10-10 4:10:12 VILT/SPHERE 12.7 152.3 2.35 SaA 199.C-0074 2017-10-11 4:43:55 VILT/SPHERE 12.7 152.3 2.35	2002-12-29 04:35:18	Keck/NIRC2	30.4	146.6	13.59	SaA	Viikinkoski et al. (2017)
2006-11-17 07:18:58 Keck/NIRC2 3.3 141.2 6.14 SaA Viikinkoski et al. (2017) 2006-11-17 07:57:59 Keck/NIRC2 3.3 141.2 6.14 SaA Viikinkoski et al. (2017) 2006-11-17 08:02:23 Keck/NIRC2 3.3 141.3 6.14 SaA Viikinkoski et al. (2017) 2006-11-17 08:02:23 Keck/NIRC2 3.3 141.3 6.14 SaA Viikinkoski et al. (2017) 2006-11-17 08:24:30 Keck/NIRC2 3.3 141.3 6.14 SaA Viikinkoski et al. (2017) 2006-11-17 08:27:22 Keck/NIRC2 3.3 141.3 6.14 SaA Viikinkoski et al. (2017) 2006-11-17 08:30:57 Keck/NIRC2 3.3 141.3 6.14 SaA Viikinkoski et al. (2017) 2009-08-16 07:50:06 Keck/NIRC2 18.1 80.1 8.2 SaA Viikinkoski et al. (2017) 2009-08-16 08:15:57 Keck/NIRC2 18.1 80.1 8.2 SaA Viikinkoski et al. (2017) 2009-08-16 08:15:57 Keck/NIRC2 18.1 80.1 8.2 SaA Viikinkoski et al. (2017) 2010-12-13 06:55:02 VLT/NaCo 21.7 66.6 12.41 SaA 086.C-0785 2010-12-13 06:55:02 VLT/NaCo 21.7 66.6 12.41 SaA 086.C-0785 2010-12-14 05:24:30 VLT/NaCo 21.4 66.6 12.35 SaA 086.C-0785 2017-10-10 3:56:12 VLT/SPHERE 13.2 152.2 2.36 SaAM 199.C-0074 2017-10-10 3:57:22 VLT/SPHERE 13.2 152.2 2.36 SaA 199.C-0074 2017-10-10 3:59:43 VLT/SPHERE 13.2 152.2 2.36 SaA 199.C-0074 2017-10-10 4:00:55 VLT/SPHERE 13.2 152.2 2.36 SaA 199.C-0074 2017-10-10 4:10:12 VLT/SPHERE 13.2 152.2 2.36 SaA 199.C-0074 2017-10-10 4:10:12 VLT/SPHERE 13.2 152.2 2.36 SaA 199.C-0074 2017-10-10 4:10:12 VLT/SPHERE 12.7 152.3 2.35 SaA 199.C-0074 2017-10-11 4:44:16 VLT/SPHERE 12.7 152.3 2.35 SaA 199.C-0074 2017-10-11 4:44:16 VLT	2006-11-17 07:06:23	Keck/NIRC2	3.3	141.2	6.14	SaA	Viikinkoski et al. (2017)
2006-11-17 07:53:59 Keck/NIRC2 3.3 141.2 6.14 SaA Viikinkoski et al. (2017) 2006-11-17 07:57:52 Keck/NIRC2 3.3 141.2 6.14 SaA Viikinkoski et al. (2017) 2006-11-17 08:24:30 Keck/NIRC2 3.3 141.3 6.14 SaA Viikinkoski et al. (2017) 2006-11-17 08:24:30 Keck/NIRC2 3.3 141.3 6.14 SaA Viikinkoski et al. (2017) 2006-11-17 08:27:22 Keck/NIRC2 3.3 141.3 6.14 SaA Viikinkoski et al. (2017) 2006-11-17 08:29:27 Keck/NIRC2 3.3 141.3 6.14 SaA Viikinkoski et al. (2017) 2009-08-16 07:50:06 Keck/NIRC2 18.1 80.1 8.2 SaA Viikinkoski et al. (2017) 2009-08-16 07:50:06 Keck/NIRC2 18.1 80.1 8.2 SaA Viikinkoski et al. (2017) 2009-08-16 08:15:57 Keck/NIRC2 18.1 80.1 8.2 SaA Viikinkoski et al. (2017) 2010-12-13 06:55:02 VLIT/NaCo 21.7 66.6 12.41 SaA 086.C-0785 2010-12-13 06:55:02 VLIT/NaCo 21.4 66.6 12.35 SaA 086.C-0785 2017-10-10 3:56:12 VLIT/SPHERE 13.2 152.2 2.36 SaA 199.C-0074 2017-10-10 3:57:22 VLIT/SPHERE 13.2 152.2 2.36 SaA 199.C-0074 2017-10-10 3:59:43 VLIT/SPHERE 13.2 152.2 2.36 SaA 199.C-0074 2017-10-10 4:00:55 VLIT/SPHERE 13.2 152.2 2.36 SaA 199.C-0074 2017-10-10 4:07:50 VLIT/SPHERE 13.2 152.2 2.36 SaA 199.C-0074 2017-10-10 4:09:51 VLIT/SPHERE 13.2 152.2 2.36 SaA 199.C-0074 2017-10-10 4:09:51 VLIT/SPHERE 13.2 152.2 2.36 SaA 199.C-0074 2017-10-10 4:09:01 VLIT/SPHERE 13.2 152.2 2.36 SaA 199.C-0074 2017-10-10 4:10:12 VLIT/SPHERE 13.2 152.2 2.36 SaA 199.C-0074 2017-10-10 4:10:12 VLIT/SPHERE 13.2 152.2 2.36 SaA 199.C-0074 2017-10-10 4:10:12 VLIT/SPHERE 13.2 152.2 2.36 SaA 199.C-0074 2017-10-10 4:44:53 VLIT/SPHERE 12.7 152.3 2.35 SaA 199.C-0074 2017-10-11 4:44:16 VLIT/SPHERE 12.7 152.3 2.35 SaA 199.C-0074 2017-10-11 5:33:04 VLIT/SPHERE 12.7 152.3 2.35 SaA 199.C-0074 2017-10-11 5:38:15 VL	2006-11-17 07:13:20	Keck/NIRC2	3.3	141.2	6.14	SaA	Viikinkoski et al. (2017)
2006-11-17 07:57:52 Keck/NIRC2 3.3 141.2 6.14 SaA Viikinkoski et al. (2017) 2006-11-17 08:02:23 Keck/NIRC2 3.3 141.3 6.14 SaA Viikinkoski et al. (2017) 2006-11-17 08:24:30 Keck/NIRC2 3.3 141.3 6.14 SaA Viikinkoski et al. (2017) 2006-11-17 08:30:57 Keck/NIRC2 3.3 141.3 6.14 SaA Viikinkoski et al. (2017) 2006-11-17 08:30:57 Keck/NIRC2 3.3 141.3 6.14 SaA Viikinkoski et al. (2017) 2009-08-16 07:50:06 Keck/NIRC2 18.1 80.1 8.2 SaA Viikinkoski et al. (2017) 2009-08-16 08:15:57 Keck/NIRC2 18.1 80.1 8.2 SaA Viikinkoski et al. (2017) 2010-12-13 06:05:38 VIIT/NaCo 21.7 66.6 12.41 SaA 086.C-0785 2010-12-13 06:55:02 VIIT/NaCo 21.7 66.6 12.41 SaA 086.C-0785 2010-12-13 06:55:02 VIIT/NaCo 21.4 66.6 12.41 SaA 086.C-0785 2017-10-10 3:56:12 VIIT/SPHERE 13.2 152.2 2.36 SaA 096.C-0785 2017-10-10 3:57:22 VIIT/SPHERE 13.2 152.2 2.36 SaA 199.C-0074 2017-10-10 3:59:43 VIIT/SPHERE 13.2 152.2 2.36 SaA 199.C-0074 2017-10-10 4:00:55 VIIT/SPHERE 13.2 152.2 2.36 SaA 199.C-0074 2017-10-10 4:10:12 VIIT/SPHERE 13.2 152.2 2.36 SaA 199.C-0074 2017-10-10 4:10:12 VIIT/SPHERE 13.2 152.2 2.36 SaA 199.C-0074 2017-10-11 4:40:41 VIIT/SPHERE 12.7 152.3 2.35 SaA 199.C-0074 2017-10-11 4:40:54 VIIT/SPHERE 12.7 152.3 2.35 SaA 199.C-0074 2017-10-11 5:34:41 VIIT/SPHERE 12.7 152.3 2	2006-11-17 07:18:58	Keck/NIRC2	3.3	141.2	6.14	SaA	Viikinkoski et al. (2017)
2006-11-17 08:02:23 Keck/NIRC2 3.3 141.3 6.14 SaA Viikinkoski et al. (2017) 2006-11-17 08:24:20 Keck/NIRC2 3.3 141.3 6.14 SaA Viikinkoski et al. (2017) 2006-11-17 08:27:22 Keck/NIRC2 3.3 141.3 6.14 SaA Viikinkoski et al. (2017) 2006-11-17 08:30:57 Keck/NIRC2 3.3 141.3 6.14 SaA Viikinkoski et al. (2017) 2009-08-16 07:50:06 Keck/NIRC2 18.1 80.1 8.2 SaA Viikinkoski et al. (2017) 2009-08-16 08:15:57 Keck/NIRC2 18.1 80.1 8.2 SaA Viikinkoski et al. (2017) 2009-08-16 08:15:57 Keck/NIRC2 18.1 80.1 8.2 SaA Viikinkoski et al. (2017) 2010-12-13 06:55:02 VLT/NaC0 21.7 66.6 12.41 SaA 086.C-0785 2010-12-13 06:55:02 VLT/NaC0 21.4 66.6 12.35 SaA 086.C-0785 2011-10-10 3:56:12 VLT/SPHERE 13.2 152.2 2.36 SaAM 199.C-0074 2017-10-10 3:57:22 VLT/SPHERE 13.2 152.2 2.36 SaA 199.C-0074 2017-10-10 3:59:43 VLT/SPHERE 13.2 152.2 2.36 SaA 199.C-0074 2017-10-10 4:07:50 VLT/SPHERE 13.2 152.2 2.36 SaA 199.C-0074 2017-10-10 4:07:50 VLT/SPHERE 13.2 152.2 2.36 SaA 199.C-0074 2017-10-10 4:09:01 VLT/SPHERE 13.2 152.2 2.36 SaA 199.C-0074 2017-10-10 4:10-12 VLT/SPHERE 13.2 152.2 2.36 SaA 199.C-0074 2017-10-10 4:10-12 VLT/SPHERE 13.2 152.2 2.36 SaA 199.C-0074 2017-10-10 4:10-12 VLT/SPHERE 13.2 152.2 2.36 SaA 199.C-0074 2017-10-11 4:40-41 VLT/SPHERE 12.7 152.3 2.35 SaA 199.C-0074 2017-10-11 4:44-16 VLT/SPHERE 12.7 152.3 2.35 SaA 199.C-0074 2017-10-11 5:34-41 VLT/SPHERE 12.7 152.3 2.35 SaA 199.C-0074 2017-10-11 5:34-41 VLT/SPHERE 12.7 152.3 2.35 SaA 199.C-0074 2017-10-11 5:38-52 VLT/SPHERE 12.7 152.3 2.35 SaA 199.C-	2006-11-17 07:53:59	Keck/NIRC2	3.3	141.2	6.14	SaA	Viikinkoski et al. (2017)
2006-11-17 08:24:30 Keck/NIRC2 3.3 141.3 6.14 SaA Viikinkoski et al. (2017) 2006-11-17 08:27:22 Keck/NIRC2 3.3 141.3 6.14 SaA Viikinkoski et al. (2017) 2006-11-17 08:30:57 Keck/NIRC2 3.3 141.3 6.14 SaA Viikinkoski et al. (2017) 2009-08-16 07:50:06 Keck/NIRC2 18.1 80.1 8.2 SaA Viikinkoski et al. (2017) 2009-08-16 08:15:57 Keck/NIRC2 18.1 80.1 8.2 SaA Viikinkoski et al. (2017) 2009-08-16 08:15:57 Keck/NIRC2 18.1 80.1 8.2 SaA Viikinkoski et al. (2017) 2010-12-13 06:50:38 VLT/NaCo 21.7 66.6 12.41 SaA 086.C-0785 2010-12-13 06:55:02 VLT/NaCo 21.4 66.6 12.41 SaA 086.C-0785 2010-12-14 05:24:30 VLT/NaCo 21.4 66.6 12.35 SaA 086.C-0785 2017-10-10 3:56:12 VLT/SPHERE 13.2 152.2 2.36 SaA 199.C-0074 2017-10-10 3:57:22 VLT/SPHERE 13.2 152.2 2.36 SaA 199.C-0074 2017-10-10 3:59:43 VLT/SPHERE 13.2 152.2 2.36 SaA 199.C-0074 2017-10-10 4:00:55 VLT/SPHERE 13.2 152.2 2.36 SaA 199.C-0074 2017-10-10 4:10:12 VLT/SPHERE 13.2 152.2 2.36 SaA 199.C-0074 2017-10-10 4:10:12 VLT/SPHERE 13.2 152.2 2.36 SaA 199.C-0074 2017-10-10 4:11:22 VLT/SPHERE 13.2 152.2 2.36 SaA 199.C-0074 2017-10-10 4:11:22 VLT/SPHERE 13.2 152.2 2.36 SaA 199.C-0074 2017-10-10 4:11:22 VLT/SPHERE 13.2 152.2 2.36 SaA 199.C-0074 2017-10-10 4:11:23 VLT/SPHERE 12.7 152.3 2.35 SaA 199.C-0074 2017-10-11 4:44:16 VLT/SPHERE 12.7 152.3 2.35 SaA 199.C-0074 2017-10-11 5:34:41 VLT/SPHERE 12.7 152.3 2.35 SaA 199.C-0074 2017-10-11 5:35:41 VLT/SPHERE 12.7 152.3 2.35 SaA 199.C-0074 2017-10-11	2006-11-17 07:57:52	Keck/NIRC2	3.3	141.2	6.14	SaA	Viikinkoski et al. (2017)
2006-11-17 08:27:22 Keck/NIRC2 3.3 141.3 6.14 SaA Viikinkoski et al. (2017) 2006-11-17 08:30:57 Keck/NIRC2 3.3 141.3 6.14 SaA Viikinkoski et al. (2017) 2009-08-16 07:50:06 Keck/NIRC2 18.1 80.1 8.2 SaA Viikinkoski et al. (2017) 2009-08-16 08:15:57 Keck/NIRC2 18.1 80.1 8.2 SaA Viikinkoski et al. (2017) 2010-12-13 06:05:38 VLT/NaCo 21.7 66.6 12.41 SaA 086.C-0785 2010-12-13 06:55:02 VLT/NaCo 21.7 66.6 12.41 SaA 086.C-0785 2010-12-14 05:24:30 VLT/NaCo 21.4 66.6 12.35 SaA 086.C-0785 2011-10-10 3:56:12 VLT/SPHERE 13.2 152.2 2.36 SaAM 199.C-0074 2017-10-10 3:57:22 VLT/SPHERE 13.2 152.2 2.36 SaA 199.C-0074 2017-10-10 3:59:43 VLT/SPHERE 13.2 152.2 2.36 SaA 199.C-0074 2017-10-10 4:00:55 VLT/SPHERE 13.2 152.2 2.36 SaA 199.C-0074 2017-10-10 4:00:55 VLT/SPHERE 13.2 152.2 2.36 SaAM 199.C-0074 2017-10-10 4:00:55 VLT/SPHERE 13.2 152.2 2.36 SaAM 199.C-0074 2017-10-10 4:00:50 VLT/SPHERE 13.2 152.2 2.36 SaAM 199.C-0074 2017-10-10 4:00:01 VLT/SPHERE 13.2 152.2 2.36 SaAM 199.C-0074 2017-10-10 4:00:01 VLT/SPHERE 13.2 152.2 2.36 SaA 199.C-0074 2017-10-10 4:11:22 VLT/SPHERE 13.2 152.2 2.36 SaA 199.C-0074 2017-10-10 4:11:22 VLT/SPHERE 13.2 152.2 2.36 SaA 199.C-0074 2017-10-10 4:11:22 VLT/SPHERE 13.2 152.2 2.36 SaA 199.C-0074 2017-10-10 4:11:32 VLT/SPHERE 13.2 152.2 2.36 SaA 199.C-0074 2017-10-10 4:10:12 VLT/SPHERE 13.2 152.2 2.36 SaA 199.C-0074 2017-10-10 4:10:13 VLT/SPHERE 13.2 152.2 2.36 SaA 199.C-0074 2017-10-11 5:34:41 VLT/SPHERE 12.7 152.3 2.35 SaA 199.C-0074 2017-10-11 4:44:16 VLT/SPHERE 12.7 152.3 2.35 SaA 199.C-0074 2017-10-11 5:38:41 VLT/SPHERE 12.7 152.3 2.35 SaA 199.C-0074 2017-10-11 5:38:41 VLT/SPHERE 12.7 152.3 2.35 SaA 199.C-0074 2017-10-11 5:38:31 VLT/SPHERE	2006-11-17 08:02:23	Keck/NIRC2	3.3	141.3	6.14	SaA	Viikinkoski et al. (2017)
2006-11-17 08:30:57 Keck/NIRC2 3.3 141.3 6.14 SaA Viikinkoski et al. (2017) 2009-08-16 07:50:06 Keck/NIRC2 18.1 80.1 8.2 SaA Viikinkoski et al. (2017) 2009-08-16 08:15:57 Keck/NIRC2 18.1 80.1 8.2 SaA Viikinkoski et al. (2017) 2010-12-13 06:05:38 VLT/NaCo 21.7 66.6 12.41 SaA 086.C-0785 2010-12-13 06:55:02 VLT/NaCo 21.4 66.6 12.41 SaA 086.C-0785 2017-10-10 3:56:12 VLT/SPHERE 13.2 152.2 2.36 SaA 086.C-0785 2017-10-10 3:59:12 VLT/SPHERE 13.2 152.2 2.36 SaA 199.C-0074 2017-10-10 3:59:43 VLT/SPHERE 13.2 152.2 2.36 SaA 199.C-0074 2017-10-10 4:00:55 VLT/SPHERE 13.2 152.2 2.36 SaA 199.C-0074 2017-10-10 4:00:55 VLT/SPHERE 13.2 152.2 2.36 SaA 199.C-0074	2006-11-17 08:24:30	Keck/NIRC2	3.3	141.3	6.14	SaA	Viikinkoski et al. (2017)
2009-08-16 07:50:06 Keck/NIRC2 18.1 80.1 8.2 SaA Viikinkoski et al. (2017) 2009-08-16 08:15:57 Keck/NIRC2 18.1 80.1 8.2 SaA Viikinkoski et al. (2017) 2010-12-13 06:05:38 VLT/NaC0 21.7 66.6 12.41 SaA 086.C-0785 2010-12-13 06:55:02 VLT/NaC0 21.7 66.6 12.41 SaA 086.C-0785 2010-12-14 05:24:30 VLT/NaC0 21.4 66.6 12.35 SaA 086.C-0785 2017-10-10 3:56:12 VLT/SPHERE 13.2 152.2 2.36 SaAM 199.C-0074 2017-10-10 3:57:22 VLT/SPHERE 13.2 152.2 2.36 SaA 199.C-0074 2017-10-10 3:59:43 VLT/SPHERE 13.2 152.2 2.36 SaA 199.C-0074 2017-10-10 4:00:55 VLT/SPHERE 13.2 152.2 2.36 SaAM 199.C-0074 2017-10-10 4:00:55 VLT/SPHERE 13.2 152.2 2.36 SaAM 199.C-0074 2017-10-10 4:00:55 VLT/SPHERE 13.2 152.2 2.36 SaAM 199.C-0074 2017-10-10 4:00:50 VLT/SPHERE 13.2 152.2 2.36 SaAM 199.C-0074 2017-10-10 4:00:50 VLT/SPHERE 13.2 152.2 2.36 SaAM 199.C-0074 2017-10-10 4:10:12 VLT/SPHERE 13.2 152.2 2.36 SaA 199.C-0074 2017-10-10 4:10:12 VLT/SPHERE 13.2 152.2 2.36 SaA 199.C-0074 2017-10-10 4:10:12 VLT/SPHERE 13.2 152.2 2.36 SaA 199.C-0074 2017-10-10 4:11:23 VLT/SPHERE 13.2 152.2 2.36 SaA 199.C-0074 2017-10-10 4:11:23 VLT/SPHERE 13.2 152.2 2.36 SaA 199.C-0074 2017-10-10 4:40:41 VLT/SPHERE 12.7 152.3 2.35 SaAM 199.C-0074 2017-10-11 4:40:41 VLT/SPHERE 12.7 152.3 2.35 SaA 199.C-0074 2017-10-11 4:43:05 VLT/SPHERE 12.7 152.3 2.35 SaA 199.C-0074 2017-10-11 5:38:15 VLT/SPHERE 12.7 152.3 2.35 SaA 199.C-0074 2017-10-11 5:38:35 VLT/SPHERE 12.7 152.3 2.35 SaA	2006-11-17 08:27:22	Keck/NIRC2	3.3	141.3	6.14	SaA	Viikinkoski et al. (2017)
2009-08-16 08:15:57 Keck/NIRC2 18.1 80.1 8.2 SaA Viikinkoski et al. (2017) 2010-12-13 06:05:38 VLT/NaCo 21.7 66.6 12.41 SaA 086.C-0785 2010-12-14 05:24:30 VLT/NaCo 21.4 66.6 12.35 SaA 086.C-0785 2017-10-10 3:55:12 VLT/SPHERE 13.2 152.2 2.36 SaAM 199.C-0074 2017-10-10 3:55:22 VLT/SPHERE 13.2 152.2 2.36 SaA 199.C-0074 2017-10-10 3:58:33 VLT/SPHERE 13.2 152.2 2.36 SaA 199.C-0074 2017-10-10 3:59:43 VLT/SPHERE 13.2 152.2 2.36 SaA 199.C-0074 2017-10-10 4:00:55 VLT/SPHERE 13.2 152.2 2.36 SaA 199.C-0074 2017-10-10 4:00:55 VLT/SPHERE 13.2 152.2 2.36 SaA 199.C-0074 2017-10-10 4:07:50 VLT/SPHERE 13.2 152.2 2.36 SaA 199.C-0074 2017-10-10 4:09:01 VLT/SPHERE 13.2 152.2 2.36 SaA 199.C-0074 2017-10-10 4:09:01 VLT/SPHERE 13.2 152.2 2.36 SaA 199.C-0074 2017-10-10 4:10:12 VLT/SPHERE 13.2 152.2 2.36 SaA 199.C-0074 2017-10-10 4:10:12 VLT/SPHERE 13.2 152.2 2.36 SaA 199.C-0074 2017-10-10 4:11:22 VLT/SPHERE 13.2 152.2 2.36 SaA 199.C-0074 2017-10-10 4:11:22 VLT/SPHERE 13.2 152.2 2.36 SaA 199.C-0074 2017-10-10 4:14:4:15 VLT/SPHERE 13.2 152.2 2.36 SaA 199.C-0074 2017-10-11 4:44:15 VLT/SPHERE 13.2 152.2 2.36 SaA 199.C-0074 2017-10-11 4:44:16 VLT/SPHERE 12.7 152.3 2.35 SaA 199.C-0074 2017-10-11 4:44:16 VLT/SPHERE 12.7 152.3 2.35 SaA 199.C-0074 2017-10-11 5:35:52 VLT/SPHERE 12.7 152.3 2.35 SaA 199.C-0074 2017-10-11 5:38:15 VLT/SPHERE 12.7 152.3 2.35 SaA 199.C-0074 2017-10-11 5:38:15 VLT/SPHERE 12.7 152.3 2.35 SaA 199.C-0074 2017-10-11 5:38:15 VLT/SPHERE 12.7 152.3 2.35 SaA 199.C-0074 2017	2006-11-17 08:30:57	Keck/NIRC2	3.3	141.3	6.14	SaA	Viikinkoski et al. (2017)
2010-12-13 06:05:38	2009-08-16 07:50:06	Keck/NIRC2	18.1	80.1	8.2	SaA	Viikinkoski et al. (2017)
2010-12-13 06:55:02 VLT/NaCo 21.7 66.6 12.41 SaA 086.C-0785 2010-12-14 05:24:30 VLT/NaCo 21.4 66.6 12.35 SaA 086.C-0785 2017-10-10 3:56:12 VLT/SPHERE 13.2 152.2 2.36 SaAM 199.C-0074 2017-10-10 3:57:22 VLT/SPHERE 13.2 152.2 2.36 SaA 199.C-0074 2017-10-10 3:58:33 VLT/SPHERE 13.2 152.2 2.36 SaA 199.C-0074 2017-10-10 3:59:43 VLT/SPHERE 13.2 152.2 2.36 SaA 199.C-0074 2017-10-10 4:00:55 VLT/SPHERE 13.2 152.2 2.36 SaA 199.C-0074 2017-10-10 4:07:50 VLT/SPHERE 13.2 152.2 2.36 SaAM 199.C-0074 2017-10-10 4:07:50 VLT/SPHERE 13.2 152.2 2.36 SaAM 199.C-0074 2017-10-10 4:09:01 VLT/SPHERE 13.2 152.2 2.36 SaA 199.C-0074 2017-10-10 4:10:12 VLT/SPHERE 13.2 152.2 2.36 SaA 199.C-0074 2017-10-10 4:10:12 VLT/SPHERE 13.2 152.2 2.36 SaA 199.C-0074 2017-10-10 4:11:22 VLT/SPHERE 13.2 152.2 2.36 SaA 199.C-0074 2017-10-10 4:11:22 VLT/SPHERE 13.2 152.2 2.36 SaA 199.C-0074 2017-10-11 4:40:41 VLT/SPHERE 13.2 152.2 2.36 SaA 199.C-0074 2017-10-11 4:40:41 VLT/SPHERE 12.7 152.3 2.35 SaAM 199.C-0074 2017-10-11 4:41:53 VLT/SPHERE 12.7 152.3 2.35 SaA 199.C-0074 2017-10-11 4:44:6 VLT/SPHERE 12.7 152.3 2.35 SaA 199.C-0074 2017-10-11 4:44:6 VLT/SPHERE 12.7 152.3 2.35 SaA 199.C-0074 2017-10-11 5:34:41 VLT/SPHERE 12.7 152.3 2.35 SaA 199.C-0074 2017-10-11 5:34:41 VLT/SPHERE 12.7 152.3 2.35 SaA 199.C-0074 2017-10-11 5:38:15 VLT/SPHERE 12.7 152.3 2.35 SaA 199.C-0074 2017-10-11 5:39:25 VLT/SPHERE 12.7 152.4 2.35 SaA 199.C-0074 2017-10-11 5:39:45	2009-08-16 08:15:57	Keck/NIRC2	18.1	80.1	8.2	SaA	Viikinkoski et al. (2017)
2010-12-14 05:24:30 VLT/NaCo 21.4 66.6 12.35 SaA 086.C-0785	2010-12-13 06:05:38	VLT/NaCo	21.7	66.6	12.41	SaA	086.C-0785
2017-10-10 3:56:12 VLT/SPHERE 13.2 152.2 2.36 SaAM 199.C-0074	2010-12-13 06:55:02	VLT/NaCo	21.7	66.6	12.41	SaA	086.C-0785
2017-10-10 3:57:22 VLT/SPHERE 13.2 152.2 2.36 SaA 199.C-0074	2010-12-14 05:24:30	VLT/NaCo	21.4	66.6	12.35	SaA	086.C-0785
2017-10-10 3:58:33	2017-10-10 3:56:12	VLT/SPHERE	13.2	152.2	2.36	SaAM	199.C-0074
2017-10-10 3:59:43 VLT/SPHERE 13.2 152.2 2.36 SaA 199.C-0074	2017-10-10 3:57:22	VLT/SPHERE	13.2	152.2	2.36	SaA	199.C-0074
2017-10-10 4:00:55 VLT/SPHERE 13.2 152.2 2.36 SaAM 199.C-0074 2017-10-10 4:07:50 VLT/SPHERE 13.2 152.2 2.36 SaAM 199.C-0074 2017-10-10 4:09:01 VLT/SPHERE 13.2 152.2 2.36 SaA 199.C-0074 2017-10-10 4:10:12 VLT/SPHERE 13.2 152.2 2.36 SaA 199.C-0074 2017-10-10 4:11:22 VLT/SPHERE 13.2 152.2 2.36 SaA 199.C-0074 2017-10-10 4:12:32 VLT/SPHERE 13.2 152.2 2.36 SaA 199.C-0074 2017-10-11 4:40:41 VLT/SPHERE 12.7 152.3 2.35 SaAM 199.C-0074 2017-10-11 4:44:53 VLT/SPHERE 12.7 152.3 2.35 SaA 199.C-0074 2017-10-11 4:44:165 VLT/SPHERE 12.7 152.3 2.35 SaA 199.C-0074 2017-10-11 5:34:41 VLT/SPHERE 12.7 152.3 2.35 SaA 199.C-0074 2017-10-11 5:35:52	2017-10-10 3:58:33	VLT/SPHERE	13.2	152.2	2.36	SaA	199.C-0074
2017-10-10 4:07:50 VLT/SPHERE 13.2 152.2 2.36 SaAM 199.C-0074 2017-10-10 4:09:01 VLT/SPHERE 13.2 152.2 2.36 SaA 199.C-0074 2017-10-10 4:10:12 VLT/SPHERE 13.2 152.2 2.36 SaA 199.C-0074 2017-10-10 4:11:22 VLT/SPHERE 13.2 152.2 2.36 SaA 199.C-0074 2017-10-10 4:12:32 VLT/SPHERE 13.2 152.2 2.36 SaA 199.C-0074 2017-10-11 4:40:41 VLT/SPHERE 12.7 152.3 2.35 SaAM 199.C-0074 2017-10-11 4:40:41 VLT/SPHERE 12.7 152.3 2.35 SaA 199.C-0074 2017-10-11 4:43:05 VLT/SPHERE 12.7 152.3 2.35 SaA 199.C-0074 2017-10-11 4:44:16 VLT/SPHERE 12.7 152.3 2.35 SaA 199.C-0074 2017-10-11 5:34:41 VLT/SPHERE 12.7 152.3 2.35 SaA 199.C-0074 2017-10-11 5:34:41	2017-10-10 3:59:43	VLT/SPHERE	13.2	152.2	2.36	SaA	199.C-0074
2017-10-10 4:09:01 VLT/SPHERE 13.2 152.2 2.36 SaA 199.C-0074 2017-10-10 4:10:12 VLT/SPHERE 13.2 152.2 2.36 SaA 199.C-0074 2017-10-10 4:11:22 VLT/SPHERE 13.2 152.2 2.36 SaA 199.C-0074 2017-10-10 4:12:32 VLT/SPHERE 13.2 152.2 2.36 SaA 199.C-0074 2017-10-11 4:40:41 VLT/SPHERE 12.7 152.3 2.35 SaAM 199.C-0074 2017-10-11 4:41:53 VLT/SPHERE 12.7 152.3 2.35 SaA 199.C-0074 2017-10-11 4:43:05 VLT/SPHERE 12.7 152.3 2.35 SaA 199.C-0074 2017-10-11 4:44:16 VLT/SPHERE 12.7 152.3 2.35 SaA 199.C-0074 2017-10-11 5:34:41 VLT/SPHERE 12.7 152.3 2.35 SaA 199.C-0074 2017-10-11 5:35:52 VLT/SPHERE 12.7 152.3 2.35 SaA 199.C-0074 2017-10-11 5:38:15	2017-10-10 4:00:55	VLT/SPHERE	13.2	152.2	2.36	SaAM	199.C-0074
2017-10-10 4:10:12 VLT/SPHERE 13.2 152.2 2.36 SaA 199.C-0074 2017-10-10 4:11:22 VLT/SPHERE 13.2 152.2 2.36 SaA 199.C-0074 2017-10-10 4:12:32 VLT/SPHERE 13.2 152.2 2.36 SaA 199.C-0074 2017-10-11 4:40:41 VLT/SPHERE 12.7 152.3 2.35 SaAM 199.C-0074 2017-10-11 4:41:53 VLT/SPHERE 12.7 152.3 2.35 SaA 199.C-0074 2017-10-11 4:43:05 VLT/SPHERE 12.7 152.3 2.35 SaA 199.C-0074 2017-10-11 4:44:16 VLT/SPHERE 12.7 152.3 2.35 SaA 199.C-0074 2017-10-11 5:34:41 VLT/SPHERE 12.7 152.3 2.35 SaA 199.C-0074 2017-10-11 5:34:41 VLT/SPHERE 12.7 152.3 2.35 SaA 199.C-0074 2017-10-11 5:35:52 VLT/SPHERE 12.7 152.3 2.35 SaA 199.C-0074 2017-10-11 5:38:15	2017-10-10 4:07:50	VLT/SPHERE	13.2	152.2	2.36	SaAM	199.C-0074
2017-10-10 4:11:22 VLT/SPHERE 13.2 152.2 2.36 SaA 199.C-0074 2017-10-10 4:12:32 VLT/SPHERE 13.2 152.2 2.36 SaA 199.C-0074 2017-10-11 4:40:41 VLT/SPHERE 12.7 152.3 2.35 SaAM 199.C-0074 2017-10-11 4:41:53 VLT/SPHERE 12.7 152.3 2.35 SaA 199.C-0074 2017-10-11 4:43:05 VLT/SPHERE 12.7 152.3 2.35 SaA 199.C-0074 2017-10-11 4:44:16 VLT/SPHERE 12.7 152.3 2.35 SaAM 199.C-0074 2017-10-11 5:34:41 VLT/SPHERE 12.7 152.3 2.35 SaA 199.C-0074 2017-10-11 5:35:52 VLT/SPHERE 12.7 152.3 2.35 SaA 199.C-0074 2017-10-11 5:37:04 VLT/SPHERE 12.7 152.3 2.35 SaA 199.C-0074 2017-10-11 5:39:25 VLT/SPHERE 12.7 152.3 2.35 SaA 199.C-0074 2017-10-11 6:29:45 VLT/SPHERE 12.7 152.4 2.35 SaA 199.C-0074 <td>2017-10-10 4:09:01</td> <td>VLT/SPHERE</td> <td>13.2</td> <td>152.2</td> <td>2.36</td> <td>SaA</td> <td>199.C-0074</td>	2017-10-10 4:09:01	VLT/SPHERE	13.2	152.2	2.36	SaA	199.C-0074
2017-10-10 4:12:32 VLT/SPHERE 13.2 152.2 2.36 SaA 199.C-0074 2017-10-11 4:40:41 VLT/SPHERE 12.7 152.3 2.35 SaAM 199.C-0074 2017-10-11 4:41:53 VLT/SPHERE 12.7 152.3 2.35 SaA 199.C-0074 2017-10-11 4:43:05 VLT/SPHERE 12.7 152.3 2.35 SaA 199.C-0074 2017-10-11 4:44:16 VLT/SPHERE 12.7 152.3 2.35 SaAM 199.C-0074 2017-10-11 5:34:41 VLT/SPHERE 12.7 152.3 2.35 SaA 199.C-0074 2017-10-11 5:34:41 VLT/SPHERE 12.7 152.3 2.35 SaA 199.C-0074 2017-10-11 5:35:52 VLT/SPHERE 12.7 152.3 2.35 SaA 199.C-0074 2017-10-11 5:37:04 VLT/SPHERE 12.7 152.3 2.35 SaA 199.C-0074 2017-10-11 5:39:25 VLT/SPHERE 12.7 152.3 2.35 SaA 199.C-0074 2017-10-11 6:29:45	2017-10-10 4:10:12	VLT/SPHERE	13.2	152.2	2.36	SaA	199.C-0074
2017-10-11 4:40:41 VLT/SPHERE 12.7 152.3 2.35 SaAM 199.C-0074 2017-10-11 4:41:53 VLT/SPHERE 12.7 152.3 2.35 SaA 199.C-0074 2017-10-11 4:43:05 VLT/SPHERE 12.7 152.3 2.35 SaA 199.C-0074 2017-10-11 4:44:16 VLT/SPHERE 12.7 152.3 2.35 SaAM 199.C-0074 2017-10-11 4:45:26 VLT/SPHERE 12.7 152.3 2.35 SaA 199.C-0074 2017-10-11 5:34:41 VLT/SPHERE 12.7 152.3 2.35 SaAM 199.C-0074 2017-10-11 5:35:52 VLT/SPHERE 12.7 152.3 2.35 SaA 199.C-0074 2017-10-11 5:37:04 VLT/SPHERE 12.7 152.3 2.35 SaA 199.C-0074 2017-10-11 5:38:15 VLT/SPHERE 12.7 152.3 2.35 SaAM 199.C-0074 2017-10-11 5:39:25 VLT/SPHERE 12.7 152.3 2.35 SaA 199.C-0074 2017-10-11 6:29:45	2017-10-10 4:11:22	VLT/SPHERE	13.2	152.2	2.36	SaA	199.C-0074
2017-10-11 4:41:53 VLT/SPHERE 12.7 152.3 2.35 SaA 199.C-0074 2017-10-11 4:43:05 VLT/SPHERE 12.7 152.3 2.35 SaA 199.C-0074 2017-10-11 4:44:16 VLT/SPHERE 12.7 152.3 2.35 SaAM 199.C-0074 2017-10-11 4:45:26 VLT/SPHERE 12.7 152.3 2.35 SaA 199.C-0074 2017-10-11 5:34:41 VLT/SPHERE 12.7 152.3 2.35 SaAM 199.C-0074 2017-10-11 5:35:52 VLT/SPHERE 12.7 152.3 2.35 SaA 199.C-0074 2017-10-11 5:37:04 VLT/SPHERE 12.7 152.3 2.35 SaA 199.C-0074 2017-10-11 5:38:15 VLT/SPHERE 12.7 152.3 2.35 SaAM 199.C-0074 2017-10-11 5:39:25 VLT/SPHERE 12.7 152.3 2.35 SaA 199.C-0074 2017-10-11 6:28:33 VLT/SPHERE 12.7 152.4 2.35 SaAM 199.C-0074 2017-10-11 6:29:45	2017-10-10 4:12:32	VLT/SPHERE	13.2	152.2	2.36	SaA	199.C-0074
2017-10-11 4:43:05 VLT/SPHERE 12.7 152.3 2.35 SaA 199.C-0074 2017-10-11 4:44:16 VLT/SPHERE 12.7 152.3 2.35 SaAM 199.C-0074 2017-10-11 4:45:26 VLT/SPHERE 12.7 152.3 2.35 SaA 199.C-0074 2017-10-11 5:34:41 VLT/SPHERE 12.7 152.3 2.35 SaAM 199.C-0074 2017-10-11 5:35:52 VLT/SPHERE 12.7 152.3 2.35 SaA 199.C-0074 2017-10-11 5:37:04 VLT/SPHERE 12.7 152.3 2.35 SaA 199.C-0074 2017-10-11 5:38:15 VLT/SPHERE 12.7 152.3 2.35 SaAM 199.C-0074 2017-10-11 5:39:25 VLT/SPHERE 12.7 152.3 2.35 SaA 199.C-0074 2017-10-11 6:28:33 VLT/SPHERE 12.7 152.4 2.35 SaAM 199.C-0074 2017-10-11 6:29:45 VLT/SPHERE 12.7 152.4 2.35 SaA 199.C-0074 2017-10-11 6:30:57	2017-10-11 4:40:41	VLT/SPHERE	12.7	152.3	2.35	SaAM	199.C-0074
2017-10-11 4:44:16 VLT/SPHERE 12.7 152.3 2.35 SaAM 199.C-0074 2017-10-11 4:45:26 VLT/SPHERE 12.7 152.3 2.35 SaA 199.C-0074 2017-10-11 5:34:41 VLT/SPHERE 12.7 152.3 2.35 SaAM 199.C-0074 2017-10-11 5:35:52 VLT/SPHERE 12.7 152.3 2.35 SaA 199.C-0074 2017-10-11 5:37:04 VLT/SPHERE 12.7 152.3 2.35 SaA 199.C-0074 2017-10-11 5:38:15 VLT/SPHERE 12.7 152.3 2.35 SaAM 199.C-0074 2017-10-11 5:39:25 VLT/SPHERE 12.7 152.3 2.35 SaA 199.C-0074 2017-10-11 6:28:33 VLT/SPHERE 12.7 152.4 2.35 SaAM 199.C-0074 2017-10-11 6:29:45 VLT/SPHERE 12.7 152.4 2.35 SaA 199.C-0074 2017-10-11 6:30:57 VLT/SPHERE 12.7 152.4 2.35 SaA 199.C-0074	2017-10-11 4:41:53	VLT/SPHERE	12.7	152.3	2.35	SaA	199.C-0074
2017-10-11 4:45:26 VLT/SPHERE 12.7 152.3 2.35 SaA 199.C-0074 2017-10-11 5:34:41 VLT/SPHERE 12.7 152.3 2.35 SaAM 199.C-0074 2017-10-11 5:35:52 VLT/SPHERE 12.7 152.3 2.35 SaA 199.C-0074 2017-10-11 5:37:04 VLT/SPHERE 12.7 152.3 2.35 SaA 199.C-0074 2017-10-11 5:38:15 VLT/SPHERE 12.7 152.3 2.35 SaAM 199.C-0074 2017-10-11 5:39:25 VLT/SPHERE 12.7 152.3 2.35 SaA 199.C-0074 2017-10-11 6:28:33 VLT/SPHERE 12.7 152.4 2.35 SaAM 199.C-0074 2017-10-11 6:29:45 VLT/SPHERE 12.7 152.4 2.35 SaA 199.C-0074 2017-10-11 6:30:57 VLT/SPHERE 12.7 152.4 2.35 SaA 199.C-0074	2017-10-11 4:43:05	VLT/SPHERE	12.7	152.3	2.35	SaA	199.C-0074
2017-10-11 5:34:41 VLT/SPHERE 12.7 152.3 2.35 SaAM 199.C-0074 2017-10-11 5:35:52 VLT/SPHERE 12.7 152.3 2.35 SaA 199.C-0074 2017-10-11 5:37:04 VLT/SPHERE 12.7 152.3 2.35 SaA 199.C-0074 2017-10-11 5:38:15 VLT/SPHERE 12.7 152.3 2.35 SaAM 199.C-0074 2017-10-11 5:39:25 VLT/SPHERE 12.7 152.3 2.35 SaA 199.C-0074 2017-10-11 6:28:33 VLT/SPHERE 12.7 152.4 2.35 SaAM 199.C-0074 2017-10-11 6:29:45 VLT/SPHERE 12.7 152.4 2.35 SaA 199.C-0074 2017-10-11 6:30:57 VLT/SPHERE 12.7 152.4 2.35 SaA 199.C-0074	2017-10-11 4:44:16	VLT/SPHERE	12.7	152.3	2.35	SaAM	199.C-0074
2017-10-11 5:35:52 VLT/SPHERE 12.7 152.3 2.35 SaA 199.C-0074 2017-10-11 5:37:04 VLT/SPHERE 12.7 152.3 2.35 SaA 199.C-0074 2017-10-11 5:38:15 VLT/SPHERE 12.7 152.3 2.35 SaAM 199.C-0074 2017-10-11 5:39:25 VLT/SPHERE 12.7 152.3 2.35 SaA 199.C-0074 2017-10-11 6:28:33 VLT/SPHERE 12.7 152.4 2.35 SaAM 199.C-0074 2017-10-11 6:29:45 VLT/SPHERE 12.7 152.4 2.35 SaA 199.C-0074 2017-10-11 6:30:57 VLT/SPHERE 12.7 152.4 2.35 SaA 199.C-0074	2017-10-11 4:45:26	VLT/SPHERE	12.7	152.3	2.35	SaA	199.C-0074
2017-10-11 5:37:04 VLT/SPHERE 12.7 152.3 2.35 SaA 199.C-0074 2017-10-11 5:38:15 VLT/SPHERE 12.7 152.3 2.35 SaAM 199.C-0074 2017-10-11 5:39:25 VLT/SPHERE 12.7 152.3 2.35 SaA 199.C-0074 2017-10-11 6:28:33 VLT/SPHERE 12.7 152.4 2.35 SaAM 199.C-0074 2017-10-11 6:29:45 VLT/SPHERE 12.7 152.4 2.35 SaA 199.C-0074 2017-10-11 6:30:57 VLT/SPHERE 12.7 152.4 2.35 SaA 199.C-0074	2017-10-11 5:34:41	VLT/SPHERE	12.7	152.3	2.35	SaAM	199.C-0074
2017-10-11 5:37:04 VLT/SPHERE 12.7 152.3 2.35 SaA 199.C-0074 2017-10-11 5:38:15 VLT/SPHERE 12.7 152.3 2.35 SaAM 199.C-0074 2017-10-11 5:39:25 VLT/SPHERE 12.7 152.3 2.35 SaA 199.C-0074 2017-10-11 6:28:33 VLT/SPHERE 12.7 152.4 2.35 SaAM 199.C-0074 2017-10-11 6:29:45 VLT/SPHERE 12.7 152.4 2.35 SaA 199.C-0074 2017-10-11 6:30:57 VLT/SPHERE 12.7 152.4 2.35 SaA 199.C-0074	2017-10-11 5:35:52	VLT/SPHERE	12.7	152.3	2.35	SaA	199.C-0074
2017-10-11 5:38:15 VLT/SPHERE 12.7 152.3 2.35 SaAM 199.C-0074 2017-10-11 5:39:25 VLT/SPHERE 12.7 152.3 2.35 SaA 199.C-0074 2017-10-11 6:28:33 VLT/SPHERE 12.7 152.4 2.35 SaAM 199.C-0074 2017-10-11 6:29:45 VLT/SPHERE 12.7 152.4 2.35 SaA 199.C-0074 2017-10-11 6:30:57 VLT/SPHERE 12.7 152.4 2.35 SaA 199.C-0074							
2017-10-11 6:28:33 VLT/SPHERE 12.7 152.4 2.35 SaAM 199.C-0074 2017-10-11 6:29:45 VLT/SPHERE 12.7 152.4 2.35 SaA 199.C-0074 2017-10-11 6:30:57 VLT/SPHERE 12.7 152.4 2.35 SaA 199.C-0074						SaAM	
2017-10-11 6:29:45 VLT/SPHERE 12.7 152.4 2.35 SaA 199.C-0074 2017-10-11 6:30:57 VLT/SPHERE 12.7 152.4 2.35 SaA 199.C-0074	2017-10-11 5:39:25	VLT/SPHERE	12.7	152.3	2.35	SaA	199.C-0074
2017-10-11 6:30:57 VLT/SPHERE 12.7 152.4 2.35 SaA 199.C-0074	2017-10-11 6:28:33	VLT/SPHERE	12.7	152.4	2.35	SaAM	199.C-0074
2017-10-11 6:30:57 VLT/SPHERE 12.7 152.4 2.35 SaA 199.C-0074	2017-10-11 6:29:45	VLT/SPHERE	12.7	152.4	2.35	SaA	199.C-0074
2011 10 11 0.22.01 121011121CD 12.1 122.T 2.22 DWW1 177.C-007	2017-10-11 6:32:07	VLT/SPHERE	12.7	152.4	2.35	SaAM	199.C-0074
2017-10-11 6:33:18 VLT/SPHERE 12.7 152.4 2.35 SaA 199.C-0074							
2019-02-25 03:50:05 VLT/SPHERE 12.7 19.8 5.26 SA 199.C-0074							
2019-02-25 03:52:55 VLT/SPHERE 12.7 19.8 5.26 SA 199.C-0074							

Table A2 - continued

Time	Instrument	φ ($^{\circ}$)	ξ (°)	$\delta (km px^{-1})$	Usage	Reference
2019-02-25 03:55:45	VLT/SPHERE	12.7	19.8	5.26	SAM	199.C-0074
2019-02-25 03:58:34	VLT/SPHERE	12.7	19.8	5.26	SA	199.C-0074
2019-02-25 04:01:22	VLT/SPHERE	12.7	19.8	5.26	SAM	199.C-0074
2019-03-15 02:53:44	VLT/SPHERE	12.7	18.9	4.93	SAM	199.C-0074
2019-03-15 02:56:33	VLT/SPHERE	12.7	18.9	4.93	SA	199.C-0074
2019-03-15 02:59:23	VLT/SPHERE	12.7	18.9	4.93	SAM	199.C-0074
2019-03-15 03:02:13	VLT/SPHERE	12.7	18.9	4.93	SA	199.C-0074
2019-03-15 03:05:03	VLT/SPHERE	12.7	18.9	4.93	SAM	199.C-0074

APPENDIX B: OBSERVATIONS' COMPARISON

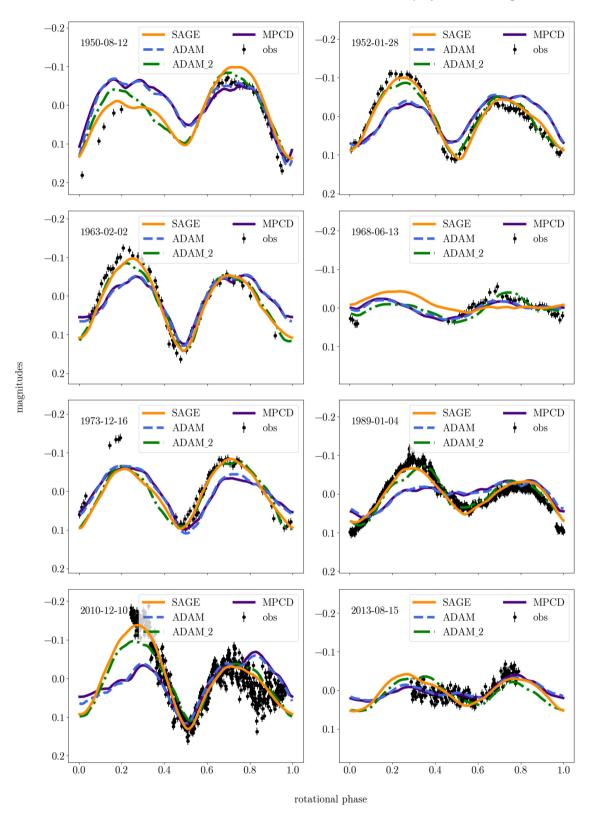


Figure B1. Comparison of synthetic models' light curves with selected observations of (7) Iris.

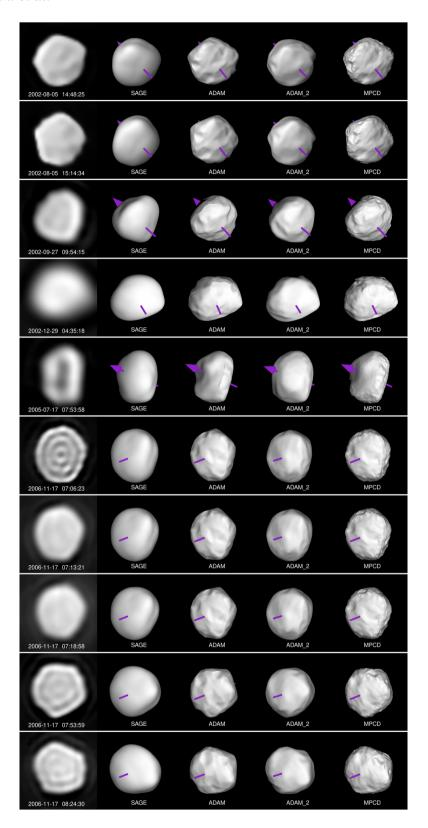


Figure B2. Comparison of the models' projections with some of the AO images used in the study.

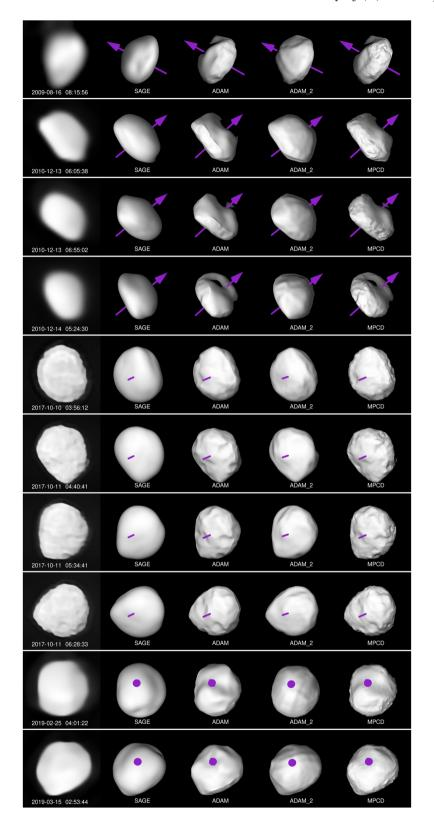


Figure B3. Comparison of the models' projections with some of the AO images used in the study.

APPENDIX C: DENSITIES

Table C1. Compilation of density values ρ of (7) Irisbased on various mass estimates. Indexes S, A, A2, and M refer to SAGE, ADAM, ADAM_2, and MPCD models, respectively. Column 'meth.' denotes a method used for mass calculation: D – deflection, E – ephemeris.

id	$\rho^{\rm S} (\mathrm{gcm^{-3}})$	$ ho^{ m A}$	$ ho^{ m A2}$	$ ho^{ m M}$	M (kg)	u(M) (kg)	Meth.	Mass reference
0	$9.6^{+6.13}_{-5.04}$	$9.63^{+6.47}_{-5.21}$	$9.44^{+8.47}_{-5.11}$	$9.79^{+9.02}_{-5.54}$	3.98×10^{19}	1.79×10^{19}	D	Vasilyev & Yagudina (1999)
1	$2.87^{+0.92}_{-0.81}$	$2.88^{+1.0}_{-0.88}$	$2.82^{+1.48}_{-0.84}$	$2.93^{+1.61}_{-1.03}$	1.19×10^{19}	1.99×10^{18}	D	Krasinsky et al. (2001)
2	$6.76^{+1.63}_{-1.51}$	$6.78^{+1.81}_{-1.7}$	$6.64^{+2.88}_{-1.58}$	$6.89^{+3.18}_{-2.08}$	2.8×10^{19}	2.8×10^{18}	D	Chernetenko & Kochetova (2002)
3	$6.76^{+1.63}_{-1.51}$	$6.78^{+1.81}_{-1.7}$	$6.64^{+2.88}_{-1.58}$	$6.89^{+3.18}_{-2.08}$	2.8×10^{19}	2.8×10^{18}	D	Kochetova (2004)
4	$2.49^{+0.75}_{-0.68}$	$2.49^{+0.83}_{-0.73}$	$2.44^{+1.24}_{-0.69}$	$2.53^{+1.35}_{-0.87}$	1.03×10^{19}	1.59×10^{18}	D	Pitjeva (2004)
5	$3.02^{+0.55}_{-0.54}$	$3.02^{+0.63}_{-0.62}$	$2.97^{+1.09}_{-0.57}$	$3.08^{+1.22}_{-0.8}$	1.25×10^{19}	6.0×10^{17}	E	Pitjeva (2005)
6	$4.32^{+1.1}_{-1.01}$	$4.33^{+1.22}_{-1.12}$	$4.25^{+1.91}_{-1.05}$	$4.4^{+2.1}_{-1.36}$	1.79×10^{19}	2.0×10^{18}	E	Aslan et al. (2007)
7	$3.28^{+0.7}_{-0.66}$	$3.29^{+0.78}_{-0.75}$	$3.23^{+1.29}_{-0.69}$	$3.35^{+1.43}_{-0.94}$	1.36×10^{19}	1.0×10^{18}	D	Baer et al. (2008)
8	$11.51^{+3.13}_{-2.83}$	$11.54^{+3.44}_{-3.13}$	$11.32^{+5.3}_{-2.94}$	$11.74^{+5.82}_{-3.76}$	4.77×10^{19}	6.0×10^{18}	D	Ivantsov (2008)
9	$2.78^{+0.41}_{-0.43}$	$2.78^{+0.48}_{-0.5}$	$2.73^{+0.89}_{-0.45}$	$2.83^{+1.0}_{-0.67}$	1.15×10^{19}	2.0×10^{17}	E	Fienga et al. (2008)
10	$2.87^{+0.72}_{-0.66}$	$2.88^{+0.8}_{-0.74}$	$2.82^{+1.26}_{-0.69}$	$2.93^{+1.38}_{-0.9}$	1.19×10^{19}	1.29×10^{18}	E	Folkner, Williams & Boggs (2009)
11	$1.58^{+0.64}_{-0.55}$	$1.59^{+0.68}_{-0.59}$	$1.56^{+0.97}_{-0.56}$	$1.61^{+1.04}_{-0.66}$	6.56×10^{18}	1.59×10^{18}	E	Pitjeva (2009)
12	$3.91^{+0.75}_{-0.72}$	$3.92^{+0.85}_{-0.83}$	$3.84^{+1.44}_{-0.76}$	$3.99^{+1.61}_{-1.07}$	1.62×10^{19}	9.0×10^{17}	D	Baer, Chesley & Matson (2011)
13	$2.65^{+1.06}_{-0.91}$	$2.66^{+1.14}_{-0.97}$	$2.61^{+1.61}_{-0.93}$	$2.71^{+1.75}_{-1.1}$	1.1×10^{19}	2.63×10^{18}	E	Konopliv et al. (2011)
14	$4.22^{+1.34}_{-1.18}$	$4.23^{+1.46}_{-1.29}$	$4.15^{+2.17}_{-1.22}$	$4.31^{+2.37}_{-1.51}$	1.75×10^{19}	2.9×10^{18}	D	Zielenbach (2011)
15	$4.15^{+0.97}_{-0.9}$	$4.16^{+1.09}_{-1.01}$	$4.08^{+1.74}_{-0.94}$	$4.23^{+1.92}_{-1.25}$	1.72×10^{19}	1.6×10^{18}	D	Zielenbach (2011)
16	$4.05^{+0.96}_{-0.88}$	$4.07^{+1.06}_{-1.01}$	$3.99^{+1.7}_{-0.93}$	$4.13^{+1.88}_{-1.23}$	1.68×10^{19}	1.6×10^{18}	D	Zielenbach (2011)
17	$5.62^{+1.58}_{-1.41}$	$5.64^{+1.73}_{-1.57}$	$5.53^{+2.64}_{-1.47}$	$5.73^{+2.89}_{-1.87}$	2.33×10^{19}	3.1×10^{18}	D	Zielenbach (2011)
18	$2.73^{+0.57}_{-0.54}$	$2.73^{+0.65}_{-0.61}$	$2.68^{+1.07}_{-0.56}$	$2.78^{+1.18}_{-0.77}$	1.13×10^{19}	8.0×10^{17}	E	Fienga et al. (2011)
19	$3.02^{+0.72}_{-0.67}$	$3.02^{+0.81}_{-0.74}$	$2.97^{+1.28}_{-0.69}$	$3.08^{+1.41}_{-0.91}$	1.25×10^{19}	1.21×10^{18}	E	Fienga et al. (2013)
20	$3.57^{+0.91}_{-0.83}$	$3.58^{+1.01}_{-0.93}$	$3.51^{+1.58}_{-0.87}$	$3.64^{+1.74}_{-1.13}$	1.48×10^{19}	1.65×10^{18}	E	Kuchynka & Folkner (2013)
21	$3.14^{+0.57}_{-0.56}$	$3.15^{+0.64}_{-0.65}$	$3.08^{+1.12}_{-0.59}$	$3.2^{+1.25}_{-0.84}$	1.3×10^{19}	6.0×10^{17}	E	Pitjeva (2013)
22	$2.8^{+0.63}_{-0.59}$	$2.81^{+0.7}_{-0.67}$	$2.75^{+1.13}_{-0.62}$	$2.85^{+1.25}_{-0.83}$	1.16×10^{19}	9.7×10^{17}	E	Fienga et al. (2014)
23	$3.35^{+0.55}_{-0.54}$	$3.36^{+0.63}_{-0.64}$	$3.3^{+1.13}_{-0.58}$	$3.42^{+1.26}_{-0.84}$	1.39×10^{19}	4.0×10^{17}	D	Goffin (2014)
24	$3.35^{+0.6}_{-0.58}$	$3.36^{+0.69}_{-0.68}$	$3.3^{+1.19}_{-0.62}$	$3.42^{+1.33}_{-0.88}$	1.39×10^{19}	6.0×10^{17}	D	Kochetova & Chernetenko (2014)
25	$2.44_{-0.45}^{+0.47}$	$2.44^{+0.53}_{-0.52}$	$2.4^{+0.9}_{-0.47}$	$2.49^{+1.01}_{-0.66}$	1.01×10^{19}	5.6×10^{17}	E	Viswanathan et al. (2017)
26	$3.98^{+0.76}_{-0.73}$	$3.99^{+0.86}_{-0.84}$	$3.92^{+1.47}_{-0.77}$	$4.06^{+1.64}_{-1.08}$	1.65×10^{19}	9.0×10^{17}	E	Baer & Chesley (2017)
27	$4.03^{+0.85}_{-0.8}$	$4.04^{+0.95}_{-0.91}$	$3.96^{+1.57}_{-0.84}$	$4.11^{+1.75}_{-1.15}$	1.67×10^{19}	1.2×10^{18}	E	Baer & Chesley (2017)
28	$1.75^{+0.38}_{-0.36}$	$1.75^{+0.43}_{-0.41}$	$1.72^{+0.7}_{-0.37}$	$1.78^{+0.77}_{-0.51}$	7.24×10^{18}	5.7×10^{17}	E	A. Fienga, 2018, priv. com

This paper has been typeset from a $\ensuremath{\text{TEX}/\text{IATeX}}$ file prepared by the author.