

The rise of octocoral forests on Caribbean reefs

Howard R Lasker, Lorenzo Bramanti, Georgios Tsounis, Peter J Edmunds

▶ To cite this version:

Howard R Lasker, Lorenzo Bramanti, Georgios Tsounis, Peter J Edmunds. The rise of octocoral forests on Caribbean reefs. Advances in MArine Biology, In press, 10.1016/bs.amb.2020.08.009. hal-02986236

HAL Id: hal-02986236 https://hal.science/hal-02986236

Submitted on 27 Nov 2020

HAL is a multi-disciplinary open access archive for the deposit and dissemination of scientific research documents, whether they are published or not. The documents may come from teaching and research institutions in France or abroad, or from public or private research centers. L'archive ouverte pluridisciplinaire **HAL**, est destinée au dépôt et à la diffusion de documents scientifiques de niveau recherche, publiés ou non, émanant des établissements d'enseignement et de recherche français ou étrangers, des laboratoires publics ou privés.

1	To Submit to Advances in Marine Biology
2	
3	The rise of octocoral forests on Caribbean reefs
4	
5	
6	
7	Howard R. Lasker ¹ , Lorenzo Bramanti ² , Georgios Tsounis ³ , Peter J. Edmunds ³
8	
9 10	1 Department of Environment and Sustainability and Department of Geology, University at Buffalo, Buffalo, NY, 14260, USA
11 12 13	 CNRS-Sorbonne Université, Laboratoire d'Ecogéochimie des Environnements Benthiques, LECOB, Observatoire Océanologique de Banyuls sur Mer, 1 avenue Pierre Fabre, 66650, Banyuls sur Mer, France
14 15	 Department of Biology, California State University, 18111 Nordhoff Street, Northridge, CA 91330-8303, USA
16	
17	
18	
19	Key words: Octocorallia; gorgonians; animal forests; regime change; ecology
20	

21 **1.0. Abstract**

22 Coral reefs throughout the tropics have experienced large declines in abundance of 23 scleractinian corals over the last few decades, and some reefs are becoming functionally 24 dominated by animal taxa other than scleractinians. This phenomenon is striking on many 25 shallow reefs in the tropical western Atlantic, where arborescent octocorals now are numerically 26 and functionally dominant. Octocorals are one of several taxa that have been overlooked for 27 decades in analyses of coral reef community dynamics, and our understanding of why 28 octocorals are favored (whereas scleractinians are not) on some modern reefs, and how they 29 will affect the function of future reef communities, is not commensurate with the task of 30 scientifically responding to the coral reef crisis. We summarize the biological and ecological 31 features predisposing octocorals for success under contemporary conditions, and focus on 32 those features that could have generated resistance and resilience of octocoral populations to 33 environmental change on modern reefs. There is a rich set of opportunities for rapid 34 advancement in understanding the factors driving the success of octocorals on modern reefs, 35 but we underscore three lines of inquiry: (1) the functional implications of strongly mixotrophic, 36 polytrophic, and plastic nutrition, (2) the capacity to recruit at high densities and maintain rapid 37 initial rates of vertical growth, and (3) the emergent properties associated with dense animal 38 forests at high colony densities.

40 2.0. Introduction

41 Most tropical coral reefs have dramatically changed from those first experienced by Europeans 42 when they explored the tropics (Jackson 1997), and many reefs bear little resemblance to those 43 of the 1950s and 1960s (Goreau 1959; Loya 1972). These changes have been prominently 44 featured in empirical and theoretical analyses (Dudgeon et al. 2010; Hughes et al. 2018), and 45 have deeply penetrated into mainstream media. Yet the trends most frequently discussed --46 declining abundances of stony coral and fishes (Jackson et al. 2001; Bellwood et al. 2004) -- are 47 narrow in taxonomic breadth given the high diversity of tropical reef communities (Connell 1978: 48 Huston 1985; Plaisance et al. 2011), and do not capture the full nature of the changes taking 49 place on tropical reefs.

50 Studies of the "usual suspects" on coral reefs capture the implications of changing community 51 structure as defined by the taxa that have been the focus of previous studies. Such studies have 52 limited ability to evaluate the functional and ecological implications of the state into which 53 modern reefs are transitioning. At one extreme, changes to coral reef communities have been 54 characterized as a descent to "slime" (Pandolfi et al. 2005). Yet at the other extreme there are 55 cases in which tropical reefs appear to be transitioning to domination by animal taxa other than 56 scleractinian corals (Norstrom et al. 2009).

A variety of taxa have replaced scleractinians on tropical reefs, including sponges,
corallimorpharians, tunicates, and octocorals (Norstrom et al. 2009). Sponges have been

59 suggested as a dominant member of future reef communities (Pawlik & McMurray 2020).

60 although evidence of this trend remains sparse (Wulff 2016). Octocorals, the focus of this

review, are functionally important on Caribbean and Indo-Pacific reefs (Cary 1914; Bayer 1961;

62 Goldberg 1973; Benayahu & Loya 1977; Reichelt et al. 1986), yet their biology has been

63 overlooked for decades. Unanswered questions regarding the transitions in community structure

taking place on reefs focus on the underlying mechanisms: do the species assemblages

represent stable communities, or placeholders on the road to slime? What are the implications

of these changes to reef ecosystem services? In the Caribbean, evidence that octocorals are

67 becoming more abundant and adopting greater functional roles than in the recent past (Ruzicka

68 et al. 2013; Lenz et al. 2015), suggests they may represent a "new normal" for these shallow

69 reefs (Lasker et al. 2020).

This review focuses on the biology and ecology of octocorals on present-day coral reefs in the
 tropical western Atlantic. Rather than presenting a comprehensive review of this topic (which

72 has been covered [Kupfner Johnson and Hallock 2020]), we interpret the task through the prism 73 of the ecological changes underway on reefs in the tropical western Atlantic to favor octocorals 74 (Ruzicka et al. 2013; Lenz et al. 2015; Tsounis & Edmunds 2017). We address the features of octocorals that promote their ecological success in habitats where they are exposed to the 75 76 same conditions driving large declines in abundance of scleractinians (Hughes 1994; Jackson et 77 al. 2014), and we explore how octocorals alter their habitat. We focus on the tropical western 78 Atlantic because the demise of scleractinian-dominated reefs in this region is well advanced 79 (Jackson et al. 2014, Bruno & Selig 2007; Roff & Mumby 2012). The ecological future of coral 80 reefs remains uncertain, but it is reasonable to hypothesize that present-day reefs in the tropical 81 western Atlantic provide a glimpse of the broader future of "coral" reefs in the Anthropocene

82 (Hughes et al. 2017).

83 Much of the scientific history of modern coral reefs has addressed declines in population sizes 84 of fishes and large vertebrates that began in the 1500s (Jackson 1997). Large-scale reductions 85 in the abundance of scleractinians are more recent, and virtually were absent from the literature 86 before Indo-Pacific reefs were devastated by crown of thorns sea stars in the 1960s (Weber & 87 Woodhead 1970). The last 50 y has seen widespread mortality of scleractinians through natural 88 and anthropogenic disturbances (e.g., Jackson et al. 2014; Birkeland 2015), but these losses 89 have been modest compared to the mortalities resulting from thermal bleaching driven by global 90 warming, effects that will be amplified by ocean acidification (Hoegh-Guldberg et al. 2007). 91 These events have transitioned many reefs into a phase functionally dominated by taxa other 92 than scleractinians, usually macroalgae (Roff & Mumby 2012), and some examples may 93 represent alternative stable states (Dudgeon et al. 2010; Schmitt et al. 2019).

94 The functional attributes of reefs depleted of scleractinians are different from those of reefs 95 dominated by this taxon. As ecosystem engineers (Jones et al. 1994), reduced abundances of 96 scleractinians deprive coral reefs of their capacity to produce a massive, wave resistant platform 97 (Stoddart 1969), within which habitats are created for other taxa (Alvarez-Filip et al. 2009). The 98 loss of scleractinians suggests the reef framework will succumb to net dissolution through ocean 99 acidification (Eyre et al. 2018), thereby threatening the goods and services delivered by 100 scleractinian corals (Birkeland 2015). Yet the critical guestion is not whether coral reefs will 101 disappear, but in what form will they persist? Against this backdrop, we evaluate the factors 102 favoring increased abundances of octocorals in the tropical western Atlantic (Figs. 1, 2). Neglect 103 of the taxa (e.g., octocorals) that now are dominating coral reefs deprives ecologists of the 104 capacity to understand the attributes of present-day reef communities. This also means that

there is a limited understanding of the potential for a return to a scleractinian-dominated stateshould the environmental conditions favoring scleractinian mortality reverse.

107 The context for this review is created by evidence that octocorals have become more abundant 108 in the tropical western Atlantic (Fig. 3). Ruzicka et al. (2013) were the first to describe changes 109 in the community structure of Caribbean reefs in favor of octocorals versus scleractinians. 110 Although ecological analyses of octocorals have remained scarce, a data compilation for 1968-111 2013 supports the hypothesis that octocorals have increased in abundance (Lenz et al. 2015; 112 Tsounis & Edmunds 2017). Analyses of reefs in St. John from 2014-present also support this 113 hypothesis, as well as the notion that octocoral domination is the "new normal" for shallow 114 Caribbean reefs (Lasker et al. 2020). Updating Lenz et al. (2015) with results published since 115 2013, including our analyses from St. John reveals that the trends reported in Lenz et al. (2015) 116 have continued. The data suggest that the region-wide abundance of octocorals has risen 84% 117 since 1968-90 (versus 2015-2019), and now represents a mean density of 9.2 ± 2.2 colonies m⁻² 118 (Fig. 3, averaged over 2015-2019, n = 48).

119 **3.0. Historical context**

120 Octocorals have been ecologically meaningful members of reef communities in the tropical 121 western Atlantic for as long as researchers have described reefs. In 1915, Lewis R. Cary wrote, 122 "On many reef areas in the Florida-Antillean region the areas occupied by stony corals and 123 calcareous algae are relatively small while flexible alcyonaria or the family Gorgonaceae make 124 up the most characteristic feature of the fauna" (Cary 1915). While that characterization lacks 125 the quantitative data of modern ecology, it is clear that flexible, arborescent octocorals, which 126 are commonly referred to as gorgonians (Gorgonaceae is no longer a recognized taxon), have 127 long been recognized as important on reefs throughout the tropical western Atlantic.

128 Tracing the origins of the Caribbean octocoral fauna is difficult. There is not much of a fossil 129 record of octocorals because their largely proteinaceous skeletons reduce the likelihood of 130 preservation, and their sclerites are only visible as microfossils, and being composed of high Mg 131 calcite, they are unlikely to be preserved. In some cases, evidence of Octocorals in the fossil 132 records is indirect, such as the presence of Cyphoma sp., a specialist octocoral grazer, in fossil 133 Pleistocene reef deposits (Fig. 4), indicating octocorals have been members of Caribbean reef 134 communities for at least 120,000 years. Direct evidence includes gorgoniid and plexaurid 135 sclerites which have been found in the Lower Oligocene (27 to 34 million years ago) of 136 Mississippi (Giammonna & Stanton 1980). Some species have secondary calcification in their

137 central axis, and gorgoniid holdfasts and branch fragments have been found preserved in

deposits from Texas, dating from the Middle Eocene (47 to 41 million years ago) (Kocurko &

- 139 Kocurko 1992). Both reports of fossilized octocorals come from the Gulf of Mexico in
- 140 depositional environments reflecting "hard ground" habitats that are subject to bouts of clastic
- 141 deposition.

142 The lack of a robust fossil record relegates much of the evolutionary history of the Caribbean 143 octocoral fauna to conjecture. It is likely that it has paralleled that of the scleractinians, with one 144 noteworthy difference, the diversification of plexaurids. At the start of the Tertiary, the ancestral 145 Caribbean fauna probably was part of the circumtropical Tethys Sea fauna, and was steadily 146 isolated from the Eurasian fauna as the Atlantic grew and westward currents weakened (von der 147 Heydt & Dijkstra 2006). Connectivity with reefs in the Indo-Pacific, to the west, would already 148 have been low due to both the distances and the generally westward flowing circumtropical 149 surface currents (von der Heydt & Dijkstra 2006), much as the Eastern Pacific is currently 150 isolated. Over that span of time, the scleractinians were subject to several episodes of faunal 151 turnover (Budd 2000). If changes affecting the octocorals were similar to those affecting the 152 scleractinians, those events would have marked the start of the development of the endemic 153 octocoral fauna of the tropical western Atlantic. Two plexaurid genera, Plexaura and Eunicea 154 are endemic to the Caribbean/western Atlantic and the Eunicea underwent extensive 155 diversification generating the 16 currently recognized species (Cordeiro et al. 2020). A relatively 156 recent diversification in these genera is suggested by the low levels of sequence divergence 157 among species in those genera compared to patterns in the gorgoniids, which have broader 158 geographic distributions. The ecological and evolutionary consequences of diversification are 159 complex and undoubtedly case specific (c.f., Tanentzap et al. 2020). This diversification may 160 have laid the foundations of increased abundance of octocorals on modern reefs, but it is also 161 possible that the specialization implied by diversification will put octocorals at greater risk of 162 extinction as the environment continues to change.

163 **4.0. Octocorals - the right taxon at the right moment**

The increasing abundance of octocorals (Lenz et al. 2015; Tsounis & Edmunds 2017; Fig. 3) has been driven by multiple factors, but the change can be characterized as resilience driven by recruitment following disturbance events in concert with resistance driven by the survival of adults. This is summarized in Fig. 5, which illustrates how mortality of scleractinian corals has made substratum available which has subsequently been occupied by octocorals. The relevant question becomes, why, unlike the scleractinians, are octocorals surviving on present-day reefs,

170 both in the context of adult survival and ecological resilience following major disturbances? Our 171 knowledge of the basic biology of octocorals has lagged behind that of scleractinians, and we 172 have too often assumed that our knowledge of scleractinians carries over to the octocorals. 173 Octocoral biology is not identical to that of scleractinians, but only a few studies have focused 174 on the ways in which they differ. Studies of octocorals also have been limited because the 175 species are difficult to delineate, and taxonomic identification at species level is difficult. 176 particularly underwater. Acknowledging these limits, we focus our review on those aspects of 177 octocoral autecology that may predispose them for high survival on tropical western Atlantic 178 reefs in the Anthropocene.

179 Trophic status

180 Almost all octocorals on the Western Atlantic reefs host symbiodinacean dinoflagellate algae, 181 which suggests that, as for the scleractinians, photosynthate from their symbionts plays a large 182 role in their diet. As light declines with depth, azooxanthellate species (lacking algal symbionts), 183 become common, and when the entire tropical western Atlantic is considered, there are as 184 many azooxanthellate as zooxanthellate species (Schubert et al. 2016). If the number of 185 species can be interpreted as a measure of ecological success, then a heterotrophic feeding 186 strategy has been as successful as the mixotrophic feeding of shallow water octocorals. 187 However, in the shallow waters of Caribbean reefs, where the two modes of feeding could co-188 occur, purely heterotrophic reef octocorals are almost entirely absent. Within families, such as 189 the Gorgoniidae, that are present in both shallow and deeper water, shallow water species are 190 more commonly zooxanthellate and the Caribbean reef gorgoniids are all zooxanthellate.

191 While a mixotrophic carbon budget dominates the octocoral reef fauna, the dominance of

192 heterotrophic octocorals in communities such as Mediterranean hard bottoms (Gili & Coma

193 1998) and the apparent resistance of octocorals to environmental degradation in the tropical

194 western Atlantic, has led to increasing scrutiny of the role of heterotrophy in the success of reef

195 octocorals. Heterotrophy among octocorals ranges from the ability to take up dissolved organic

196 matter, to the filtration of fine particulates ranging in size from bacteria to detritus, and finally, to

197 the active capture of zooplankton (Cocito et al. 2013). The hypothesized importance of

198 heterotrophy to the nutrition of tropical octocorals is attractive, but the evidence that

199 heterotrophy is the key to reef octocoral success is scant.

If the capacity for heterotrophy is one of the factors that has facilitated the recent success ofoctocorals in the tropical western Atlantic, it appears unlikely to be due to the capture of

202 zooplankton such as invertebrate larvae, copepods, etc. Zooplankton feeding has been the 203 most commonly guantified mode of heterotrophy among octocorals, primarily because ingested 204 prev can be searched for in dissections of polyps (Lasker 1981). Surveys of Caribbean species 205 have found low numbers plankters within polyps (Lasker 1981, Ribes et al. 1998, Rossi et al. 206 2020), supporting the hypothesis of limited feeding on zooplankton. Leversee (1976) found that 207 Leptogorgia virgulata from North Carolina, which is not a typical member of the Caribbean reef 208 fauna, captured Artemia nauplii in an experimental setting. Lasker (1981) made similar 209 observations for some octocorals from reef communities, but also reports that three species of 210 Caribbean octocoral were incapable of capturing the highly motile zooplankton that were 211 attracted to lights at night. Capture and ingestion of artificial non-motile particulates has been 212 demonstrated for several Caribbean species (Lasker 1981, Lasker et al. 1983). The inability to 213 capture larger, faster zooplankton and the ability to capture non-motile particles, and plankters 214 that are poor swimmers, is probably related to the relatively simple chidom present in octocorals 215 (Mariscal 1974; Fautin 2009). Differences in the cnidom between octocorals and other 216 anthozoans have not been quantified with respect to either the abundance of nematocysts or 217 their effectiveness in securing prey items.

218 Quantification of *in situ* zooplankton capture by tropical octocorals uniformly report low capture 219 rates. Lasker (1981) found one previtem in 100 polyps in Briareum asbestinum and 220 Pseudoplexaura porosa branches that were collected at night. Ribes et al. (1998) examined gut 221 content of Pseudoplexaura porosa and Eunicea flexuosa from samples collected over a 24 h 222 cycle and reported 0.03 to 0.1 prey polyp⁻¹, which they extrapolated to a feeding rate of 0.086 to 223 0.227 prey polyp⁻¹ day⁻¹. This rate corresponds to between 1 of 12 to 1 of 4 polyps capturing a 224 prey item each day. Ribes et al. (1998) estimated those capture rates accounted for < 1% of the 225 carbon required for a colony's basal metabolism. Rossi et al. (2020) report capture rates for 226 Plexaurella nutans and Pterogorgia anceps of 0.26 and 0.31 prey polyp⁻¹ day⁻¹ respectively, and 227 estimated heterotrophy could only account for 0.5 - 2.0% of colonies' metabolic needs.

The feeding rates observed among octocorals in the tropical western Atlantic are an interesting contrast to those observed in two azooxanthellate species from the Mediterranean. Rossi et al. (2004) report capture rates for *Leptogorgia sarmentosa* that can be extrapolated to 1.50 to 3.80 prey polyp⁻¹ day⁻¹ depending on the season. That feeding rate corresponds to 66% of a colony's metabolic demand, based on estimates of carbon content of plankters, octocoral assimilation efficiency, and octocoral respiration rates (Rossi et al. 2004, Ribes et al. 2003). Feeding rates for the azooxanthellate Mediterranean octocoral *Paramuricea clavata* are 0.12 - 0.80 prey polyp⁻¹

235 ¹ day⁻¹ (Coma et al. 1994). Although the capture rate is not as great as for *L. sarmentosa*, 236 zooplankton feeding by P. clavata accounts for ~ 50% of a colony's metabolic needs. As in the 237 Caribbean studies, the most commonly captured prey items were invertebrate larvae. Rossi et 238 al. (2004) suggest that preys are captured proportionate to their abundance in the water column. 239 This suggests the differences between octocorals from the Mediterranean and the tropical 240 western Atlantic may be more a function of the availability of plankton than inherent differences 241 in the species that have been studied. The one zooxanthellate species in the Mediterranean, 242 Eunicella singularis, has capture rates of 0.33 prey polyp⁻¹ day⁻¹ which was estimated to be 6-243 30% of the colonies metabolic needs (Coma et al. 2015). That feeding rate is on the lower end 244 of the rates observed in the azooxanthellate species and the upper end of feeding rates 245 observed for Caribbean zooxanthellate gorgonians.

246 A relative inability to capture zooplankton does not preclude a large role for heterotrophy among 247 octocorals. Uptake of dissolved organic matter, and the successful capture/filtration of fine 248 particulate organic matter, nanoplankton, and phytoplankton may contribute to the species' 249 trophic strategies. Octocorals would seemingly be well adapted for the uptake of small 250 particulate matter. The presence of pinnules on the tentacles (Fig. 6) decreases the "sieve size" 251 of the tentacular crown and increases surface area both of which can be important components 252 of particulate capture abilities (Rubenstein & Koehl 1977). Uptake of phytoplankton has been 253 observed in experiments with octocorals other than Caribbean reef species. Roushdy and 254 Hansen (1961) reported uptake of phytoplankton in laboratory experiments with the temperate 255 alcyonacean Alcyonium digitatum. Fabricius et al. (1998) found that in the Red Sea the 256 azooxanthellate alcyonacean Dendronepthya hemprichi was able to capture 3-20 µm 257 phytoplankton at rates that provided carbon well beyond that required for basal metabolism 258 (zooplankton feeding contributed < 5% to the colony's metabolic needs). Tsounis et al (2006) 259 found that particulate organic matter was the main source of dietary carbon in Corallium rubrum.

260 Direct measures of nutritional modes for Caribbean octocorals are uncommon. Ribes et al.

261 (1998) measured predation on pico-, nano- and microplankton by *Eunicea flexuosa* within

incubation chambers that were placed *in situ* on the reef and were supplied with reef water.

263 Using flow cytometry to characterize changes in prey density they report uptake of

dinoflagellates, pennate diatoms and ciliates, among other particles. However, capture of those

organisms supplied half as much carbon as feeding on zooplankton, and in sum the two modes

of heterotrophy accounted for < 1% of the basal metabolic rate of *E. flexuosa*. Grazing on

267 plankters < 5 µm have not been detected. Although the role of heterotrophy in the nutrient

budget of *E. flexuosa* was small, Ribes et al. (1998) suggested that *E. flexuosa* alone was
capable of removing ~ 10% of the available diatoms, dinoflagellates, and ciliates in the water
column. That again suggests that heterotrophy may be limited by the availability of prey, which
would not be an unexpected result for what is functionally passive suspension feeding.

272 Given the difficulties of quantifying uptake rates of food items such as phytoplankton, ciliates 273 and bacteria, there has been increasing use of stable isotopes to identify the role of 274 heterotrophy in octocoral nutrition. Ward-Paige et al. (2005) suggest that Plexaura homomalla and *Eunicea flexuosa* from sites with higher levels of eutrophication had δ^{15} N and δ^{13} C values 275 indicative of greater reliance on heterotrophy. Rossi et al. (2018) present $\delta^{15}N$ of 4-8% and 276 277 δ^{13} C of -14 to -18% from 9 species from the Yucatan. Those values are consistent with a 278 dominantly autotrophic system but do not preclude heterotrophy. Baker et al. (2015, their 279 supplemental material) present δ^{13} C of host and symbiont from 11 species from coastal Panamanian reefs. Seven of those species have mean tissue δ^{13} C values that are lower than 280 the mean symbiont δ^{13} C values, which is consistent with a signature of heterotrophy. However, 281 282 the differences between host and symbiont δ^{13} C are < 1%. While indicative of multiple food 283 sources quantification of the relative roles of heterotrophy and autotrophy from stable isotope 284 data is difficult. The relationships between trophic status and stable isotope concentrations are 285 complex in symbiotic systems where compounds are recycled within the holobiont (Ferrier-286 Pages & Leal 2019), and the isotopic signature of feeding on phytoplankton may be similar to 287 that of the photosynthate translocated from Symbiodiniaceae mutualists, which may further 288 complicate interpretation of results.

289 An interesting speculation is that the relative ineffectiveness of heterotrophic feeding among 290 Caribbean octocorals is related to the low productivity of tropical seawater. However, D. 291 hemprichi, which is azooxanthellate, effectively captured phytoplankton on a Red Sea coral reef 292 (Fabricius et al. 1998). An inverse association between heterotrophic capabilities and symbiosis 293 with Symbiodiniaceae is suggested from the more productive waters of the Mediterranean. 294 Zooplankton capture by *Eunicella singularis*, the one zooxanthellate species in the fauna, 295 accounts for less of its metabolic demands than the two azooxanthellate species that have been 296 studied. In a study of scleractinians, Grottoli et al. (2006) reported increased feeding among 297 bleached colonies of *Montipora capitata* compared to unbleached colonies. Among the 298 octocorals it would be interesting to determine the extent to which differences in behavior, or

- perhaps the cnidom, can explain different feeding capabilities and to determine the extent towhich those characteristics exhibit plasticity.
- 301 Direct measures of the contribution of autotrophy to metabolic needs of Caribbean octocorals
- 302 are more available than measures of heterotrophy. Rossi et al. (2018) measured P:R ratios that
- 303 were > 1.0 for all 10 species investigated and Rossi et al. (2020) found seasonal differences in
- both metabolic rate and gross photosynthetic rates, but P:R ratios \geq 1 throughout the year.
- Baker et al. (2015) report P:R ratios ranging from of 0.7 1.6. Both studies acknowledge some
- 306 likely heterotrophic inputs to the carbon budget of these organisms, but based on P:R quotients
- 307 determined in oxygen units much of their daily nutrition could have been met through the carbon
- 308 fixed and translocated from their algal symbionts.
- 309 A hypothesized relationship between the ecological success of octocorals in the tropical western
- 310 Atlantic and heterotrophy remains to be experimentally tested. A complete evaluation will
- 311 require assessments of heterotrophy that go beyond measures of zooplankton capture to
- 312 consider the input of resources obtained from the capture of phytoplankton. Ribes et al. (1998),
- for example, report that the capture of phytoplankton contributed < 1% of the carbon necessary
- to meet the respiratory demand of *Eunicea flexuosa*. Studies are needed that evaluate carbon
- 315 (or energy) sources and sinks comprehensively, in compatible units, and under ecologically
- 316 relevant conditions that capture the complex flow regimes under which arborescent octocorals
- 317 function. Stable isotope analyses have promise in assessing trophic strategies of octocorals,
- and have the benefit over other methods of being suitable for community-scale surveys and
- 319 integrating the effects of nutritional strategies over relevant time-scales of weeks-months.
- However, the signature of consuming phytoplankton may be very similar to that of
- 321 photosynthate translocated from Symbiondiniacaeae, and it will be necessary to develop tools
- 322 that can discriminate the carbon isotopic signatures of carbon translocated from
- 323 symbiodiniacaea versus the capture of phytoplankton.

324 Growth form and growth rate

- 325 The signature feature of all but two of the octocorals found on Caribbean coral reefs is their
- 326 arborescent colony form. All but *Erythropodium caribbeaorum* and the encrusting form of
- 327 Briareum asbestinum (historically reported as *B. polyanthes*) exploit the water column from a
- 328 diminutive site of basal attachment (encrusting *B. asbestinum* also can take on an upright
- 329 aspect as it often grows on exposed axes of other octocoral species). A vertical morphological

strategy removes the colony from a variety of the vicissitudes of life on the substratum, elevating
colonies above processes such as scour by sediments, shading by macroalgae, and overgrowth
by other benthos.

333 Examination of the substratum on a coral reef quickly reveals that there is very little "open" 334 space on which organisms can recruit. Bare carbonate rock is very quickly colonized by an 335 array of algae and encrusting invertebrates. A variety of sessile invertebrates settle on crustose 336 coralline algae, but in general, potential competitors settle onto the substratum among but not 337 on already established benthos and then interact with their neighbors. The outcomes of those 338 interactions are determined by a variety of both direct and indirect processes (Chadwick & 339 Morrow 2011). Those potentially harmful interactions include the direct effects of overgrowth 340 and killing of the competitor's tissue and indirect effects such as reducing access to resources 341 (i.e., shading or altering the boundary layer from which nutrients are extracted) or altering the 342 microenvironment (c.f., anoxic conditions under dense algal mats [Wangpraseurt et al. 2012]).

343 Although coral reefs are complex three-dimensional structures, overgrowth is primarily a two-344 dimensional process, and elevating most of the gorgonian colony above the substratum 345 minimizes the interactions with competitors. Many of the potential competitors of gorgonians 346 can grow over their holdfasts (e.g., Edmunds et al. 2019), but they tend not to grow up the 347 length of the primary branch and overgrowth of the base on its own will not necessarily weaken 348 a colony. Building a rigid structure on a flexible object also may be a limiting factor for some 349 competitors. Those structural constraints would seemingly be less important for potential 350 sponge competitors. Species such as Desmapsamma anchorata can be found on Caribbean 351 gorgonians, but probably settle on damaged areas on the colony where the axis is exposed 352 (McLean & Yoshioka 2008). Massive sponges such as Xestospongia spp. will "envelope" aoraonians as they expand (McLean & Yoshioka 2007), but Caribbean sponges typically do not 353 354 spread along the substratum and up the base of most octocorals. Some Caribbean reef 355 sponges bore into the carbonate substratum, and the gorgonin core of gorgonians would not be 356 a suitable habitat for these species. Finally, peyssonellid algal crusts (PAC, calcifying red 357 algae), notably those including Ramicrusta spp., recently have undergone rapid growth on some 358 Caribbean reefs (Eckrich & Engel 2013; Bramanti et al 2017). PAC is capable of overgrowing a 359 variety of benthic taxa, but it does not seem to grow up beyond the bases of octocorals 360 (Edmunds et al. 2019). The importance of vertical growth by octocorals may be accentuated on 361 present-day reefs, where the proliferation of turf and macroalgae over the past four decades 362 (Hughes 1994; Roff & Mumby 2012) has, at the least, altered the nature of boundary layer over

the substratum (c.f., Stocking et al. 2016; Wangpraseurt et al. 2012), thus placing strong
selective value on the ability to project above this layer. In some cases, however, vertical
branching growth could be counterproductive, such a in the case of the Lyngbya bloom in SE
Florida which were transported by water current and killed lots of gorgonians by entanglement
and subsequent suffocation (Paul et al. 2005).

368

369

370 An arborescent morphology is advantageous for colonies that are decimeters tall, but all 371 sexually produced colonies begin their benthic life as a single polyp. Per capita risk of mortality 372 decreases with increasing size among Caribbean octocorals (Lasker 1990, Gotelli 1991, 373 Yoshioka 1994) and octocorals in general (Garrabou & Harmelin 2002; Linares et al. 2007; 374 Santangelo et al. 2007; Bramanti et al. 2009). Data on survival of recently settled recruits are 375 limited. Lasker et al. (1998) settled Plexaura kuna larvae onto acrylic plates which were then 376 returned to the reef and survival tracked. Overall mortality was 0.03 day⁻¹, but survival was 377 substantially greater on the most protected area of the plate. Evans et al. (2013) found survival 378 of *B. asbestinum* on similar tiles to be 8% after 10 d on the reef. Following polyps that had 379 naturally recruited to ceramic tiles Wells et al. (submitted) observed mortality of 0.024 day⁻¹. 380 Extrapolating those data to an annual rate survival yields survival rates that range from 381 0.000018 to 0.048. A number of researchers have characterized survival among small octocoral 382 colonies (Table 1). Those values are all higher than for survival of recently settled polyps, which 383 suggests that recruits that rapidly increase in size can lower their mortality rate, with rapid 384 growth to ~ 10 cm height further lowering the risk of mortality.

385 Growth rates of octocorals are markedly variable both within and between species, but all 386 illustrate the high degree to which octocorals exploit vertical growth to escape the risks of 387 mortality through increases in size. Species-specific growth rates among Caribbean gorgonians 388 range from 23.1 cm y⁻¹ for Antillogorgia acerosa colonies from Colombia (Cadena & Sanchez 389 2010) to 0.8 cm y⁻¹ among *Plexaurella dichotoma* colonies on the southwest coast of Puerto 390 Rico (Yoshioka & Yoshioka 1991). The range is even greater as most reported values are 391 averages. There also are location/habitat differences as suggested by the 5-fold difference in 392 observed growth rates of A. acerosa from Colombia and Puerto Rico. All of the studies that 393 have characterized growth also note many cases of negative growth (i.e., partial mortality) 394 presumably caused by some combination of predation, disease, and physical disturbance. For

instance, average growth of *Plexaura kuna* is 2 to 4 cm y⁻¹ lower than the potential growth 395 396 suggested by growth among colonies that had net positive growth (Table 2). The highest growth 397 rates are found among species with thin branches such as the Antillogorgia spp. Among those 398 species, recruits can escape the highest mortality section of the life table in one to two years 399 and reach 10 cm in 3 to 4 years. Given the variance associated with the averages and the 400 possibility of negative growth, many colonies will take longer to reach those milestones, while 401 some will do so in substantially less time. In contrast to the octocorals, scleractinians have lower 402 growth rates. Edmunds (2018) reported growth in colony diameter among small, < 4 cm 403 diameter scleractinians on St. John, Virgin Islands, ranging from -3.45 to 5.55 cm y⁻¹, but 404 average growth was 0.29 cm y⁻¹. Edmunds (2018) noted that the data for scleractinians did not 405 support an expectation of rapid growth that could provide a refuge in size. Growth at the colony 406 edge does not elevate colonies above the substratum, and most scleractinians expand their 407 base well before substantial vertical growth occurs.

408 Reproductive Biology

409 Reproductive strategies among Caribbean octocorals are not dramatically different from those 410 observed in Caribbean scleractinians (as described in Szmant 1986; Carlon 1999). The one 411 difference is the occurrence of surface brooding, in which eggs are released but remain on the 412 branch surface until they develop (Benayahu & Loya 1983). With respect to fertilization and then 413 subsequent dispersal, the strategy is akin to internal brooding. The four combinations of 414 sexuality and mode of spawning are almost equally common among the scleractinians (Baird et 415 al. 2011), but all of the Caribbean reef gorgonians are gonochoric (Kahng et al. 2011) and the 416 majority are broadcast spawners. The mode of reproduction appears to correlate with 417 biogeographic patterns in the Western Atlantic. Species richness is relatively uniform throughout 418 the Caribbean with differences between areas reflecting combinations of the habitats studied 419 and the intensity of surveys. However, on the reefs of Bermuda, the most isolated of Western 420 Atlantic reef complexes, brooding and surface brooding octocorals make up a smaller proportion 421 of the fauna than in the Caribbean and Florida (Table 3, Test of independence, G = 4.09, p =422 0.04).

423 Egg size might also affect the recruitment of octocorals and scleractinians. Large egg size

424 implies greater parental provisioning which can then affect some combination of longevity in the

425 water column (i.e., greater dispersal), size at metamorphosis and recruit survival (Vance 1973,

426 Hartmann et al. 2013, but see Bernardo 1996). Our knowledge of gamete traits for octocorals is

427 incomplete, but Caribbean octocorals for which there are data (6 species, Kahng et al. 2011) 428 have mean oocyte diameters of 722 µm, and produce 2.6 mature oocytes polyp⁻¹. In contrast, 429 the eggs of Caribbean scleractinians have a mean diameter of 317 µm and produce on average 430 130 oocytes polyp⁻¹ (data from Szmant 1986). Genetic analysis of A. elisabethae, a surface 431 brooder, suggests modal dispersal distances of 100 m to 1 km in The Bahamas (Lasker & Porto 432 Hannes 2015). In biophysical model simulations of the dispersal of A. americana, which is a 433 broadcast spawner, Coelho (2018) reports a median dispersal distance of 39 km with more 434 settlement within 1 km than any other distance. If these congeners are representative of the 435 Western Atlantic reef fauna, octocorals generally have modest dispersal distances even in the 436 widely distributed A. americana.

437 We have relatively limited knowledge on how reproduction and dispersal of octocorals translates

438 into settlement, but there are data on octocoral recruitment at several Caribbean sites.

439 Recruitment, the first appearance of an individual in a population (Caley et al. 1996), is

440 operationally defined in manners that often are unique to individual studies. Recruitment in

441 annual surveys of octocorals has been quantified as the appearance of small colonies whose

height suggests they are a year or less old. Height from ≤ 3 cm (Lasker 1990) to ≤ 6 cm

443 (Yoshioka 1997) have been used. As discussed above, the height of a 1 year old recruit can

444 vary considerably both within and especially among species. Thus, any height-based definition

of a recruit will err by excluding fast growing recruits and by including colonies that are over a

446 year old. As importantly, because recruits that have died do not leave a skeleton behind,

recruitment based on annual or even monthly surveys will miss the settlement of individuals thatsubsequently died.

449 We compiled published, octocoral recruitment data to address two questions: (1) is there 450 evidence of changing rates of octocoral recruitment, and (2) are there differences in rates of 451 recruitment between octocorals and scleractinians? The former addresses the issue of whether 452 changing conditions on reefs have altered any of the processes controlling successful 453 recruitment, and the latter provides insight into whether the current differences in the 454 demographics of octocorals and scleractinians might occur in the early life history stages that 455 control recruitment. Our data compilation yielded 18 studies that together provided 198 records 456 of the density of octocoral recruits. Most data were for individuals 3-6 cm tall, which probably

457 are about one year in age, although a handful of records of polyps settling on tiles were 458 obtained. Most records were for octocorals pooled among taxa, but substantial records also 459 were obtained for Antillogorgia spp. (n = 63, mostly A. elisabethae, A. acerosa, A. americana 460 and A. rigida), plexaurids (n = 40, mostly P. kuna), and Pseudoplexaura spp. (n = 11). To 461 provide a comparative context to these data, we included 13 years of scleractinian recruitment 462 to settlement tiles deployed at ~ 5-m depth in St. John, and a decade of density data for juvenile 463 scleractinians on natural reef surfaces (Edmunds 2018, and unpublished data). Densities of 464 octocoral recruits in these annual surveys ranged from 0 to 84 colonies m⁻², and the highest 465 recorded density was from 1985 on the south shore of Puerto Rico (Yoshioka 1996). These data 466 substantially underestimate settlement. Surveys that were conducted 1-2 months after spawning 467 over 4 y found recruitment at sites in the Bahamas for Antillogorgia spp. that ranged from 3 to 231 recruits m⁻² (Lasker & Porto Hannes, submitted). Annual versus monthly surveys for 468 469 Plexaura kuna recruits in the San Blas Islands, Panama, generated recruitment rates of 0.37 470 individuals m⁻² (annual) and 1.0 individuals m⁻² (monthly). Finally, surveys of tiles deployed on the south shore of St John, Virgin Islands, that were conducted at 3 day intervals found 471 recruitment over a 19 d period of 443 individuals m⁻² (Wells et al. submitted). Although they are 472 473 an incomplete characterization of the processes controlling recruitment, the data address the 474 presence of temporal patterns. Overall, octocoral recruitment was unrelated to time from 1962 475 to 2019 (r = -0.06, df = 196, P = 0.40).

476 From 1962–2019, octocoral recruitment has remained lower than the median recruitment of scleractinians in St. John from 2007–2019 (126 corals m⁻²) (Figs. 7, 8). The scleractinian 477 478 recruitment data probably include many individuals that settled and did not survive until 479 detection at the annual sampling. The few data on octocorals that provide more effective 480 summaries of settlement than the annual surveys, suggest that the disparity between octocoral 481 and scleractinian recruitment may not be as great as suggested in Figs. 7 and 8. The octocoral 482 annual recruitment data are comparable to numbers of living ≤ 4-cm diameter scleractinian data. These data suggest that scleractinians have greater, or perhaps similar recruitment as the 483 484 octocorals, and thus the failure of scleractinian populations to recover may be more related to 485 their post-settlement survival than to settlement.

486 Bleaching

487 Over the last four decades bleaching has been responsible for widespread scleractinian 488 mortality (Hoegh-Guldberg et al. 2007; Hughes et al. 2017; Oliver et al. 2018), but the effects on 489 octocorals may be less severe. Bleaching, the paling of tissue as chlorophyll and algal cells are 490 lost from the holobiont (Lesser 2011) is elicited by a variety of environmental conditions (Gates 491 1990; Glynn 1993; vanOppen & Lough 2018), the best known of which is elevated seawater 492 temperature (Brown 1997; Lough & vanOppen 2018). Although bleached octocorals were 493 present in some of the first reports of Caribbean bleaching (Lasker et al. 1984), the notion has 494 persisted that octocorals are more resistant than scleractinians to warm water bleaching (Prada 495 et al. 2010; Goulet at al. 2017). However, an explicit test of this hypothesis has yet to be 496 conducted. It is unclear whether octocorals are less susceptible than scleractinians, or whether 497 bleaching has been more conspicuous on scleractinian-dominated reefs and thus more 498 commonly reported.

499 Lasker et al. (1984) reported limited bleaching of octocorals during the 1983 Caribbean 500 bleaching event, but Hannes (2009) and Prada et al. (2010) report more extensive bleaching of 501 octocorals in the 2005 bleaching events in the Florida Keys and southwest coast of Puerto Rico. 502 In those studies, *Plexaurella, Pterogorgia, Muricea and Briareum* were the most common 503 species to bleach. Mortality has been observed among *Plexaurella* (MA Coffroth, pers comm) 504 and significant mortality has been reported for Muricea (Prada et al. 2010). Reliance on 505 autotrophy does not appear to explain sensitivity to bleaching. For instance, two Plexaurella 506 spp. and Briareum asbestinum are among the small number of taxa that bleach and they have 507 the lowest P:R ratios reported in the Rossi et al. (2108) study.

508 The relative success of octocorals and the variance among octocoral species during 509 scleractinian coral bleaching events may be associated with the Symbiodiniaceae species that 510 they host. B. asbestinum, which harbors a Brevolium sp. as an adult (B178 in the nomenclature 511 of Lewis & Coffroth 2004), is one of the few octocorals that visibly bleaches (Lasker et al. 1984; 512 Goulet & Coffroth 2004). Poland (2010) observed a loss of B178 from B. asbestinum under 513 heat-induced stress bleaching, and Lewis & Coffroth (2004) reported a loss of B178 from B. 514 asbestinum under dark-induced stress bleaching. Poland and Coffroth (2019) suggested that 515 colonies with this symbiont type are more susceptible to bleaching in a perturbed environment. 516 Hosting thermal tolerant symbionts, which may be the more general case among octocorals, 517 may be a key aspect of their continued success on Caribbean reefs.

518 Disease

519 Octocorals are affected by a diversity of diseases (Kim 2016; Weil et al. 2016), many similar in 520 etiology to the numerous diseases affecting scleractinians (Weil & Rogers 2011). Like most 521 aspects of octocoral biology, diseases of this taxon have been less well studied than in 522 scleractinians, although Aspergillus and its effects on Gorgonia is an exception (Smith et al. 523 1996; Geiser et al. 1998). While population sizes of G. ventalina throughout the Caribbean were 524 depressed by this disease, there were signs of acquired resistance which ultimately attenuated 525 further population decline due to Aspergillosis (Bruno et al. 2011). The analysis of this disease 526 illustrates the potential threats to octocorals of emerging diseases (Weil & Rogers 2011; Weil et 527 al. 2016). However, while numerous diseases of octocorals in the tropical western Atlantic have 528 been documented, with the exception of Aspergillosis, they have not had the impacts on 529 populations and communities that diseases such as white band disease (Aronson & Precht 530 2001) and most recently stony coral tissue loss disease (Muller et al. 2020) have had on 531 scleractinians. Octocorals have robust immune systems (van de Water et al. 2018) and it is 532 tempting to think they may be less susceptible to epizootics than scleractinians. However, 533 octocorals have undergone catastrophic losses due to disease in the Mediterranean (Coma et 534 al. 2004, 2006; Linares et al. 2005). Furthermore, disease incidence in octocorals as for scleractinians appears to increase with temperature (van der Water et al. 2018). In a world with 535 536 increasing likelihood of disease outbreaks (Maynard et al. 2015) there is no certainty that 537 octocorals will not also be subject to more significant disease outbreaks.

538

539 Ocean acidification

540 Coral reef biology has been transformed by an appreciation of the threats posed to calcareous 541 taxa by ocean acidification (OA) (Chan & Connolly 2012; Kroeker et al. 2013), which is driven by 542 rising atmospheric CO_2 and its effects on seawater chemistry. The effects of these trends on 543 scleractinian corals have been extensively studied to reveal inhibitory effects on net calcification 544 (Chan & Connelly 2012; Kroeker et al. 2013; Comeau et al. 2014). However, the effects of OA, 545 particularly the consequences of exposure to low pH and elevated pCO₂, have diverse 546 implications for scleractinians, including gamete mobility, fertilization success (Albright 2011), 547 recruitment (Albright et al. 2010; Doropoulos et al. 2012), and abundance (Kroeker et al. 2013). 548 Since octocorals do not produce a massive calcareous skeleton, it is reasonable to hypothesize 549 that they will be less affected by OA than scleractinians. However, while octocorals are "soft"

- 550 they contain calcified sclerites that have important functional implications for skeletal strength
- and flexibility (Bayer 1961). Moreover, there are signs that the capacity to deposit these
- structures is impaired under OA (Gomez et al. 2015; Bramanti et al. 2013), although octocoral
 tissue appears to reduce or prevent dissolution of sclerites under low pH (7.3 and 7.8) (Gabay
 et al. 2014).
- 555 The trend for increasing abundance of octocorals in the tropical western Atlantic could reflect
- the appearance of communities composed of new combinations of taxa reflecting prevailing
- 557 physical and chemical conditions, but comparison of present-day octocoral communities in St.
- John (Tsounis & Edmunds 2017) with older studies from Jamaica (Kinzie 1973; Wahle 1980)
- and Puerto Rico (Yoshioka & Yoshioka 1987, 1991, and others) reveal broad similarities
- 560 between historic and extant communities. Current evidence therefore favors a "habitat
- 561 expansion" of historic octocoral communities rather than the development of a "novel
- 562 community" per se.

563 **5.0 Resilience and resistance of modern octocoral communities.**

564 In Section 4 we highlighted aspects of the biology of octocorals that have served them well in 565 mediating recent increases in abundance. In this section we address features of their ecology 566 that may be critical to determining whether they will persist or are simply a placeholder 567 community in an ecological succession driven by the continuing anthropogenic alteration of 568 tropical reef environments.

- 569 Disturbance, Resilience and the Octocoral Forest
- 570 To the extent that octocorals have increased in abundance on Caribbean reefs (Ruzicka et al.
- 571 2013; Lenz et al. 2015; Lasker et al. 2020), it is reasonable to now examine their resilience. The
- 572 lack of analyses of octocoral communities with high taxonomic resolution and decadal resolution
- 573 impedes the capacity to test for community resilience, but in those cases where appropriate
- 574 information is available, the results suggest octocorals, unlike scleractinians, have exhibited
- 575 resilience. St. John octocorals communities, which were analyzed with genus resolution, quickly
- 576 recovered from hurricanes and bleaching from 1987-2013 (Tsounis & Edmunds 2017) (Fig. 9).
- 577 Where species resolution has been applied, results from 2014-2019 reveal resilience in the face
- 578 of the unprecedented Category 5 hurricanes in 2017 (Lasker et al. 2020).
- 579 The origins of that resilience are largely the traits that have enabled their survival under steady 580 state conditions. First, as described above, the morphological strategy and rapid linear growth of

581 arborescent octocorals provides a means by which recruits can rapidly grow to adult size and 582 avoid mortality in the benthos where they can be smothered by macroalgae. Second, and in 583 contrast to scleractinians, octocoral recruitment enables recovery from events such as 584 hurricanes (Lasker et al. 2020). Third, while octocorals are not immune to bleaching and 585 disease, they have been less affected by these disturbances than scleractinians. Fourth, historic 586 and recent surveys of octocoral communities reveal high species diversity. Recent research is 587 beginning to reveal the extent to which octocoral species differ from one another with respect to 588 their nutritional strategies, structure, and symbiont performance (Rossi et al. 2018, 2020). It is 589 interesting to speculate that the co-occurrence of morphologically similar species result in a high 590 degree of functional redundancy (Rosenfeld 2002), which could contribute to high community 591 resilience.

592 Finally, we need to consider the degree to which octocoral communities and octocoral forests 593 (sensu Rossi et al 2017) modify their environment, and thus their interactions with the physical 594 environment and with each other. It is this last component that we focus on in this section. A 595 terrestrial forest biome classically is defined as a complex ecosystem consisting mainly of trees, 596 which are the ecosystem engineers of the community (sensu Jones et al. 1994). The central 597 characteristic of a forest is the emergent property of the three-dimensional structure, which 598 supports biodiversity and provides shelter and food for numerous species of plants and animals 599 (Sasaki & Putz 2009), Physically, a forest can be divided into several zones, among them the 600 distal canopy composed of leaves and branches, and the understory community that operates in 601 physical conditions that differ from those prevailing outside the forest. On tropical reefs, 602 scleractinians, octocorals, and hydrocorals, are the "trees," the ecosystem engineers of the 603 community (Rossi et al. 2017) (Figs. 10, 11). Like terrestrial forests, octocoral forests generate 604 three- dimensional frameworks with high structural complexity. While lacking basal roots and the 605 capacity for basal-distal internal transport, dense populations of arborescent octocorals share 606 many functional similarities with terrestrial forests. Viewing octocoral communities in this 607 manner identifies theoretical and empirical approaches that may be important in understanding 608 the processes responsible for structuring and maintaining octocoral forests.

609 6.0. Canopies formed by dense stands of octocorals

610 Structure-forming marine organisms can take on the role of ecosystem engineers (Jones et al.

- 611 1997). They modify, create, and maintain habitat and their presence can define entire
- 612 ecosystems, including, for example kelp forests, mangroves and coral reefs (Bruno & Bertness

- 613 2001). Arborescent octocorals that form dense canopies modify the physical and chemical
- 614 environmental conditions and can also be considered ecosystem engineers.

615 Effects on seawater currents

616 Habitat modifications by erect canopies include, for example, alterations of the mean turbulent 617 flow of seawater, affecting sedimentation and propagule retention (Reidenbach et al. 2007; 618 Folkard 2019). When the density of octocorals is high enough to obstruct flow, colonies produce 619 wakes that affect the flow of seawater itself, with strong spatial variations of the flow (i.e., 620 turbulence) over a region known as the roughness sublayer (RSL) (Guizien & Ghisalberti 2016). 621 In a spatially homogeneous canopy, two sections can be distinguished within the RSL: a lower 622 part (i.e., within the canopy) and an upper part, which extends $\sim 2-3$ times the height of the 623 canopy above the seafloor (Macdonald 2000).

624 Changes in flow over and through an octocoral canopy should also affect the physico-chemical 625 environment beneath the canopy and conditions within the canopy are likely to differ from those 626 outside of the canopy (Umanzor et al. 2018), thereby creating a unique in-canopy microclimate. 627 Inside a dense octocoral canopy, the modification of the flow is associated with changes in the 628 sedimentation regime. Both deposition and resuspension are expected to be affected by higher 629 turbulence in the upper RSL, and the lower flow velocity beneath the canopy (Reidenbach et al. 630 2007). In fact, in the portion of the water column above the canopy affected by downward vector 631 of flow (upper RSL; Fig. 12), dissolved nutrients and particulate material should be transported 632 into the canopy, thus increasing deposition. This mass transfer could also increase capture 633 rates by octocoral polyps. The slow passage of water in the lower RSL (beneath canopy; Fig 634 12), can lead to an accumulation of the products released by understory species (e.g. DOC) and 635 to a depletion of the nutrients consumed by those species (e.g. oxygen). Hauri et al. (2010) 636 showed that the reduction in oxygen and the increase in DOC concentration below dense 637 canopies of macroalgae, negatively affected the understory corals.

The effect of the canopy on the water flow within octocoral forests on St. John has been

- 639 examined by measuring the current speed across the bottom boundary layer at different
- octocoral densities and over a vertical profile from the seafloor to 3 m above the seafloor.
- 641 Measures with an Acoustic Doppler Current Profiler (ADCP) provide high spatial resolution to
- 642 distinguish current profiles at 3 cm intervals. The octocoral canopy affected the RSL at densities
- 643 > 7 colonies m⁻², suggesting a threshold in colony density above which the canopy has a

644 hydrodynamic effect, which is expressed as a decay in the exponential flow velocity in the lower 645 portion of the RSL (i.e. within the canopy) (Fig. 12). In the upper portion of the RSL, enhanced 646 turbulence extends above the canopy to 130% of the total height of the canopy, thus creating a 647 downward vector of flow (in the Z axis) (L. Bramanti unpublished data). The turbulence structure 648 within the canopy affects resuspension and sedimentation (Cerpovicz & Lasker submitted), and 649 the increased turbulence over the RSL may modify the supply of waterborne resources (e.g., 650 zooplankton and nutrients) to the octocoral colonies beneath the canopy as well as the 651 understory community. This effect would affect resource competition between community 652 members with an advantage for the species in the higher portion of the canopy which would 653 experience higher supply of waterborne resources generating a trophic shadow (sensu Porter 654 1976) over the understory community which would experience a reduced flux. The potential 655 importance of resource competition is suggested by the work of Kim & Lasker (1997) who 656 showed that *Plexaura homomalla* branches in the center of a linear array of branches had lower 657 growth rates than the exterior branches.

658 Shading

The shading of light by closely-spaced octocoral colonies may also influence autotrophy among
neighboring colonies as well as members of the understory community. Reduction of photon flux
density (PFD) beneath octocoral colonies, which is inversely proportional to the distance from
the colony holdfast, has been observed on the shallow (< 9 m depth) reefs of St. John (Nelson

- 663 2017). PFD inside and outside gorgonian canopies at a density of 8 colonies m⁻² was on
- average ~ 40% lower than outside the canopy.
- Moreover, wave-driven movement of gorgonian colonies can generate sunflecks on the seafloor that affect understory organisms (Iluz et al. 2012). In situ measurements found that in-canopy PFD regimes were more variable than outside the canopy when averaged over 6 to 10 seconds intervals, suggesting the presence of sun flecks (J. Girard, unpublished data). However, on the shallow reef of St. John, the community structure of the understory algae and invertebrates was not associated with the presence of the octocoral canopy, or the perturbed light regime it created (J. Girard, unpublished data).

672 Self-thinning

673 Competition would seem to be an inevitable consequence of the presence of a canopy in which674 colonies can restrict the access of adjacent colonies to light and nutrients (Kim & Lasker 1997),

or directly interfere with each other (Gambrel & Lasker 2016). Sessile organisms cannot escapethose effects, and growth will be affected by the density of potential competitors. In plant

- 677 communities this is manifested as the self-thinning "rule" Tadaki & Shidei 1959, Yoda et al.
- 678 1963). Self-thinning refers to a reduction in the number of surviving individuals in a cohort as
- 679 those individuals increase in size, presumably due to competition for limiting resources, such as
- 680 food or space (Fréchette & Lefaivre 1990). As a result, there is an inverse relationship between
- the average size of individuals (i.e., biomass) and population density (Westoby 1981; White et
- al. 2007). In recent years, support for the self-thinning rule has come from several coral
- 683 populations. Linares et al. (2008) found that self-thinning applies to the Mediterranean
- 684 gorgonian *Paramuricea clavata*, but not to *Eunicella singularis*. The applicability of self-thinning
- to the precious Mediterranean red coral, *Corallium rubrum*, was rejected by Garrabou et al.
- 686 (2017) based on a study conducted at \leq 30-m depth and focusing on colonies \leq 9-cm tall.
- 687 However, when this species was studied over a wider depth range (i.e., ≤ 155 m) and included
- 688 colonies as big as 35-cm tall, self-thinning emerged as a potential mechanism driving
- 689 differences between the shallow and deep water populations (Cau et al. 2016), as predicted by
- 690 modeling (Bramanti et al. 2009).

In tropical octocoral communities, evidence of self-thinning has rarely been sought (Nelson
2017). Edmunds and Lasker (2019) tested for self-thinning in octocoral communities in shallow
water off St. John, U.S. Virgin Islands (Fig. 13). They found weak evidence for such

- relationships but only at two of six sites. At one site, the density of octocorals was high in 2014,
- and declined over four years with a weak trend of increasing height (as required for self-
- thinning). At a second site, densities initially categorized as intermediate, changed over time,
- 697 but they increased while sizes declined (which is inconsistent with self-thinning). Densities and
- heights of all octocorals did not change at the other four sites (Fig. 13).

Finding self-thinning is consistent with the presence of common competitive interactions. Not finding such effects in communities composed of multiple species with a range of ages does not demonstrate an absence of competition. The self-thinning concept was developed and tested in monocultures of even-aged trees (Westoby 1984; Weller 1987). Future research should combine measures of density and size at the population level (i.e., by species) in order to focus on evaluating the extent to which self-thinning might affect octocoral community dynamics, and the conditions under which its effects might be most strongly expressed. Understanding if the

- 706 self-thinning rule scales up from populations to multispecific communities would improve
- 707 capacities both to evaluate the stability of communities formed by arborescent octocorals, and
- to predict the effects of future disturbances (Linares et al. 2008).

709 Density-dependent recruitment.

710 Among the biological processes affected by density dependent mechanisms, recruitment is one 711 of the most studied (Hixon et al. 2002). Classically, a decline in per-capita recruitment with rising 712 population density can regulate population density at a finite size (Caley et al. 1996). In the US 713 Virgin Islands, for example, a diverse octocoral community (Tsounis et al. 2018) produces a 714 dense animal forest consisting of an upper canopy and a shaded understory community (Figs. 715 1,14). Within the understory, octocoral recruitment is positively associated with the density of 716 adults (pooled among taxa or for all plexaurids), suggesting that recruitment for this group is 717 density dependent (Privitera-Johnson et al. 2015) (Fig. 13). Density associated recruitment was 718 not characteristic of all octocoral species, and while it was well developed for Gorgonia

719 *ventalina*, it was absent for *Antillogorgia* spp.

720 **7.0. Goods and services delivered by octocorals**

721 Ecosystems and their constituent species often provide benefits to human life, and these

benefits are characterized as goods and ecosystem services (Daily 2003). Goods include

seafood, biomass fuels (Mooney et al. 2009), and many pharmaceuticals (Rodríguez 1995),

while services can range from carbon sinks (Wild et al. 2011), erosion protection (Sheppard et

al. 2005), to attractions for recreation and tourism (Graham & Nash 2013).

The principal ecosystem service that Caribbean octocoral canopies provide is habitat structure..

727 Physical structure provided by corals generally increases biodiversity of associated organisms,

such as invertebrates and fish (Reaka-Kudla 1997). Similarly, octocoral canopies increase

surface cover that acts as living space, and partition space to provide refuge from predators

730 (Tsounis et al. 2020), and by creating a three-dimensional structure the canopy should reduce

- the visual detection of benthic organisms by fish predators hunting in demersal waters (e.g.,
- 732 Dahlgren & Eggleston 2000; Anderson 2001; Walter & Haynes 2006; Pollux et al. 2007).
- 733 Caribbean fishes therefore seek octocoral canopies for visual cover that can hide individual fish
- and confuse their visual predators (Tsounis et al. 2020). Little is known at present about
- associations of the invertebrate fauna with Caribbean octocorals, but preliminary data indicate
- that invertebrate communities at the south shore of St. John, US Virgin Islands, are composed

- of 66 genera and 82 species, with communities (based on organism abundance) consisting of
- 738 38.5% Scleractinia, 41.0% Porifera, 5.4% Annelida, 2.1% Echinodermata, 1.7% Mollusca, 2.3%
- 739 Chordata, 0.4% Arthropoda, and 8.5% non-scleractinian Cnidarians (J. Girard pers. comm.).
- 740 This associated invertebrate fauna increases the diversity and productivity of octocoral habitat,
- and likely provides the base for a food chain that has cascading effects into commercial
- 742 fisheries of carnivorous fish species.
- 743 Octocoral habitat is being increasingly used as commercial fishing grounds in the Caribbean,
- such as in the US Virgin Islands (), as a result of degrading structural complexity of reefs (Wolff
- et al., 1999; Alvarez-Filip et al., 2009). While no data confirm increases of fish biomass under
- octocoral canopies, the concentration of constant fish presence into a specific location due to
- 747 attraction (Tsounis et al. 2020) is arguably an ecosystem service of octocoral communities. It
- reduces fishing effort and makes fisheries more profitable.
- 749 Octocoral communities may influence reef succession and aid the development of stony coral
- reefs (and associated ecosystem services). Increased feeding rates of demersal fishes
- 751 (including herbivores) within octocoral canopies (Tsounis et al. 2020) may mediate a top-down
- control by herbivores on macroalgae (Mumby 2006; Hughes et al. 2007; Adam et al. 2015). If
- octocorals act as a pioneer species (sensu Connell & Slatyer 1977), they may play a key role in
- regime shifts between coral- and macroalgal- dominated states.
- 755 There are no estimates that quantify the productivity and carbon budgets of octocoral forests in
- the tropical western Atlantic, but octocorals contribute to the carbonate budget on reefs. Cary
- 757 (1915) estimated that octocorals in an area of high density (15.9 octocorals m⁻²) produced up to
- 758 13.6 kg m⁻² of limestone per year of calcium carbonate in the form of spicules supplied to the
- sediment. His estimate was based on an observed average mortality of 17.2% of the octocoral
- fauna (a conservative estimate of dead skeletons present on the reef), in a 5-year study from
- 1910-1915) (Cary 1915). The proportion of those sclerites that become incorporated into the
- real sediments and ultimately lithified is unknown.
- 763 Octocorals are also a source of bioactive metabolites. Thesecompounds have promising
- 764 pharmaceutical activity, and octocorals have long been systematically screened for biomedical
- and cosmetic value (Gerhart & Coll 1993; Rodríguez 1995). Direct harvesting of octocorals for
- 766 extraction of commercially important compounds occurs with Antillogorgia (Pseudopterogorgia)
- 767 elisabethae on the shallow reefs of the Little Bahama Bank (Goffredo & Lasker 2008). A.

- *elisabethae* contains pseudopterosins (Look et al. 1986), that are used by the cosmetic industry
 for their anti-inflammatory and analgesic properties (Castanaro & Lasker 2003). The fishery for
- 770 *A. elisabethae* is regulated by the Bahamas Department of Marine Resources, and has an
- estimated annual value of \$ 3–4 million (Bruckner 2002), meeting an estimated demand of 30–
- 45 tons of *A. elisabethae* per year (Puyana et al. 2004). Finally, octocorals can also be goods
 themselves, as some species are globally harvested (legally and illegally) for use of their
- 774 skeleton as raw material in jewelry, or for use of entire small colonies in the aquarium curio
- trade (Tsounis et al. 2010).

776 8. The future

777 Research priorities. The future of coral reefs in the 21st century will be different from the past, 778 particularly in the tropical western Atlantic. Our premise has been that octocorals are well suited 779 for the conditions of future reefs, but that conclusion is primarily built on observational data, and 780 research that experimentally explores those conclusions is essential. Furthermore, if octocorals 781 are well adapted to current conditions, it is critical that we determine the extent to which that 782 capacity will continue to promote their success as environmental conditions further change. The 783 degree to which octocorals modify environmental conditions and, in turn, affect the stability and 784 resilience of the ecosystem, requires further study. Finally, understanding how octocoral 785 populations interact with each other and other reef taxa is critical in evaluating how reef 786 communities might change over time. Below we highlight critical needs for future research on 787 octocorals in the context of understanding their roles on future reefs on which they will likely 788 dominate.

789 1. Discerning and identifying species. Correctly delineating species and identifying colonies is 790 critical to understanding the dynamics, physiology, and ecology of octocoral communities. On 791 reefs in the tropical western Atlantic, numerous species of octocorals share similar gross 792 morphology and can only be distinguished through analyses of sclerites sampled through 793 voucher specimens and analyzed in the laboratory (Bayer 1961). Those characterizations are 794 further complicated by genetic data (c.f. Prada & Helberg 2013), which suggest many species 795 designations require revision. The inability to quickly and reliably identify octocorals underwater 796 during ecological surveys remains a significant impediment to progress in understanding the 797 biology of this taxon, and the implications of upward trends in their abundance and spatial 798 extent on present day reefs (Kupfner Johnson & Hallock 2020).

Bleaching. Much of the current success of octocorals on western Atlantic reefs may be due
 to their relative resistance to thermal stress and bleaching. Experimental studies are needed to

801 identify the mechanistic basis of that resistance, to identify the role of the host and

802 Symbiodiniacae symbionts, and to characterize the variation that occurs between species and 803 habitats.

3. Recruitment. The colonization of substratum released through mortality of scleractinians may
 also be a critical component of the modern success of octocorals. Despite little is known about
 the processes controlling octocoral recruitment, we have some indications of possible
 mechanisms:

Octocoral recruitment declined following Hurricanes Irma and Maria on St. John, and then
 recovered in density after one year (Lasker et al. 2020). However we do not know if the
 recruitment decline was a consequence of the reduced fecundity caused by damage to adult
 colonies or if it was due to adverse environmental conditions in the months following the

812 hurricanes.

2) There is some evidence for positive associations between adult abundances and recruitment,

but we need to determine if that reflects habitats that are especially suitable for both adults and

settlers or if the octocoral forest modulate flow in a manner that provides a positive feedback onrecruitment.

817 Most importantly, whatever they are the process regulating octcocoral recruitment, we need to 818 ascertain how it will be affected by future changes in the environment.

4. Mixotrophy. Complete trophic analyses of multiple octocoral species are needed. The extent
to which varying levels of heterotrophy and autotrophy explain the success of the octocorals and
their diversity is unknown. Relevant data are beginning to emerge for octocorals (Rossi et al.
2018, 2020), but much more is needed, particularly under ecologically relevant conditions that

823 capture the complex hydrodynamic regimes under which branching octocorals operate.

5. Octocoral demography. The upward trend in abundance of octocorals on reefs in the tropical
western Atlantic reflects successful recruitment and growth over shrinkage and mortality. Since
little is known about the biology of octocorals in this region, their demographics are even less
understood. Demographic models exist for only a handful of species (e.g., Gotelli 1991; Lasker
1991; Yoshioka 1994; Goffredo & Lasker 2008; Bruno et al. 2011; Bramanti et al. 2009; 2014;
Santangelo et al 2007; Linares & Doak 2010). Demographic models can identify life history

830 characters that are key factors in controlling population abundance and generate hypotheses

regarding the processes controlling population growth. More detailed spatial knowledge on

octocoral distribution and demography will be key to identifying threats to octocoral communitiesas well as the services they provide.

834 6. Holistic analyses of coral reef communities. For decades, coral reef biology has advanced 835 through analyses focused on scleractinians or only a handful of benthic groups (e.g., 836 scleractinians, macroalgae, and crustose coralline algae), and in the majority of cases only one 837 variable at the time (e.g. acidification or temperature or disease outbreaks) have been analyzed 838 to describe the changes taking place. As scleractinians have become rare, these "traditional" 839 functional groups have less influence on the ecological processes affecting benthic 840 communities, and now the future of "coral" reefs arguably is best described by focusing on non-841 scleractinian taxa, including octocorals. Analyses of percentage planar cover of the benthos 842 have, to date, served the research community well in understanding how reefs have changed, 843 and in what form they currently exist. Reefs dominated by different taxa are less tractable to 844 these approaches, particularly as taxonomic resolution will be challenged by the profusion of 845 morphologically similar, but genetically diverse, taxa including sponges and octocorals. Where 846 these taxa are tall and erect, their planar cover provides a poor proxy for biomass or ecological 847 impact, and in these cases, quantification will need to move beyond this simple metric. Finally, 848 holistic analyses taking into account interactions of octocorals with other taxa will be key to 849 evaluate ecosystem services.

850 Summary

851 Although octocorals have been recognized as important on coral reefs throughout the tropical

western Atlantic for over a century (Cary 1914), and were prominently featured in some of the

853 earliest modern ecological studies of these reefs (Kinzie 1973), they have remained

understudied for over 50 years. Most studies described deteriorating communities by the

abundances of scleractinians and reef fishes and the modern notion of the "coral reef crisis" was

born (Hughes 1994; Gardner et al. 2003; Bellwood et al. 2004). In the new millenium, it has

- 857 become clear that the dynamics of octocorals differs from that of scleractinians. They have
- 858 increased in abundance and expandedg the spatial extent of occupied reef surfaces (Ruzicka et

al. 2013; Lenz et al. 2015; Sanchez et al. 2019).

860 With fewer scleractinians to study and community dynamics influenced more strongly by other 861 taxa, biologists increasingly study octocorals. (Kupfner Johnson & Hallock, 2020). This review

862 focused on the ecology of octocorals and on the characteristics that could have favored their 863 increasing abundance. The reviewed trends point to the ecological significance of a tree-like 864 morphology and the exploitation of the seawater volume above the benthos as reasons for the 865 success of octocorals on modern reefs. The region-wide population decline of branching 866 Acropora spp. (Aronson & Precht 2001) left the functional niche of the water column 867 underexploited by sessile taxa. The capacity for rapid linear growth allows octocorals to quickly 868 evade competition with benthic macroalgae, and transition through the risky small size classes 869 to reduce post-settlement mortality. By growing in dense clusters and forming dense forests 870 (Rossi et al. 2017), octocorals benefit from canopy formation, promoting particle capture, larval 871 retention, and beneficially exploiting hydrodynamic regimes (Guizien & Ghisalberti 2017).

872 While there is compelling evidence that octocorals are gaining greater ecological significance on 873 the coral reefs of the tropical western Atlantic, it remains unknown whether they are ecological 874 "placeholders" on the "slippery slope to slime" (Pandolfi et al. 2005), or a "new normal" that will 875 define the structure and function of "coral" reefs for centuries (or longer). The notion that 876 Caribbean reef communities might be dominated for at least a few decades by octocorals. 877 highlights the ecological opportunities remaining. This provides an alternative to focusing solely 878 on the extinction of scleractinians and the loss of coral reef ecosystems (Hoegh-Guldberg et al. 879 2007; Carpenter et al. 2008). While octocorals can deliver many goods and services similar to 880 those of scleractinians, their inability to deliver a calcified sturdy and wave resistant reef 881 framework filled with countless habitats for other taxa, means that "octocoral forests" cannot be 882 considered replacements for what is being lost with living coral reefs. Nevertheless, they likely 883 will characterize a large part of what we have, rather than what we might want, so this is the 884 time to continue and expand studies of their biology and ecology.

885 Acknowledgments

This review was completed in part with support from the US National Science Foundation (most recently, OCE 13--32915 and 17-56678 to PJE and OCE 17-56381 to HRL) and by Project GORGOSHIFT (PICS-CNRS 2017–2020 n. 279738 to LB). The empirical work was completed in St. John, US Virgin Islands under permits from the Virgin Islands National Park (most recently VIIS-2019-SCI-0022).

891

892 References

- Adam, T.C., Burkepile, D.E., Ruttenberg, B.I., Paddack, M.J., 2015. Herbivory and the resilience
 of Caribbean coral reefs: knowledge gaps and implications for management. Marine
 Ecology Progress Series 520, 1-20.
- Albright, R., Mason, B., Miller, M., Langdon, C., 2010. Ocean acidification compromises
 recruitment success of the threatened Caribbean coral Acropora palmata. Proceedings
 of the National Academy of Sciences of the United States of America 107, 20400-20404.
- Albright, R., 2011. Reviewing the effects of ocean acidification on sexual reproduction and early life history stages of reef-building corals. Journal of Marine Biology 2011, 1-14.
- Alvarez-Filip, L., Dulvy, N.K., Gill, J.A., Cote, I.M., Watkinson, A.R., 2009. Flattening of
 Caribbean coral reefs: region-wide declines in architectural complexity. Proceedings of
 the Royal Society B-Biological Sciences 276, 3019-3025.
- Anderson, T.W., 2001. Predator responses, prey refuges, and density-dependent mortality of a
 marine fish. Ecology 82, 245-257.
- Aronson, R.B., Precht, W.F., 2001. White-band disease and the changing face of Caribbean
 coral reefs. Hydrobiologia 460, 25-38.
- Baird, A.H., Blakeway, D.R., Hurley, T.J., Stoddart, J.A., 2011. Seasonality of coral reproduction
 in the Dampier Archipelago, northern Western Australia. Marine Biology 158, 275-285.
- Baker, D.M., Freeman, C.J., Knowlton, N., Thacker, R.W., Kim, K., Fogel, M.L., 2015.
 Productivity links morphology, symbiont specificity and bleaching in the evolution of Caribbean octocoral symbioses. Isme Journal 9, 2620-2629.
- Bayer, F.M., 1961. The shallow water Octocorallia of the West Indian region. Martinus Nijhoff,
 The Hague.
- Bellwood, D.R., Hughes, T.P., Folke, C., Nystrom, M., 2004. Confronting the coral reef crisis.
 Nature 429, 827-833.
- Benayahu, Y., Loya, Y., 1977. Space partitioning by stony corals soft corals and benthic algae
 on coral reefs of Northern Gulf Of Eilat (Red-Sea). Helgolander wiss. Meeresunters, 30,
 362-382.
- Benayahu, Y., Loya, Y., 1983. Surface brooding in the Red-Sea soft coral *Parerythropodium fulvum fulvum* (Forskal, 1775). Biological Bulletin 165, 353-369.
- Bernardo, J., 1996. The particular maternal effect of propagule size, especially egg size:
 Patterns, models, quality of evidence and interpretations. American Zoologist 36, 216 236.
- Birkeland, C., 2015. Coral Reefs in the Anthropocene. Springer, Dordrecht.
- Borgstein, N., Beltrán, D.M., Prada, C., 2020. Variable growth across species and life stages in
 Caribbean r=eef Octocorals. Frontiers in Marine Science 7:483
- Bramanti, L., Iannelli, M., Santangelo, G., 2009. Mathematical modelling for conservation and
 management of gorgonians corals: youngs and olds, could they coexist? Ecological
 Modelling 220, 2851-2856.
- Bramanti, L., Movilla, J., Guron, M., Calvo, E., Gori, A., Dominguez-Carrio, C., Grinyo, J.,
 Lopez-Sanz, A., Martinez-Quintana, A., Pelejero, C., Ziveri, P., Rossi, S., 2013.
 Detrimental effects of ocean acidification on the economically important Mediterranean
 red coral (*Corallium rubrum*). Global Change Biology 19, 1897-1908.
- Bramanti, L., Vielmini, I., Rossi, S., Tsounis, G., Iannelli, M., Cattaneo-Vietti, R., Priori, C.,
 Santangelo, G., 2014. Demographic parameters of two populations of red coral
 (*Corallium rubrum* L. 1758) in the North Western Mediterranean. Marine Biology 161,
 1015-1026.
- Bruckner, A.W., 2002. Life-saving products from coral reefs. Issues In Science And Technology
 18, 39-44.

941 Brown, B.E., 1997, Adaptations of reef corals to physical environmental stress, in: Blaxter, 942 J.H.S., Southward, A.J. (Eds.), Advances in Marine Biology, Vol 31, pp. 221-299. 943 Bruno, J.F., Ellner, S.P., Vu, I., Kim, K., Harvell, C.D., 2011. Impacts of aspergillosis on sea fan 944 coral demography: modeling a moving target. Ecological Monographs 81, 123-139. 945 Bruno, J.F., Bertness, M.D., 2001. Habitat modification and facilitation in benthic marine 946 communities. In: Bertness, M.D., Gaines, S.D., Hay, M. (Eds.), Marine Community 947 Ecology, Sinauer Associates, Sunderland, Massachusetts, USA. pp. 201-218. 948 Bruno, J.F., Selig, E.R., 2007. Regional decline of coral cover in the Indo-Pacific: timing, extent, 949 and subregional comparisons. Plos One 2, e711. 950 Budd, A.F., 2000. Diversity and extinction in the Cenozoic history of Caribbean reefs. Coral 951 Reefs 19, 25-35. 952 Cadena, N.J., Sanchez, J.A., 2010. Colony growth in the harvested octocoral 953 Pseudopterogorgia acerosa in a Caribbean coral reef. Marine Ecology-an Evolutionary 954 Perspective 31, 566-573. 955 Caley, M.J., Carr, M.H., Hixon, M.A., Hughes, T.P., Jones, G.P., Menge, B.A., 1996. 956 Recruitment and the local dynamics of open marine populations. Annual Review of 957 Ecology and Systematics 27, 477-500. 958 Callaway, R.M., 1992. Effect of shrubs on recruitment of Quercus douglasii and Quercus lobata in California. Ecology 73, 2118-2128. 959 960 Carlon, D.B., 1999. The evolution of mating systems in tropical reef corals. Trends in Ecology & 961 Evolution 14, 491-495. Carpenter, K.E., Abrar, M., Aeby, G., Aronson, R.B., Banks, S., Bruckner, A., Chiriboga, A., 962 963 Cortes, J., Delbeek, J.C., DeVantier, L., Edgar, G.J., Edwards, A.J., Fenner, D., Guzman, H.M., Hoeksema, B.W., Hodgson, G., Johan, O., Licuanan, W.Y., Livingstone, 964 965 S.R., Lovell, E.R., Moore, J.A., Obura, D.O., Ochavillo, D., Polidoro, B.A., Precht, W.F., 966 Quibilan, M.C., Reboton, C., Richards, Z.T., Rogers, A.D., Sanciangco, J., Sheppard, A., 967 Sheppard, C., Smith, J., Stuart, S., Turak, E., Veron, J.E.N., Wallace, C., Weil, E., 968 Wood, E., 2008. One-third of reef-building corals face elevated extinction risk from climate change and local impacts. Science 321, 560-563. 969 970 Carr, M.H., 1994. Effects of macroalgal dynamics on recruitment of a temperate reef fish. 971 Ecology 75, 1320-1333. 972 Cary, L.R., 1914. Observations upon the growth and ecology of gorgonians. Carnegie Inst. 973 Washington Pop. Tortugas Lab, publ.182, vol 5, 81-90. 974 Cary, L.R., 1915. The Alcyonaria as a factor in reef limestone formation. Proceedings of the 975 National Academy of Sciences of the United States of America 1, 285-289. 976 Castanaro, J., Lasker, H.R., 2003. Colony growth responses of the Caribbean octocoral, 977 Pseudopterogorgia elisabethae, to harvesting. Invertebrate Biology 122, 299-307. 978 Cau, A., Bramanti, L., Cannas, R., Follesa, M.C., Angiolillo, M., Canese, S., Bo, M., Cuccu, D., 979 Guizien, K., 2016. Habitat constraints and self-thinning shape Mediterranean red coral 980 deep population structure: implications for conservation practice. Scientific Reports 6, 981 23322. 982 Chadwick, N.E., Morrow, K.M., 2011. Competition among sessile organisms on coral reefs. In: 983 Dubinsky, Z., Stambler, N. (Eds.), Coral Reefs: An Ecosystem in Transition, Springer, 984 Dordrecht. pp. 347-371. 985 Chan, N.C.S., Connolly, S.R., 2012. Sensitivity of coral calcification to ocean acidification: a 986 meta-analysis. Global Change Biology 19, 282-290. 987 Chen, J.H., Curran, H.A., White, B., Wasserburg, G.J., 1991. Precise chronology of the last interclacial period: U²³⁴ Th²³⁰ data from fossil coral reefs in the Bahamas. Geological 988 Society of America Bulletin 103, 82-97. 989

- Cocito, S., Ferrier-Pages, C., Cupido, R., Rottier, C., Meier-Augenstein, W., Kemp, H.,
 Reynaud, S., Peirano, A., 2013. Nutrient acquisition in four Mediterranean gorgonian
 species. Marine Ecology Progress Series 473, 179-188.
- Coelho, M.A.G., 2018. Life history traits of Caribbean octocorals of the genus Antillogorgia and
 their implications for larval dispersal [PhD Dissertation]. University at Buffalo, State
 University of New York, Buffalo, NY.
- Coma, R., Gili, J.M., Zabala, M., Riera, T., 1994. Feeding and prey capture in the aposymbiotic
 gorgonian *Paramuricea clavata*. Marine Ecology Progress Series 115, 257-270.
- 998 Coma, R., Linares, C., Ribes, M., Diaz, D., Garrabou, J., Ballesteros, E., 2006. Consequences
 999 of a mass mortality in populations of *Eunicella singularis* (Cnidaria : Octocorallia) in
 1000 Menorca (NW Mediterranean). Marine Ecology Progress Series 327, 51-60.
- Coma, R., Llorente-Llurba, E., Serrano, E., Gili, J.M., Ribes, M., 2015. Natural heterotrophic
 feeding by a temperate octocoral with symbiotic zooxanthellae: a contribution to
 understanding the mechanisms of die-off events. Coral Reefs 34, 549-560.
- Coma, R., Pola, E., Ribes, M., Zabala, M., 2004. Long-term assessment of temperate octocoral mortality patterns, protected vs. unprotected areas. Ecological Applications 14, 1466-1478.
- Comeau, S., Edmunds, P.J., Spindel, N.B., Carpenter, R.C., 2014. Fast coral reef calcifiers are
 more sensitive to ocean acidification in short-term laboratory incubations. Limnology and
 Oceanography 59, 1081-1091.
- Connell, J. H. 1971. On the role of natural enemies in preventing competitive exclusion in some marine animals and in rain forest trees. In: Den Boer, P.J., Gradwell, G.R. (Eds.),
 Dynamics of populations. Center for Agricultural Publishing and Documentation,
 Wageningen, The Netherlands. pp. 298–312.
- 1014 Connell, J., Slatyer, R.O., 1977. Mechanisms of succession in natural communities and their 1015 role in community stablility and organization. American Naturalist 111, 1119-1144.
- 1016 Connell, J.H., 1978. Diversity in tropical rain forest and coral reefs. Science 1999, 1302-1310.
- 1017 Cordeiro, R., McFadden, C., van Ofwegen, L., Williams, G., 2020). World List of Octocorallia.
 1018 Eunicea Lamouroux, 1816. Accessed through: World Register of Marine Species at:
 1019 http://www.marinespecies.org/aphia.php?p=taxdetails&id=291322 on 2020-07-01
- 1020 Courchamp, F., Clutton-Brock, T., Grenfell, B., 1999. Inverse density dependence and the Allee 1021 effect. Trends in Ecology & Evolution 14, 405-410.
- Daily, G., 2003. What are ecosystem services. In: Lorey, D.E. (Ed.), Global environmental
 challenges for the twenty-first century: Resources, consumption and sustainable
 solutions, Rowman & Littlefield Publishers. pp. 227-231.
- 1025Dahlgren, C.P., Eggleston, D.B., 2000. Ecological processes underlying ontogenetic habitat1026shifts in a coral reef fish. Ecology 81, 2227-2240.
- Doropoulos, C., Ward, S., Diaz-Pulido, G., Hoegh-Guldberg, O., Mumby, P.J., 2012. Ocean
 acidification reduces coral recruitment by disrupting intimate larval-algal settlement
 interactions. Ecology Letters 15, 338-346.
- 1030 Dudgeon, S.R., Aronson, R.B., Bruno, J.F., Precht, W.F., 2010. Phase shifts and stable states 1031 on coral reefs. Marine Ecology Progress Series 413, 201-216.
- Eckrich, C.E., Engel, M.S., 2013. Coral overgrowth by an encrusting red alga (Ramicrusta sp.):
 a threat to Caribbean reefs? Coral Reefs 32, 81-84.
- 1034 Edmunds, P.J., 2018. The hidden dynamics of low coral cover communities. Hydrobiologia 818, 1035 193-209.
- Edmunds, P.J., Lasker, H.R., 2019. Regulation of population size of arborescent octocorals on
 shallow Caribbean reefs. Marine Ecology Progress Series 615, 1-14.
- Edmunds, P.J., Zimmermann, S.A., Bramanti, L., 2019. A spatially aggressive peyssonnelid
 algal crust (PAC) threatens shallow coral reefs in St. John, US Virgin Islands. Coral
 Reefs 38, 1329-1341.

- Evans, M.J., Coffroth, M.A., Lasker, H.R., 2013. Effects of predator exclusion on recruit
 survivorship in an octocoral (*Briareum asbestinum*) and a scleractinian coral (*Porites astreoides*). Coral Reefs 32, 597-601.
- 1044 Eyre, B.D., Cyronak, T., Drupp, P., De Carlo, E.H., Sachs, J.P., Andersson, A.J., 2018. Coral 1045 reefs will transition to net dissolving before end of century. Science 359, 908-911.
- 1046Fabricius, K., Yahel, G., Genin, A., 1998. In situ depletion of phytoplankton by an1047azooxanthellate soft coral. Limnology and Oceanography 43, 354-356.
- 1048Fautin, D.G., 2009. Structural diversity, systematics, and evolution of cnidae. Toxicon 54, 1054-10491064.
- Ferrier-Pages, C., Leal, M.C., 2019. Stable isotopes as tracers of trophic interactions in marine
 mutualistic symbioses. Ecology and Evolution 9, 723-740.
- 1052Folkard, A.M., 2019. Biophysical interactions in fragmented marine canopies: fundamental1053processes, consequences, and upscaling. Frontiers in Marine Science 6.
- Frechette, M., Lefaivre, D., 1990. Discriminating between food and space limitation in benthic
 suspension feeders using self-thinning relationships. Marine Ecology Progress Series
 65, 15-23.
- Gabay, Y., Fine, M., Barkay, Z., Benayahu, Y., 2014. Octocoral tissue provides protection from
 declining oceanic pH. Plos One 9, e91553.
- Gambrel, B., Lasker, H.R., 2016. Interactions in the canopy among Caribbean reef octocorals.
 Marine Ecology Progress Series 546, 85-95.
- Gardner, T.A., Côté, I.M., Gill, J.A., Grant, A., Watkinson, A.R., 2003. Long-term region-wide
 declines in Caribbean corals. Science 301, 958-960.
- Garrabou, J., Harmelin, J.G., 2002. A 20-year study on life-history traits of a harvested long lived temperate coral in the NW Mediterranean: insights into conservation and
 management needs. Journal of Animal Ecology 71, 966-978.
- Garrabou, J., Sala, E., Linares, C., Ledoux, J.B., Montero-Serra, I., Dominici, J.M., Kipson, S.,
 Teixido, N., Cebrian, E., Kersting, D.K., Harmelin, J.G., 2017. Re-shifting the ecological
 baseline for the overexploited Mediterranean red coral. Scientific Reports 7.
- 1069Gates, R.D., 1990. Seawater temperature and sublethal coral bleaching in Jamaica. Coral1070Reefs 8, 193-197.
- 1071 Geiser, D.M., Taylor, J.W., Ritchie, K.B., Smith, G.W., 1998. Cause of sea fan death in the West 1072 Indies. Nature 394, 137-138.
- 1073 Gerhart, D.J., Coll, J.C., 1993. Pukalide, a widely distributed octocoral diterpenoid, induces
 1074 vomiting in fish. Journal of Chemical Ecology 19, 2697-2704.
- Giammona, C.P., Stanton, R.J., 1980. Octocorals from the Middle Eocene Stone City
 Formation, Texas. Journal of Paleontology 54, 71-80.
- Gili, J.M., Coma, R., 1998. Benthic suspension feeders: their paramount role in littoral marine
 food webs. Trends in Ecology & Evolution 13, 316-321.
- 1079 Glynn, P.W., 1993. Coral-reef bleaching ecological perspectives. Coral Reefs 12, 1-17.
- 1080 Goffredo, S., Lasker, H.R., 2008. An adaptive management approach to an octocoral fishery 1081 based on the Beverton-Holt model. Coral Reefs 27, 751-761.
- Goldberg, W.M., 1973. Ecology of coral-octocoral communities off Southeast Florida Coast geomorphology, species composition, and zonation. Bulletin of Marine Science 23, 465 488.
- 1085 Gomez, C.E., Paul, V.J., Ritson-Williams, R., Muehllehner, N., Langdon, C., Sanchez, J.A.,
 1086 2015. Responses of the tropical gorgonian coral *Eunicea fusca* to ocean acidification
 1087 conditions. Coral Reefs 34, 451-460.
- Goreau, T.F., 1959. The ecology of Jamaican coral reefs I. Species composition and zonation.
 Ecology 40, 67-89.
- Gotelli, N.J., 1991. Demographic models for *Leptogorgia virgulata*, a shallow-water gorgonian.
 Ecology 72, 457-467.

- Goulet, T.L., Coffroth, M.A., 2004. The genetic identity of dinoflagellate symbionts in Caribbean
 octocorals. Coral Reefs 23, 465-472.
- Goulet, T.L., Shirur, K.P., Ramsby, B.D., Iglesias-Prieto, R., 2017. The effects of elevated
 seawater temperatures on Caribbean gorgonian corals and their algal symbionts,
 Symbiodinium spp. Plos One 12, e0171032.
- 1097 Graham, N.A.J., Nash, K.L., 2013. The importance of structural complexity in coral reef 1098 ecosystems. Coral Reefs 32, 315-326.
- 1099 Grottoli, A.G., Rodrigues, L.J., Palardy, J.E., 2006. Heterotrophic plasticity and resilience in 1100 bleached corals. Nature 440, 1186-1189.
- Guizien K., Ghisalberti M., 2016. Living in the Canopy of the Animal Forest: Physical and
 Biogeochemical Aspects. In: Rossi S., Bramanti L., Gori A., Orejas Saco del Valle C.
 (Eds.), Marine Animal Forests: The Ecology of Benthic Biodiversity Hotspots. Springer
 International Publishing AG, Germany. pp. 507-528.
- Guzman, H.M., Cortes, J., 1984. Mortandad de Gorgonia flabellum Linnaeus (Octocorallia:
 Gorgoniidae) en la Costa Caribe de Costa Rica. Revista de Biologia Tropical. 32, 305308.
- Hannes, A.R., Barbeitos, M., Coffroth, M.A., 2009. Stability of symbiotic dinoflagellate type in
 the octocoral *Briareum asbestinum*. Marine Ecology Progress Series 391, 65-72.
- Hartmann, A.C., Marhaver, K.L., Chamberland, V.F., Sandin, S.A., Vermeij, M.J.A., 2013. Large
 birth size does not reduce negative latent effects of harsh environments across life
 stages in two coral species. Ecology 94, 1966-1976.
- Hauri, C., Fabricius, K.E., Schaffelke, B., Humphrey, C., 2010. Chemical and physical
 environmental conditions underneath mat- and canopy-forming macroalgae, and their
 effects on understorey corals. Plos One 5, e12685.
- Hixon, M.A., Pacala, S.W., Sandin, S.A., 2002. Population regulation: Historical context and contemporary challenges of open vs. closed systems. Ecology 83, 1490-1508.
- Hixon, M.A., Johnson, D.W., 2009. Density dependence and independence. In: Encyclopedia of
 Life Sciences (ELS). John Wiley& Sons, Ltd: Chichester.
- Hoegh-Guldberg, O., Mumby, P.J., Hooten, A.J., Steneck, R.S., Greenfield, P., Gomez, E.,
 Harvell, C.D., Sale, P.F., Edwards, A.J., Caldeira, K., Knowlton, N., Eakin, C.M.,
 Iglesias-Prieto, R., Muthiga, N., Bradbury, R.H., Dubi, A., Hatziolos, M.E., 2007. Coral
 reefs under rapid climate change and ocean acidification. Science 318, 1737-1742.
- Hughes, T.P., 1994. Catastrophes, phase shifts, and large-scale degradation of a Caribbean coral reef. Science 265, 1547-1551.
- Hughes, T.P., Barnes, M.L., Bellwood, D.R., Cinner, J.E., Cumming, G.S., Jackson, J.B.C.,
 Kleypas, J., van de Leemput, I.A., Lough, J.M., Morrison, T.H., Palumbi, S.R., van Nes,
 E.H., Scheffer, M., 2017. Coral reefs in the Anthropocene. Nature 546, 82-90.
- Hughes, T.P., Kerry, J.T., Baird, A.H., Connolly, S.R., Dietzel, A., Eakin, C.M., Heron, S.F.,
 Hoey, A.S.,
- Hoogenboom, M.O., Liu, G., McWilliam, M.J., Pears, R.J., Pratchett, M.S., Skirving, W.J., Stella,
 J.S., Torda, G., 2018. Global warming transforms coral reef assemblages. Nature 556,
 492-496.
- Hughes, T.P., Rodrigues, M.J., Bellwood, D.R., Ceccarelli, D., Hoegh-Guldberg, O., McCook, L.,
 Moltschaniwskyj, N., Pratchett, M.S., Steneck, R.S., Willis, B., 2007. Phase shifts,
 herbivory, and the resilience of coral reefs to climate change. Current Biology 17, 360365.
- Huston, M.A., 1985. Patterns of species-diversity on coral reefs. Annual Review of Ecology and
 Systematics 16, 149-177.
- Iluz, D., Álexandrovich, L., Dubinsky, Z., 2012. The enhancement of photosynthesis by
 fluctuating light. In: Najafpour, M.M. (Ed.) Artificial photosynthesis, Intech, Rijeka,
 Croatia. pp. 115-134.

Jackson, J., Donovan, M., Cramer, K., Lam, V., 2014. Status and trends of Caribbean coral 1143 1144 reefs: 1970-2012, in: Jackson, J., Donovan, M., Cramer, K., Lam, V. (Eds.), Washington, 1145 D.C. pp. 306. 1146 Jackson, J.B.C., 1997. Reefs since Columbus. Coral Reefs 16, S23-S32. 1147 Jackson, J.B.C., Kirby, M.X., Berger, W.H., Bjorndal, K.A., Botsford, L.W., Bourgue, B.J., 1148 Bradbury, R.H., Cooke, R., Erlandson, J., Estes, J.A., Hughes, T.P., Kidwell, S., Lange, 1149 C.B., Lenihan, H.S., Pandolfi, J.M., Peterson, C.H., Steneck, R.S., Tegner, M.J., Warner, 1150 R.R., 2001. Historical overfishing and the recent collapse of coastal ecosystems. 1151 Science 293, 629-638. 1152 Janzen, D.H., 1970. Herbivores and the number of tree species in tropical forests. American 1153 Naturalist 104, 501-528. 1154 Jones, C.G., Lawton, J.H., Shachak, M., 1994. Organisms as ecosystem engineers. Oikos 69, 1155 373-386. 1156 Jones, C.G., Lawton, J.H. Shachak, M., 1997. Positive and negative effects of organisms as 1157 physical ecosystem engineers. Ecology 78, 1946-1957. 1158 Kahng, S.E., Benayahu, Y., Lasker, H.R., 2011. Sexual reproduction in octocorals. Marine Ecology Progress Series 443, 265-283. 1159 1160 Kim, K., 2016. Diseases of Octocorals. In: Woodley, C.M., Downs, C.A., Bruckner, A.W., Porter, 1161 J.W., Galloway, S.B. (Eds.), John Wiley & Sons Inc, Hoboken. pp. 410-415. 1162 Kim, K., Lasker, H.R., 1997. Flow-mediated resource competition in the suspension feeding 1163 gorgonian Plexaura homomalla (Esper). Journal of Experimental Marine Biology and 1164 Ecology 215, 49-64. 1165 Kinzie, R.A., 1973. The zonation of West Indian gorgonians. Bull. Mar. Sci. 23, 93-155. 1166 Kleypas, J.A., Buddemeier, R.W., Archer, D., Gattuso, J.P., Langdon, C., Opdyke, B.N., 1999. 1167 Geochemical consequences of increased atmospheric carbon dioxide on coral reefs. 1168 Science 284, 118-120. 1169 Kocurko, M.J., Kocurko, D.J., 1992. Fossil octocorallia of the Red Bluff Formation, Lower 1170 Oligocene, Mississippi. Journal of Paleontology 66, 594-602. 1171 Kroeker, K.J., Kordas, R.L., Crim, R., Hendriks, I.E., Ramajo, L., Singh, G.S., Duarte, C.M., 1172 Gattuso, J.P., 2013. Impacts of ocean acidification on marine organisms: quantifying 1173 sensitivities and interaction with warming. Global Change Biology 19, 1884-1896. 1174 Kuffner, I.B., Toth, L.T., 2016. A geological perspective on the degradation and conservation of 1175 western Atlantic coral reefs. Conservation Biology 30, 706-715. 1176 Kupfner Johnson, S., Hallock, P., 2020. A review of symbiotic gorgonian research in the western 1177 Atlantic and Caribbean with recommendations for future work. Coral Reefs 39, 239-258. 1178 Lasker, H.R., 1981. A comparison of the particulate feeding abilities of three species of 1179 gorgonian soft coral. Marine Ecology-Progress Series 5, 61-67. 1180 Lasker, H.R., 1990. Clonal propagation and population dynamics of a gorgonian coral. Ecology 1181 71.1578-1589. 1182 Lasker, H.R., 1991. Population-growth of a gorgonian coral - equilibrium and nonequilibrium sensitivity to changes in life-history variables. Oecologia 86, 503-509. 1183 1184 Lasker, H.R., Boller, M.L., Castanaro, J., Sanchez, J.A., 2003. Determinate growth and 1185 modularity in a gorgonian octocoral. Biological Bulletin 205, 319-330. Lasker, H.R., Gottfried, M.D., Coffroth, M.A., 1983. Effects of depth on feeding capabilities of 1186 two octocorals. Marine Biology 73, 73-78. 1187 Lasker, H.R., Kim, K., Coffroth, M.A., 1998. Production, settlement, and survival of plexaurid 1188 1189 gorgonian recruits. Marine Ecology-Progress Series 162, 111-123. 1190 Lasker, H.R., Martínez-Quintana, Á., Bramanti, L., Edmunds, P.J., 2020, Resilience of octocoral 1191 forests to catastrophic storms. Scientific Reports 10, 4286. 1192 Lasker, H.R., Peters, E.C., Coffroth, M.A., 1984. Bleaching of reef coelenterates in the San-Blas 1193 Islands, Panama. Coral Reefs 3, 183-190.

- 1194Lasker, H.R., Porto-Hannes, I., 2015. Population structure among octocoral adults and recruits1195identifies scale dependent patterns of population isolation in The Bahamas. PeerJ 3.
- Lasker, H.R., Porto Hannes, I., 2020. Species level identification of Antillogorgia spp. recruits
 identifies multiple pathways to success on Caribbean reefs. Coral Reefs submitted.
- Lenz, E.A., Bramanti, L., Lasker, H., Edmunds, P.J., 2015. Long-term variation of octocoral populations in St. John, US Virgin Islands. Coral Reefs 34, 1-11.
- Lesser, M.P., 2011. Coral Bleaching: Causes and Mechanisms. In: Dubinsky, Z., Stambler, N.
 (Eds.), Coral Reefs: An Ecosystem in Transition, Springer, Dordrecht. pp. 405-419.
- Leversee, G., 1976. Flow and feeding in fan-shaped colonies of the octocoral, Leptogorgia
 virgulata. Biol. Bull. 151:, 344-356.
- Lewis, C.L., Coffroth, M.A., 2004. The acquisition of exogenous algal symbionts by an octocoral
 after bleaching. Science 304, 1490-1492.
- Linares, C., Coma, R., Diaz, D., Zabala, M., Hereu, B., Dantart, L., 2005. Immediate and
 delayed effects of a mass mortality event on gorgonian population dynamics and benthic
 community structure in the NW Mediterranean Sea. Marine Ecology Progress Series
 305, 127-137.
- Linares, C., Coma, R., Garrabou, J., Diaz, D., Zabala, M., 2008. Size distribution, density and
 disturbance in two Mediterranean gorgonians: *Paramuricea clavata* and *Eunicella singularis*. Journal of Applied Ecology 45, 688-699.
- Linares, C., Doak, D.F., 2010. Forecasting the combined effects of disparate disturbances on
 the persistence of long-lived gorgonians: a case study of *Paramuricea clavata*. Marine
 Ecology Progress Series 402, 59-68.
- Linares, C., Doak, D.F., Coma, R., Diaz, D., Zabala, M., 2007. Life history and viability of a longlived marine invertebrate: The octocoral *Paramuricea clavata*. Ecology 88, 918-928.
- Look, S.A., Fenical, W., Jacobs, R.S., Clardy, J., 1986. The pseudopterosins: anti-inflammatory and analgesic natural products from the sea whip *Pseudopterogorgia elisabethae*.
 Proceedings of the National Academy of Sciences of the United States of America. 83, 6238-6240.
- Lough, J.M., van Oppen, M.J.H., 2018. Introduction: Coral Bleaching-Patterns, Processes,
 Causes and Consequences, in: VanOppen, M.J.H., Lough, J.M. (Eds.), Coral Bleaching:
 Patterns, Processes, Causes and Consequences, 2nd Edition, pp. 1-8.
- Loya, Y., 1972. Community structure and species diversity of hermatypic corals at Eilat, RedSea. Marine Biology 13, 100-123.
- Macdonald, R.W., 2000. Modelling the mean velocity profile in the urban canopy layer.
 Boundary-Layer Meteorology 97, 25-45.
- Marhaver, K.L., Vermeij, M.J.A., Rohwer, F., Sandin, S.A., 2013. Janzen-Connell effects in a
 broadcast-spawning Caribbean coral: distance-dependent survival of larvae and settlers.
 Ecology 94, 146-160.
- Mariscal, R.N., 1974. Nematocysts. In: Muscatine, L., Lenhoff, H.M. (Eds.), Coelenterate
 Biology: Reviews and New Perspectives. Academic Press, New York, pp. 129-178.
- Maynard, J., van Hooidonk, R., Eakin, C.M., Puotinen, M., Garren, M., Williams, G., Heron, S.F.,
 Lamb, J., Weil, E., Willis, B., Harvell, C.D., 2015. Projections of climate conditions that
 increase coral disease susceptibility and pathogen abundance and virulence. Nature
 Climate Change 5, 688-694.
- 1238 McLean, E.L., Yoshioka, P.M., 2008. Substratum effects on the growth and survivorship of the 1239 sponge Desmapsamma anchorata. Caribbean Journal of Science 44, 83-89.
- Mooney, H., Larigauderie, A., Cesario, M., Elmquist, T., Hoegh-Guldberg, O., Lavorel, S., Mace,
 G.M., Palmer, M., Scholes, R., Yahara, T., 2009. Biodiversity, climate change, and
 ecosystem services. Current Opinion in Environmental Sustainability 1, 46-54.
- 1243 Muller, E.M., Sartor, C., Alcaraz, N.I., van Woesik, R., 2020. Spatial epidemiology of the stony-1244 coral-tissue-loss disease in Florida. Frontiers in Marine Science 7.

- 1245 Mumby, P.J., 2006. The impact of exploiting grazers (scaridae) on the dynamics of Caribbean 1246 coral reefs. Ecological Applications 16, 747-769.
- 1247 Mumby, P.J., 2016. Stratifying herbivore fisheries by habitat to avoid ecosystem overfishing of 1248 coral reefs. Fish and Fisheries 17, 266-278.
- Norstrom, A.V., Nystrom, M., Lokrantz, J., Folke, C., 2009. Alternative states on coral reefs:
 beyond coral-macroalgal phase shifts. Marine Ecology Progress Series 376, 295-306.
- Nelson, H., 2017. From trees to octocorals: the role of phenotypic integration, shading, and self thinning in underwater animal forests [Master's Thesis]. California State University,
 Northridge.
- Oliver, E.C.J., Donat, M.G., Burrows, M.T., Moore, P.J., Smale, D.A., Alexander, L.V.,
 Benthuysen, J.A., Feng, M., Sen Gupta, A., Hobday, A.J., Holbrook, N.J., PerkinsKirkpatrick, S.E., Scannell, H.A., Straub, S.C., Wernberg, T., 2018. Longer and more
 frequent marine heatwaves over the past century. Nature Communications 9.
- Pandolfi, J.M., Jackson, J.B.C., Baron, N., Bradbury, R.H., Guzman, H.M., Hughes, T.P.,
 Kappel, C.V., Micheli, F., Ogden, J.C., Possingham, H.P., Sala, E., 2005. Ecology Are
 US coral reefs on the slippery slope to slime? Science 307, 1725-1726.
- Pawlik, J.R., McMurray, S.E., 2020. The emerging ecological and biogeochemical importance of
 sponges on coral reefs, in: Carlson, C.A., Giovannoni, S.J. (Eds.), Annual Review of
 Marine Science, Vol 12, pp. 315-337.
- Plaisance, L., Caley, M.J., Brainard, R.E., Knowlton, N., 2011. The Diversity of Coral Reefs:
 What Are We Missing? Plos One 6, e25026.
- Poland, D.M. (2010) Specificity versus flexibility in cnidarian algal symbioses [PhD dissertation].
 State University of New York at Buffalo
- Poland, D.M., Coffroth, M.A., 2019. Host growth and survivorship varies with endosymbiotic algal partner in developing cnidarians. Marine Ecology Progress Series 612, 87-100.
- Pollux, B.J.A., Verberk, W., Dorenbosch, M., de la Moriniere, E.C., Nagelkerken, I., van der
 Velde, G., 2007. Habitat selection during settlement of three Caribbean coral reef fishes:
 Indications for directed settlement to seagrass beds and mangroves. Limnology and
 Oceanography 52, 903-907.
- Porter, J.W., 1976. Autotrophy, heterotrophy, and resource partitioning in Caribbean reefbuilding corals. American Naturalist 110, 731-742.
- Prada, C., Hellberg, M.E., 2013. Long prereproductive selection and divergence by depth in a
 Caribbean candelabrum coral. Proceedings of the National Academy of Sciences 110,
 3961-3966.
- Prada, C., Weil, E., Yoshioka, P.M., 2010. Octocoral bleaching during unusual thermal stress.
 Coral Reefs 29, 41-45.
- Privitera-Johnson, K., Lenz, E.A., Edmunds, P.J., 2015. Density-associated recruitment in
 octocoral communities in St. John, US Virgin Islands. Journal of Experimental Marine
 Biology and Ecology 473, 103-109.
- Puyana, M., Narvaez, G., Paz, A., Osorno, O., Duque, C. 2004. Pseudopterosin content
 variability of the purple sea whip Pseudopterogorgia elisabethae at the Islands of San
 Andres and Providencia (SW Caribbean). J Chem Ecol 30:1183–1201
- Reaka-Kudla, M.L., 1997. The global biodiversity of coral reefs: A comparison with rain forests.
 In: Reaka-Kudla, M.L., Wilson, D.E., Wilson, E.O. (Eds.), Bidiversity II: understanding
 and protecting our biological resources, Joseph Henry Press, Washington, D.C. pp. 83108.
- 1291 Reed, D.C., Foster, M.S., 1984. The effects of canopy shading on algal recruitment and growth 1292 in a giant-kelp forest. Ecology 65, 937-948.
- 1293 Reichelt, R.E., Loya, Y., Bradbury, R.H., 1986. Patterns in the use of space by benthic 1294 communities on two coral reefs of the Great Barrier Reef. Coral Reefs 5, 73-79.

1295 Reidenbach, M.A., Koseff, J.R., Monismith, S.G., 2007. Laboratory experiments of fine-scale 1296 mixing and mass transport within a coral canopy. Physics of Fluids 19, 075107. 1297 Ribes, M., Coma, R., Gili, J.M., 1998. Heterotrophic feeding by gorgonian corals with symbiotic 1298 zooxanthella. Limnology and Oceanography 43, 1170-1179. 1299 Ribes, M., Coma, R., Rossi, S., 2003. Natural feeding of the temperate asymbiotic octocoral-1300 gorgonian Leptogorgia sarmentosa (Cnidaria : Octocorallia). Marine Ecology Progress 1301 Series 254, 141-150. 1302 Rodríguez, A.D., 1995. The natural products chemistry of West Indian gorgonian octocorals. 1303 Tetrahedron 51, 4571-4618. 1304 Roff, G., Mumby, P.J., 2012. Global disparity in the resilience of coral reefs. Trends in Ecology 1305 & Evolution 27, 404-413. 1306 Rosenfeld, J.S., 2002. Functional redundancy in ecology and conservation. Oikos 98, 156-162. 1307 Rossi, S., Bramanti, L., Gori, A., Orejas, C., 2017. An overview of the animal forests of the 1308 world, in: Rossi, S. (Ed.), Marine Animal Forests: The Ecology of Benthic Biodiversity 1309 Hotspots. Springer International Publishing AG, Germany. pp. 1-26. 1310 Rossi, S., Ribes, M., Coma, R., Gili, J.M., 2004. Temporal variability in zooplankton prev 1311 capture rate of the passive suspension feeder Leptogorgia sarmentosa (Cnidaria : 1312 Octocorallia), a case study. Marine Biology 144, 89-99. 1313 Rossi, S., Schubert, N., Brown, D., Gonzalez-Posada, A., Soares, M.O., 2020. Trophic ecology 1314 of Caribbean octocorals: autotrophic and heterotrophic seasonal trends. Coral Reefs 39, 1315 433-449. 1316 Rossi, S., Schubert, N., Brown, D., Soares, M.D., Grosso, V., Rangel-Huerta, E., Maldonado, 1317 E., 2018. Linking host morphology and symbiont performance in octocorals. Scientific 1318 Reports 8. 1319 Roushdy, H.M., Hansen, V.K., 1961. Filtration of phytoplankton by the octocoral Alcyonium 1320 digitatum L. Nature 190, 649-650. 1321 Rubenstein, D.I., Koehl, M.A.R., 1977. Mechanisms of filter feeding - Some theoretical 1322 considerations. American Naturalist 111, 981-994. 1323 Ruzicka, R.R., Colella, M.A., Porter, J.W., Morrison, J.M., Kidney, J.A., Brinkhuis, V., Lunz, 1324 K.S., Macaulay, K.A., Bartlett, L.A., Meyers, M.K., Colee, J., 2013. Temporal changes in benthic assemblages on Florida Keys reefs 11 years after the 1997/1998 El Nino. 1325 1326 Marine Ecology Progress Series 489, 125-141. 1327 Sanchez, J.A., Gomez-Corrales, M., Gutierrez-Cala, L., Vergara, D.C., Roa, P., Gonzalez-1328 Zapata, F.L., Gnecco, M., Puerto, N., Neira, L., Sarmiento, A., 2019. Steady decline of 1329 corals and other benthic organisms in the SeaFlower Biosphere Reserve (Southwestern 1330 Caribbean). Frontiers in Marine Science 6. Santangelo, G., Bramanti, L., Iannelli, M., 2007. Population dynamics and conservation biology 1331 1332 of the over-exploited Mediterranean red coral. Journal of Theoretical Biology 244, 416-1333 423. Sasaki, N., Putz, F.E., 2009. Critical need for new definitions of "forest" and "forest degradation" 1334 1335 in global climate change agreements. Conservation Letters 2, 226-232. 1336 Schmitt, R.J., Holbrook, S.J., Davis, S.L., Brooks, A.J., Adam, T.C., 2019. Experimental support 1337 for alternative attractors on coral reefs. Proceedings of the National Academy of 1338 Sciences of the United States of America 116, 4372-4381. Schubert, N., Brown, D., Rossi, S., 2016. Symbiotic versus non-symbiotic octocorals: physiology 1339 1340 and ecological implications. In: Rossi, S., Bramanti, L., Gori, A., Orejas, C. (Eds.), 1341 Marine Animal Forests: The Ecology of Benthic Biodiversity Hotspots. Springer 1342 International Publishing AG, Germany. pp. 887-918. 1343 Sheppard, C., Dixon, D.J., Gourlay, M., Sheppard, A., Payet, R., 2005. Coral mortality increases 1344 wave energy reaching shores protected by reef flats: Examples from the Seychelles. 1345 Estuarine Coastal and Shelf Science 64, 223-234.

- 1346 Smith, G.W., Ives, L.D., Nagelkerken, I.A., Ritchie, K.B., 1996. Caribbean sea-fan mortalities.
 1347 Nature 363, 487.
- Stocking, J.B., Rippe, J.P., Reidenbach, M.A., 2016. Structure and dynamics of turbulent
 boundary layer flow over healthy and algae-covered corals. Coral Reefs 35, 1047-1059.
- 1350 Stoddart, D.R., 1969. Ecology and morphology of recent coral reefs. Biological Reviews of the 1351 Cambridge Philosophical Society 44, 433-498.
- 1352 Szmant, A.M., 1986. Reproductive ecology of Caribbean reef corals. Coral Reefs 5, 43-53.
- Tadaki, Y., Shidei, T., 1959. Studies on the competition of forest trees. II. The thinning
 experiment on small model stand of sugi (*Cryptomeria japonica*) seedlings. Journal of
 the Physical Society of Japan 41, 341-349.
- Tanentzap, A.J., Igea, J., Johnston, M.G., Larcombe, M.J., 2020. Does evolutionary history
 correlate with contemporary extinction risk by influencing range size dynamics?
 American Naturalist 195, 569-576.
- 1359 Tsounis, G., Edmunds, P.J., 2017. Three decades of coral reef community dynamics in St. 1360 John, USVI: a contrast of scleractinians and octocorals. Ecosphere 8.
- Tsounis, G., Edmunds, P.J., Bramanti, L., Gambrel, B., Lasker, H.R., 2018. Variability of size
 structure and species composition in Caribbean octocoral communities under
 contrasting environmental conditions. Marine Biology 165, 1-14.
- Tsounis, G., Rossi, S., Grigg, R., Santangelo, G., Bramanti, L., Gili, J.M., 2010. The exploitation
 and conservation of precious corals, in: Gibson, R.N., Atkinson, R.J.A., Gordon, J.D.M.
 (Eds.), Oceanography and Marine Biology: An Annual Review, Vol 48, pp. 161-211.
- Tsounis, G., Rossi, S., Laudien, J., Bramanti, L., Fernandez, N., Gili, J.M., Arntz, W., 2006. Diet
 and seasonal prey capture rates in the Mediterranean red coral (*Corallium rubrum* L.).
 Marine Biology 149, 313-325.
- 1370Tsounis, G., Steele, M.A., Edmunds, P.J., 2020. Elevated feeding rates of fishes within1371octocoral canopies on Caribbean reefs. Coral Reefs.
- 1372 Umanzor, S., Ladah, L., Zertuche-Gonzalez, J.A., 2018. Intertidal seaweeds modulate a
 1373 contrasting response in understory seaweed and microphytobenthic early recruitment.
 1374 Frontiers in Marine Science 5.
- van de Water, J., Allemand, D., Ferrier-Pages, C., 2018. Host-microbe interactions in octocoral
 holobionts recent advances and perspectives. Microbiome 6.
- van Oppen, M.J.H, Lough, J.M, 2018. Coral Bleaching: Patterns, Processes, Causes and
 Consequences, 2nd ed. Springer, Cham.
- 1379 Vance, R.R., 1973. More on reproductive strategies in marine benthic invertebrates. American
 1380 Naturalist 107, 353-361.
- von der Heydt, A., Dijkstra, H.A., 2006. Effect of ocean gateways on the global ocean circulation
 in the late Oligocene and early Miocene. Paleoceanography 21.
- Wahle, C.M., 1980. Detection, pursuit, and overgrowth of tropical gorgonians by milleporid
 hydrocorals Perseus and Medusa revisited. Science 209, 689-691.
- Walter, R.P., Haynes, J.M., 2006. Fish and coral community structure are related on shallow
 water patch reefs near San Salvador, Bahamas. Bulletin of Marine Science 79, 365-374.
- Wangpraseurt, D., Weber, M., Roy, H., Polerecky, L., de Beer, D., Suharsono, Nugues, M.M.,
 2012. In situ oxygen dynamics in coral-algal interactions. Plos One 7, e31192.
- Ward-Paige, C.A., Risk, M.J., Sherwood, O.A., 2005. Reconstruction of nitrogen sources on coral reefs: delta N-15 and delta C-13 in gorgonians from Florida Reef Tract. Marine Ecology Progress Series 296, 155-163.
- 1392 Weber, J.N., Woodhead, P.M., 1970. Ecological studies of coral predator Acanthaster planci in 1393 the South-Pacific. Marine Biology 6, 12-17.
- Weil, E., Rogers, C.S., 2011. Coral reef diseases in the Atlantic-Caribbean. In: Dubinsky, Z.,
 Stambler, N. (Eds.), Coral Reefs: An Ecosystem in Transition. Springer, Dordrecht, pp.
 465-491.

- Weil, E., Rogers, C.S., Croquer, A., 2016. Octocoral Diseases in a Changing Ocean. In: Rossi
 S., Bramanti L., Gori A., Orejas Saco del Valle C. (Eds.), Marine Animal Forests: The
 Ecology of Benthic Biodiversity Hotspots. Springer International Publishing AG,
 Germany. pp 1-55.
- Weir-Brush, J.R., Garrison, V.H., Smith, G.W., Shinn, E.A., 2004. The relationship between
 gorgonian coral (Cnidaria: Gorgonacea) diseases and African dust storms. Aerobiologia
 20, 119-126.
- Weller, D.E., 1987. A reevaluation of the -3/2 power rule of plant self-thinning. Ecological
 Monographs 57, 23-43.
- Westoby, M., 1981. The place of the self-thinning rule in population-dynamics. AmericanNaturalist 118, 581-587.
- 1408 Westoby, M., 1984. The self-thinning rule. Advances in Ecological Research 14, 167-225.
- White, E.P., Ernest, S.K.M., Kerkhoff, A.J., Enquist, B.J., 2007. Relationships between body
 size and abundance in ecology. Trends in Ecology & Evolution 22, 323-330.
- Wild, C., Hoegh-Guldberg, O., Naumann, M.S., Colombo-Pallotta, M.F., Ateweberhan, M., Fitt,
 W.K., Iglesias-Prieto, R., Palmer, C., Bythell, J.C., Ortiz, J.C., Loya, Y., van Woesik, R.,
 Climate change impedes scleractinian corals as primary reef ecosystem
 engineers. Marine and Freshwater Research 62, 205-215.
- Williams, S.M., Mumby, P.J., Chollett, I., Cortes, J., 2015. Importance of differentiating Orbicella
 reefs from gorgonian plains for ecological assessments of Caribbean reefs. Marine
 Ecology Progress Series 530, 93-101.
- Wolff, N., Grober-Dunsmore, R., Rogers, C.S., Beets, J., 1999. Management implications of fish
 trap effectiveness in adjacent coral reef and gorgonian habitats. Environmental Biology
 of Fishes 55, 81-90.
- Wulff, J., 2016. Sponge Contributions to the Geology and Biology of Reefs: Past, Present, and
 Future. In: Hubbard, D.K., Rogers, C.S., Lipps, J.H., Stanley, G.D. (Eds.), Coral Reefs at
 the Crossroads, Springer, Dordrecht, pp. 103-126
- Yoda, K., Kira, T., Ogawa, H., Hozami, K., 1963. Self thinning in overcrowded pure stands
 under cultivated and natural conditions. Journal of Biology, Osaka City University
 14,107–129.
- 1427Yoshioka, P.M., Yoshioka, B.B., 1987. Variable effects of Hurricane David on the shallow water1428gorgonians of Puerto Rico. Bulletin of Marine Science 40, 132-144.
- Yoshika, P.M., Yoshioka, B.B., 1991. A comparison of the survivorship and growth of shallow water gorgonian species of Puerto-Rico. Marine Ecology Progress Series 69, 253-260.
- Yoshioka, P.M., 1994. Size-specific life-history pattern of a shallow-water gorgonian. Journal of
 Experimental Marine Biology and Ecology 184, 111-122.
- 1433 Yoshioka, P.M., 1996. Variable recruitment and its effects on the population and community 1434 structure of shallow-water gorgonians. Bulletin of Marine Science 59, 433-443.
- 1435Yoshioka, P.M, 1997. Are variations in gorgonian recruitment determined by "pre-recruitment" or1436"post-recruitment" processes? 8th ICRS 2, 1175-1178.

Lasker et al.

1438 **Tables**

1439 Table 1. Annual survival of octocoral colonies

Species	Locations	Size Class (cm)	Survival	Source
Leptogorgia virgulata	Gulf of Mexico	0.5 - 4.0 4.5 - 8.0 8.5 - 12.0	0.780 0.880 0.964	Gotelli 1991
Plexaura kuna	Caribbean - Panama	< 10 10-19.9	0.49 0.82	Lasker 1990
Paramuricea clavata	Mediterranean - Spain, two sites	0.3- 3.0 3.0 -10.0 11 - 20	0.667 - 0.769 0.636 - 0.768 0.770 - 0.962	Linares et al. 2007
<i>Antillogorgia</i> spp.	Caribbean - Puerto Rico	< 6 6 - 10 11- 15	0.768 0.893 0.939	Yoshioka 1991

1440

1442 Table 2. Growth rates of Caribbean gorgonians.

Species	Location(s)	Colony Size	Growth (cm/y)	Reference
Antillogorgia acerosa	Colombia, Puerto Rico		23.05, 2.12, 4.48, 5.17	Cardena and Sanchez, 2010; Yoshioka & Yoshioka, 1991; Borgstein et al., 2020
, intinogorgia accrosa	Puerto Rico (3		3.44, 4.48,	Yoshioka & Yoshioka, 1991;
Antillogorgia americana	sites)		5.08	Borgstein et al., 2020
		<10 cm	3.73	
Antillogorgia elisabethae	The Bahamas	10 - 19.9 cm	4.54	Lasker et al 2003
		20 - 29.9 cm	3.87	
Briareum asbestinum	Panama, Puerto Rico		5.93, 3.01	Brazeau & Lasker 1992, Borgstein et al., 2019
Eunicea calyculata	Puerto Rico		1.98	Borgstein et al., 2020
Eunicea flexuosa	Puerto Rico		2.15, 1.77, 2.98	Yoshioka & Yoshioka, 1991; Borgstein et al., 2020
Eunicea laciniata	Puerto Rico		3.01	Borgstein et al., 2020
Eunicea laxispica	Puerto Rico		2.21, 3.49	Yoshioka & Yoshioka, 1991; Borgstein et al., 2020
Eunicea succinea	Puerto Rico		1.36	Borgstein et al., 2020
Eunicea tourneforti	Puerto Rico		2.06, 2.76	Yoshioka & Yoshioka, 1991; Borgstein et al., 2020
Gorgonia ventalina	Puerto Rico		3.74	Borgstein et al., 2020
Muricea elongata	Puerto Rico		3.71	Borgstein et al., 2020
Muriceopsis flavida	Puerto Rico		1.85, 4.52	Yoshioka & Yoshioka, 1991; Borgstein et al., 2020
P. wagenaari	Puerto Rico		2.57, 2.13	Yoshioka & Yoshioka, 1991
Plexaura homomalla	Puerto Rico		1.99, 3.71	Yoshioka & Yoshioka, 1991; Borgstein et al., 2020
Plexaura kukenthali	Puerto Rico		1.18	Yoshioka & Yoshioka, 1991
		<10	3.9	
Plexaura kuna	Panama	10-19.9	3.49	Lasker 1990
		>20 cm	3.77	
Plexaurella dichotoma	Puerto Rico		0.8	Yoshioka & Yoshioka, 1991
Plexaurella spp.	Puerto Rico		2.63	Borgstein et al., 2020
Pseudoplexaura porosa	Puerto Rico		1.98, 2.22	Yoshioka & Yoshioka, 1992
Pseudoplexaura spp. Growth rates from Borast	Puerto Rico	are taken from	3.58 their Figure 1	Borgstein et al., 2020

1443 Growth rates from Borgstein et al. (2020) were taken from their Figure 1 and are median values.

1444 All other rates are averages. Calculations excluded cases of negative growth.

1445 Unless indicated grwoth rates are for colonies >10 cm height

- 1447 Table 3. Number of octocoral species found in Bermuda compared to the Caribbean and
- 1448 Florida, with respect to reproductive mode. Totals are limited by the number of species for which
- 1449 reproductive mode and sexuality are known.

Reproductive mode	Caribbean	Bermuda
Brooder & External Brooder	11	2
Spawner	12	11

1450

Caribbean Octocoral Forests

Lasker et al.

1452 Legends

Fig. 1. A typical octocoral forest at ~ 8-m depth at Booby Rock, St. John (US Virgin Islands), in
2013. Such forests are dominated by a high density of octocorals, with some reaching >
1 m height. These communities are not "new" per se (cf. Kinzie 1973), but in the last few
decades they have increased in spatial extent. The canopy created by octocoral forests
forms an understory habitat that contributes to the emergent functional properties of the
forest.

Fig. 2. Schematic illustrating the community structure of present-day reefs in the tropical western Atlantic in which scleractinians, macroalgae, and octocorals compete for dominance. Sponges can also occupy substantial portions of benthic space, but time series data for this taxon are sparse, and in St. John, they do not appear to have played a dominant role in occupying space for over 26 years. Environmental conditions and biotic processes over the last few decades have favored rising abundances of arborescent octocorals relative to the other benthic space holders.

Fig. 3. Octocoral density from 1968 to 2019 in the tropical western Atlantic, as compiled from
published and unpublished sources (updated from Lenz et al. [2015]). Red shows data
from St. John, black shows all other data.

Fig. 4. *Cyphoma* sp. found in reef deposits of a Pleistocene Reef, San Salvador, The Bahamas.
The reef has been dated to 120,000 to 132,000 BP (Chen et al. 1991).

1471 Fig. 5. Schematic illustrating hypotheses by which octocorals attain enhanced resilience 1472 following disturbance, and promoting an octocoral-dominated community (A-D in a 1473 chronology). A) A coral reef before a major disturbance with a few large colonies of 1474 scleractinians and octocorals, as well as their recruits. Differences in recruit positioning reflect dissimilar settlement niches, and octocorals are constrained by their inability to 1475 1476 settle on living scleractinians. B) Immediately after a disturbance that has killed many 1477 scleractinians and some octocorals. C) Octocorals and scleractinians recruit. The altered 1478 abundance and distribution of octocorals relative to scleractinians reflects differences in 1479 larval supply, and the increase in substrata matching octocoral settlement niches. D) 1480 With time, mature octocorals dominate the benthos. Canopy effects on recruitment 1481 enhance self-seeding, which differentially benefits octocorals due to their greater 1482 abundance and high reproductive output. Macroalgae, which are not shown, are

Lasker et al.

- 1483 common in B, C, and D and have less effect on octocorals due to the octocorals' escape1484 in size (height).
- Fig. 6. Expanded polyps of *Antillogorgia elisabethae* illustrating how the tentacles and pinnules
 create a complex surface for capturing particles. (Photo, H.R. Lasker).
- Fig. 7. Density of recruits of octocorals (colonies 3–6 cm tall) and scleractinians (recruits on tiles
 at 5-m depth in St. John, mean ± SE) from 1962 to 2019. Over this period, octocoral
 recruitment statistically has not changed.
- 1490 Fig. 8. Box plots displaying a comparison of density of octocoral recruits (colonies 3–6 cm tall)
- and recruits (corals on settlement tiles) and small colonies (≤ 4-cm diameter) of
- 1492 scleractinians. Scleractinian data come from St. John, and refer to the use of settlement
- 1493 tiles at ~ 5-m depth, or surveys of natural reef surfaces (at 5–9-m depth).
- Fig. 8. Abundance (mean ± SE) of octocorals and cover of stony corals on two reefs in St. John,
 US Virgin Islands (after Tsounis & Edmunds 2017). Population sizes shown from 1987 to
 2013 and the plots contrast resilience for octocorals (high resilience, blue) versus stony
 corals (low resilience, red).
- Fig. 10. Long-lived organisms with three-dimensional structures that function as ecosystemengineers. (A) Trees, and (B) arborescent octocorals on the reefs of St. John.
- 1500 Fig. 11. Branching morphology. A: *Muriceopsis sp.* B: *Pinus sp.*
- 1501 Fig. 12. Schematic showing the development of the roughness sublayer (RSL) as a function of1502 the canopy formed by octocorals.

Fig. 13. Relationships between size (height) and density (holdfasts in each quadrat) over time
(2014–2017) for arborescent octocorals (pooled among taxa) at six sites on shallow
reefs in St. John (after Edmunds & Lasker 2019) (mean ± SE). Height and density
changed over time at White Point, and density changed at East Tektite; variation in
height and density was not significant at any other site. These data were used as a test
of self-thinning, with only weak evidence in support of the hypothesis at East Tektite.

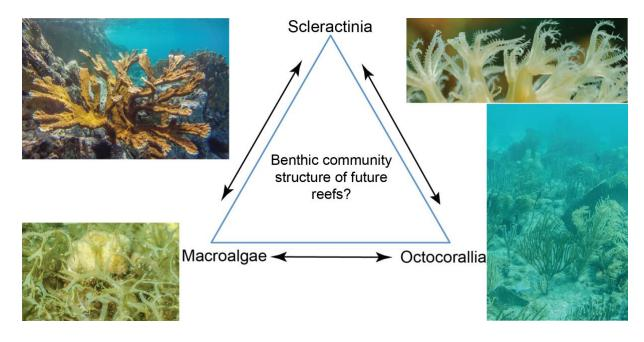
Lasker et al.

- 1509 Fig. 14. Schematic displaying the interaction of an octocoral forest with moving seawater and
- 1510 the capacity to entrain, trap, and retain propagules that can support density dependent1511 recruitment (credit M. Lenz).
- 1512 Fig. 15. Evidence of density associated recruitment (colonies ≤ 4-cm tall) of arborescent
- 1513 octocorals on the shallow reefs of St. John in 2013 (10 sites) and 2014 (8 sites) (after
- 1514 Privitera-Johnson et al. 2015).

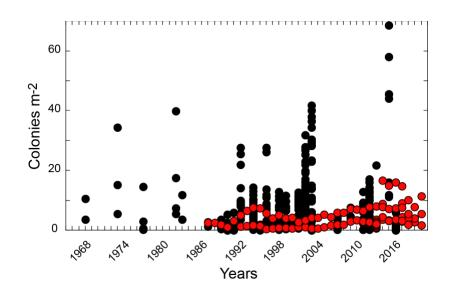




1518



1522



1524

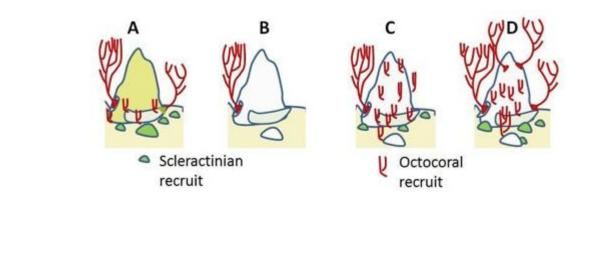
1525



1528

1531

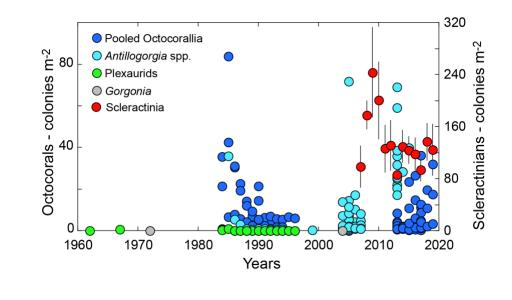
1532





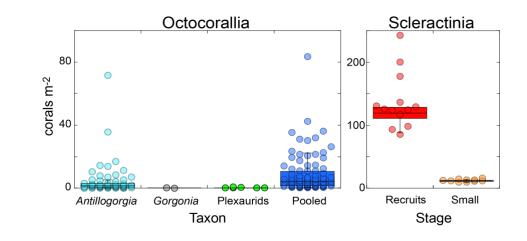
1535

1536

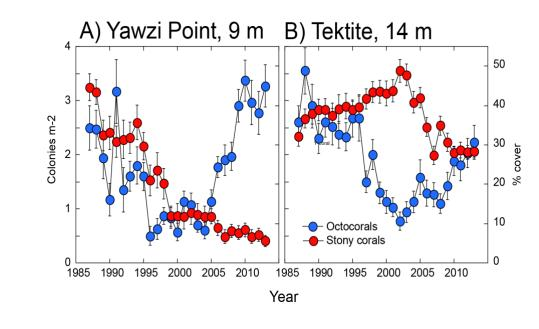


1539

1540








1547

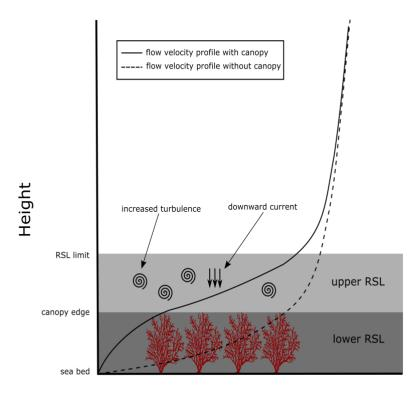


1549

1550

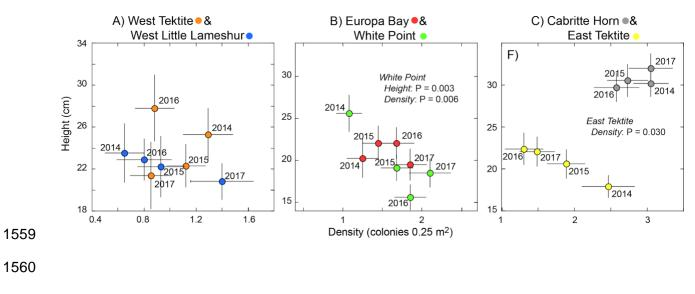


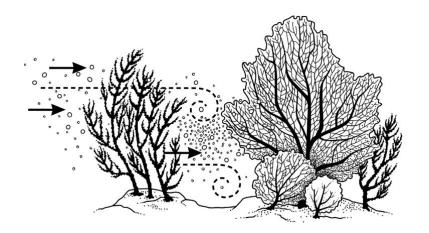
1553



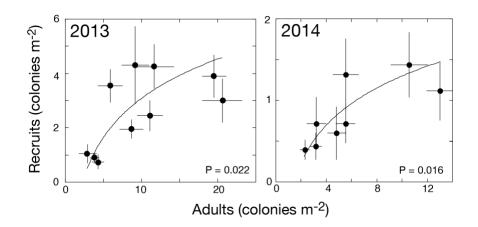
flow velocity

1556





1563



1566