

### A machine learning approach to infant distress calls and maternal behaviour of wild chimpanzees

Guillaume Dezecache, Klaus Zuberbühler, Marina Davila-Ross, Christoph

Dahl

### ► To cite this version:

Guillaume Dezecache, Klaus Zuberbühler, Marina Davila-Ross, Christoph Dahl. A machine learning approach to infant distress calls and maternal behaviour of wild chimpanzees. Animal Cognition, 2021, 24 (443-455), 10.1007/s10071-020-01437-5. hal-02983026

### HAL Id: hal-02983026 https://hal.science/hal-02983026

Submitted on 4 Nov 2020

**HAL** is a multi-disciplinary open access archive for the deposit and dissemination of scientific research documents, whether they are published or not. The documents may come from teaching and research institutions in France or abroad, or from public or private research centers. L'archive ouverte pluridisciplinaire **HAL**, est destinée au dépôt et à la diffusion de documents scientifiques de niveau recherche, publiés ou non, émanant des établissements d'enseignement et de recherche français ou étrangers, des laboratoires publics ou privés. 1 A machine learning approach to infant distress calls and maternal behaviour of wild chimpanzees

- 2 Guillaume Dezecache<sup>a,b,c,d,\*</sup>, Klaus Zuberbühler<sup>a,b,e</sup>, Marina Davila-Ross<sup>c</sup> & Christoph D.
- 3 Dahl<sup>a,f,g,\*</sup>
- <sup>4</sup> <sup>a</sup>Institute of Biology, University of Neuchâtel, Neuchâtel, Switzerland;
- <sup>5</sup> <sup>b</sup>Budongo Conservation Field Station, Masindi, Uganda;
- <sup>6</sup> <sup>c</sup>Department of Psychology, University of Portsmouth, Portsmouth, England, United
- 7 Kingdom;
- <sup>d</sup>Université Clermont Auvergne, CNRS, LAPSCO, Clermont-Ferrand, France;
- 9 <sup>e</sup>School of Psychology and Neuroscience, University of St Andrews, St Andrews, Scotland,
- 10 United Kingdom;
- <sup>11</sup> <sup>f</sup>Graduate Institute of Mind, Brain and Consciousness, Taipei Medical University, Taipei,
- 12 Taiwan;
- <sup>13</sup> <sup>g</sup>Brain and Consciousness Research Center, Taipei Medical University Shuang-Ho Hospital,
- 14 New Taipei City, Taiwan
- 15
- 16 \*Correspondence:
- 17 Guillaume Dezecache <<u>guillaume.dezecache@gmail.com</u>>; +33473406458; LAPSCO-UMR
- 18 -CNRS 6024, 17 Rue Paul Collomp, 63000 Clermont-Ferrand, France
- 19 Christoph D. Dahl <<u>christoph.d.dahl@gmail.com</u>>; <<u>christoph.dahl@tmu.edu.tw</u>>
- 20

#### 21 Acknowledgments

- 22 We thank the Uganda Wildlife Authority (UWA) and the Uganda National Council for
- 23 Science and Technology (UNCST) for permission to conduct the study, and Geoffrey
- 24 Muhanguzi, Caroline Asiimwe, Sam Adue and Monday M'Botella for their support in the
- 25 field. We are grateful to two anonymous Reviewers, the Editor and Bahar Tuncgenc for
- 26 helpful comments on the manuscript.

#### 27 Abstract

Distress calls are an acoustically variable group of vocalizations ubiquitous in mammals and 28 29 other animals. Their presumed function is to recruit help, but there has been much debate on 30 whether the nature of the disturbance can be inferred from the acoustics of distress calls. We 31 used machine learning to analyse episodes of distress calls of wild infant chimpanzees. We 32 extracted exemplars from those distress call episodes and examined them in relation to the 33 external event triggering them and the distance to the mother. In further steps, we tested 34 whether the acoustic variants were associated with particular maternal responses. Our results 35 suggest that, although infant chimpanzee distress calls are highly graded, they can convey 36 information about discrete problems experienced by the infant and about distance to the 37 mother, which in turn may help guide maternal parenting decisions. The extent to which 38 mothers rely on acoustic cues alone (versus integrate other contextual-visual information) to decide upon intervening should be the focus of future research. 39

- 40 **Keywords:** crying, whimpers, *Pan troglodytes*, support vector machine, machine learning
- 41

#### 42 **Declarations**

#### 43 Funding

We are grateful to the Royal Zoological Society of Scotland for providing core funding to the
Budongo Conservation Field Station. This research was supported by funding from the
European Union's Seventh Framework Programme for research, technological development
and demonstration (grant agreement no 283871), a Fyssen Foundation post-doctoral
fellowship awarded to GD, the Swiss National Science Foundation (PZ00P3\_154741) and
Start up-funding of the Taipei Medical University (108-6402-004-112) awarded to CDD.

50

51 Authors' contribution
--------------------------

- 52 GD, KZ and MDR designed the research; GD collected the data; GD analysed the behavioural
- 53 data; CDD implemented the acoustic extraction and the machine learning procedure; all
- 54 Authors contributed to the writing of the manuscript.
- 55
- 56 Conflict of interests
- 57 None.
- 58

59	Code	availability
----	------	--------------

60 Code is available at: https://github.com/ChristophDahl/Chimpanzee-Distress-Calls

#### 61 Introduction

62 Distress calls are the most primitive mammalian vocalizations (MacLean 1985; Newman 2007). They appear early in ontogeny (Illingworth 1955) and are highly preserved in 63 64 phylogeny, with a simple structure (tonal sound with a chevron or descending shape) also 65 present in species beyond the class Mammalia (Lingle et al. 2012). Their function is most likely to recruit help (Soltis 2004; Lingle et al. 2012; Lingle and Riede 2014), but it is 66 uncertain whether caregivers can base their reactions and inferences about the nature of the 67 68 disturbance on the acoustics of the calls alone, or whether they must also rely on contextual 69 cues.

70

71 In humans, at least three types of distress vocalization elicitors have been delineated: after 72 birth, human infants produce cries when hungry (Gilbert and Robb 1996), when separated 73 from their main caregiver (Christensson et al. 1995), and when in pain (Fuller 1991). 74 Research consisting of testing whether caregivers and experienced professionals can 75 differentiate between cries associated with a diversity of demands and respond accordingly 76 has produced inconclusive results (Wasz-Höckert et al. 1964; Müller et al. 1974). Overall, the 77 current view is that, in humans and other mammals, distress calls represent an acoustically 78 graded system, with no clear acoustic boundaries (Zeskind et al. 1985; Porter et al. 1986; 79 Lingle et al. 2012). However, the fact that a signal is graded does not automatically disqualify 80 it from categorical perception (May et al. 1989; Fischer 1998; Green et al. 2020). 81 82 In this study, we used automated acoustical feature extraction and machine learning to

83 evaluate whether infant chimpanzee distress calling could be associated with specific

84 contextual features (notably: the problem infants experience, the distance to their mother, and

the maternal response).

87	In chimpanzees, distress calls (typically: 'whimpers') are mainly produced by infants (Plooij
88	et al. 1984; Goodall 1986; Bard 2000). Distress calls are different in form and function from
89	alarm calls (typically alarm hoos and barks; see Crockford et al. 2012, 2017, 2018; Schel et al.
90	2013). This difference is already potent in infants and juveniles (Dezecache et al. 2019). One
91	useful functional distinction (at least in chimpanzees) is that distress calls attract social
92	partners to one's particular situation, whereas alarm calls are used to warn social partners
93	about a common danger in the environment (Dezecache et al., 2019).
94	
95	Infant chimpanzee distress calls are short tonal and low-pitched sounds, which can be given in
96	series (see Electronic Supplementary Material [ESM] for video and acoustical examples; see
97	ESM Figure 1 for spectrogram), potentially reflecting a difference in arousal and other
98	internal states (Briefer 2012). After previous longitudinal research with free-ranging
99	chimpanzees (Plooij et al. 1984), rough distinctions (based on ear) have been made between
100	(a) whimpers (sequences of relatively pure tones), (b) whimper-hoos (soft and low-pitched
101	sounds rarely produced in sequences), and (c) 'crying' (loud vocalizations marked by rapid
102	fluctuations in frequency, resembling adult screams). Apart from work on idiosyncratic
103	distress calls (with features of the fundamental frequency contributing to individual
104	distinctiveness, see Levréro and Mathevon 2013), no acoustic analyses have been conducted
105	on these vocalisations in chimpanzees. Distress calls thus seem to be a rather broad yet
106	distinct acoustic phenomenon in young chimpanzees.
107	
108	Recent developments in machine learning have proved critical in the study of animal vocal
109	communication (Mielke and Zuberbühler 2013; Fedurek et al. 2016; Turesson et al. 2016;
110	Versteach et al. 2016) and human aming (Baraias Montial and Bayas Carris 2006)

110 Versteegh et al. 2016) and human crying (Barajas-Montiel and Reyes-Garcia 2006;

Saraswathy et al. 2012; Chang and Li 2016), but classification based on machine learning
algorithms has not yet been applied to distress calls of chimpanzees. They can yet help reveal
fine differences in acoustical information that discriminates between a number of
characteristics of calling episodes, such as the characteristics of the context of calling.

116 In order to evaluate the extent to which the distress calls of infant chimpanzees contain 117 information about the situation in which calls occur, the distance between mother and infant, 118 and can be associated with particular maternal responses, we applied automated acoustical 119 information extraction and machine-learning classification methods. We indeed analysed 120 distress call episodes from infants of a cohort of wild chimpanzees (Pan troglodytes 121 schweinfurthii) (N=8) in the Sonso community of Budongo Forest, Uganda. We extracted and 122 analysed acoustical information from a total of 178 distress call episodes. We subjected 123 acoustic exemplars from a recording sequence to an automated feature extraction algorithm 124 before training a supervised learning algorithm for subsequent categorisation. The procedure 125 consisted of training a model to segregate exemplars given in a particular context. This model 126 was then used to categorise new exemplars (Mohri et al. 2018), which enabled us to evaluate 127 whether the acoustics of graded distress call series encode information about the context of 128 emission. Following prior reports in other primates, we also evaluated whether the distress 129 calls encoded information about the distance between the infant and the mother (Bayart et al. 130 1990; Wiener et al. 1990). Finally, we looked at whether maternal responses could, in 131 principle, be predicted from the acoustic exemplars alone (although other cues are also 132 inevitably used by the mother).

133

We predicted that, if distress calls contain information about either the situation and problem triggering infant calling, the distance between mother and infant and can be associated with

136	maternal response, we would observe significant above-baseline level classifications of
137	exemplars unknown to a model previously trained to discriminate exemplars across the
138	various contextual categories.
139	
140	Such a discovery could encourage further research to look for a common acoustical code
141	potentially used by the chimpanzee infants and mothers, a code that could contribute to
142	coordinate their activities, notably when parental protective behaviour is most needed.
143	
144	
145	Methods
146	Ethical note
147	We received permission from the Uganda Wildlife Authority (UWA) and the Uganda
148	National Council for Science and Technology (UNCST) to conduct this study.
149	
150	Subjects
151	Data were collected from infants (N=8) of the well-habituated wild chimpanzees (N $\approx$ 70) of
152	the Sonso community (Reynolds 2005) of Budongo Forest, Uganda, during February-June
153	2014, December 2014, March-June 2015 and April-May 2016 (see Table 1 for details). For
154	further information about the study site, see Eggeling (1947) and Reynolds (2005). We
155	collected data from those specific infants because they could easily be followed in the forest,
156	as they were born from well-habituated mothers, unwary of human observers.
157	
158	Data collection
159	Distress calling episodes were continuously videotaped in all-occurrence sampling (Altmann
160	1974). Despite their acoustic variability, the short, tonal, and sometimes sequential production

161 pattern of distress calls enables trained listeners to clearly identify these calls as distinct from 162 other infant vocalizations such as grunts or barks (see ESM Figure 1 for a spectrogram and 163 ESM for video and audio examples). The entire dataset, part of which was used in this study, 164 was gathered by the first author and is composed of 271 call episodes (i.e., a series of distress 165 calls interspaced by no more than 10s). They were video-recorded using a Panasonic HC 166 X909/V700 video-camera, with the sound captured by a Sennheiser MKE-400 shotgun 167 microphone. To account for any missing information in the videos, all potential causes of 168 infant distress calling, as well as other contextual information, were recorded.

169

Infants' perceived needs were classified according to so-called 'situations' ('Separation',
'Threat' and 'No threat') and more specific 'problems' using a typology established in the
field (see ESM Table 1 for details).

173

In some of the 'Separation' situations, physical distance was initiated by the mother and the
infant was calling in response to the movement of the mother (problem: 'Active separation';
ESM Table 1). In other episodes of the 'Separation' situations, the infant was already away
from the mother and started calling in the absence of specific travelling movements from the
mother (problem: 'Passive separation'; ESM Table 1).

179

Similarly, 'Threat' situations involved different problems. In some cases of 'Threat', infants could be engaged in an activity or action that appeared to trigger physical pain such as due to the mother moving abruptly, or during rough social play (problem: 'Pain'; ESM Table 1). In others, infants found themselves in a threatening environment, such as when there was aggression in the vicinity (problem: 'Danger'; ESM Table 1).

Finally, the situation of 'No threat' could mean conflicts of interests for the infants (problem: 'Conflict'; ESM Table 1), such as when the mother and the infant appeared to disagree on travel decisions or food provisioning (e.g., mother refusing infant's access to the nipple). In other instances of 'No threat', there was no obvious trigger that induced distress calls in the infant, and no specific reason could be identified (problem: 'No reason'; ESM Table 1).

191

192 Physical distance between mother and infant was determined at the onset of the distress call 193 episodes. We coded 'supported' if most of the weight of the infant was then supported by the 194 mother; 'contact' if there was physical contact with mother but without full support (e.g., standing on the ground); 'arms-reach' if the infant was within the arm's reach of the mother, 195 196 and 'beyond' if the infant was beyond the arm's reach of the mother. Classification of the 197 distances in this manner proved to be more meaningful and probably reliable than the 198 estimation of distance using a metric system (such as measurement in meters or inches). We 199 also determined the nature of the mothers' reaction starting from the onset of the calling 200 episode until up to 10 seconds after the offset of the calling episode. We coded for whether 201 the mother gazed towards the infant (based on facial orientation), approached the infant, 202 collected the infant or vocalized. Note that these are not mutually exclusive categories in that 203 mothers may, for instance, approach and call simultaneously.

204

While the coding of 'situations' and 'problems' largely relied on live commentaries by the cameraman, the coding of distance and maternal response was mostly based on video. The coding of distance and maternal response was intra-reliably validated on 19.5% of the entire dataset ( $\kappa$  configuration of responses = 0.93;  $\kappa$  distance = 1;  $\kappa$  gaze = 0.90;  $\kappa$  approach = 0.87;  $\kappa$  collection = 0.96;  $\kappa$  vocalization = 0.92).

210

#### 211 Quantification and statistical analysis

212 First, we pre-processed the raw audio files (wav format, 44100 Hz) by applying a band pass 213 filter (filter order 10) from 100 to 700 Hz. We also filtered out background noise using a 214 Vuvuzela denoising algorithm, implementing noise spectrum extraction, signal-to-noise ratio 215 estimation, attenuation map and inverse short-time Fourier transform computation (Boll 1979; 216 Ephraim and Malah 1984). The dedicated MATLAB functions are freely available at 217 MathWorks FileExchange (Choqueuse 2020). Distress calls could be above 700 Hz but this 218 was the maximal value of the peak fundamental frequency at mid-call of the first distress call 219 of the episodes composing the entire dataset. Despite being very conservative, this pass band 220 was appropriate for the localization of exemplars and to avoid false positives. We subdivided 221 the audio files into 10ms segments, determined the prominence of each exemplar time 222 element's energy and applied a cut-off threshold at the 80th percentile of the energy-223 prominence distribution. We then sorted out those extractions that were shorter than 40ms or 224 longer than 120ms (corresponding to the range of durations extracted manually from distress 225 calls, based on the first call of the distress call episodes of the entire dataset) and subjected the 226 remaining extractions to a human-based validation process, leaving 1330 exemplar on- and 227 offsets. We extracted the full frequency spectrum ranging from 50 to 4000 Hz of a given 228 exemplar on- and offsets.

229

We conducted a four-stage analysis, consisting of 'feature extraction', 'feature selection',
'classification' and 'feature evaluation':

#### 233 *Feature extraction*

234 Feature extraction is the extraction of a subset of relevant features from each exemplar to 235 minimize data size, redundancy in information and computational efforts. It also increases the 236 generalization ability of a classifier (i.e., its ability to distinguish between classes, such as the 237 situation in which the exemplars were found) (Tajiri et al. 2010). We extracted mel frequency 238 cepstral coefficients (MFCCs), representing the envelope of the short-time power spectrum 239 (that is, the distribution of power into the different frequency components) as determined by 240 the shape of the vocal tract (Logan 2000; Mielke and Zuberbühler 2013; Fedurek et al. 2016). 241 The basic idea behind the extraction of MFCCs is to obtain a comprehensive representation of 242 the frequencies that compose an audio excerpt, while emphasising certain frequency bands. 243 Larger filters are used to extract acoustic features in higher frequencies. Then, the Mel-scale-244 related function enlarges filters as frequencies get higher. Additionally, the cepstral 245 representation enables extracting precise information that is less dependent from the 246 characteristics of the vocalizer.

247

We subdivided acoustic exemplars into windows of 25ms segments, with 10ms steps between two successive segments, to account for signal changes in time. We warped 26 spectral bands and returned 13 cepstra, resulting in feature dimensions of 13 values each. We then calculated the mean and co-variances of each cepstrum over the collection of feature segments, resulting in a 13-value vector and a 13 x 13-value matrix, concatenated to 104-unit vectors. We also applied feature scaling to values between 0 and 1.

254

255 Feature selection

Prior to classification, we conducted a feature selection procedure by reducing the number offeatures to a set of reliable features to explain the maximum variance in a given data set. We

258 applied a *t*-test on each feature dimension by comparing values of the feature dimensions that 259 were sorted by predefined class labels (e.g., situation 'Threat' vs. situation 'No threat'). For 260 each comparison, we used randomly determined 75% of the samples and re-ran the procedure 261 five times. MATLAB's MathWorks webpage provides a tutorial on feature selection and all 262 associated functions. Such feature selection procedure is called a filter approach, where 263 general characteristics are evaluated for the selection without subjecting the dimensions to a 264 classifier. The feature variance and feature relevance (i.e., additional improvement for each 265 added feature) determine the importance of features. Since this is done in the pre-processing 266 steps prior to classification, it is a procedure that is uncorrelated to the classification 267 algorithm. In our case, we chose the feature dimensions that resulted in the highest *t*-values.

268

#### 269 Classification

270 We implemented support vector machines (SVMs) using the LIBSVM toolbox (Chang and 271 Lin 2011). Classification consisted of training and testing phases: first, 80% of the exemplars 272 were selected to constitute a training dataset. Those exemplars were given attributes that 273 indicated their 'class' (i.e., exemplars are marked with an attribute that tells whether the 274 exemplar was taken, for example, from situation 'Threat' = 1 or situation 'No threat' = 0) and 275 the model was trained to separate optimally between classes. Next, the trained model was 276 tested on the remaining 20% of the exemplars (i.e., the test dataset) for which the attribute 277 was unknown to the model. The performance of the model (i.e., its capacity to assign the 278 correct class or attribute to this exemplar of the test dataset) was then evaluated and compared 279 to a baseline level (the proportion of exemplars pertaining to a particular class in the whole set 280 of exemplars). Training and testing were always done on two classes.

281

282 We used a radial basis function (RBF) kernel and 5-fold cross-validated the parameters C and 283 Gamma with separate smaller data sets (for details see Fedurek et al. 2016). We used the top 284 40 feature dimensions for classification (see 'feature selection' above), omitting all others. 285 We obtained performance scores from the models that were trained and tested on the same 286 labels (basic classification procedure) and from cross-comparisons of conditions, such as 287 training on situation 'Threat' and testing on one type of maternal response. Previous work has 288 shown that this method provides useful insights into the nature of information coding 289 (Caldara and Abdi 2006; Fedurek et al. 2016; Dahl et al. 2018).

290

291 We compared the scores of correct classifications (i.e., the proportion of exemplars being 292 assigned their true attribute [or 'class']) to a baseline level (i.e., the actual proportion of 293 exemplars that correspond to a given attribute or class in the set of exemplars) using one-294 tailed two-sample *t*-tests. Because tests multiple tests are being carried out using the same 295 dataset, two methods (Holm and Benjamini-Hochberg) were used to correct for multiple 296 comparisons (Holm 1979; Benjamini and Hochberg 1995). To ensure that no single individual 297 unduly influenced the outcome of the classification, a leave-one-out method was used, in 298 which the general classification procedure was re-run eight times by omitting exemplars 299 attributed to one infant in each run. We tested for a significant interaction between leave-one-300 out runs and the individual comparisons using a two-way ANOVA test.

301

302 *Feature evaluation* 

In order to evaluate the features with highest contribution to the classification of certain
attributes, we determined the extent to which comparisons shared similar feature dimensions
for situations ('No threat' vs. 'Threat'; 'No threat' vs. 'Separation'; 'Threat' vs. 'Separation').

306 We additionally determined the top 10 feature dimensions of each comparison, as outlined

307 above, and correlated the feature numbers of those feature dimensions in a pairwise fashion 308 using Spearman's rank correlation tests. Feature numbers refer to the topological organization 309 of the mel-frequency space, such that close feature numbers are indicative of similar 310 underlying structures accounting for both comparisons. To determine the feature dimensions 311 that are critical for the classification of exemplars, we assessed whether feature dimensions 312 have been repeatedly used by the classifier overall in the classification. We therefore 313 considered the 15 types of comparisons regarding infants' problems (e.g., 'Conflict' vs 'No 314 reason'). As for the distance between the infant and the mother, we considered the six types of 315 comparisons (e.g., 'Supported' vs. 'Contact'). Regarding maternal response, we considered 316 four yes-no comparisons, namely for 'Gaze', 'Approach', 'Collection' and 'Vocalization'. We then examined the empirical distribution of the 40 feature dimensions used in the feature 317 318 selection algorithms to determine the top ten contributors. Note that the choice of 10 features 319 was arbitrary. As a baseline, a random distribution of "best features" for each comparison was 320 determined by randomly selecting 10 out of 104 features. The frequency distribution across 321 all comparisons was determined and 95% confidence intervals were calculated by running the 322 procedure 1,000 times. We then reconstructed the underlying frequency bands of significant 323 feature dimensions, resulting in feature maps. In a further step, we calculated differences in 324 feature importance by pairwise contrasting feature maps. We contrasted two feature maps by 325 subtracting corresponding frequency values, reflecting the occurrence of one particular mean 326 cepstrum or co-variance of two cepstra, if at least one of the corresponding two values from 327 the two feature maps was significant.

328

#### 329 Results

#### 330 Classification of exemplars across situations

- 331 Infants produced distress calls when separated from their mother (situation: 'Separation'),
- 332 when seemingly exposed to threat such as aggression or the experience of pain (situation:
- 333 'Threat') or for contexts we deemed non-threatening (situation: 'No threat'). Classification
- accuracy for all 3 situations was high and significantly higher than baseline (see Figure 1A
- and ESM Table 2).
- 336

The results of the leave-one-out procedure was not consistent with the effects observed due to single subjects, as indicated by an insignificant interaction between situations and the leaveone out runs (F(14,720) = 1.36, MS = 17.16, p = 0.17). This suggests our results are not

- 340 unduly influenced by single individuals.
- 341

#### 342 Classification of exemplars across problems

The classification accuracy for all problems (but 'Active separation' and 'No reason') was
significantly higher than baseline (see Figure 1B and ESM Table 3). As shown in ESM Figure
4A, age did not appear to be driving the observed pattern, as the majority of exemplars were
found around the same ages.

- 347
- 348 Feature analysis (meant to evaluate the features with highest contributions to the
- 349 classification) revealed similar rankings for contrasts of 'Threat' vs. 'No threat' and 'Threat'
- 350 vs. 'Separation'. The correlation of feature numbers at a given rank in both contrasts yielded a
- 351 positive correlation ( $r_s = .93$ , n = 10, p < .001, Figure 1C). This was not the case for pairs of
- 352 contrasts involving either 'Separation' ( $r_s = .47$ , n = 10, p = .18) or 'No threat' ( $r_s = .61$ , n =

353 10, p = .07; Figure 1C). This indicates that the classification between pairs of situations 354 involving 'Threat' relied on similar feature dimensions.

355

When examining feature dimensions most strongly accounting for the classification of exemplars according to the specific problems the infants were exposed to, we found key contributions from the first, third and fourth mean cepstra, accompanied by covariances of cepstra corresponding with frequency bands around 342.59 to 1074.07 Hz and 50 to 781.48 Hz.

361

#### 362 Classification of exemplars across distances between the infant and the mother

Our model classified distances at levels higher than baseline (see Figure 2A and ESM Table 4). The leave-one-out procedure revealed no interaction between distances and leave-one-out runs (F(5,288) = 0.92, MS = 17.44, p = 0.47).

366

367 We contrasted distance classes by assigning categorical units of distance (1 = most proximal 368 ['Supported'] and 4 = most distal ['Beyond']) and by computing the relative distance between 369 classes. Classification accuracy significantly increased as relative distance increased (F(2,59)) 370 = 35.12, MS = 16.21, p < .001; Figure 2B). This suggests that variation in classification 371 performance reflects coding of distance in the exemplars. The acoustics of calls produced 372 when the relative distance between the mother and the infant was more similar at episode 373 onset were harder to discriminate than those produced when the mother and the infant were 374 relatively more distant to each other.

375

376 Examination of feature dimensions that most contribute to the classification of distances377 revealed that features that are of significance for two or more comparisons were significantly

378 different from the baseline. Indeed, the empirical number count 2 significantly surpassed a

379 random distribution of number counts, relative to the total number of comparison (here 6)

380 (Figure 2C). The third and fifth mean cepstra, accompanied by covariances of cepstra

381 corresponding with frequency bands in the lower to mid-range of the Hz-spectrum,

382 contributed most to classification (Figure 2D).

383

#### 384 Classification of exemplars and maternal response

Our model discriminated the probability of the mother to gaze towards, approach, collect the infant and vocalize contingently to the infant's distress calls accurately and above baseline values (see Figure 3A; ESM Table 5). The leave-one-out procedure revealed no significant interaction between individual runs (N = 8) and maternal response (F(3,192) = 0.67, MS = 1.87, p = 0.570).

390

To evaluate the features most contributing to determining whether the mother did or did not gaze, approach, collected the infant or vocalized contingently to the infant's calling, we plotted the mean expression of each feature dimension for both the presence ('Yes') and the absence ('No') of a given maternal response. Selected features were often located at the outer edge of the distribution (ESM Figure 2B-E), suggesting that they account for one class significantly stronger than for the other class.

397

398 The contrasts that yielded high performance scores showed more distinct feature separation 399 (e.g., 'Gaze' plot - ESM Figure 2B) than the contrasts that yielded lower classification (e.g., 400 'Collection' plot - ESM Figure 2D). We also examined which feature dimensions accounted 401 for the classification of exemplars the most according to maternal response. This analysis 402 revealed that features that are of significance for two or more comparisons were significantly

different from the baseline. The empirical number count 2 significantly surpassed a random
distribution of number counts, relative to the total number of comparisons (here 4; Figure 3B).
Notably, the first, third, fourth and the 12th mean cepstra, accompanied by accompanied by
covariances of cepstra corresponding with frequency bands around 342.59 to 1074.07 Hz and
50 to 781.48 Hz, contributed significantly to the classification (Figure 3C). The feature
distribution of maternal response classification resembles the feature distribution of problems
faced by the infants (Figure 1E).

410

#### 411 Mother-infant interactions

To further understand how information-coding of the situation in the exemplars is associated with a particular configuration of maternal response, we trained a model on discriminating situations and infants' problems, and tested its performance in classifying the presence of the various types of maternal response.

416

417 Our model's discrimination accuracy was significantly higher than baseline levels for 418 contrasts of the 'Threat' and 'No threat' situations across all maternal response types ( $M_{emp} =$ 419 69.38,  $SD_{emp} = 9.39$ ;  $M_{base} = 54.65$ ,  $SD_{base} = 2.87$ ; t(78) = 9.48, p < 0.001), as well as of the 420 'Threat' and 'Separation' situations ( $M_{emp} = 72.31$ ,  $SD_{emp} = 8.87$ ;  $M_{base} = 55.33$ ,  $SD_{base} =$ 421 2.67; t(78) = 11.57, p < 0.001; Figure 4A). However, contrasts of the other two other 422 situations ('No threat' and 'Separation') were not successfully discriminated based on 423 maternal response ( $M_{emp} = 55.33$ ,  $SD_{emp} = 4.33$ ;  $M_{base} = 54.90$ ,  $SD_{base} = 2.87$ ; t(78) = 0.52, p = 0.52, 424 0.300).

426 Testing the model with problems, we found all comparisons to be significant (p < .05; ESM 427 Table 6) except for the contrasts of the 'No reason' vs. 'Active separation' problems, and of

the 'Conflict' vs. 'No reason' problems (Figure 4B). Gazing was a relatively reliable action of
the mother, particularly during problems associated with Situation 'Threat'. On the other
hand, 'Collection' and 'Vocalization' were found to be more modest in discriminating
between problems.

432

433 To address the extent to which structural differences of exemplars reflect structural 434 differences encoding distance and predicting maternal response, we conducted pairwise 435 contrasts of the feature maps for situation, distance and maternal response. We found that, 436 when comparing situation and distance, certain features were selective for situation that 437 related strongly to the first frequency band ranging from 50 to 342.59 Hz and co-varied with 438 frequency bands ranging from 488.89 to 927.78 Hz. In addition, the frequency band centring 439 at 1366.70 Hz co-varied with the second frequency band ranging from 196.30 to 488.89 Hz 440 and the fifth ranging from 635.19 to 927.78 Hz (Figure 4C). On the other hand, distance was 441 selectively coded in the second frequency band ranging from 196.30 to 488.89 Hz, co-varying 442 with multiple feature dimensions (Figure 4C). When comparing situation and maternal 443 response (Figure 4D), we found similar components involved, however, to a marginal degree, 444 indicating that there are similar main features accounting for most of the classification of 445 exemplars for both situation and maternal response. Comparison between distance and 446 maternal response revealed similar results to the comparison between situation and distance 447 (Figure 4E).

448

#### 449 **Discussion**

450 Distress calls have been described as acoustically continuous or graded in various mammals,

451 but studies (notably in humans) have raised the possibility that these calls may convey

452 discrete information (Müller et al. 1974; Wiesenfeld et al. 1981; Brennan and Kirkland 1982;

453 Fuller 1991; Soltis 2004). Here, we used a supervised machine learning approach to

454 investigate distress calls of wild infant chimpanzees and evaluate whether they carry

455 information about the nature of the external events experienced by the caller and whether they

456 can be associated with particular maternal responses, which the calls may elicit.

457

458 We extracted exemplars from distress call episodes and used machine learning classification 459 techniques. We found that a model trained on discriminating exemplars between a threatening 460 situation ('Threat') from others was better at predicting the mother's response, suggesting that 461 distress calls during threatening situations rely on specific acoustic features. This is further 462 exemplified by the fact that discriminations between exemplars found in situations 'Threat' 463 vs. 'Separation' on the one hand, and 'Threat vs. No threat' on the other hand, relied on 464 common features. Our results suggest that the acoustic information present in distress call 465 episodes contain information about the type of external events triggering calling as well as the 466 nature of the problem. In fact, distress calls encode certain information, at the situation level 467 (threat versus no threat), at the problem level, and are associated with maternal responses. 468 These results do not appear to be driven by the inclusion of particular individuals in the 469 dataset (as indicated by insignificant leave-one-out procedures) or by the prominence of 470 particular age classes for specific problems.

471

Interestingly, the discrimination of problems that belonged to the same situation (e.g.,
problems 'Pain' and 'Danger', both of which occurred in the situation 'Threat') lead to less
accurate classification, despite being significantly different from the baseline. The classifier's
discrimination of the problems was most accurate when contrasting the problems that
occurred in the 'Threat' situation to problems that occurred in the 'No threat' situation.
Similarly, contrasts, in which one of the problems occurred in the 'Threat' situation and the

other in the 'Separation' situation yielded high classification scores. Classification of
contrasts involving problems in the 'Separation' vs. 'No threat' situations appeared to be
lower than that comparing problems in the 'Threat' vs. other situations. This suggests that
threatening contexts are associated with particularly salient acoustical features.

482

We also found that the distance between infants and their mothers at the onset of distress call
episodes is associated with the particular structure of the exemplars, with exemplars being
acoustically most distinctive as the distance between the infants and mothers increases.
Another relevant finding was that whether the mothers would gaze at, approach, collect or
vocalize at their infant during the call episode could be predicted by the acoustic
characteristics of the exemplars. Further, we found that feature maps supporting the
classifications of situations and maternal responses were relatively similar.

490

491 Our results suggest that, in principle, chimpanzee mothers could rely on the acoustic 492 information contained in distress calls to make intervention decisions. Such decisions may be 493 based on acoustic cues that are linked to the affective state of the infant and that reflect the 494 intensity and severity of the problem (Weary et al. 1996; Briefer 2012). The ability to process 495 these acoustic cues and react accordingly can enhance the fitness of both the infants vocally 496 conveying their specific needs and the fitness of their close relatives, namely their mothers. 497 This potentially fitness enhancing ability can be particularly important in a species in which 498 infanticide by both males and females is commonly reported (Arcadi and Wrangham 1999; 499 Watts and Mitani 2000; Townsend et al. 2007; Lowe et al. 2019, 2020).

500

However, it is not clear that mothers solely rely on acoustical cues. A number of other cues
(infants' facial features, movements and gestures; reaction of other conspecifics; knowledge

503 of past problems experienced by the infant) must also be playing a role in shaping mothers' 504 reactions. Our findings only suggest that distress calls encode sufficient information to shape 505 maternal reaction decisions, not that mothers only take acoustic cues into account. Moreover, 506 we cannot firmly establish that infant distress calls are the causes of the maternal responses 507 examined here. It is possible that the mothers were to display the kind of protective response 508 they showed regardless of whether the infant called or not (because they were to do it 509 anyway, or simply because they perceived the problems infants were then facing through 510 other means). The current study does not allow us to disentangle whether, when the mothers 511 responded to their infants' calling, they did it in response to the calls alone or they relied on 512 numerous other cues. A potential way of examining this is by recording distress calls in 513 situations where infants are clearly out of sight of the mothers, a scenario unlikely to happen 514 with young chimpanzee infants, given their relative dependency to their mothers (Plooij et al. 515 1984).

516

517 One strength of the current study is its use of robust machine learning approaches to examine 518 highly complex acoustic phenomena, which would otherwise be intractable. Besides the 519 technical achievement the development of machine learning has undeniably brought in a 520 number of fields of research (Riecken 2000; Sebe et al. 2005; Olsson 2009; Deng and Li 521 2013; Kelleher et al. 2015; Libbrecht and Noble 2015; Nithya and Ilango 2017), its value in 522 the study of animal cognition is becoming clearer (Gerencsér et al. 2013; Wiltschko et al. 523 2015; Dahl et al. 2018). In a recent study, Fedurek and colleagues (Fedurek et al. 2016) were 524 able to show that different phases of the complex pant-hoot calls of male chimpanzees carry 525 information about particular features of the caller, notably its age and identity, revealing 526 unprecedented details about how information can be acoustically represented.

527

A potential weakness of machine learning approaches is their technical difficulty. This is particularly true when used in combination with other technical approaches (such as the extraction of MFCCs) that are less directly amenable to biological interpretations than conventional acoustic metrics such as the description of certain frequency parameters, or the measurement of the fundamental frequency (Briefer 2012). In this study, we also used an automated routine for the extraction of exemplars representing the distress call episodes, which further complexified the approach.

535

Our results suggest that the distress calls of infant chimpanzees may be acoustically rich 536 537 enough to convey information about the external events triggering the calls, and as such, may 538 help caregivers to make important intervention decisions. Undoubtedly, infant distress calls 539 are interpreted by the recipients in combination with other signals such as gestures, postures 540 and other conspecifics' reactions that often accompany them (Hobaiter and Byrne 2011, 2014; 541 Fröhlich et al. 2016, 2019; Fröhlich and Hobaiter 2018). Mothers also probably make 542 inferences about the needs of the infants from past knowledge of problems experienced by the 543 infant. How the recipients consider and integrate across these different sources of information 544 needs to be addressed by future research. 545 546 References

- 547 Altmann J (1974) Observational study of behavior: sampling methods. Behaviour 49:227–266
- Arcadi AC, Wrangham RW (1999) Infanticide in chimpanzees: review of cases and a new
  within-group observation from the Kanyawara study group in Kibale National Park.
  Primates 40:337–351
- Barajas-Montiel SE, Reyes-Garcia CA (2006) Fuzzy support vector machines for automatic
   infant cry recognition. In: Intelligent Computing in Signal Processing and Pattern
   Recognition. Springer, pp 876–881
- Bard KA (2000) Crying in infant primates: Insights into the development of crying in
   chimpanzees. In: Crying as a Sign, a Symptom, and a Signal: Clinical, Emotional and

556 557	Developmental Aspects of Infant and Toddler Crying. Mac Keith Press, London, p 157
558 559 560	Bayart F, Hayashi KT, Faull KF, et al (1990) Influence of maternal proximity on behavioral and physiological responses to separation in infant rhesus monkeys (Macaca mulatta). Behavioral neuroscience 104:98
561 562 563	Benjamini Y, Hochberg Y (1995) Controlling the false discovery rate: a practical and powerful approach to multiple testing. Journal of the Royal statistical society: series B (Methodological) 57:289–300
564 565	Boll S (1979) Suppression of acoustic noise in speech using spectral subtraction. IEEE Transactions on acoustics, speech, and signal processing 27:113–120
566 567	Brennan M, Kirkland J (1982) Classification of infant cries using descriptive scales. Infant Behavior and Development 5:341–346
568 569 570	Briefer EF (2012) Vocal expression of emotions in mammals: mechanisms of production and evidence. Journal of Zoology 1–20. https://doi.org/10.1111/j.1469-7998.2012.00920.x@10.1111/(ISSN)1469-7998.SoundProduction
571 572	Caldara R, Abdi H (2006) Simulating the 'other-race' effect with autoassociative neural networks: further evidence in favor of the face-space model. Perception 35:659–670
573 574	Chang C-C, Lin C-J (2011) LIBSVM: A library for support vector machines. ACM transactions on intelligent systems and technology (TIST) 2:1–27
575 576 577	Chang C-Y, Li J-J (2016) Application of deep learning for recognizing infant cries. In: 2016 IEEE International Conference on Consumer Electronics-Taiwan (ICCE-TW). IEEE, pp 1–2
578 579 580 581	Choqueuse V (2020) Vuvuzela sound denoising algorithm. Version 1.2.0.0URL https://fr.mathworks.com/matlabcentral/fileexchange/27912-vuvuzela-sound- denoising-algorithm?focused=b421486c-db15-d58a-6f4d- 5026e5f66319&tab=function
582 583	Christensson K, Cabrera T, Christensson E, et al (1995) Separation distress call in the human neonate in the absence of maternal body contact. Acta paediatrica 84:468–473
584 585	Crockford C, Gruber T, Zuberbühler K (2018) Chimpanzee quiet hoo variants differ according to context. Royal Society open science 5:172066
586 587 588	Crockford C, Wittig RM, Mundry R, Zuberbühler K (2012) Wild chimpanzees inform ignorant group members of danger. Current Biology 22:142–146. https://doi.org/10.1016/j.cub.2011.11.053
589 590 591	Crockford C, Wittig RM, Zuberbühler K (2017) Vocalizing in chimpanzees is influenced by social-cognitive processes. Sci Adv 3:e1701742. https://doi.org/10.1126/sciadv.1701742
592 593	Dahl CD, Wyss C, Zuberbühler K, Bachmann I (2018) Social information in equine movement gestalts. Animal cognition 21:583–594

- 594 Deng L, Li X (2013) Machine learning paradigms for speech recognition: An overview. IEEE
   595 Transactions on Audio, Speech, and Language Processing 21:1060–1089
- 596 Dezecache G, Crockford C, Zuberbühler K (2019) The development of communication in
   597 alarm contexts in wild chimpanzees. Behav Ecol Sociobiol 73:104.
   598 https://doi.org/10.1007/s00265-019-2716-6
- Eggeling WJ (1947) Observations on the ecology of the Budongo rain forest, Uganda. The
   Journal of Ecology 20–87
- Ephraim Y, Malah D (1984) Speech enhancement using a minimum-mean square error short time spectral amplitude estimator. IEEE Transactions on acoustics, speech, and signal
   processing 32:1109–1121
- Fedurek P, Zuberbühler K, Dahl CD (2016) Sequential information in a great ape utterance.
   Scientific reports 6:38226
- Fischer J (1998) Barbary macaques categorize shrill barks into two call types. Animal
   behaviour 55:799–807
- Fröhlich M, Hobaiter C (2018) The development of gestural communication in great apes.
   Behavioral Ecology and Sociobiology 72:194
- Fröhlich M, Wittig RM, Pika S (2016) Should I stay or should I go? Initiation of joint travel
  in mother–infant dyads of two chimpanzee communities in the wild. Animal
  Cognition 19:483–500
- Fröhlich M, Wittig RM, Pika S (2019) The ontogeny of intentional communication in
   chimpanzees in the wild. Developmental science 22:e12716
- Fuller BF (1991) Acoustic discrimination of three types of infant cries. Nursing Research
   40:156–160
- 617 Gerencsér L, Vásárhelyi G, Nagy M, et al (2013) Identification of behaviour in freely moving
   618 dogs (Canis familiaris) using inertial sensors. PloS one 8:e77814
- Gilbert HR, Robb MP (1996) Vocal fundamental frequency characteristics of infant hunger
   cries: birth to 12 months. International journal of pediatric otorhinolaryngology
   34:237–243
- 622 Goodall J (1986) The chimpanzees of Gombe: Patterns of behavior. Harvard University Press
- 623 Green PA, Brandley NC, Nowicki S (2020) Categorical perception in animal communication
   624 and decision-making. Behav Ecol. https://doi.org/10.1093/beheco/araa004
- Hobaiter C, Byrne RW (2011) The gestural repertoire of the wild chimpanzee. Animal
   cognition 14:745–767
- Hobaiter C, Byrne RW (2014) The meanings of chimpanzee gestures. Current Biology
   24:1596–1600

- Holm S (1979) A simple sequentially rejective multiple test procedure. Scandinavian journal
   of statistics 65–70
- 631 Illingworth RS (1955) Crying in Infants and Children. Br Med J 1:75–78
- Kelleher JD, Mac Namee B, D'arcy A (2015) Fundamentals of machine learning for
   predictive data analytics: algorithms, worked examples, and case studies. MIT press
- 634 Levréro F, Mathevon N (2013) Vocal signature in wild infant chimpanzees. American Journal
   635 of Primatology 75:324–332
- Libbrecht MW, Noble WS (2015) Machine learning applications in genetics and genomics.
   Nature Reviews Genetics 16:321–332
- Lingle S, Riede T (2014) Deer mothers are sensitive to infant distress vocalizations of diverse
   mammalian species. The American Naturalist 184:510–522
- Lingle S, Wyman MT, Kotrba R, et al (2012) What makes a cry a cry? A review of infant
   distress vocalizations. Current Zoology 58:698–726
- 642 Logan B (2000) Mel frequency cepstral coefficients for music modeling. In: Ismir. pp 1–11
- Lowe AE, Hobaiter C, Asiimwe C, et al (2020) Intra-community infanticide in wild, eastern
   chimpanzees: a 24-year review. Primates 61:69–82
- Lowe AE, Hobaiter C, Newton-Fisher NE (2019) Countering infanticide: chimpanzee
   mothers are sensitive to the relative risks posed by males on differing rank trajectories.
   American journal of physical anthropology 168:3–9
- MacLean PD (1985) Brain evolution relating to family, play, and the separation call. Archives
   of general psychiatry 42:405–417
- May B, Moody DB, Stebbins WC (1989) Categorical perception of conspecific
  communication sounds by Japanese macaques, Macaca fuscata. The Journal of the
  Acoustical Society of America 85:837–847. https://doi.org/10.1121/1.397555
- Mielke A, Zuberbühler K (2013) A method for automated individual, species and call type
   recognition in free-ranging animals. Animal Behaviour 86:475–482
- 655 Mohri M, Rostamizadeh A, Talwalkar A (2018) Foundations of machine learning. MIT press
- Müller E, Hollien H, Murry T (1974) Perceptual responses to infant crying: Identification of
   cry types. Journal of Child Language 1:89–95
- Newman JD (2007) Neural circuits underlying crying and cry responding in mammals.
   Behavioural brain research 182:155–165
- Nithya B, Ilango V (2017) Predictive analytics in health care using machine learning tools
   and techniques. In: 2017 International Conference on Intelligent Computing and
   Control Systems (ICICCS). IEEE, pp 492–499

- 663 Olsson F (2009) A literature survey of active machine learning in the context of natural
   664 language processing
- Plooij FX, Bygott D, Sackett GP (1984) The behavioral development of free-living
   chimpanzee babies and infants. Ablex Norwood, NJ
- Porter FL, Miller RH, Marshall RE (1986) Neonatal pain cries: effect of circumcision on
   acoustic features and perceived urgency. Child development 790–802
- Reynolds V (2005) The chimpanzees of the Budongo forest: Ecology, behaviour and conservation. OUP Oxford
- Riecken D (2000) Introduction: personalized views of personalization. Communications of
   the ACM 43:26–28
- Saraswathy J, Hariharan M, Yaacob S, Khairunizam W (2012) Automatic classification of
   infant cry: A review. In: 2012 International Conference on Biomedical Engineering
   (ICoBE). pp 543–548
- Schel AM, Townsend SW, Machanda Z, et al (2013) Chimpanzee alarm call production meets
  key criteria for intentionality. PloS one 8:e76674.
  https://doi.org/10.1371/journal.pone.0076674
- 679 Sebe N, Cohen I, Garg A, Huang TS (2005) Machine learning in computer vision. Springer
   680 Science & Business Media
- Soltis J (2004) The signal functions of early infant crying. Behavioral and brain sciences
   27:443–458

Tajiri Y, Yabuwaki R, Kitamura T, Abe S (2010) Feature extraction using support vector
 machines. In: International Conference on Neural Information Processing. Springer,
 pp 108–115

- Townsend SW, Slocombe KE, Thompson ME, Zuberbühler K (2007) Female-led infanticide
   in wild chimpanzees. Current Biology 17:R355–R356
- Turesson HK, Ribeiro S, Pereira DR, et al (2016) Machine learning algorithms for automatic
   classification of marmoset vocalizations. PloS one 11:e0163041
- Versteegh M, Kuhn J, Synnaeve G, et al (2016) Classification and automatic transcription of
   primate calls. The Journal of the Acoustical Society of America 140:EL26–EL30
- Wasz-Höckert O, Partanen TJ, Vuorenkoski V, et al (1964) The identification of some
   specific meanings in infant vocalization. Experientia 20:154–154
- Watts DP, Mitani JC (2000) Infanticide and cannibalism by male chimpanzees at Ngogo,
   Kibale National Park, Uganda. Primates 41:357–365

## Weary DM, Lawson GL, Thompson BK (1996) Sows show stronger responses to isolation calls of piglets associated with greater levels of piglet need. Animal Behaviour 52:1247–1253. https://doi.org/10.1006/anbe.1996.0272

- Wiener SG, Bayart F, Faull KF, Levine S (1990) Behavioral and physiological responses to
   maternal separation in squirrel monkeys (Saimiri sciureus). Behavioral neuroscience
   104:108
- Wiesenfeld AR, Malatesta CZ, Deloach LL (1981) Differential parental response to familiar
   and unfamiliar infant distress signals. Infant Behavior and Development 4:281–295
- Wiltschko AB, Johnson MJ, Iurilli G, et al (2015) Mapping sub-second structure in mouse
   behavior. Neuron 88:1121–1135
- Zeskind PS, Sale J, Maio ML, et al (1985) Adult perceptions of pain and hunger cries: A
   synchrony of arousal. Child development 549–554

709 Tables

710 *Table 1* 

711 List of infants, estimated birthdate, minimum and maximum age in months over the course of

the study, sex, number of contributed distress call episodes used in acoustic extraction, and

713 number of extracted exemplars.

ID	Birthdate	Min. age	Max. age	Sex	Call episodes (N)	Extracted exemplars
						(N)
KF	26/03/2014	0.13	24.26	М	9	37
OZ	16/09/2014	1.38	18.16	М	48	700
MZ	27/10/2015	4.20	5.28	М	32	147
RY	08/10/2013	4.75	7.74	М	9	22
HM	26/10/2013	4.98	6.82	F	5	11
КО	07/09/2014	6.10	19.57	М	21	74
KJ	07/07/2013	7.02	32.69	М	49	333
KV	26/11/2014	15.67	17.80	М	5	6

714

#### 716 Figures

## Figure 1. Model performance to classify across the situations and infants' problems, and evaluation of key features contributing to classification

719 (A, B) Accuracy values of classification runs are shown for all contrasts between situations 720 (panel A) and problems (panel B). Wide blue horizontal bars indicate the means and blue 721 horizontal bars the 95% confidence-intervals. Wide red lines indicate the means of the 722 baseline and narrow red lines the 95% confidence-intervals. (C) The feature sets accounting 723 for individual contrasts the most are compared and correlated. Dots show individual samples; 724 relationships between them are indicated by regression lines. (D) Feature evaluation 725 procedure, showing the occurrence count (x-axis), reflecting the number of times a particular 726 feature dimension was among the top 10 feature dimensions across all comparisons, and the 727 relative frequency of n-counts (y-axis). The empirical distribution is shown in red, a random 728 distribution (solid line) in black, and 95% confidence-interval in dotted lines. N-counts of 4 or 729 more are significantly over-represented. (E) X- and Y-axes represent frequency bands. 730 Significant feature dimensions are colour-coded and structurally aligned in a frequency-731 transformed representation. Light blue dots indicate significant mean cepstra, orange dots 732 indicate positive co-variances of cepstra, and mint dots indicate negative co-variances of 733 cepstra. Grey dots indicate non-significant feature dimensions. The size of dots indicates their 734 relative importance: the larger the dot the more frequently a feature dimension has been used 735 across all comparisons.

736

# Figure 2. Model performance to classify across distances between the mother and the infant, and evaluation of key contributing features

739 (A) Accuracy values of classification runs are shown, contrasting various categorical

740 distances between the infant and the mother. The colour-code is the same as in Figure 1

741 panels A & B. (B) Accuracy scores are plotted according to the relative distances compared 742 (max 3: Supported [Supported] - Beyond arm's reach [Beyond]). Accuracy values are shown 743 as z-scores. Red line represents the linear regression fit. (C) Feature evaluation procedure, 744 showing the occurrence count (x-axis), reflecting the number of times a particular feature 745 dimension was among the top 10 feature dimensions across all comparisons, and the relative 746 frequency of n-counts (y-axis). The colour-code is the same as in Figure 1D. N-counts of 2 or 747 more are significantly over-represented. (D) Significant feature dimensions (see Figure 1E for 748 colour-codes).

749

#### 750 Figure 3. Classification performance per type of maternal response and evaluation of

751 *contributing features* 

(A) Accuracy values of classification runs for maternal response. The colour-code is the same
as in Figures 1 panels A & B. (B) Feature comparison, showing the occurrence count (x-axis),
reflecting the number of times a particular feature dimension was among the top 10 feature
dimensions across all comparisons, and the relative frequency of n-counts (y-axis). The
colour-code is the same as in Figure 1D. N-counts of 2 or more are significantly overrepresented. (C) Significant feature dimensions are colour-coded and structurally aligned in a
frequency-transformed representation, following Figure 1E.

759

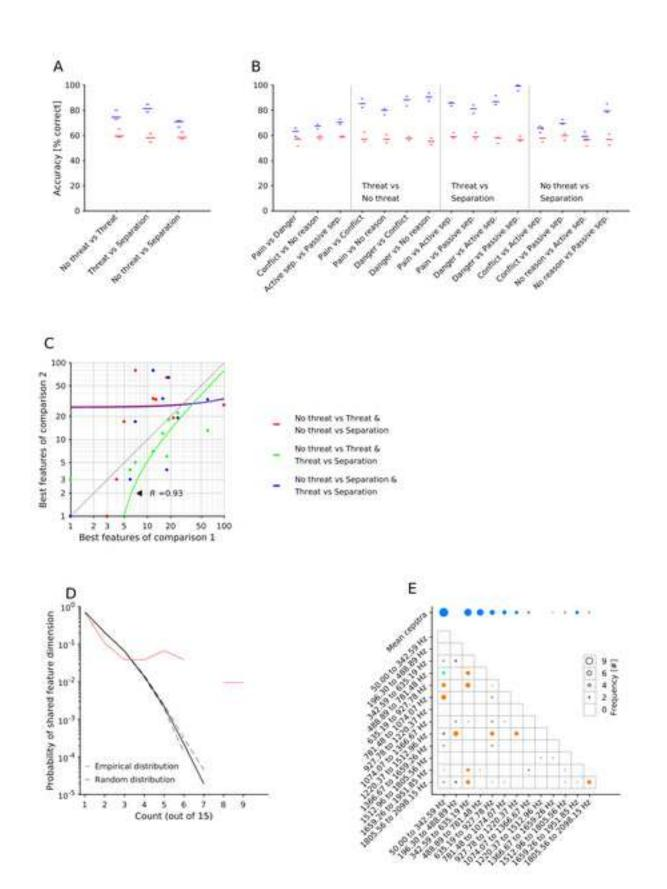
#### 760 Figure 4. Mother-infant interaction classification models

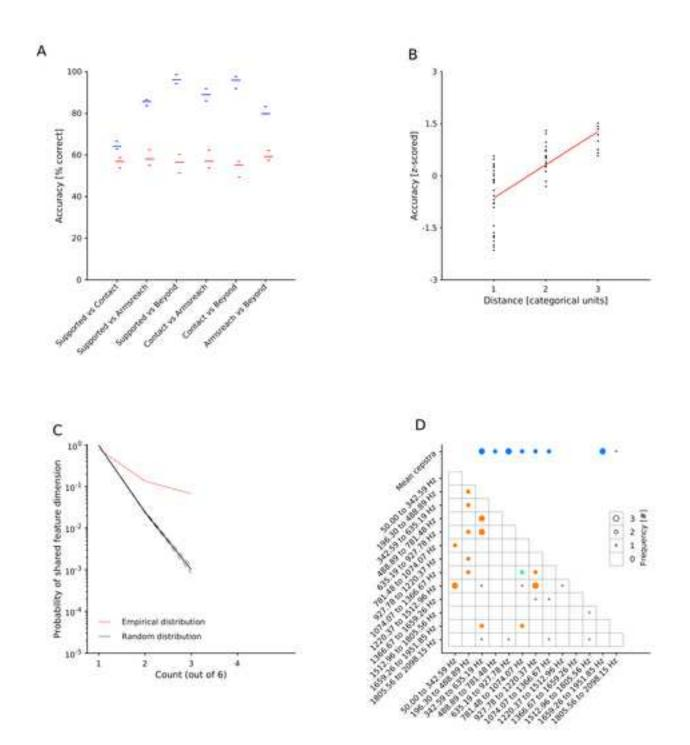
761 (A & B) Accuracy values of classification runs for models trained on situation (A) or infants'

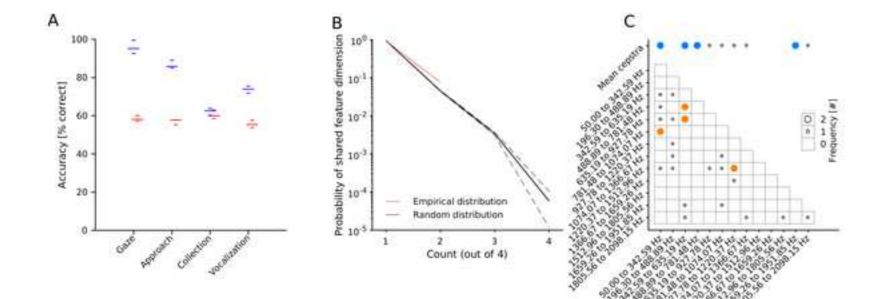
762 problems (B) contrasts (y-axis) and tested on maternal response contrasts (x-axis). The colour

- 763 represents the level of statistical significance. (C, D, E) Feature map comparison. Feature
- 764 maps were contrasted by subtracting corresponding frequency values, reflecting the
- 765 occurrence of one particular mean cepstra or co-variance of two cepstra, if at least one of the

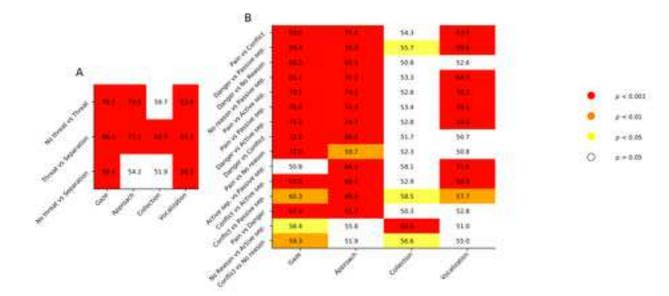
- corresponding two values from the two feature maps was significant. Mint indicates greater
- importance for the first term (e.g., 'situation' in the extreme-left panel), orange for the second
- term of the comparison (e.g., 'contingent maternal behaviour' in the extreme-right panel).

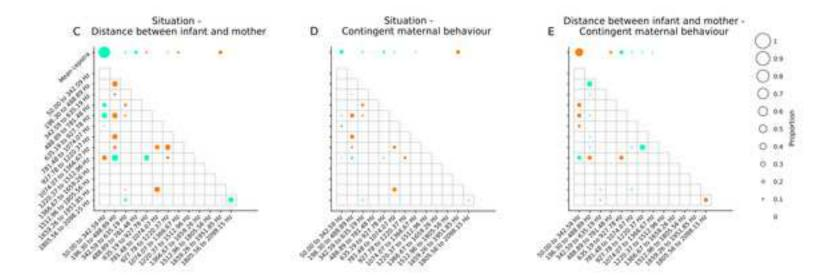


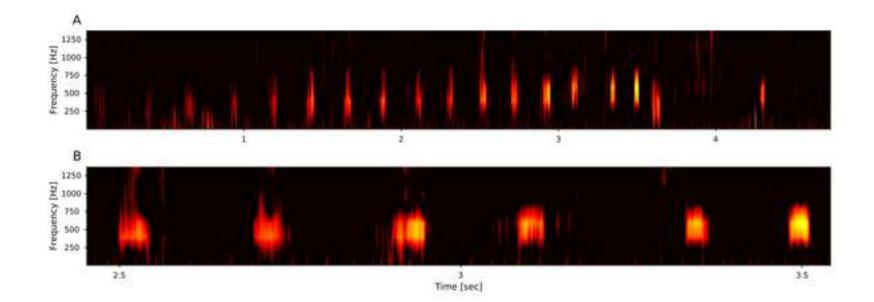


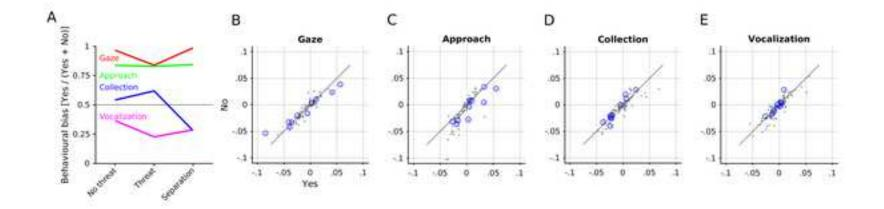












	S
1	σ
100	Q
	E
	ē
1	×
	X

