

Optimization approach for attractive and sustainable products

N. Tchertchian, D. Millet

▶ To cite this version:

N. Tchertchian, D. Millet. Optimization approach for attractive and sustainable products. 27th CIRP Life Cycle Engineering (LCE) Conference, May 2020, Grenoble, France. pp.350-354, 10.1016/j.procir.2020.01.103 . hal-02956674

HAL Id: hal-02956674 https://hal.science/hal-02956674

Submitted on 22 Aug 2022

HAL is a multi-disciplinary open access archive for the deposit and dissemination of scientific research documents, whether they are published or not. The documents may come from teaching and research institutions in France or abroad, or from public or private research centers. L'archive ouverte pluridisciplinaire **HAL**, est destinée au dépôt et à la diffusion de documents scientifiques de niveau recherche, publiés ou non, émanant des établissements d'enseignement et de recherche français ou étrangers, des laboratoires publics ou privés.



Distributed under a Creative Commons Attribution - NonCommercial 4.0 International License

Version of Record: https://www.sciencedirect.com/science/article/pii/S2212827120302729 Manuscript_aaf4b44665641d2199e9163f00b187ac Available online at www.sciencedirect.com





Procedia CIRP 00 (2020) 000-000



27th CIRP Life Cycle Engineering (LCE) Conference

Optimization approach for attractive and sustainable products

N. Tchertchian^{a*}, D. Millet^a

COSMER Laboratory, Campus La Garde, Toulon University TOULON 83041CEDEX 9

* Corresponding author. E-mail address: nicolas.tchertchian@univ-tln.fr

Abstract

Reducing environmental impacts from the earliest stages of products/ systems design is a major challenge. We suggest a paradigm shift, which involves a hybrid ecodesign approach based on the modelling of systems by constraints based on the Constraint Satisfaction Problem formalism with more traditional environmental assessment methods to decide which design choices to be made. This approach has been applied to characterize a product architecture of a vacuum cleaner focusing on the durability of the products. Then attractiveness of the product has been optimized on 3 functions leading to a functional negotiation.

© 2020 The Authors. Published by Elsevier B.V. This is an open access article under the CC BY-NC-ND license (http://creativecommons.org/licenses/by-nc-nd/3.0/).

Peer-review under responsibility of the scientific committee of the 27th CIRP Life Cycle Engineering (LCE) Conference.

Keywords: Eco-design ; Optimization ; CSP ; Early design stage ; Attractivity

1. Introduction

Drastically reducing environmental impacts from the earliest stages of products/ systems design... this is the absolute and urgent imperative if the planet, with its high demographic imbalance and its generalized production/ consumption pattern, is to remain viable in the short term.

With the benefit of hindsight, we know that the traditional ecodesign methods developed over the past 30 years are not appropriate because they reason by setting the functional definition of the systems under consideration (performance, lifetime) and simplistically apprehend the complexity of these new systems, which generally results in a marginal reduction in impacts.

The systems to be designed are becoming increasingly complex because, structurally, they are composed of many subsystems, associated in a platform and range logic, which are often coupled and operate in several operating modes. Then, the products become connected, and more generally the interactions with their environment become a design object, the system under consideration is no longer the isolated product but the macro-system associated with the functionality. Finally, the complexity comes from the environmental constraints themselves.

The environmental assessment that results from a Life Cycle Assessment (LCA) does not encapsulate itself in a single indicator but requires the measurement of many distinct and complementary categories of impacts. In ecodesign, the interest is no longer to optimize locally one dimension of the product life cycle but to consider all the dimensions of the product life cycle as well as the infrastructure supporting the associated services. When considering multiple life cycles, functional improvements (upgrades) or a dynamic assessment of environmental impacts, the systems to be designed must be considered over an extended time period. Several questions illustrate the complexity relating from ecodesign issues, such as rebound effects or dynamic effects.

This paper is structured as follows. A brief overview of the state of the art is presented in section 2. In section 3 we will present the methodology and in section 4 the case study and

© 2020 published by Elsevier. This manuscript is made available under the CC BY NC user license https://creativecommons.org/licenses/by-nc/4.0/

^{2212-8271 © 2020} The Authors. Published by Elsevier B.V. This is an open access article under the CC BY-NC-ND license (http://creativecommons.org/licenses/by-nc-nd/3.0/).

Peer-review under responsibility of the scientific committee of the 27th CIRP Life Cycle Engineering (LCE) Conference. doi:10.1016/j.procir.2020.xx.xxx

experimental results. Finally, we will comment on the main results and conclude on the actions to be implemented.

2. State of the art

The methodological breakthrough proposed in this article makes it possible to overcome the obstacles induced by complexity to achieve sustainable systems with high added value for all stakeholders (note that in this article the sustainable development aspect is limited to improving the environmental impact and attractiveness for the customer). This new eco-design paradigm is an essential link in the creation of new foundations for industrial excellence and the development of innovative systems that are more advanced because they synthesize a large number of constraints. All these qualities open the opportunity to invest in new markets products, (upgradable shared-use products, products integrating connected objects).

Our approach is original because the current ecodesign methods are mainly aimed at simple systems (generic methods such as simplified LCA, EcoPas, LIDS Wheel or more specific methods such as Design for (Df) recycling, Df remanufacturing, Df upgrading, Df low energy in use, Df ecologistics, Df cleaner production).

In summary, these conventional ecodesign methods do not allow all possible architectural solutions to be explored, within an acceptable time frame; for example, many approaches have been developed in the literature to help the designer identify and select the right materials as a set concept [1], [2], [3], [4], [5]; the shortcoming of these approaches is that they do not take into account the multiple interconnections with the product on which they are dependent [6].

In addition, they reason according to a principle of fixed functional unit, which greatly hinders the optimization of the sustainability of a complex system. Improving the attractiveness of a product can be achieved by taking better account of customer requirements. This should make it possible to design a product that meets the best their expectations and is therefore likely to be highly successful on its market. Among the most commonly used techniques are those of the Quality Function Deployment (QFD) [7], QFD for Environment [8], Environmentally Conscious QFD [9].

3. Method

In this article, we propose to reverse the process of ecodesign reasoning, by rigorously aggregating from the outset all the constraints associated with environmental impacts in order to specify the design problem in a systemic way and to be able to launch a systematic and computerized exploration process for solutions that simultaneously satisfies all the objectives at once. Technically, this new eco-design approach is based on mathematical modelling. All the constraints of the problem can thus be grouped into a Constraint Satisfaction Problem (CSP) and their resolution can be based on generic algorithms in the field of constraint programming and global optimization.

This modeling makes it possible to integrate constraints when looking for solutions as elements that generate choice and not as validation criteria. This modeling allows to define Product Architecture (ArP) and Life Cycle (ArCV) synthesis problems [10].

Some members of the engineering community have used this tool in their research. They demonstrated that the use of CSPs could be interesting in areas such as pre-design [11], solving design problems [12], [13], optimization [14], [2], product platform configuration [15]. The effectiveness of CSP approaches is also proven in modelling the product use phase [16].

This resolution paradigm consists of 2 distinct phases: 1) mathematical modelling of the problem (variables, domains, constraints and objective function(s)) and 2) resolution using generic algorithms for exploring the research space. The formulation of an objective then guides the exploration in order to calculate the best solutions with regard to this criterion.

This part of the modelling aims to define the values of certain design variables. These design variables have a major link with environmental impacts through the variation in the lifetime of the element concerned. They correspond, for example, to the choice of materials, the dimensions of certain components or the number of components.

The analysis of environmental databases makes it possible to establish relationships between these design choices and the service life obtained.

4. Case study

The proposed method has been applied to the eco-design of a vacuum cleaner. This vacuum cleaner has been modelled in a simplified way (Fig. 1) as a product consisting of a protective housing, a motor for suction, a battery for energy and an electronic board for the control part. We then modelled each of the components using constraints in order to explore in depth a large number of alternative solutions. For simplicity, the environmental impacts modelled are based on the "Eco-Indicator" (Recipe) expressed in milli-points (mPt).

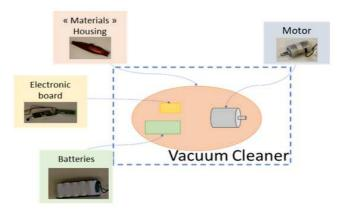


Fig. 1. Simplified model of vacuum cleaner

4.1. Product configuration

The "housing" module is a passive module, the environmental impact of the module is related to the type of material chosen and the quantity (mass) specified. These two data are our design variables. The service life (DV_housing) is a function of the thickness of the housing (Fig. 2).

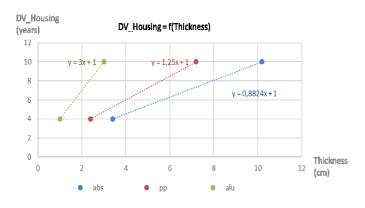


Fig. 2. Characterisation of the housing module lifetime

The component model, created using CSPs, consists of a table of possible materials for the module, design variables (thickness, material density, strength), criteria variables (physical lifetime, mass, environmental impact) and constraints.

Table 1. Materials table

Туре	Density	EI*	а		
	(Kg/ m3)	(mPt/kg)			
1 (ABS)	1060	223	3		
2 (PP)	920	99,3	1,25		
3 (Aluminium)	2700	782	0,8824		

Design parameters:

- Materials {ABS, PP, Aluminium}
- Thickness = [1 ; 10] cm
- Area 5000cm2
- DV_Housing = [4 ; 10] (years)

Constraints:

$$DV_housing = a. Thickness +1$$
 (1)

 $EI_housing == M_housing x EI_mat$ (2)

The constraint (1), linking lifetime to thickness, is an assumption we have made to illustrate our approach.

The "Motor" module is an active module because it consumes energy during use. The environmental impact of the module is related to the mass of the component, the materials used and the power during the use phase. These three data are our design variables. The "physical" life of the motor depends on the type of technology used (brushed or brushless motor) and the power.



Fig. 3. Characterisation of the motor module lifetime

Design parameters:

- Technologies {Brushless, Brushed}
- Power = [100; 200] Watts
- DV_Motor = [4 ; 10] years

Table 2. Motors table

Туре	EI* (mPt/kg)	a	b	С	d
1 (brushed)	551	0,04	12	0,625	237,5
2 (brushless)	551	0,01	11	0,625	237,5

Constraints:

$DV_motor = -a. Power + b$ (1)	3)	ļ
--------------------------------	---	---	---

M = c. Power + d (4)

 $EI_motor == M_motor \times EI_mat$ (5)

If type ==2 then add PCB (6)

The constraint (3), linking lifetime to power, is an assumption we have made to illustrate our approach. The constraint (4) characterizes the mass as a function of the power. A Boolean constraint (6) must be specified to model the brushless motor control board.

The "PCB" module is a continuous active module because it contains energy-intensive electronic components in use. The environmental impact of the module is related to the surface of the board, the materials used and the electronic components that compose it. By hypothesis the "physical" lifetime of the board depends on the type of technology used and decreases as the number of electronic components increases (thus the surface area of the board increases).

^{*} Environnemental Impact

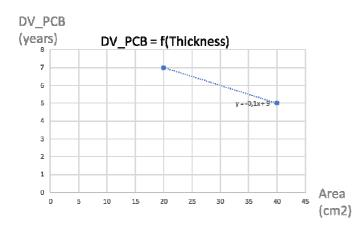


Fig. 4. Characterisation of the control board module lifetime

Design parameters:

- Technologies {...}
- Area = [10; 40] cm2
- Thickness = 0,2cm
- Electronic board for « brushless » motor {0; 1}
- $DV_PCB = [4; 10]$

Table 3. PCB table

Туре	Density (g/ cm3)	EI* (mPt/kg)	а	b
1	1,850	229	0,11	9
2				

Constraints:

 $DV_PCB = -a. Area + b$ (7)

 $EI_PCB == M_PCB \times EI_mat$ (8)

The constraint (7), connecting the lifetime to the area, is an assumption that the reliability of the board decreases as the number of electronic components increases (i.e. with the area).

The battery module is a discrete active module. First, it is an active module because it allows the storage of energy during the use phase. It is also a discrete module because the amount of energy stored depends on a discrete number of cells. The batteries are characterised by a specific energy (Wh/kg) that determines the autonomy of the device. A battery consists of several cells whose format is defined by a voltage (V) and a capacity (Ah). The lifetime of a battery depends on the number of charge/discharge cycles (Fig. 5). For example, after 500 charge/discharge cycles, a Lithium-ion battery has only 80% of its initial capacity.

The environmental impact of the module depends on the materials used (Nickel, Lithium, Lead) and the number of cycles of the cells used

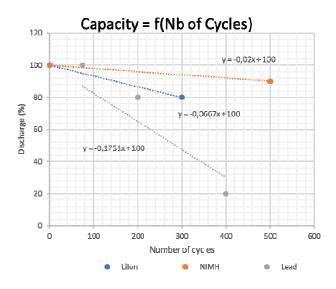


Fig. 5. Characterisation of the battery module lifetime

Design parameters:

- Technologies {Pb, Li-ion, NIMH}
- Number of cells = [0; 100]
- Capacity
- DV_Batteries = [4 ; 10]
- Number of cycles = [100 ; 1500]

Table 4. Batterie table

Туре	Voltage (Volts)	Capacity (Ah)	Density (Wh/kg)	а	EI (Pt/kg)
1 (Li- ion)	3,6	2	170	0,067	1,1
2 (Ni- MH)	1,2	0,8	180	0,020	2,6
3 (Plomb)	6	1,3	31	0,175	4,2

Constraints:

Residual capacity = $-a$. Nb of cycle $+100$	(9)
---	-----

$$EI_bat == M_bat \times EI_mat$$
(10)

The constraint (9), linking the residual capacity of the battery to the number of cycles, is an assumption we have made to illustrate our approach.

4.2. Product attractivity

The requirements identified as important for customers using a vacuum cleaner are lightness, speed of vacuum cleaning and autonomy.

For each requirement an attractiveness score is defined by a score from 0 to 100Pts.

The lightness is quantified by the total mass of the vacuum cleaner.

- The search for the product configuration minimizing the mass results in a product of 1.83 kg.
- The search for the product configuration maximizing mass results in a product of 4 kg.

By hypothesis we will consider that between these 2 values the attractiveness varies linearly according to the equation 11:

ATT_mass = - 30.1 * Mass + 155.2 (11)

For a fixed suction system, the vacuum cleaning time is a function of the power.

By hypothesis, the passage time is reduced by 10% for every 100 watts of suction power added.

- The search for the product configuration minimizing the cleaning time gives a cleaning time of 16min.
- The search for the product configuration maximizing the cleaning time gives a cleaning time of 18min.

By hypothesis we will consider that between these 2 values the attractiveness varies linearly according to the equation 12:

ATT_Power = -3333*duration + 1000 (12)

The autonomy is equal to the energy stored by the battery divided by the power of the vacuum cleaner.

- The search for the product configuration maximizing the autonomy gives an autonomy of 24.6min.
- The search for the product configuration minimizing the autonomy gives an autonomy of 19.2min.

By hypothesis we will consider that between these 2 values the attractiveness varies linearly according to the equation: Among the 3200 solutions evaluated (Figure 18), solutions 1244, 1706, 1728, 1761, 1772, 1838, 2322 and 2344 are not dominated, so they form the set of solutions to the bi objective problem.

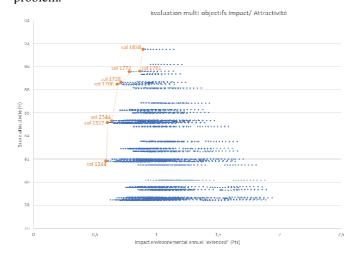


Fig. 5. Solution set (Pareto Front)

ATT_autonomy = 1111*d_auto - 355

Table 5 details the optimal solutions. The solution 1706 is the lightest, the solutions 1244 and 1706 have the greatest autonomy and the solution 1838 has the greatest suction power. The solution 1244 is the least environmentally damaging and the solution 1838 is the most attractive.

Variable	Sol 1244	Sol 1706	Sol 1728	Sol 1761	Sol 1772	Sol 1838	Sol 2322	Sol 2344
Housing material	PP	ABS	ABS	ABS	ABS	ABS	ABS	ABS
Housing mass (kg)	3	1	1	1	1	1	2	2
DV_Housing (years)	8.5	4	4	4	4	4	7	7
PCB area (cm2)	15	10	15	15	15	10	15	15
DV_PCB (ans)	7.9	7.9	7.9	7.9	7.9	7.9	7.9	7.9
Battery type	NiMH	NiMH	NiMH	NiMH	NiMH	NiMH	NiMH	NiMH
Energy stored (Wh)	43.2	43.2	47.0	53.8	53.8	66.2	43.2	47.0
DV_Batterie	8.2	8,2	8	8	8	8	8.2	8
Motor type	Brushless	brushed	Brushless	Brushless	Brushless	brushed	Brushless	Brushless
Motor power (W)	108	108	120	140	140	180	108	120
DV_Motor (ans)	6.8	6.8	6.2	8.8	5.3	8.1	6.8	6.2
EI per year (mPts)	587.2	678.6	710.2	863.5	778.2	887.9	600.4	633.9
Attractivity (%)	81.8	88.5	88.7	89.6	89.6	91.5	85.2	85.3

Table 5. All the solutions to the bi objective problem.

5. Conclusions and perspectives

We presented a methodological approach based on Constraint Problem modeling (CSP) and constraint propagation resolution supplemented by an optimization algorithm.

Combined with the life cycle analysis tool, CSP reasoning makes it possible, first, to model the product/ system and the constraints associated with environmental impacts and, second, to systematically explore "Product Architectures" in order to proactively reduce environmental impacts and to deal with complex systems. The solutions obtained in the case study cannot be apprehended in a traditional product development process, this reinforces our belief that it is necessary to generalize the use of a numeric tool in order to generate and evaluate a maximum of architectures coupled with eco-design tools so as not to miss innovative and environmentally efficient solutions.

In addition, our approach is based on taking into account the attractiveness of the functions for users by optimizing the combination of value addition and environmental impacts. While life cycle analysis is based on a fixed functional unit, our approach leads to "functional negotiation" in the specification.

One of the aspects not currently addressed is the prioritization of functions. Indeed, in order to be able to express functional attractiveness as a constraint, it is necessary to prioritize functions by giving weight to the different functional parameters of the problem.

A. Popoff [17] describes an "ECOCSP-QFD" method that combines CSP and QFD reasoning to generate an optimized

(13)

model of a product at the beginning of its design. In the first phase of the QFD method, customer requirements are used to prioritize the technical characteristics of the product that will satisfy them. The QFD matrix scores obtained are then used to weight the sub-objectives so that the resolution takes into account customer requests. As a result, such a method allows for a better integration of the client's needs during the design process.

References

- Mayyas Ahmad T., Ala Qattawi, Abdel Raouf Mayyas, Mohammed A. Omar,Life cycle assessment-based selection for a sustainable lightweight body-in-white design, Energy, Volume 39, Issue 1, March 2012, Pages 412–425
- [2] Mayyas Ahmad, Ala Qattawi, Mohammed Omar, Dongri Shan, Design for sustainability in automotive industry: A comprehensive review, Renewable and Sustainable Energy Reviews, Volume 16, Issue 4, May 2012, Pages 1845–1862
- [3] Mayyas, A., Omar, M. A., & Hayajneh, M. T. (2016): Eco-material selection using fuzzy TOPSIS method, International Journal of Sustainable Engineering
- [4] Zhou CC, Yin GF, Hu XB (2009) Multi objective optimization of material selection for sustainable products: artificial neural networks and genetic algorithm approach. Mater Des 30:1209–1215
- [5] Reddy, A. S., Kumar, P. R. & Raj, P. A. (2019): Preference based multicriteria framework for developing a Sustainable Material Performance Index (SMPI), International Journal of Sustainable Engineering
- [6] Serafini, M., Russo, D. & Rizzi, C. (2015) Multi Criteria Material Selection for Eco-design, Computer-Aided Design and Applications, 12:5, 526-536
- [7] Akao, Y., 2004. Quality function deployment.
- [8] Masui, K., Sakao, T., Inaba, A., 2001. Quality function deployment for environment: QFDE (1st report)-a methodology in early stage of DfE, in:

Proceedings Second International Symposium on Environmentally Conscious Design and Inverse Manufacturing. Presented at the Proceedings Second International Symposium on Environmentally Conscious Design and Inverse Manufacturing, pp. 852–857.

- [9] Francis, F., 2009. Environmentally conscious quality function deployment - A new approach for green manufacturing, in: 2009 International Conference on Advances in Computational Tools for Engineering Applications. Presented at the 2009 International Conference on Advances in Computational Tools for Engineering Applications, pp. 340– 343.
- [10] Hartmann C., Chenouard R., Mermoz E., Bernard A., A framework for automatic architectural synthesis in conceptual design phase. Journal of Engineering Design, Taylor & Francis, 2018, pp.1 – 25.
- [11] Scaravetti D., 2004. Formalisation préalable d'un problème de conception, pour l'aide à la décision en conception préliminaire, PhD Thesis, 687 ENSAM. Bordeaux.
- [12] Yvars, P.-A., 2010. A Constraint-Based Approach to the Composition Relation Management of a Product Class in Design. Journal of Computing 708 and Information Science in Engineering, 10 (3), (8 pages). 709
- [13] Yvars, P.A., Lafon, P., Zimmer, L., 2009. Optimization of mechanical system: Contribution of constraint satisfaction method. International 710 Conference on Computers & Industrial Engineering, 1379-1384.
- [14] Hao F., Merlet J.P., 2005. Multi-criteria optimal design of parallel manipulators based on interval analysis. Mechanism and Machine Theory. 40 650 (2), 157-171
- [15] Xie, H., Henderson, P., Kernahan, M., 2005. Modelling and solving engineering product configuration problems by constraint satisfaction. 706 International Journal of Production Research. 43 (20), 4455-4469. 707
- [16] Yannou, B., Wang, J., Yvars, P.-A., 2010. Computation of the Usage Contexts Coverage of a Jigsaw With CSP Techniques 369–378.
- [17] Popoff A., 2017. Vers une meilleure prise en compte de l'utilisation et des utilisateurs en écoconception : propositions d'éléments méthodologiques pour l'enrichissement d'une démarche d'optimisation amont, PhD Thesis, Université de Toulon. Bordeaux.