

Homogeneous nucleation of phase transformations in supercooled water

Robert Tournier

► To cite this version:

Robert Tournier. Homogeneous nucleation of phase transformations in supercooled water. Physica B: Condensed Matter, 2020, 579, pp.411895. 10.1016/J.physb.2019.411895. hal-02936749

HAL Id: hal-02936749 https://hal.science/hal-02936749

Submitted on 21 Jul 2022

HAL is a multi-disciplinary open access archive for the deposit and dissemination of scientific research documents, whether they are published or not. The documents may come from teaching and research institutions in France or abroad, or from public or private research centers. L'archive ouverte pluridisciplinaire **HAL**, est destinée au dépôt et à la diffusion de documents scientifiques de niveau recherche, publiés ou non, émanant des établissements d'enseignement et de recherche français ou étrangers, des laboratoires publics ou privés.



Distributed under a Creative Commons Attribution - NonCommercial 4.0 International License

Version of Record: https://www.sciencedirect.com/science/article/pii/S0921452619307744 Manuscript 4bd9ece83b57fe8ae6b7081a10980bb1

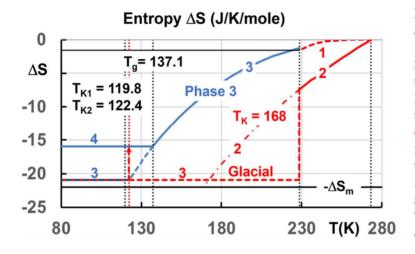


Homogeneous Nucleation of Phase transformations in Supercooled Water

Robert F. Tournier

Univ. Grenoble Alpes, CNRS, Grenoble INP*, Institut Néel. 38000 Grenoble, France *Institute of Engineering Univ. Grenoble Alpes

e-mail: robert.tournier@neel.cnrs.fr



Entropy ΔS (J/K/mole) of water and glacial Phases: 1- Disordered Phase 3 entropy 2- Water entropy and its Kauzmann temperature $T_K \cong 168$ 3- 1st cooling with 1st-order transition, leading to the lowest entropy $\Delta S = -20.967$ at T_{LL} and first-order transition at $T_{K2} = 122.4$ without latent heat 3- 2nd cooling: Phase 3 formation and underlying 1st order transition $T_{K2} = 122.4$ K; $T_K = 119.8$ K 4- Glass Phase 3 with $T_g = 137.1$

Abstract: The classical nucleation equation, applied to two liquids, is completed by an additional enthalpy for solid supercluster formation governing the liquid and glass transformations. This model defines a formation rule of glacial phases, explaining the origin of the first-order transition of water from fragile-to-strong liquids at $T_{LL} = 228.5$ K, only fixing $T_g = 137.1$ K. All thermodynamic properties and transitions, even under pressure P, are now predicted in agreement with experiments. The lowest-density liquid is, at once, the glacial phase of fragile and high-density liquids. It is formed at T_{LL} , remains liquid during the first cooling, and gives rise to the glass Phase 3 by heating through a first-order transition without latent heat at $T_{K2} = 122.4$ K. Mean-range order appears above T_g during the first heating. Phase 3 with its own Kauzmann temperature undergoes the first-order transition at T_{LL} without latent heat and superheats up to $T_{n+} > T_m$.

Keywords:

- 1_ undercooled liquids and glasses;
- 2_homogeneous nucleation;
- 3_glacial phases;
- 4_"Organized" Liquid;
- 5_ First-order transitions.

Acronyms:

HDA: High-density amorphous LDA: Low-density amorphous HDG: High-density glass LDG: Low-density glass VHDA: Very high-density amorphous LLPT: Liquid-liquid phase transition VFT: Vogel-Fulcher-Tammann Chap.: Chapter Eq.: Equation Eqs.: Equations

Introduction

Amorphous ice is obtained by vapor condensation at low temperatures, rapid cooling of emulsion, confined water or applying high pressure. Water can be supercooled down to 235 K before entering the first ice crystallization zone. Although liquid water does not vitrify upon continuous cooling, an amorphous form of ice was first obtained in 1935 by vapor deposition on a copper surface kept below 163 K [1]. In 1965, an experimental device for depositing vitreous ice and performing differential thermal analysis in situ detected a glass transformation at 139 K followed by spontaneous crystallization in a second zone [2]. In 1968, a high heat capacity jump was measured at 133.5 K by heating a vapor-deposited bulk sample of 0.6 g followed by crystallization [3]. Heat capacity measurements of thin films lead to much smaller jumps around 130 K and very often to glass transition temperatures of 179-180 K [4-7]. The variations of the glass transition temperature with composition for various binary solutions of which water is the common component, have confirmed that T_g is 135–140 K [8]. Water was still supercooled when it was confined within silica-gel voids with an average diameter of 1.1 nm [9]. Two apparent glass transitions were observed around 135 and 173 K. The two crystallization zones separated by ≈100 K were inevitably produced in two different liquids separated by a transformation occurring in this range of temperatures. A liquid-liquid transition was observed at around $T_{LL} = 227-228$ K showing a heat capacity bump of 98-110 J/K/mol of confined water and emulsion [9]. The water heat capacity strongly increased in the temperature range from 300 to 235 K [9-13].

In 1984, the ice-to-water transformation associated with the decrease under pressure of the melting temperature T_m was used to supercool bulk water below T_g [14]. Two coexisting liquids

of different densities HDA and LDA were separated at various temperatures thanks to firstorder transitions under pressures lower than ≈ 0.6 GPa [15-18]. A second transition was produced under ≈ 0.95 GPa leading to a higher density phase called VHDA [19].

Many theoretical and computational studies attribute the two-liquid separation to the existence of a first-order transition line $T_{LL}(P)$ under pressure P that terminates at a critical point [20-27]. This transition line could be due to a separation of two supramolecular arrangements of hydrogen bonds in water. The main difficulty is to determine it within the no man's land of the first crystallization zone.

There are several descriptions of glass transition as a true phase transformation. A typical model is based on a percolation-type phase transition with the formation of dynamic fractal structures close to the percolation threshold [28,29,30]. Macroscopic percolating clusters formed at the glass transition have been visualized [31]. High precision measurements of fifth-order, non-linear dielectric susceptibilities of growing transient domains diverge towards T_g [32]. Excited delocalized atoms would be responsible for viscous flow and time dependence of T_g. At the glass transition, the process of atom delocalization would be reduced without being fully eliminated [33]. Theoretical works based on the notion that a random first-order transition lies at the heart of glass formation have been developed. The possible existence of an underlying first-order transition without latent heat has been raised [34-37]. Its presence in many glass-forming melts has been shown [38].

The glass phase is viewed as having a thermodynamic origin and resulting from the initial existence of two liquid phases in water [20] and in several liquids [39]. The classical nucleation equation is completed for each liquid by an additional enthalpy, predicting the existence of several homogeneous nucleation temperatures [40,41]. Liquid 1 and Liquid 2 have different homogeneous nucleation temperatures of superclusters: T₁, within the no man's land, which is not easily observed and T₂, a lower temperature where superclusters percolate and interpenetrate. The transition at (T₂) is accompanied by an enthalpy change from Liquid 1 to Liquid 2 measured by heating associated with the formation of the glass phase at T_g = T₂ [40]. An underlying first-order transition temperature without latent heat, gives rise, after the first cooling, to a new phase that I call Phase 3 with an enthalpy equal to the difference between those of Liquids 1 and 2. This phase is 'ordered' at the temperature T_{K2} in all glasses where the enthalpy difference between Liquids 1 and 2 is exactly opposite to that predicted at T_m. This new supercooled phase is a direct consequence of the presence of two liquids and is an "ordered" liquid above T_g which superheats up to T_{n+} where superclusters melt through a first-

order transition. These superclusters and the "ordered" Phase 3 revive during a new cooling at another homogeneous nucleation temperature T_{n+} below T_m [38].

A new glass phase called glacial phase has been induced in 1995 in triphenyl phosphite by an isotherm annealing of limited duration above T_g [42,43]. The origin of this phase is attributed to the presence of two liquids [38,44]. Other glacial phases have been discovered in n-butanol and d-mannitol [45,46]. They undergo a liquid-to-glass first-order transition at a temperature much higher than their initial T_g , leading to a new glass phase of lower enthalpy when rapid heating and cooling are applied to prevent crystallization. Its enthalpy cannot be lower than a minimum enthalpy defined by the initial Phase 3. The melting temperature of this new glass phase occurs when its entropy change can be accommodated by the entropy of the new liquid Phase 3 existing above it [38] and is observed at high heating rates.

This model also explains the presence of intrinsic nuclei above T_m submitted to the Laplace pressure of liquid [47,48], predicts the latent heat of the first-order transition from liquid helium under pressure to a glass phase [49] and the Lindemann constant of pure liquid elements [50].

This model has been applied to water [51] and the transition at T_{LL} is viewed as a transformation of fragile-to-strong liquid, as suggested in 1999 [52]. Glass-to-glass and liquid-to-liquid transformations of water under pressure and their latent heats are predicted. A supercooled liquid called Phase 3 is formed below T_g thanks to the difference of additional enthalpies of Liquids 1 and 2. The transition at T_{LL} during heating does not appear as a first-order transition because liquid Phase 3 and Liquid 1 are submitted to enthalpy changes of opposite sign [51,53].

In this new publication, the glass transition temperature is $T_g = 137.12$ K, and the reduced firstorder transition temperature is now fixed at $\theta_{LL} = (T_{LL}-T_m)/T_m = -0.1633$. This temperature T_{LL} is viewed as the formation temperature in two fragile liquids of a glacial and strong Phase 3 by cooling. This view has as for consequence that the latent heat does not vary with pressure at this temperature and a new phase diagram P(T) is revealed. In addition, an underlying firstorder transition occurs at $T_{K2} = 122.4$ K without latent heat as theoretically suggested [34-36], above the Kauzmann temperature $T_{K1} = 119.8$ K transforming Phase 3 into an "ordered" glacial phase by an enthalpy decrease. The specific heat, the transition temperatures, the entropy and enthalpy of various phases are calculated, for the first time, as a function of the temperature and pressure in agreement with many experimental results [1,3,6,7,15,16,19,54-59] by only knowing the glass transition T_g , the melting temperature T_m , and the melting enthalpy ΔH_m . In this paper, the word "glass" is used for a thermodynamic phase having a well-defined and constant enthalpy and entropy below T_g after a heat capacity jump. The word "amorphous" is used by experimentalists, observing low and high-density water transformations. The glass phase appears below the glass transition temperature T_g of the amorphous state.

2. Predicting glass-to-glass and liquid-to-liquid transitions

2.1. Nucleation temperatures T_1 and T_2 of "ordered" Liquids 1 and 2 and the glass transition at $T_g = T_2$

Many experimental results show that nuclei survive above the melting temperature due to the existence of Laplace pressure varying as the radius inverse R⁻¹ [39,40,47,48,60,61]. The starting point of the present thermodynamic analysis of amorphous ices in terms of two initial liquid phases is the classical nucleation theory as complemented for each liquid by an additional enthalpy term that gives rise to nuclei surviving in water above T_m. This complementary enthalpy $\epsilon \Delta H_m/V_m$ is added to the classical Gibbs free energy change ΔG associated with the formation of a nucleus of radius R in Eq. (1):

$$\Delta G = \frac{4\pi R^3}{{}_{3}V_m} \Delta H_m \times (\theta - \varepsilon) + 4\pi R^2 (1 + \varepsilon) \sigma_1, \tag{1}$$

where (ϵ) is a fraction of the melting enthalpy ΔH_m per mole (equal to ϵ_{ls} for a nucleus in Liquid 1, ϵ_{gs} for a nucleus in Liquid 2, $\Delta \epsilon_{lg} = (\epsilon_{ls} - \epsilon_{gs})$ for a nucleus of the supercooled Phase 3), V_m is the molar volume, σ_1 the surface energy in the classical nucleation equation and $\theta = (T-T_m)/T_m$ is the reduced temperature. The melting heat ΔH_m and T_m are assumed to be the same for all phases and do not depend on R, regardless of the nucleus radius. The nuclei are superclusters instead of tiny crystals because the transformation temperatures are observed in liquids and give rise to classical or ultrastable glass phases or even to new liquid phases.

At thermodynamic equilibrium, the derivative $d(\Delta G)/dT$ at T_m of Eq. (1) is always equal to the melting entropy ΔS_m . The volume contribution to Eq. (1) in the classical nucleation equation is equal to $(-n\Delta\mu)$, where n is the atom or molecules number, $\Delta\mu$ the difference of chemical potentials (μ_l - μ_s) per atom in the liquid and the supercluster phase that is written in Eq. (3) as a Taylor expansion of $\Delta\mu(T)$ in the vicinity of the melting temperature [62] including Eq. (2) in $\Delta\mu$:

$$\varepsilon = \varepsilon_{\dot{o}} \left(1 - \frac{\theta^2}{\theta_{0g}^2} \right), \tag{2}$$

$$\Delta\mu(\mathbf{T}) = \frac{\Delta H_m}{n} \left[1 + \varepsilon_0 - \frac{\varepsilon_0}{\theta_0^2} - \frac{T}{T_m} \left(1 - 2\frac{\varepsilon_0}{\theta_0^2} \right) - \left(\frac{T}{T_m}\right)^2 \frac{\varepsilon_0}{\theta_0^2} \right].$$
(3)

 $\Delta\mu$ is equal to $\epsilon_0\Delta H_m/n$ at $T/T_m = 1$ and equal to zero at a new temperature respecting $\theta = \epsilon$ instead of $\theta = 0$. In these conditions, a supercluster phase survives above T_m , and melts at $\theta = \epsilon$ accompanied by an endothermic heat equal to $\epsilon \times \Delta H_m$ if crystallization is avoided. The existence in the liquid of "an isolated avoided critical point" at a temperature $T^* > T_m$ has already been considered in the past in one-liquid model leading to a locally preferred structure which differs greatly from the local structure in the actual crystalline phase [63].

The existence of ε_0 suggests the presence of an underlying first-order transition, without latent heat, in the supercooled liquid, limiting its enthalpy decrease at low temperatures to $(-\varepsilon_0\Delta H_m)$ per mole in the absence of glass transition [34-38]. The value ε_0 is known for pure liquid elements and equal to 0.217 [39] and is successfully used to determine the Lindemann's constant 0.103 [50]. Temperatures where $\theta = \varepsilon$ have been observed [38,60,64,65].

The glass nuclei are spontaneously formed by homogeneous nucleation in the supercooled liquid and melted above T_m by homogeneous nucleation instead of surface melting. They are known today as solid superclusters very often having an icosahedral structure [66-69]. The critical nuclei give rise to "ordered" Liquids 1 and 2 below their own homogeneous nucleation temperature T_1 and T_2 . The two ordered liquids are transformed into glass Phase 3 below $T_g = T_2$, or various LLPT above T_g and even T_m , according to the thermal variations of ε [41]. The new surface energy is $(1+\varepsilon)\sigma_1$ instead of σ_1 because the classical equation is obtained for $\varepsilon = 0$ [70]. The homogeneous nucleation temperatures θ_n and θ_{n+} of these phases are given in Eqs. (4,5) and the thermally activated critical energy barrier in Eq. (6) [6,39,40]:

$$\theta_{n-} = \frac{\varepsilon - 2}{3},\tag{4}$$

$$\theta_{n+} = \varepsilon, \tag{5}$$

$$\Delta G^* / (k_B T) = \frac{\frac{12(1+\varepsilon)^3 Ln(K.v.t)}{\frac{81}{(\theta-\varepsilon)^2}}}{(1+\theta)} , \qquad (6)$$

where v is the sample volume and t the nucleation time, $Ln(K.v.t) \cong 90$.

The critical radius and the thermally activated energy barrier are infinite at the homogeneous nucleation temperatures obtained for $\theta_{n+} = \varepsilon$ instead of $\theta = 0$ for the classical equation. A catastrophe of nucleation is predicted at the superheating temperature $\theta_{n+} = \varepsilon$ for crystals protected against surface melting or for the "melting" of various "ordered" liquids during fast overheating [38,71]. Each liquid is "ordered" at $\theta = \theta_{n-} < 0$ and this order disappears by superheating at $\theta = \theta_{n+}$.

The coefficients ε_{ls} and ε_{gs} in Eqs. (7-8) represent values of $\varepsilon(\theta)$, and lead to the nucleus formation with a critical radius for "ordered" Liquid 1 and Liquid 2 under pressure:

$$\varepsilon_{ls}(\theta) = \varepsilon_{ls0} \left(1 - \frac{\theta^2}{\theta_{0m}^2} \right) + \Pi_1, \tag{7}$$

$$\varepsilon_{gs}(\theta) = \varepsilon_{gs0} \left(1 - \frac{\theta^2}{\theta_{0g}^2} \right) + \Pi_2 + \Delta\varepsilon, \tag{8}$$

where $\Pi_1 = (P-P_0)V_{m1}/\Delta H_m$ and $\Pi_2 = (P-P_0)V_{m2}/\Delta H_m$ are the contributions of the pressure (P) to the enthalpy coefficients ε_{ls} and ε_{gs} , P₀ the ambient normal pressure equal to 0.0001 GPa, $\Delta \varepsilon$ an enthalpy excess coefficient in Liquid 2 due to the latent heat of a first-order transition toward a lower enthalpy phase. The dependence of ε on θ^2 is deduced from the maximum supercooling rate of 30 liquid elements [39]. The free volumes in Liquid 1 and Liquid 2 are equal to zero when the coefficients ϵ_{ls} and ϵ_{gs} are equal to zero at the reduced temperatures θ_{0m} and θ_{0g} for $\Pi_1 = 0$ and $\Pi_2 = 0$ which roughly correspond to the VFT temperatures of "ordered" Liquid 1 and Liquid 2 respectively, even if viscosity descriptions show that the infinite viscosity does not occur in real systems [72-75]. The free volume is well defined when the superclusters are completely formed below the homogeneous nucleation temperature for $\theta_g < \theta < \theta_1$ and is progressively reduced by decreasing the temperature. The VFT temperature could be equal to T_{0m} during the first cooling in this window of temperatures. The infinite value of viscosity cannot be attained at T_{0m} because the homogeneous nucleation of superclusters in Liquid 2 occurs at θ_g and tends to fill the free volume. The enthalpy of "ordered" Liquid 1, in the absence of glass transition, would be equal to that of the initial liquid without superclusters at the temperature T_{0m} . There is no more free volume at T_{0m} in this amorphous solid. It is impossible to delocalize any atom at this temperature [33].

Eqs. (7-8) are applicable at the homogeneous nucleation temperatures θ_{n-} given by Eq. (4) for ordering formation in Liquids 1 and 2. Equation (9) determines θ_{n-} for Phase 2, combining Eqs. (4,8):

$$\varepsilon_{\rm gs0}\theta_{\rm 0g}^{-2}\theta_{n-}^2 + 3\theta_{\rm n-} + 2 - \varepsilon_{\rm gs0} - \Pi_2 - \Delta\varepsilon = 0.$$
⁽⁹⁾

The solutions for θ_{n-} are given by Eq. (10):

$$\theta_{n-} = \frac{\left(-3\pm \left[9 - \frac{4(2-\epsilon_{gs0} - \Pi_2 - \Delta\epsilon)\epsilon_{gs0}}{\theta_{0g}^2}\right]^{\frac{1}{2}}\right)\theta_{0g}^2}{2\epsilon_{gs0}},$$
(10)

where θ_{n-} of "ordered" Liquid 2 for the sign + is $\theta_2 = \theta_g$ and θ_{n-} of "ordered" Liquid 2 for the sign (–) corresponds to the departure temperature of the enthalpy relaxation and to the glass formation after liquid hyperquenching [38].

Equation (11) determines the homogeneous nucleation temperature θ_{n-} in Liquid 1 combining Eq. (7) at this temperature with Eq. (4):

$$\theta_{n-}^2 \times \varepsilon_{ls0} \times \theta_{0m}^{-2} + 3\theta_{n-} + 2 - \varepsilon_{ls0} - \Pi_1 = 0.$$
⁽¹¹⁾

The reduced homogeneous nucleation temperatures θ_{n} of Liquid 1 under pressure in Eq. (12) are solutions of Eq. (11):

$$\theta_{n-} = \frac{\left(-3\pm \left[9 - \frac{4(2-\varepsilon_{ls0} - \Pi_1)\varepsilon_{ls0}}{\theta_{0m}^2}\right]^{\frac{1}{2}}\right)\theta_{0m}^2}{2\varepsilon_{ls0}},\tag{12}$$

where θ_{n-} is called θ_1 for the sign +. The first transition leading to "ordered" Liquid 1 occurs by cooling at θ_1 in the no man's land below which Liquid 1 contains superclusters moving in the free volume without percolation. The most important transition occurs at room pressure at the homogeneous nucleation temperature $\theta_g = \theta_2$ of Liquid 2 where new superclusters of Liquid 2 and those of Liquid 1 percolate. This transition observed by heating is accompanied at θ_g by an enthalpy change from "ordered" Liquid 1 to glass governed by the difference in enthalpy $\Delta \varepsilon_{lg}$ = ($\varepsilon_{ls} - \varepsilon_{gs}$). The boundary $T_{0m} = T_m/3$ separates strong and fragile liquids completing the distinction established by Angell in 1995 [76]. Any strong Liquid 1 has a temperature T_{0m} (\approx T_{VFT}) lower than or equal to $T_m/3$ while that of any fragile Liquid 1 is larger than $T_m/3$. The two families have different thermodynamic properties below T_g . A liquid is fragile when Eqs. (9,11) have a unique solution for Π_1 and $\Pi_2 = 0$.

2.2. Determining coefficients $\boldsymbol{\varepsilon}_{ss0}$, $\boldsymbol{\varepsilon}_{gs0}$, $\boldsymbol{\theta}_{0m}$ and $\boldsymbol{\theta}_{0g}$

In all fragile and strong liquids, the coefficients (ε_{gs0}) in Eq. (13) and (ε_{ls0}) in Eq. (14) deduced from Eqs. (9,11) are calculated with $\Pi_2 = 0$, $\Pi_1 = 0$ as well as the value of θ_g in the absence of pressure and enthalpy excess coefficient $\Delta \varepsilon$:

$$\varepsilon_{\rm gs0} = \frac{3\theta_{\rm g} + 2 - \Delta \varepsilon - \Pi_2}{1 - \frac{\theta_{\rm g}^2}{\theta_{\rm og}^2}},\tag{13}$$

$$\varepsilon_{\rm ls0} = \frac{3\theta_{\rm g} + 2 - \varPi_1}{1 - \frac{\theta_{\rm g}^2}{\theta_{\rm om}^2}}.$$
(14)

The new glass transition temperature θ_g depends on $\Delta \epsilon$ and Π_2 and is determined from the knowledge of θ_2 , θ_{0g} , and θ_{0m} [40]. The glass transition occurs in strong liquids at the temperature $\theta_g = \theta_{Br}$ respecting $\epsilon_{Is} = \epsilon_{gs}$. In the great majority of strong liquids, (θ_{0g}) is equal to (-1) because the relaxation time follows an Arrhenius law below $T_2 = T_g$.

In fragile liquids, the enthalpy difference coefficient ε_{ls0} is maximized in Eq. (15) for $\Pi_1 = 0$ and $\theta_1 > \theta_g$:

$$\varepsilon_{ls}(\theta=0) = \varepsilon_{ls0} + \Pi_1 = 1.5 \times \theta_1 + 2 = a \times \theta_g + 2 + \Pi_1, \tag{15}$$

where a = 1 leads to a well-known specific heat excess ($\Delta C_p(T)$) of the supercooled melt at the glass transition equal to $1.5\Delta H_m/T_m$ [40,77]. The temperature θ_1 is equal to $a \times \theta_g/1.5$ for $\Pi_1 = 0$. The reduced temperature (θ_{0m}) is given by Eq. (16), leading to a unique solution for Eq. (8):

$$\theta_{0m}^2 = \frac{8}{9} \varepsilon_{ls0} - \frac{4}{9} \varepsilon_{ls0}^2. \tag{16}$$

New parameters (ε_{gs0}) and (θ_{0g}) are fixed in Eqs. (17,18) to lead to a unique solution for Eq. (9). The enthalpy difference coefficient (ε_{gs0}) is maximized by Eqs. (17,18) for $\Pi_2 = 0$:

$$\varepsilon_{\rm gs}(\theta=0) = \varepsilon_{\rm gs0} + \Pi_2 = 1.5 \times \theta_{\rm g} + 2 + \Pi_2 + \Delta\varepsilon, \tag{17}$$

$$\theta_{0g}^2 = \frac{8}{9}\varepsilon_{gs0} - \frac{4}{9}\varepsilon_{gs0}^2. \tag{18}$$

The glass transition of fragile liquids occurs at a temperature $\theta_2 = \theta_g$, lower than that for which $\varepsilon_{ls} = \varepsilon_{gs}$. A second glass transition is expected for $\Delta \varepsilon_{lg} = 0$ when an enthalpy excess coefficient Π is added under pressure to those of Liquids 1 and 2 and induces a first-order glass transition defined by Eq. (10) with a latent heat coefficient Π_2 leading to this second value of T_g respecting $\Delta \varepsilon_{lg} = 0$ with $\Delta \varepsilon = 0$.

2.3. Formation of a liquid ordering at homogeneous nucleation temperatures, supercooling and superheating of a new phase called Phase 3

Elementary superclusters containing a critical number n of atoms given in Eq. (19) are formed in liquids 1 and 2 at the homogeneous nucleation temperatures T_1 and T_2 during the first cooling [40]:

$$n = -8N_A k_B (1+\varepsilon)^3 Ln K / [27\Delta S_m (\theta - \varepsilon)^3]$$
⁽¹⁹⁾

The value of $(1+\varepsilon_{gs})/(\theta_2-\varepsilon_{gs})$ in Eq. (19) is 1.5 and $n = 751/\Delta S_m \cong 102$ (or about 34 water molecules), assuming LnK $\cong 90$ and $\Delta S_m = 7.322$ J/K/g-atom, the melting entropy per g-atom [53].

The homogeneous nucleation temperatures T_1 and T_2 are defined for liquids which are free of nuclei before supercooling. Superclusters in Liquid 1 move in the free volume and give rise to an "ordered" Liquid 1 characterized by short-range order below T_1 without volume and enthalpy changes at T_1 . At the homogeneous nucleation temperature $T_2 = T_g$ in Liquid 2, all superclusters in liquids 1 and 2 percolate. This event does not lead to freezing below T_g because there is no enthalpy difference between those of liquids 1 and 2 during the first cooling as shown by hyperquenching [38]. Consequently, Liquid 2 has an enthalpy excess equal to $\Delta \varepsilon = (\varepsilon_{1s0} - \varepsilon_{gs0})$ at temperatures lower than the temperature T_{K2} where a first-order transition without latent is expected. Glass phase begins to be built during heating at the second homogeneous nucleation temperature predicted in Eq. (10) with the sign (-) for $\Delta \varepsilon = \Delta \varepsilon_{lg0} = (\varepsilon_{ls0} - \varepsilon_{gs0})$, $\Pi_2 = 0$ in fragile liquids and at the temperature T_{K2} in strong liquids. The enthalpy excess is fully recovered during heating and a specific heat jump is now observed at T_g . The glass phase is then broken in multiple blocks at T_g during heating when the broken bonds called configurons percolate and give rise to a new "ordered" liquid phase with medium-range order made of blocks of atoms moving in the free volume, and containing many elementary superclusters [28].

The "melting" of any "ordered" liquid phase made of atom blocks or of elementary superclusters moving in the free volume occurs at $\theta_{n+} > 0$ defined in Eq. (5) and the "ordering" could be recovered at $\theta_{n+} < 0$. This order disappears after overheating at T_{n+} above T_m [38] and can reappear by slow cooling below T_m at a second temperature T_{n+} which is symmetrical from the first one regarding T_m . This phenomenon has been observed for $Zr_{41.2}Ti_{13.8}Cu_{12.5}Ni_{10}Be_{22.5}$ using electrostatic levitation and for tin droplets by using a very high cooling rate [64,65]. Melting of residual nuclei has been observed after an overheating of 247 K above the melting temperature of eutectics CoB [60]. The order reappears because the applied overheating rate above $\theta_{n+} > 0$ is too weak to melt all residual superclusters of very small size [48]. Their melting, each supercluster could be replaced by a supercluster containing a much smaller magic atom number acting as critical nucleus at $\theta_{n+} < 0$.

The enthalpy difference coefficient ($\Delta \epsilon_{lg}$) between Liquids 1 and 2 given by Eq. (20) under pressure gives rise to the new glass phase below θ_g that I called Phase 3 instead of "ordered" Liquid 2 [51]:

$$\Delta \varepsilon_{\lg(\theta)} = \varepsilon_{ls} - \varepsilon_{gs} = \varepsilon_{ls0} - \varepsilon_{gs0} + \Delta \varepsilon + \Pi_1 - \Pi_2 - \theta^2 \left(\frac{\varepsilon_{ls0}}{\theta_{0m}^2} - \frac{\varepsilon_{gs0}}{\theta_{0g}^2} \right), \tag{20}$$

where $\Delta \epsilon$ is here a latent heat coefficient associated with a first-order transition (above T_g for glacial phase and below T_g for ultrastable phase) or corresponds to an enthalpy excess obtained by hyperquenching or vapor deposition below T_g. Phase transformations are produced when $\Delta \epsilon_{lg}$ becomes equal to zero. The thermally–activated energy barrier, defined by Eq. (21) for the transformation of Phase 3 [40], becoming infinite at $\theta = \theta_{sg}$ for $\Delta \epsilon_{lg} = 0$, can give rise to a first-order transition:

$$\Delta G^* / (k_B T) = 12 \left(1 + \Delta \varepsilon_{lg} \right)^3 \frac{Ln \left(K.v.t \right)}{81 \left(1 + \theta \right) \Delta \varepsilon_{lg}^2} \qquad (21)$$

The excess $\Delta \varepsilon$ obtained after hypercooling has a maximum value $\Delta \varepsilon_{lg0}$, which increases $\Delta \varepsilon_{lg}$ up to zero at the underlying first-order transition temperature T_{K2} [38]. The difference $\Delta \Pi_1 = \Pi_1 - \Pi_2 = \delta V P / \Delta H_m$ acting in Eq. (20) is also positive because dT_m / dP is negative and increases with the volume change δV and the pressure P up to the transformation temperature T_{sg} , where $\Delta \varepsilon_{lg}(\theta)$ still attains zero for $\Delta \varepsilon = 0$. The pressure contribution ($\Delta \Pi$) is still equal to zero for δV = 0 at $T_g = T_{Br}$ where $\Delta \varepsilon_{lg} (T_{Br}) = 0$. Then, (T_{Br}) remains unchanged under pressure in the absence of latent heat for $\delta V = 0$. In the case of a first-order transition, T_g is increased and given by Eq. (10), in which $\Delta \varepsilon$ (for $\Pi_2 = 0$) or Π_2 (for $\Delta \varepsilon = 0$) is the latent heat coefficient when a first-order transition is possible [51].

The underlying first-order transition at T_{K2} without latent heat leads to Phase 3 due to an underlying enthalpy coefficient decrease equal to $\Delta \epsilon_{lg0}$. When heated above the glass transition θ_g at zero pressure, the glass Phase 3 transforms into the "ordered" liquid Phase 3 [51,53], which superheats above T_g and T_m . It "melts" at the reduced temperature $\theta_{n+} > 0$ given by Eq. (5) and can reappear at $\theta_{n+} < 0$ by homogeneous nucleation of critical superclusters grown around residual superclusters which have not been melted by a high overheating far above $\theta_{n+} > 0$ [48,79]. Equation (20) is used to calculate $\theta_{n+} = \Delta \epsilon_{lg}$ with $\Delta \epsilon = 0$ and (Π_1 - Π_2) = 0 in agreement with Eq. (5). The nucleation temperature ($\theta_{n+} < 0$) depends on the overheating rate of liquids above T_m and is expected to disappear when superclusters surviving above T_m are completely melted after an overheating far above $\theta_{n+} > 0$. The number of these residual nuclei must be equal to the number of critical nuclei to be able to observe this transition at $\theta_{n+} < 0$.

The enthalpy coefficient of Phase 3 at T_m given by Eq. (20) for $\theta = 0$ is equal to $\Delta \epsilon_{lg0} = (\epsilon_{ls0} - \epsilon_{gs0})$, which reveals the presence of an underlying first-order transition at T_{K2} in the glass state without latent heat. For water, there is an enthalpy excess ($\epsilon_{ls0} - \epsilon_{gs0} = \Delta \epsilon_{lg0}$) in Phase 3 at T_m . This excess is used to predict the value of T_{K2} using Eq. (20), for which $\Delta \epsilon_{lg} = -\Delta \epsilon_{lg0}$. Liquids 1 and 2 have different enthalpy coefficients above T_m , obeying Eqs. (7,8). There is a transition from Liquid 1 to Liquid 2 at T_{Br+} and T_{Br-} , the temperatures where ϵ_{ls} becomes equal to ϵ_{gs} below and above T_m [41]. This crossover has been observed on Vit 1 in 2007, studying the liquid viscosity above T_m and around T_{Br+} [79]. The crossover at $T_g < T_{Br-} < T_m$ has been recently observed in the fragile liquid Au₄₉Cu_{26.9} Si_{16.3} Ag_{5.5} Pd_{2.3} [80] and cannot be observed in a strong liquid because $T_{Br-} = T_g$. These crossovers could only occur when glass Phase 3 is formed by previous cooling the melt below T_g and further heating above T_g and T_m .

2.4. The Kauzmann temperature of Phase 3

The entropy ΔS (T) of Phase 3 is calculated from the specific heat $d(\Delta \epsilon_{lg})/dT \times \Delta H_m$ and is given in Eq. (22):

$$\Delta S(T) = -2\left(\frac{\varepsilon_{ls0}}{\theta_{0m}^2} - \frac{\varepsilon_{gs0}}{\theta_{0g}^2}\right) \Delta S_m \frac{(T_m - T)}{T_m} + 2\left(\frac{\varepsilon_{ls0}}{\theta_{0m}^2} - \frac{\varepsilon_{gs0}}{\theta_{0g}^2}\right) \Delta S_m \operatorname{Ln}\left(\frac{T_m}{T}\right).$$
(22)

The Phase 3 Kauzmann temperature T_{K1} is the temperature where $\Delta S(T_{K1}) = -\Delta H_m/T_m = -\Delta S_m$. This quantity is not the classical difference between supercooled liquid and crystal entropies because the heat capacity of water is much higher than that of ice at T_m instead of that of Phase 3 which tends to zero at T_m .

2.6. First-order phase transitions toward the glacial phase and its formation rule

First-order phase transitions have been observed at normal pressure above T_g in the strong liquid n-butanol [45,81], and the fragile liquids of triphenyl phosphite [43-44] and d-mannitol [46]. Their latent heats decrease the enthalpy coefficients of these phases down to the unique minimum value of $\Delta \varepsilon_{lg}$ (θ) which occurs at the reduced temperature θ_{0m} and is equal to ($\Delta \varepsilon_{lg}$ (θ_{0m})) + $\Delta \varepsilon_{lg0}$)× ΔH_m because the underlying first-order transition acting in all glasses is present and already reduces the initial Phase 3 enthalpy coefficient from zero to ($-\Delta \varepsilon_{lg0}$) [38]. The water first-order transition at normal pressure is viewed in this paper as a fragile-to-strong liquid transformation leading to the strong glacial Phase 3. The first-order transition under pressure of HDA-to-LDA leads in water to the same glacial phase having its enthalpy coefficient equal to the minimum value $\Delta \varepsilon_{lg}(\theta_{0m})$ [51,53]. The HDA phase under normal pressure has its own glass transition lower than that of LDA [56]. The underlying first-order transition temperature leading to the glacial Phase 3 at T_{K2}. The first-order transition temperature leading to the glacial Phase 3 is controlled by its entropy, with its lowest enthalpy being equal to $\Delta \varepsilon_{lg}(T_{0m})$ × ΔH_m .

2.6. Transformation temperature (T_{sg}) under pressure of Phase 3 in a glacial phase having a much lower enthalpy

The pressure varies the enthalpy of Phase 3 as shown in Eq. (20), and induces a new glass phase with a value of $\Delta \varepsilon_{lg}$ equal to zero at the starting temperature θ_{sg} of the transformation depending on ($\Delta \Pi = \Pi_1 - \Pi_2$) and on the value of the enthalpy coefficient. The enthalpy difference after the first-order transition at θ_{sg} is limited for all pressures by the enthalpy coefficient minimum ($\Delta \varepsilon_{lg}(\theta_{0m})$) obtained for $\Delta \varepsilon = 0$ and $\Delta \Pi = 0$ at the reduced temperature θ_{0m} . The first-order transition at T_{sg} gives rise to a glass phase having a glass transition temperature T_g given by Eq. (10) with $\Delta \varepsilon = |\Delta \varepsilon_{lg}(\theta_{0m})|$ [51]. The enthalpy coefficient $\Delta \varepsilon_{lg}(\theta_{sg})$, being equal to zero at the departure of the transition under pressure, is submitted to a change equal to E from its initial value without pressure at the new temperature $T = T_g$.

The reduced transformation temperature (θ_{sg}) given in Eq. (23), leading to $\Delta \varepsilon_{lg} = 0$, depends on the value of ($\Delta \Pi_1 = \Pi_1 - \Pi_2$) and on the enthalpy coefficient at the departure of the transition given by Eq. (20) in which $\Delta \varepsilon_{lg0}$ is replaced by ($\Delta \varepsilon_{lg0} + E$) [53]:

$$\theta sg = -\left[\left(\Delta \varepsilon_{lg0} + E + \Delta \Pi_1 + \Delta \varepsilon\right)\right]^{\frac{1}{2}} \left(\frac{\varepsilon_{ls0}}{\theta_{0m}^2} - \frac{\varepsilon_{gs0}}{\theta_{0g}^2}\right)^{-\frac{1}{2}}.$$
(23)

3. Application to water at normal pressure

In this model, the glass transition occurs at $T_g = 137.12$ K ($\theta_g = -0.498$) and the first-order transition temperature T_{LL} is fixed at 228.54 K under normal pressure, ($\theta_{LL} = \theta_{Br} = -0.1633$) being the reduced temperature where the fragile liquids are transformed into strong liquids under pressure as shown in Chap 4.2. The heat capacity $C_p = 104.36$ J/K/mol at θ_{LL} is determined by the initial assumption that the reduced temperature θ_{Br} does not depend on pressure because $\Delta \varepsilon_{lg}$ is initially equal to zero in the fragile state before the first-order transition, and $\delta V P/\Delta H_m = 0$ at θ_{LL} . The strong supercooled liquid is viewed as a glacial phase induced at θ_{LL} .

3.1 Enthalpy coefficients of fragile, glacial and strong Phases 3

The reduced temperatures (θ_{0g}) and (θ_{0m}) are equal to -1 and -2/3, respectively, because the temperatures T_{0g} and T_{0m} are assumed to be equal to 0 K below T_g for strong Liquid 2 and $T_m/3$ for strong Liquid 1, as already shown for pure liquid elements [49,50]. With $\theta_g = (-0.498)$, (ε_{gs0}) is equal to 0.67288 and (ε_{ls0}) to 1.1448 using Eqs. (13,14). The enthalpy coefficients of strong Liquid 1, strong Liquid 2 and Phase 3 obey Eqs. (24-26) after the application of Eqs. (7,8,17) with $\Pi_1 = \Pi_2 = \Delta \varepsilon = 0$:

$$\varepsilon_{ls} = 1.14482 \times (1 - 2.25 \times \theta^2), \tag{24}$$

$$\varepsilon_{gs} = 0.67288 \times (1 - \theta^2),$$
 (25)

$$\Delta \varepsilon_{lg} = \varepsilon_{ls} - \varepsilon_{gs} = 0.47194 - 1.903 \times \theta^2 .$$
⁽²⁶⁾

Equations (15-18,20) are applied to fragile Liquids 1 and 2 at the reduced temperature $\theta_{Br-} = \theta_{LL} = (-0.1633)$ where $\Delta \varepsilon_{lg} = 0$ with $\theta_g = -0.20305$ and the critical free energy barrier in Eq. (21) is infinite. The coefficient (a) in Eq. (15) is equal 0.97 leading to ΔC_p (θ_{LL}) =29 J/K/mol

calculated with a liquid heat capacity of 75.36 J/K/mol at T_m , $\Delta H_m = 6000$ J/mol, and $C_p \cong 104.36$ J/K/mol. The enthalpy coefficients of fragile Liquid 1, fragile Liquid 2 and Phase 3 are given in Eqs. (27,28,29):

$$\varepsilon_{ls} = 1.80304 \times (1 - 6.336 \times \theta^2), \tag{27}$$

$$\varepsilon_{as} = 1.69543 \times (1 - 4.357 \times \theta^2), \tag{28}$$

$$\Delta \varepsilon_{lg} = \varepsilon_{ls} - \varepsilon_{gs} = 0.10762 - 4.0366 \times \theta^2.$$
⁽²⁹⁾

The coefficient a = 0.97 leads to a minimum enthalpy coefficient $\Delta \varepsilon_{lg} (\theta_{0m}) = -0.52945$ in Eq. (29) and along FG in Figure 1 for $\theta_{0m}^2 = 0.15783$. The temperature T_{0m} is equal to 164.6 K in good agreement with a VFT temperature of water equal to 168.9 K [82]. The fragile Phase 3 coefficient $\Delta \varepsilon_{lg0}$ is equal to 0.10762 in Eq. (29) and along AB in Figure 1. Then, the latent heat coefficient for the glacial phase formation must be (-0.52945+0.10762 = -0.421) along CD in Figure 1 while the strong Phase 3 coefficient $\Delta \varepsilon_{lg}$ becomes equal to 0.421 along DE [38]. All these enthalpy coefficient changes lead to a strong glacial phase having a minimum enthalpy coefficient $\Delta \varepsilon_{lg} = -0.37382$ along HI when $\varepsilon_{ls} = 0$ at $\theta = -2/3$.

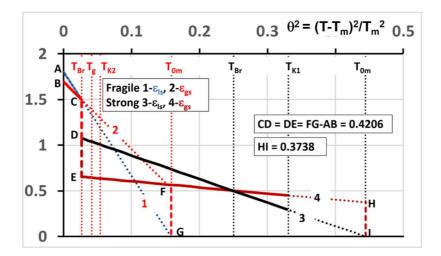


Figure 1: Strong and glacial phase formation from fragile liquids 1 and 2 at $\theta_{LL} = -0.1633$. Enthalpy coefficients ε_{ls} and ε_{gs} of fragile and strong liquids 1 and 2 versus $\theta^2 = (T-T_m)^2/T_m^2$. The enthalpy coefficient minimum $\varepsilon_{ls} = 0$ of the strong Liquid 1 at the point I

is equal to that of the fragile Liquid 1 at the point G. Those of fragile and glacial Phases 3 are $\Delta \varepsilon_{lg} = -0.529$ along FG and $\Delta \varepsilon_{lg} = -0.37382$ along HI respectively.

3.2. Heat capacity and entropy of supercooled water

The heat capacity of supercooled Phase 3 equal to $d(\Delta \epsilon_{lg})/dT \times \Delta H_m$ using the derivatives of Eq. (26,29) is represented in Figure 2, added to those of hexagonal and cubic ices from the Kauzmann temperature $T_{K1} = 119.8$ K up to T_m [3,9]. The experimental results are plotted around T_g [3] and above T_{LL} [9,10,13]. The total heat capacity is plotted from 100 K to T_m . There is a rough agreement with the specific heat values obtained by deducing the contribution of interfacial water at T_g and around T_{LL} and using water in a confined space of 3.3 nm [9,51,53]. The heat capacity change at T_{LL} is equal to 58.6 J/K/mol in Figure 2. The derivative of the enthalpy coefficient difference between Eqs. (27) and (24) and multiplying by $\Delta H_m = 6000$ J/mole leads to a comparable change of 63.5 J/K/mol characterizing a second-order phase transition by heating.

The heat capacity of water is known down to 227 K. Some experimental points are represented in Figure 3 [9-13]. The line joining the experimental points is a polynomial of 5th order leading to $\Delta C_p = 0.25 \text{ JK}^{-1}\text{mol}^{-1}$ instead of 0 at T = 273.14 K and 29.1 instead of 29 J/K/mole at T = 228.54 K. The ΔC_p of Phase 3 represented in Figures 2 and 3 is given by the derivative $d(\Delta \epsilon_{lg})/dT$ of Eq. (29) multiplied by the melting enthalpy ΔH_m and is equal to zero at T_m. The gray area in Figure 2 is the water enthalpy that is not involved in the enthalpy of Phase 3. The heat capacity of Phase 3 and water are not equal because Phase 3, is not yet "ordered" when water is cooled for the first time after vapor condensation.

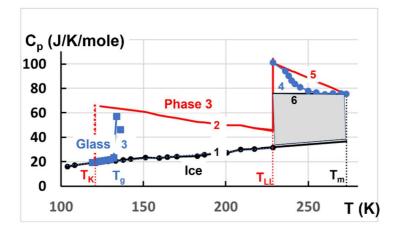


Figure 2. Phase 3, hexagonal ice, and experimental [3,9,13] heat capacities of supercooled water. 1- Ice; 2- Phase 3; 3- Experimental points [3]; 4- Experimental points [9,13]; 5-"Ordered" Phase 3; 6- Excess of water heat capacity above T_{LL}. Gray area: enthalpy excess of water as compared to that of "ordered" Phase 3 between 5 and 6.

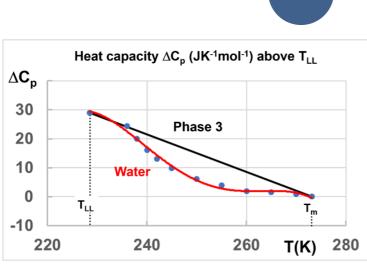


Figure 3. Heat capacity of "disordered" Phase 3 [9,13]. "Ordered" Phase 3 is formed along Phase 3 line and is not yet formed on the line of experimental points.

The enthalpy coefficient $\Delta \varepsilon_{lg}$ being 0.10762 at $\theta = 0$ in Eq. (29), its value at $T_{K2} = 122.4$ K, the temperature of the underlying first-order transition temperature without latent heat, is (-0.10762) as shown in Figure 4.

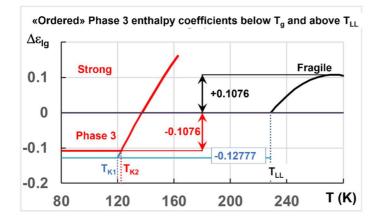


Figure 4: Enthalpy coefficients of "ordered" liquid Phase 3. There is a difference of 0.9924 between ε_{gs} and ε_{ls} values of fragile and strong phases 3 leading to $\Delta \varepsilon_{lg} = 0$. $\Delta \varepsilon_{lg} = -0.12777$, and $\Delta \varepsilon_{lg} = -0.10762$, the enthalpy coefficients at the Kauzmann temperature T_{K1} and at T_{K2} respectively.

The fragile Phase 3 entropy between T_m and T_{LL} is -2.658 J/K/mole using Eqs. (22,29) when it is "ordered" while the 'experimental' entropy variation between T_{LL} and T_m along Line 1 in Figure 5 is evaluated at equilibrium as equal to -1.5949 J/K/mole from specific heat measurements of water when Phase 3 is not formed. The calculated entropy of the strong liquid along Line 3 at T_{LL} is (-1.2532) J/K/mole using Eq. (22). There is a weak difference of 0.3417 J/K/mole between the prediction and the entropy extrapolated from heat capacity measurements

[13]. It can be attributed to an excess of about 2 % in the heat capacity evaluation. The Phase 3 entropy is fixed as equal to the calculated value (-1.2532) J/K/mole at T_{LL} in Figure 5, and equal to $\Delta S_m = 21.967$ J/K/mole from its Kauzmann temperature $T_{K1} = 119.8$ K to $T_m = 273.14$ K. There are entropy and enthalpy differences between those of "ordered" Phase 3 equal to (-1.2532+2.658) = 1.405 J/K/mole and $1.405 \times T_{LL} = 321$ J/mole respectively. A weak pressure reduces this difference and leads to a small "critical" pressure as already proposed [21].

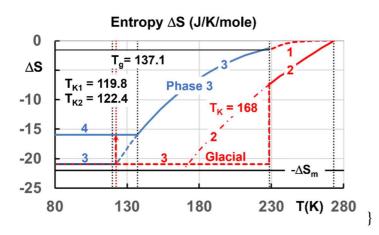


Figure 5: Entropy ΔS of various phases. 1- "Experimental" contribution of "disordered" Phase 3 during the first cooling down to $T_{LL} = 228.54$ K; 2- Water entropy given by Eq. (31) without including contribution N°1; its extrapolated Kauzmann temperature around 168 K; 3- Water transformation at T_{LL} during the first cooling giving rise to the glacial phase LDA that remains liquid with its minimum entropy $\Delta S = -20.967$ J/K/mole; 4- A first-order transition without latent heat at $T_{K2} = 122.4$ K inducing "ordering" and vitreous solid by reinforcing enthalpy and density from Line 3 to Line 4; the glass phase, its $T_g = 137.1$ K and the transition without latent heat of Phase 3 at T_{LL} during heating; the Kauzmann temperature $T_{K1} = 119.8$ K of Phase 3 with its entropy $\Delta S_m = -21.967$ J/K/mole equal to that of ice.

The first-order transition at T_{LL} from Line 2 to Line 3 leads to the minimum entropy phase as expected from the glacial phase formation rule and equal to $\Delta S = -20.967$ J/K/mole as shown in Figure 5. The entropy variation at T_{LL} is $0.529 \times \Delta H_m/T_{LL} = 13.888$ J/K/mole with a latent heat equal to FG in Figure 1. The water entropy at T_{LL} along Line 2 is expected to be equal to (-20.967+13.888 = -7.079) J/K/mole in agreement with the experimental-entropy evaluation in Chap. 3.3. Applying Eq. (10) to the fragile liquid 2 with $\Delta \epsilon = 0.529$ and $\epsilon_{gs0} = 1.69543$ in Eq (28) predicts a glass transition temperature higher than T_m . The glacial phase along Line 3 having an entropy still lower remains a liquid below T_{LL} due to the absence of homogeneous

nucleation temperature between T_{LL} and T_m . A glass phase is expected to be formed at $T_2 = 128$ K in this strong liquid along Line 3 during this first cooling as predicted by Eq. (10) using its enthalpy coefficient $\varepsilon_{gs0} = 0.67288 - 0.10762 = 0.56626$ and $\Delta \varepsilon = 0$ instead of that of fragile liquid. There is no enthalpy change at the homogeneous nucleation temperature $T_2 = 128$ K associated with a glass formation. Enthalpy, entropy and specific heat of glacial phase and of Phase 3 are equal, remain unchanged during this first cooling and are only increasing during subsequent heating at 122.4 K up to Line 4 through a first-order transition without latent heat. Further cooling from liquid Phase 3 gives rise to glass Phase 3 along Line 4 with its underlying first-order transition without latent heat at $T_{K2} = 122.4$ K and its glass transition at 137.1 K as already shown for many other glasses [38]. The glass phase below $T_g = 137.1$ K along Line 4 in Figure 5 cannot be attained by the first cooling and is induced by a second cooling because liquid Phase 3 is now "ordered". This point is emphasized in Chap. 7 entitled 'Origin of "order" in Phase 3'.

3.3 The water transformation by first cooling below T_{LL} replaced by Phase 3 formation at T_{LL} = 228.54 K during further cooling.

The heat capacity of water represented by the difference between Line 6 and Line 1 in Figures 2 and 3 is obtained in Eq. (30) by substracting the ice heat capacity from $4.18 \times 18 = 75.24$ J/K/mole:

$$\Delta C_p = -66.93 + 0.1051 \times T \pm 1(\frac{\frac{J}{K}}{mole}), \tag{30}$$

The associated entropy ΔS is given by Eq. (31):

$$\Delta S = 0.1051(T_m - T) - 66.93 \operatorname{Ln}\left(\frac{T_m}{T}\right) \pm 0.18 \left(\frac{\frac{J}{K}}{\text{mole}}\right),\tag{31}$$

leading to $\Delta S = -7.245 \pm 0.18$ J/K/mole for the entropy of Line 2 in Figure 5 at T_{LL} = 228.54 K in good agreement with $\Delta S = 7.079$ J/K/mole calculated in Chap. 3.2. The entropy of ice would be attained at a Kauzmann temperature of 168 K far above T_g = 137.1 K in the absence of first-order transition at T_{LL}. Water undergoes a transition with latent heat at T_{LL} during the first cooling while Phase 3 gives rise to a second-order phase transition at T_{LL} during heating because the negative latent heat of the first-order transition is cancelled by the positive latent heat due to Phase 3 as shown in Part 3.4.

3.4. Characteristic temperatures of Phase 3 enthalpy

The second-order transition under Laplace pressure in confined space, also occurs at $T_{LL} = 228.54$ K, $\theta_{LL} = -0.1633$, with $T_m = 273.14$ K [9]. The two reduced temperatures θ_g and θ_{LL} where $\Delta \epsilon_{lg}$ in Eq. (20) is equal to zero with $\Delta \epsilon = 0$, and $\Pi_1 = \Pi_2 = 0$ cannot depend on pressure because there is no initial volume difference there. In the fragile state of liquids (Phase 3 being "ordered"), these two reduced temperatures $\theta_{LL} = \theta_{Br-} = -0.1633$ and $\theta_{Br+} = +0.1633$ are symmetrical regarding T_m in Figure 6. For $\Delta \epsilon_{lg} = 0$ above T_m , there is a compressibility minimum of bulk water at $\approx 45^{\circ}$ C where Liquid 2 and Liquid 1 have the same enthalpy coefficient [83,84].

The first-order transition of fragile-to-strong liquid at low pressure only depends on T_m with $\theta_{LL} = (-0.1633)$. The coefficients (ε_{ls}) and (ε_{gs}) of fragile liquids are equal to 1.49841 at $\theta = \theta_{LL}$, while ε_{ls} and $\Delta\varepsilon_{lg}$ of strong Liquid 1 and Phase 3 are equal to 1.07613 and 0.4212, respectively. In Figure 6, the LLPT at $T_{LL} = 228.54$ K and room pressure is not accompanied (during heating) by a latent heat. Strong liquid Phase 3 is transformed into "ordered" fragile liquid Phase 3 above T_{LL} which is superheated above T_m and finally "melted" at $\theta_{n+} = 0.08108$ using Eq. (5). As already shown [20-23,51], a first-order transition at T_{LL} occurs during cooling, producing the transformation of high-density Liquid to low density Liquid in the no man's land.

The enthalpy coefficients in Figure 6 of Liquid 1 on line 1, Liquid 2 on line 2, Phase 3 on line 3, glass phase on line 4 and glacial phase on line 5 are plotted as a function of θ from -0.7 to zero using Eqs. (24-29). The characteristic temperatures in Kelvin are $T_{0m} = 91.05$, $T_{K1} = 119.8$, $T_{K2} = 122.40$, $T_g = 137.12$, $T_{LL} = 228.54 = T_{Br-}$, $T_{n+} = 250.99$, $T_m = 273.14$, $T_{n+} = 295.29$, and $T_{Br+} = 317.74$. Here, the two values of T_{n+} are considered as symmetrical from T_m , following previous determinations in other materials [64,65]. There is an enthalpy coefficient $\Delta \epsilon_{lg}$ equal to zero corresponding to the glass phase along Line 4 with $T_g = 137.12$ K. The enthalpy coefficients of strong Liquids 1 and 2 are equal to 0.506 at T_g and those of fragile liquids 1 and 2 to 1.49841 at T_{LL} .

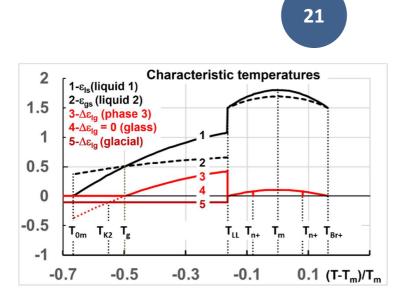


Figure 6: Enthalpy coefficient variation versus $\theta = (T-T_m)/T_m$ and characteristic temperatures: T_{0m} , T_{K2} , T_g , T_{LL} , T_{n+} , T_m , T_{n+} , T_{Br+} of Liquids 1 and 2 and Phase 3. $\Delta \varepsilon_{lg} = (-0.10762)$ the lowest enthalpy coefficient of glacial phase along line 5.

The homogeneous nucleation temperatures T_{n+} of fragile Phase 3 given by Eq (5) have not been observed, up to now, due to crystallization of Phase 3. The second temperature $T_{n+} = 250.99$ K could lead to a transition toward the thermodynamic equilibrium without "ordered" Phase 3 and/(or) to a nucleation of "ordered" Phase 3.

The minimum enthalpy in Eq. (24) is equal to $(-0.37382 \times \Delta H_m)$ for $\varepsilon_{ls} = 0$ at $\theta = \theta_{0m} = -2/3$ without imposing any entropy constraint related to the Kauzmann paradox [85], as shown in Figures 1. The available enthalpy below T_g is equal to about 1640 J/mole using the crystallization enthalpy near this temperature [3]. This minimum enthalpy cannot be attained with enthalpy considerations because the calculated crystal enthalpy difference of 1402 J/mol and the experimental value are much smaller than $0.37382 \times 6000 = 2243$ J/mol. The available enthalpy between T_K and T_g is much smaller [3,51,53].

3.5. Application of the formation rule of glacial phases to the HDA-LDA transformation at normal pressure.

A glass transition temperature of HDA has been observed around 116 K under normal atmospheric pressure [56]. An isothermal and sharp enthalpy relaxation has been previously obtained at the same temperature [86] and attributed to the formation of an ultrastable glass phase [53] having a lower enthalpy than that of the glass phase. High-density amorphous ice is still seen as simply a "derailed" state along the Ice I to Ice IV pathway instead of the pure state of HDG [57,58]. The transformation of Ice Ih at 3 kbar when compressed slowly at 100 K,

collapses to distorted, tetrahedrally bonded Ice IX while the HDA phase is obtained during a fast compression. These last experiments confirm that HDA and HDG can be a "derailed" state along the ice I to another ice form pathway [59].

The lowest enthalpy of glass state is at once that of the glacial phases of fragile liquids and of HDG as shown in Figures 1 and 6. The pure HDG entropy without "derailed states" is equal to $(-20.967+0.37382\times6000/179.08 = -8.442)$ J/K/mole below its T_g= 116.9 K while its coefficient $\Delta \varepsilon_{lg}$ is given in Eq. (32) using Eqs. (13,14):

$$\Delta \varepsilon_{lg} = \varepsilon_{ls} - \varepsilon_{gs} = 0.62646(1 - 1.6708 \times \theta^2) - 0.42211(1 - \theta^2) = 0.20435 - 0.62458 \times \theta^2.$$
(32)

The minimum enthalpy coefficient of HDG is $\Delta \epsilon_{lg} = -0.16947$ for $\theta_{0m}^2 = 0.59852$ in Eq. (32), while that of the low-density glacial and glass phase (LDG) is $\Delta \epsilon_{lg} = (-0.37382)$ for $\theta^2 = 4/9$ in Eq. (26). Eq. (32) obeys the formation rule of the glacial phase (0.37382-0.16945 = $\Delta \epsilon_{lg0} = 0.62646-0.42211 = 0.20435$) [38]. The HDA and LDA enthalpy coefficients are represented in Figure 7 as a function of θ^2 in the absence of a glass transition. The HDA transition temperature is much smaller than 137.12 K and equal to $T_g = 116.9$ K for $\Delta \epsilon_{lg} = 0$ in Eq (32) and in Table 1.

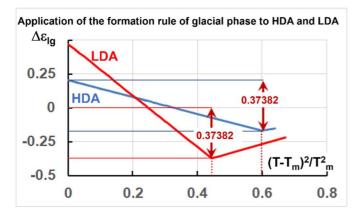


Figure 7: Application of the glacial-phase formation rule to the transformation HDA-LDA in the absence of glass transition. LDA and HDA enthalpy coefficients given by Eqs. (26,32) versus θ^2 . The minima occur for $\theta = \theta_{0m}$ leading to $\varepsilon_{ls} = 0$ as shown in Figure 1.

The HDA entropy coefficient ΔS in J/K/mole from T_{LL} to T of "derailed" states HDA and HDG is plotted in Figure 8 along Line 1 with the transformation temperature HDA–LDA occurring

at $T_{n-} = T_{01} = 135.1$ K given by Eq. (10) and the latent heat coefficient $\Delta \epsilon = 0.16947$, $\epsilon_{gs0} = 0.42211$, $\Pi_2 = 0$, and $\theta_{0g}^2 = 1$ leading to $\epsilon_{gs} = 0.3143$ in Eq. (32). The first-order transition at T_{01} occurs near the glass transition temperature of the glacial Phase 3 (of LDG).

"Derailed" states are predicted using Eqs. (13,14,20), fixing Tg at 111.8, 112.2, 113.5, 114 and 116.9 K and building the corresponding glass phase giving rise to a glacial phase, varying θ_{0m}^2 , (ε_{gs0}) being given by Eq. (13) using $\theta_{0g}^{-2} = 1$ and θ_{0m}^{-2} , $\Delta \varepsilon_{lg0} = \varepsilon_{ls0} - \varepsilon_{gs0}$, with ε_{ls0} determined by Eq. (14). The formation rule of glacial phase being applied, the sum of $\Delta \varepsilon_{lg0}$ and $\Delta \epsilon$ is equal to 0.37382 for each value of T_g as shown in Table 1. The characteristic parameters are used to predict the entropy of these states below Tg using Eq. (22). "Derailed" HDG phases have an entropy ΔS from T_{LL} to T given in Table 1 after the transformation of LDA-HDA under pressure which is only 12% or less, smaller than that of pure HDA. HDA has minimum values of Tg and T01 equal to 111.8 K and 127.7 K when the LDA entropy is initially equal to that of ice at the beginning of the transformation under pressure. The enthalpy coefficient difference $\delta(\Delta S)$ associated with the formation of orientational disorder [57,58] in HDG (or of melted nanocrystals under pressure and composite phases) is weak. The parameters given in Table 1 for $\delta(\Delta S) = 0$ assumes that LDG has an entropy equal to that of crystals (-21.967) J/K/mole before its transformation under pressure in glass ice with an entropy $\Delta S = (-8.189)$ J/K/mole = (-21.967+12.525+1.2532) of HDG; 12.525, the glacial phase formation entropy = $0.37382 \times 6000/T_g$ with $T_g = 179.08$ K and -1.2532 the entropy origin at T_{LL} . The LDA entropy depends on the time used to form the glacial phase as already observed for triphenyl phosphite [44]. The processing time increases the nanocrystal fraction (1-f) in LDA before its transformation in HDA. The weak difference of pure HDG with that of vitreous ice equal to 1 J/K/mole and decreasing in each composite as shown in Table 1, is used to evaluate the fraction f of LDG leading to the same entropy variation. The specific heat jump $\Delta C_p(\theta_g) =$ $d(\Delta \epsilon_{lg})/dT \times \Delta H_m$ is predicted as varying from 15.7 J/K/mole to zero for 111.8 < T_g < 116.9 K in good agreement with the experimental observations [56-58]. The specific heat jump does not exist at $T_g = 111.8$ K because LDG, having an entropy equal to that of ice before its transformation in HDG, is only characterized by its latent heat of transformation $\Delta \epsilon \times \Delta H_m$.

The experimental transformation temperatures T_{01} of HDG-LDG are indicated in Figure 8 and correspond to latent heat coefficients $\Delta\epsilon$ calculated with Eq. (10) in agreement with experimental observations. The entropy behavior confirms the possible existence of orientational disorder of water molecules in HDA or the presence of melted nanocrystals in

composite phases [57,58]. The composite character of HDA increases, when the samples of HDA are too slowly prepared and are annealed under a weak residual pressure [56].

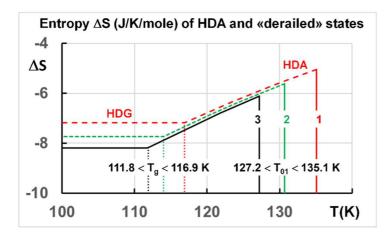


Figure 8: Entropy Δ S in J/K/mole from T_{LL} to T of "derailed" states HDA and HDG. 1- Pure HDG with Δ S = -7.18 J/K/mole below T_g = 116.9 K, T₀₁ = 135.1 K. 2- "Derailed" state with T_g = 114 K, Δ S =-7.73 J/K/mole and T₀₁ = 130.7 K. 3- Entropy Δ S = -8.18 J/K/mole; minimum of T₀₁ = 127.2 K

Table 1. Glass transition temperature T_g, entropy, heat capacity jump at various T_g of HDG containing "derailed" states

$\mathbf{T}_{\mathbf{g}}$	$\mathbf{\epsilon}_{\mathrm{gs0}}$	θ_{0m}^{-2}	$\Delta \epsilon_{ m lg0}$	ΔC _p	ΔS	$\delta(\Delta S)$	f	f´ Δ C _p	Δε	T ₀₁	$\Delta \epsilon + \Delta \epsilon_{lg0}$
K				J/K/mol	J/K/mol	J/K/mol		J/K/mol		K	
116.9	0.42211	1.6708	0.20435	15.7	-7.18	1	1	15.7	0.16947	135.6	0.37382
114	0.38167	1.7037	0.21617	16.3	-7.73	0.45	0.45	7.3	0.15764	130.7	0.37381
113.5	0.37504	1.7093	0.21819	16.4	-7.82	0.37	0.37	6.1	0.15563	130	0.37382
112.2	0.35519	1.727	0.2243	16.7	-8.1	0.08	0.08	1.3	0.14952	127.9	0.37382
111.8	0.34964	1.7322	0.22603	16.8	-8.18	0	0	0	0.14779	127.7	0.37382

3.6. The weak jumps of HDA, LDA and Phase 3 heat capacity at various T_g

A sharp glass transition has been observed as shown in Figure 2 with samples of 0.6 g obtained by vapor deposition with a deposition rate of 0.032 g/h [3]. A high heat capacity jump to liquid Phase 3 is expected after vapor deposition when the film is very thick. High jumps are observed for molecular and ionic solutions in which the majority component is water [87]. The surface effects increase the glass transition and reduce the jump height.

The Oguni group used measurements on water in nanoporous media of different pore sizes to eliminate crystallization and to separate the properties of "surface" water from those of "internal" water. The "internal" component shows a heat capacity equal to zero below about 150 K and a progressive increase with temperature due to the distribution of local Laplace pressures up to the second-order phase transition at T_{LL} , while the "surface" component has a glass transition near 175 K [9,88].

The vapor deposition is also used to grow multiple nanoscale films of 50 nm thickness alternated with benzene and methanolic films of similar dimensions [6]. The glass transition is now $T_g \cong 179$ -180 K because the surface effects could stabilize HDA [51,53]. These results are confirmed on films having a thickness varying from 16 to 110 nm [7]. Using $T_g = 179$ K ($\theta_g = -0.34437$, $T_m = 273.14$ K), the enthalpy coefficient ϵ_{gs} in Eq. (32) is increased by a constant value of $\Delta\epsilon$ in Eq. (10) leading to $T_g = 179$ K under surface pressure on the thin film. The derivative of the enthalpy coefficient $\Delta H_m \times d(\Delta \epsilon_{lg})/dT$ of HDA given in Eq. (32) leads to a heat capacity jump at T_g of 9.4 J/K/mole. The measured value is about 6.5 J/K/mole at $T \cong 180$ K using heating rates of 3×10^4 K/s [7] at the boundary of the appearance of an exothermic enthalpy associated with crystallization that tends to mask the endothermic enthalpy.

4. Application to water under pressure

4.1. The line of first-order transitions at $T_{LL} = 0.8367 \times T_m$ for P < 0.017 GPa

At normal pressure, there are entropy and enthalpy differences of 1.405 J/K/mole and 321.1 J/mole ($\Pi = 0.0535$) at θ_{LL} between fragile and strong Phase 3. A "critical" pressure of 0.0172 GPa = (0.0535×6000/18×0.96×10⁶ + P₀) reduces this difference to zero, assuming a density of 0.96 g/cm³ [21,89] in agreement with another theoretical prediction of 0.018 GPa [21].

A negative pressure pushes the glacial phase enthalpy toward that of crystal. The enthalpy coefficient difference at room pressure is 0.01332. Consequently, a negative pressure of (\cong - 0.004 + P₀ = -0.0039) GPa crystallizes the glacial phase at 273.44×0.8367 = 228.78 K or creates a "derailed" state or a composite LDA-crystals for -0.0039 < P < 0 GPa.

The C_p increase below T_m proves that the LLPT at T_{LL} is present at normal pressure. The higher limit of the line $T_{LL}(P)$ occurs for P = 0 with the formation of a pure LDA without nanocrystal.

4.2. The homogeneous nucleation temperatures of strong liquids under pressure

Pressure moves all the curves represented in Figure 6 along the vertical axis without changing the value of θ_{Br} . The homogeneous nucleation temperatures T_1 and T_2 in Figure 9 are calculated as a function of Π_1 and Π_2 with Eqs. (10,12), $\Delta \epsilon = 0$ and $T_{Br} = 137.12$ K. The homogeneous nucleation temperature T_1 of strong Liquid 1 vanishes at $\theta_{LL} = -0.1633$ for $\Pi > 0.85523$ because T_1 cannot be larger than T_m , while T_2 of Liquid 2, is larger than T_{LL} and vanishes for $\Pi_2 = 1.32713$. The supercooled water becomes a strong liquid above $\theta_{LL} = -0.1633$ for $\Pi_2 \approx 0.85523$ ($P \cong \Pi_2 \Delta H_m/V_m = 0.31$ GPa with $V_m = 16.6 \times 10^{-6} \text{ m}^3/\text{ mole}$) up to $\Pi_2 = 1.32713$ ($P \cong 0.55$ GPa). The two strong liquids cannot crystallize above 0.55 GPa in the same ice phase. They give rise to HDG for 0.31 < P < 0.55 GPa below $\theta_g = -0.34437$ deduced from Eq. (10) with $\Pi_2 = 0.37382$, $\theta_{0g}^2 = 1$, $\epsilon_{gso} = 0.67288$ and $\Delta \epsilon = 0$.

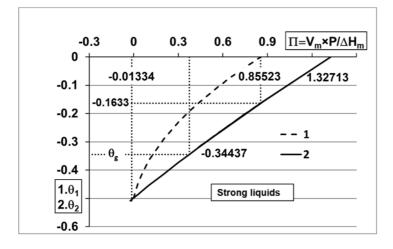


Figure 9. Phase diagram of supercooled water and strong liquids under pressure. Curves numbered from 1 to 2: 1– Reduced homogeneous nucleation temperature (θ_1) of strong Liquid 1 vs. enthalpy coefficient Π induced by pressure P; 2– Reduced homogeneous nucleation temperature (θ_2) of strong Liquid 2 vs. enthalpy coefficient Π induced by pressure P. $\theta_{LL} = (-0.1633)$ for $\theta_1 = 0$ and $\theta_2 = (-0.1633)$.

4.3. The homogeneous nucleation temperatures of fragile liquids under pressure

The homogeneous nucleation reduced temperatures θ_1 and θ_2 of fragile liquids are calculated as a function of Π_1 and Π_2 with Eqs. (10,12) and represented in Figure 10. The highest reduced nucleation temperatures θ_1 and θ_2 are equal to zero ($T_1 = T_2 = T_m$) for $\Pi_1 = 0.19698$ and $\Pi_2 =$ 0.3046 respectively while the lowest are always present. These two characteristic pressures equal to about 0.104 and 0.063 GPa have for consequences that Liquids 2 and 1 do not

crystallize above θ_{LL} for P > 0.104 GPa under rapid cooling. There is perhaps an opportunity to observe the glass transition at θ_{LL} without crystallization applying pressures with 0.104 < P < 0.55 GPa after an initial cooling below θ_2 (P). At negative pressures, there is crystallization near θ_{LL} [90].

The temperatures θ_1 and θ_2 are equal to $\theta_{LL} = -0.1633$ for $\Pi = 0.01168$ (P $\cong 0.0035 + P_0 \cong 0.0036$ GPa) in Figure 10. A new glass transition temperature appears in the fragile state above the initial $\theta_g = -0.20305$ because the pressure induces an enthalpy coefficient equal to 0.01168, added to ε_{ls} and ε_{gs} , leading to $\Delta \varepsilon_{lg} = 0$ at θ_{LL} . Second glass transition temperatures are also observed in stable glasses prepared by vapor deposition because the same enthalpy excess coefficient $\Delta \varepsilon$ is added during a rapid heating to the coefficients ε_{ls} and ε_{gs} of fragile Liquids 1 and 2, obeying Eq. (10) [91 and references therein].

The reduced temperatures θ_1 and θ_2 are larger than $\theta_{LL} = -0.1633$ for $0.01168 < \Pi < 0.19698$ without changing the glass transition temperature which occurs at θ_{LL} for $\Delta \varepsilon_{lg} = 0$. The first-order glass transition temperature θ_{LL} (Π) = -0.1633 still exists for 0.01168 < $\Pi < 0.85523$ after cooling and reheating, and is higher than the formation temperature of the glacial phase for 0.017 < P < 0.31 GPa and accompanied by a heat capacity jump of 29 J/K/mole.

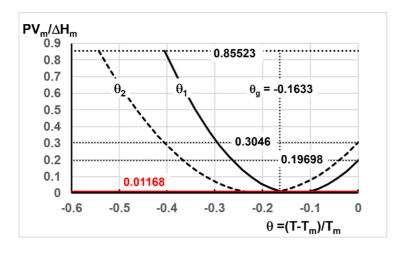


Figure 10. Homogeneous nucleation temperatures θ_1 and θ_2 of fragile Liquids 1 and 2. Line of glass transitions $\theta_{LL} = \theta_g = -0.1633$. The upper limit $\Pi = 0.85523$ for the first-order transition fragile-to-strong liquids only acting after the first cooling to low temperatures under pressure followed by reheating. Line $\Pi = 0.01168$ above which $\theta_g = -0.1633$.

4.4. The first-order transformations for $0.0535 < \Pi < 0.85523$ (0.017 < P < 0.31 GPa).

The negative enthalpy coefficient of fragile Phase 3 under pressure is plotted in Figure 11 as a function of θ using Eq. (29) and deducing 0.0535 to obtain $\Delta \epsilon_{lg} = 0$ under a pressure of 0.017 GPa. There is a jump of $\Delta \epsilon_{lg}$ from -0.0535 to zero for $\Pi_1 = 0.0535$ at $\theta_{LL} = -0.1633$. The first-order transition reduced temperature decreases under pressure and occurs at each reduced temperature θ_{sg} , where ($\Delta \epsilon_{lg} + \Delta \Pi_1$) = 0 for each value of $\Delta \Pi_1 = \Pi_1 - \Pi_2 = -\Delta \epsilon_{lg}$. A line of first-order transitions is expected because there is a dependence of the isothermal compressibility toward a critical point T_s under various pressures [54]. The extrapolated values are T_s = 175 K for P = 0.19 GPa and T_m = 254 K; T_s = 192 K for 0.15 GPa and T_m = 259.1 K; T_s = 212 K for 0.1 GPa and T_m = 264.4 K; T_s = 224 K for P = 0.05 GPa and T_m = 269.1 K. The corresponding melting temperatures obey the Clausius-Clapeyron law dP/dT_m = 0.0134 at low pressure and Eq. (33) at pressure less than 0.5 GPa [92]:

$$T_m(K) = 557.2 - 273 \exp(\frac{(300 + P(MPa))^2}{2270000}).$$
(33)

These temperatures T_m are used in Figure 11 to determine θ , and $\Delta \varepsilon_{lg}(\theta) = \Delta \Pi_1 = \Pi_1 - \Pi_2$ in agreement with the model. The upper limit of the first-order transition line is 0.31 GPa ($\Pi = 0.85523$) because the enthalpy coefficient of fragile Phase 3 cannot be lower than (-0.42183) in Figure 1 below 154.7 K ($T_m \cong 235.6$ K). The boundary separating the glass transition temperatures of fragile liquids and those of HDA is found at $\theta = -0.34338$ for $\Delta \varepsilon_{lg} = -\Delta \Pi_1 = -0.42183$ and is very close to the reduced glass transition of HDA under pressure at $\theta_g = -0.34437$. The enthalpy coefficient $\Delta \varepsilon_{lg}$ of the glacial phase is given by a constant added to Eq. (26) in order to obtain $\Delta \varepsilon_{lg} = 0.42183$ at the end of the first-order transition. The point of transformation observed at 215 K for P = 0.1 GPa also agrees with these predictions [55].

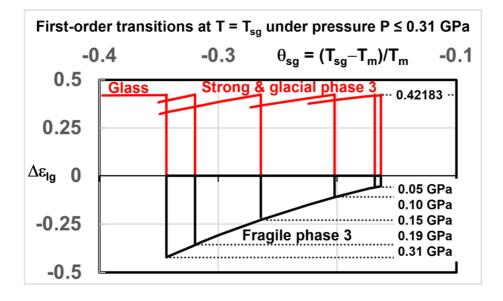


Figure 11. First-order transitions from the fragile glass phase at normal pressure toward the glacial phase $\Delta \varepsilon_{lg}$ under pressure 0.018 < P < 0.31 GPa: Enthalpy coefficients ($\Delta \varepsilon_{lg} + \Delta \Pi_1$) = 0 at the starting temperature T_{sg} of first-order transitions under pressure P with $\Delta \varepsilon_{lg}$ = (Eq. (29) - 0.0535). The end of the first-order transition at $\Delta \varepsilon_{lg}$ = 0.42183 belonging to the glacial phase under pressure. The line ($\Delta \varepsilon_{lg} + \Delta \Pi_1$) = 0 of fragile and strong glass phases. $\Delta \varepsilon_{lg}$ varying from (-0.42183) to 0.42183 for θ = -0.34338 and P = 0.31 GPa. $\Delta \varepsilon_{lg}$ varying from zero to 0.42182 for θ = -0.1633 and P \cong 0.0001 GPa as described in Figure 6.

4.5. The first-order transformations for $0.85523 < \Pi < 1.32713$ (0.31 < P < 0.55 GPa)

High pressure applied to ice samples followed by complete decompression induces LDA which has a density and, consequently, an enthalpy close to that of ice. The melting temperature (T_m) is strongly decreased under pressure. The compression of LDA transforms it into HDA at a well-defined pressure (P). This sharp transformation is a first-order transition occurring at (T_{sg}) defined in Eq. (23) and represented in Figure 12. The volume change (δV_2) leading to the glacial phase equal to $0.2-0.22 \times 10^{-6}$ cm³/g does not depend on the pressure (P) [16,18].

The glacial phase transition of strong liquid 2 under atmospheric pressure is $\theta_g = -0.34437$ given by Eq. (10) with $\varepsilon_{lg0} = 0.67288$, $\Pi_2 = 0$, $\theta_{0g}^2 = 1$ and $\Delta \varepsilon = 0.37382$ following the formation rule of glacial phase with $\Delta \varepsilon = HI$ in Figure 1. The enthalpy coefficient $\Delta \varepsilon_{lg}$ (θ) of Phase 3, initially equal to 0.24627 along Line 2 at θ_g , is equal to zero at the departure of the first-order transition under pressure. Consequently, $\Delta \varepsilon_{lg0}$ in Eqs. (20,23,26) is replaced by ($\Delta \varepsilon_{lg0} - E = 0.22567$) with E = -0.24627 and gives rise to the enthalpy coefficient of glacial phase on Line 4. The pressure induces an enthalpy coefficient change $\Delta \Pi_1$ transforming Line 4 in Line 3 respecting $\Delta \varepsilon_{lg} + \Delta \Pi_1$ = 0 in Figure 12 at the departure of the first-order transition and finally leading to $\Delta \varepsilon_{lg} = 0.37382$ on Line 1. The enthalpy coefficient variation $\Delta \Pi_2 = 0.37382$, respects the glacial phase formation rule and leads to a constant volume variation. The first-order glass transition occurs at various $T_g = 0.65563 \times T_m(P)$ during reheating under pressure and leads to the liquid enthalpy coefficient for each value of P.

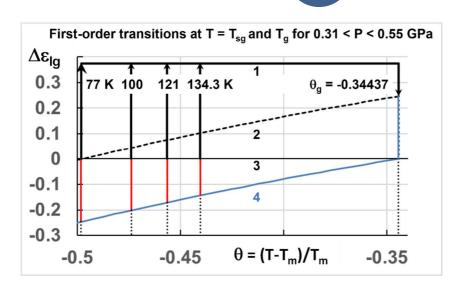


Figure 12. Enthalpy coefficients $\Delta \varepsilon_{lg}$ at the starting temperature T_{sg} of first-order transitions under pressure P and at the end of the transition. $\Delta \varepsilon_{lg}$ of the strong Phase 3 given by Eq. (26) along Line 2; $\Delta \varepsilon_{lg}$ given by Eq. (26) in which 0.47194 is replaced by 0.24627 along Line 4; $\Delta \varepsilon_{lg}$ = 0, departure of the first-order transition along Line 3. $\Delta \varepsilon_{lg} = 0.37382 = \Delta \Pi_2$ at the end of the transition along Line 1. Temperatures, reduced temperatures and pressures in Table 2. Lines 3 and 4 are separated by $\Delta \Pi_1$, the enthalpy coefficient difference induced by pressure at the departure of the first-order transition.

 Table 2. First-order glass-to-glass transitions under various pressures [53].

1	P (GPa)	0.55	0.45	0.38	0.32
2	T _{sg} (K)	77	100	121	134.3
3	$T_m(K)$	153.4	190	222.6	240
4	$\Delta \Pi_1$	0.24627	0.2015	0.1706	0.14329
5	θ_{sg}	-0.498	-0.47379	-0.45633	-0.44033
6	$\Delta \Pi_2$	0.37382	0.37382	0.37382	0.37382
7	θ_{g}	-0.34437	-0.34437	-0.34437	-0.34437
8	Tg	100.6	124.7	145.9	157.4

All parameters predicting these phenomena are given in Table 2 and Figure 12 [51,53]. The first-order transitions lead to HDG on Line 1 with $\Delta \varepsilon_{lg} = \Delta \Pi_2 = 0.37382$. The first-order transitions have been observed at $T_{sg} = 77$ K, 100 K, 121 K, and 133.4 K under pressure P equal to about 0.55, 0.45, 0.38, and 0.32 GPa respectively [16]. The values of $\Delta \Pi_1 = \Pi_1 \cdot \Pi_2$ are

proportional to the applied pressure. The glass phase disappears for $\Pi_2 > 1.32713$ and Eq. (23) cannot be applied for pressures P > 0.55 GPa.

4.6. All first-order transition temperatures under pressure including glass transitions

The line $P(T_{sg})$ represented in Figure 13 is continuous. The glass transition temperatures are $T_g = 0.65563 \times T_m(P)$ for HDA with $0.31 \le P \le 0.55$ GPa and $0.8367 \times T_m(P)$ for fragile glasses with $0.017 \le P \le 0.31$ GPa. The two boundaries $\theta_g = -0.34437$ and -0.34338 are not perfectly equal because the choice of thermodynamic parameters of liquids is good but imperfect. There is a good agreement between our predictions and all the experimental observations [16,55]. Another prediction of a transformation at P = 0.017 GPa looking like a critical point is confirmed [21].

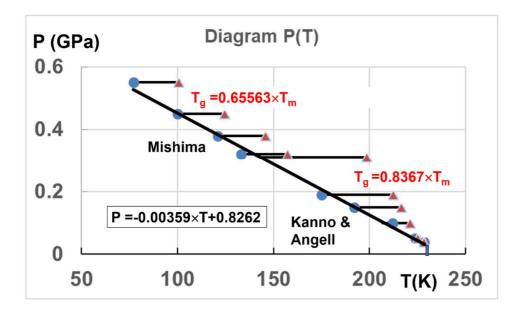


Figure 13: First-order transitions and diagrams $P(T_{sg})$ and $P(T_g)$. Circles •: The first-order transition at T_{LL} exists from 0 to 0.017 GPa. The line $P(\theta_{sg})$ starts from 0.017 GPa at $T_{LL} = 227.47$ K and has an upper limit of about 0.55 GPa at 77 K. Triangles \blacktriangle : The second reduced glass transition temperature of the fragile liquids is $\theta_g = -0.1633$ ($T_g = 0.8367 \times T_m$) for 0.0036 < P < 0.31 GPa. Those of strong LDA and HDA under pressure are $\theta_g = -0.34437$ ($T_g = 0.65563 \times T_m$) above 0.31 GPa.

5. The HDA-VHDA transformation at the homogeneous nucleation temperature T_{n+} of superheated Phase 3 for P = 0.95 GPa.

Two volume changes are observed with the increase of pressure at 125 K. The first one is the LDA-HDA transformation around 0.4-0.5 GPa as discussed in Chap. 4.5. The second volume change, corresponding to HDA-VHDA transformation, occurs under 0.95 GPa [19]. A supplementary volume reduction is obtained after decompression at 77 K and is equal to 0.09 cm^{3}/g . This transition occurs in fact above T_{m} in the strong liquid when Eq. (5) is respected for $\theta_{n+} = 0.3003$ (T_{n+} =1.3003 T_m) and is accompanied by an endothermic enthalpy equal to 0.3003 $\times \Delta H_m = 1802$ J/mol deduced from Eq. (26) [51,53]. The supplementary and theoretical volume change $\delta V = 1802/18/P = 10^{-1} \text{ cm}^3/\text{g}$ agrees with the experimental results. The melting temperature T_m of ice Ih, under 0.95 GPa, is deduced as equal to 125/1.3003 = 96 K in rough agreement with Mishima's measurements of T_m [17]. This transformation at 125 K above T_m is a LLPT. The glass state is obtained by reducing the pressure. This first-order transition above T_m corresponds to the "melting" of the "ordered" liquid Phase 3. The nucleation of this phase at $\theta_{n+} = \Delta \epsilon_{lg} = -0.3003$, expected from Eq. (3) during decompression is absent because the enthalpy excess is not recovered. All residual superclusters including their dense cores are melted because the applied pressure above 1.4 GPa induces an ice melting temperature which is much less than 125 K. The supplementary volume reduction of 0.1 cm³/g after decompression is frozen in the absence of this transition [86].

6. Enthalpy and entropy of "ordered" Phase 3 above $T_{\rm LL}$ and T_m

The thermodynamic properties of Phase 3 are now predicted above T_{LL} . The heat capacity of water which contains "disordered" Phase 3 is known and used to compare with Phase 3 properties in Figure 2 and 3. The entropy of Phase 3 below T_{LL} is represented in Figure 5 under room pressure.

6.1. Entropy coefficients around T_m .

The entropy coefficients of water and fragile and "ordered" Phases 3 are represented in Figure 14 as a function of the temperature with Eq. (22) on Lines 1 and 3 and the "experimental" entropy of water on Line 2. The "ordered" Phase 3 entropy on Lines 1 and 3 between the two first-order transitions at T_{n+} are separated by a difference corresponding to a latent heat of coefficient 0.08108 with $T_{n+} = 251$ and 295.28 K. The water entropy along Line 2 is a mixture of Liquids 1 and 2 entropies without "ordered" Phase 3 because the water at thermodynamic equilibrium results from vapor condensation. The "ordered" Phase 3 occurs at T_g . This result

raises the question of the predicted existence of fragile Phase 3 above T_{LL} and of the calculated nucleation temperatures at T_{n+} if crystallization is avoided.

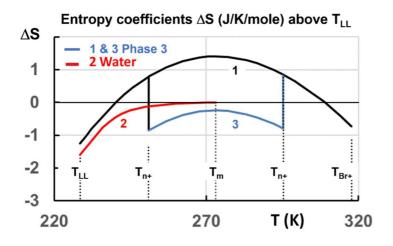


Figure 14. Entropy of water and fragile "ordered" Phase 3 between $T_{LL} = 227.88$ K and $T_{Br+} = 317.74$ K. Phase 3 entropy along Lines 1 and 3. Water entropy without superclusters along Line 2 (extrapolated from experimental values of ΔC_p (T) [13]). First-order transitions at $T_{n+} = 250$ and 295.28 K of fragile Phase 3. The calculated entropy of Phases 3 at T_{LL} is (-1.2532) J/K/mole instead of -1.59 J/K/mole for Line 2.

6.2. Enthalpy coefficients between T_{LL} and T_m

The enthalpy of fragile and "ordered" Phases 3 is represented in Figure 15 by Lines 1 and 3 with coefficients of 0.10762 and 0.02654 at T_m . The two lines 1 and 3 are separated by a difference of enthalpy coefficients equal to 0.08108. The boundaries are the two temperatures T_{n+} . "Ordered" supercooled Phase 3 is underlying from T_g up to T_{n+} . The lowest enthalpy appears at $T_{n+} = 250$ K and increases with the temperature up to (0.02654 = 0.10762-0.08108) at T_m as shown along Line 3. The "experimental" enthalpy coefficient variation of water from zero at T_{LL} to (0.06317) at T_m along Line 2 is calculated from the experimental heat capacity in Figure 3 [13]. The water enthalpy appears to be a mixture of Liquid 1 and Liquid 2 enthalpies without "ordered" Phase 3. The two Phases 3 are separated by supercooling and superheating at temperatures T_{n+} which are expected to exist in supercooled and superheated water having escaped from crystallization. These two temperatures have already been observed in other glass-forming melts [38,60,64,65]. These homogeneous nucleation temperatures of fragile liquids above T_{LL} have not been observed in water up to now and could exist after supercooling Phase 3 down to T_g and reheating above T_{LL} without crystallization if it is possible. Nevertheless, the homogeneous nucleation temperature T_{n+} of strong liquids for P = 0.95 GPa

has been already observed [19]. These temperatures T_{n+} lead to two first-order transitions at these temperatures, as indicated with arrows in Figure 14.

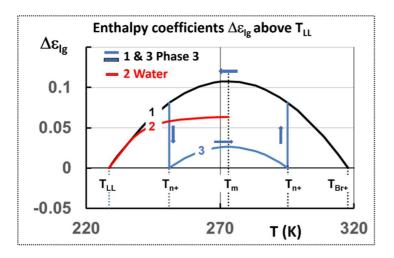


Figure 15. Enthalpy coefficient variations of water and "ordered" Phase 3 between $T_{LL} = 227.88$ K and $T_{Br+} = 317$ K. Phase 3 enthalpy along separated Lines 1 and 3. Water enthalpy without "ordered" Phase 3 along line 2. Transitions at $T_{n+} = 250$ and 295.28 K.

7. Medium-range order in liquid Phase 3

Water is transformed into a glacial phase by a first-order transition at $T_{LL} = 228.5$ K during the first cooling if crystallization is avoided as shown in Figure 5. This new phase having the lowest entropy and enthalpy remains a frozen liquid below T_{LL} down to the lowest temperatures. The glass transition is not observable during cooling because its entropy, being minimum, cannot decrease. The glacial liquid phase and Phase 3 are transformed at $T_{K2} = 122.4$ K in glass during heating, giving rise to the vitreous solid by an increase of density and entropy, accompanying the first-order transition without latent heat. Thermal fluctuations weaken the bonds and the degree of connectivity between atoms with temperature. The glass transition at 137.1 K looks like a percolation-type phase transition during heating in the system of broken bonds called configurons with formation of dynamic fractal structures above the percolation threshold and gives rise to liquid phase 3 with medium-range order [28].

The liquid Phase 3 is ordered above the temperature T_g , increases its enthalpy and its density with temperature, and superheats up to $T_{n+} = 295$ K if crystallization is avoided. A second cooling from temperatures lower than T_{n+} does not modify the medium-range order in liquid Phase 3 at temperatures lower than T_{LL} . Liquid Phase 3 is transformed into a vitreous solid at $T_g = 137.1$ K during the second cooling. The transition at $T_{K2} = 122.4$ K is underlying below T_g

during the second cooling because the strong liquid is already "ordered" thanks to the first cooling. The model of twinkling fractal theory is also compatible with the formation of solid-like clusters and the development of percolating solid fractal structures during further cooling through T_g as experimentally proved via AFM-visualization [29,31].

All atoms in ordered liquid phase 3 are organized in blocks containing many elementary superclusters. These blocks percolate and then grow at $T_2 = T_g$ during the second cooling, give rise to the glass phase, enthalpy freezing and heat capacity jump [28-30,72]. The atom number n in elementary blocks is about 102 at T_g as given in Eq. (19). New blocks are built after reheating characterized by $\Delta \varepsilon_{lg} = 0.08108$ at T_{n+} . The ratio ε_{ls} (T_g)/ $\Delta \varepsilon_{lg}$ (T_{n+}) is equal to 0.506/0.0818 = 6.24 where $\Delta \varepsilon_{lg}$ and ε_{ls} are assumed to be proportional to the Laplace pressure for high values of R and to the reverse of the supercluster radius R. Using this rough approximation, the atom number of superheated blocks could be (6.24)³ times larger than 102 and equal to 24783 before being melted at $T_{n+} = 295$ K. This number is certainly too high. Nevertheless, superheated blocks could contain several thousand atoms before being melted at $T_{n+} = 295.3$ K.

After their melting, these critical blocks could revive during cooling at $T_{n+} = 251$ K because their dense core is only melted after a very high overheating far above $T_{n+} = 295$ K. These two homogeneous nucleation temperatures T_{n+} are symmetrical from T_m because the number of superclusters is unchanged after a moderate overheating above $T_{n+} = 295$ K and consequently the formation enthalpy of each supercluster is equal to its melting enthalpy at $T_{n+} = 251$ K.

8. Conclusions and perspectives

The classical nucleation equation applied to two liquids (Liquid 1 and Liquid 2) is completed for all glass-forming melts by additional enthalpy fractions ε_{ls} for Liquid 1, ε_{gs} for Liquid 2 of the melting enthalpy ΔH_m . These quantities are linear functions of $\theta^2 = (T-T_m)^2/T_m^2$ that govern the solid supercluster formation during first cooling under Laplace pressure. The homogeneous nucleation temperatures T_1 and T_2 become transformation temperatures of Liquids 1 and 2. Below these temperatures, "ordered" liquids 1 and 2 are characterized by short-range order. The strong liquids 1 and 2 are transformed by heating into a new phase called Phase 3 through a first-order transition without latent heat at the temperature $T_{K2} < T_2$. It is characterized by an enthalpy coefficient equal to $\Delta \varepsilon_{lg} = (\varepsilon_{ls} - \varepsilon_{gs})$, and composed of percolated and interpenetrated superclusters giving rise to a glass below T_g at the homogeneous nucleation temperature θ_2 of Liquid 2 and to a new "ordered" liquid Phase 3 above T_g , characterized by medium-range order which superheats up to T_{n+} above the melting temperature T_m . Phase 3 has an enthalpy coefficient equal to $\Delta \epsilon_{lg0}$ at T_m . Its entropy has its own Kauzmann temperature.

The heat capacity difference of undercooled water with ice is 38.2 J/K/mole at T_m . Consequently, its extrapolated Kauzmann temperature at 168 K is far above its glass transition at 137.1 K. The formation of Phase 3 with its own Kauzmann temperature is needed to explain this experimental fact.

The model of Phase 3, successfully applied to d-mannitol, triphenyl phosphite and n-butanol, still defines a formation rule of glacial phase, explaining the origin of the first-order transition of water from fragile-to-strong liquid at T_{LL} = 228.5 K, only knowing T_g = 137.1 K, the melting heat ΔH_m and the melting temperature T_m . All thermodynamic properties and transitions of Phase 3, even under pressure P, are now predicted in agreement with experiments of Kanno and Angell (1979), Mishima (1994), Mishima and Stanley (1998), Loerting et al (2006), Amann-Winkel et al (2013), Shephard and Salzmann (2016, 2017), Tulk et al (2019). The glacial phase is formed at T_{LL} = 0.8367× T_m for P < 0.017 GPa. The transformation temperature (T_{LL}) decreases with P > 0.017 GPa and disappears for P > 0.55 GPa. The lowest-density liquid is, at once, the glacial phase of fragile and high-density liquids. There are two low-density phases at low temperatures: the glacial phase with the lowest density and the glass phase with a higher density and T_g = 137.1 K. The high-density liquid has a glass transition at T_g = 116.9 K under normal pressure. The glass transition of fragile state accompanied by a weak latent heat is predicted for the first time, as occurring at T_g = 0.8367× T_m (P) for 0.017 < P < 0.31 GPa.

The glacial phase formed at T_{LL} , remains liquid during the first cooling, and gives rise to strong glass Phase 3 by heating through the first-order transition without latent heat at $T_{K2} = 122.4$ K. Strong liquid Phase 3, with medium-range order, appears during first heating above $T_g = 137.1$ K, with its own Kauzmann temperature, which is transformed at T_{LL} into a fragile "ordered" Phase 3 with a new enthalpy coefficient $\Delta \epsilon_{lg}$, superheating above T_m up to $T_{n+} = 295$ K if crystallization is avoided. The exothermic latent heat at T_{LL} exists during the first cooling and is compensated during the next cooling by the Phase 3 transformation heat. The first-order transition, without latent heat at $T_{K2} = 122.4$ K, becomes underlying below T_g in further heating and induces an enthalpy excess at T_m which is used to predict T_{K2} .

Precursory signs of this new liquid Phase 3 with medium-range order exist in other substances and in supercooled water under high pressure. Its existence is a direct consequence of the presence of two liquids in these materials. Its successful use for supercooled water still implies the presence of two liquids and the need of a complementary enthalpy in the classical nucleation equation to solve supercooled melt problems.

The homogeneous nucleation temperature at $T_2 = T_g$ in glass-forming melts looks like a percolation-type phase transition without specific heat jump during the first cooling from very high temperatures. The glass transition of Phase 3 appears, during first heating, in the system of broken bonds called configurons with formation of dynamic fractal structures above the percolation threshold and medium-range order in liquid Phase 3 up to T_{n+} . The glass transition is observed during further cooling from temperature lower than $T_{n+} > T_m$.

The formation of glacial phases by isothermal annealing above T_g induces composite glasses containing nanocrystals. The annealing time must be minimum to obtain a pure glass phase. The HDA phase of supercooled water under normal pressure obtained after annealing near the transition temperature HDA-LDA around 140 K under a weak residual pressure is analyzed as a composite of glass phases below 116.9 K with a composition depending on annealing time. The derailed states are mixed with pure HDA characterized by an entropy being the sum of those of initial and melted ice and of glacial phase.

Acknowledgments: The author thanks Pascal Richet for several suggestions during this work and Michael Ojovan for a comment considering that the absence of glass transition in many other glass-forming melts after hyperquenching is due to the first cooling from very high temperatures.

References:

1. E.F. Burton, and W.F. Oliver, The crystal structure of ice at low temperature, *Proc. Roy. Soc.* A153 (1935) 166-172.

2. J.A. McMillan and S.C. Los, Vitreous ice: irreversible transformations during warm-up, *Nature.* 206 (1965) 806-807.

3. M. Sugisaki, H. Suga, S. Seki, Calorimetric study of the glass state. IV. Heat capacities of glassy water and cubic ice, *Bull. Chem. Soc. Jap.* 41 (1968) 2586.

4. Y.P. Handa and D.D. Klug, J. Phys. Chem. 92(12) (1998) 3323-3325.

5. **A. Hallbrucker, E. Mayer, and G.P. Johari,** Glass-liquid transition and the enthalpy of devitrification of annealed vapor-deposited amorphous solid water: a comparison with hyperquenched glassy water, *J. Phys. Chem.* 93(12) (1989) 4986-4990.

6. **D. Bhattacharya, C.N. Payne, and V. Sadtchenko,** Bulk and interfacial transitions of water, *J. Phys. Chem.* 115 (23) (2011) 5965-5972.

7. A. Sepulveda, E. Leon-Gutierrez, M. Gonzales-Silveira, C. Rodriguez-Tinoco, M.T. Clavaguera-Mora, and J. Rodriguez-Viejo, Glass transition in ultrathin fims of amorphous solid water, *J. Chem. phys.* 137 (2012) 244506.

8. **C.A. Angell,** Liquid fragility and the glass transition in water and aqueous solutions, *Chem. Rev.* 102(8) (2002) 2627-2650.

9. S. Maruyama, K. Wakabayashi, and M. Oguni, Thermal properties of supercooled water confined with silica gel pores, *AIP Conf. Proc.* 708 (2004) 675.

10. C.A. Angell, M. Oguni, W.J. Sichina, Heat capacity of water at extremes of supercooling and superheating, *J. Phys. Chem.* 86 (1982) 998-1002.

11. D. Bertolini, M. Cassettari, and C. Salvetti, Anomalies in the "latent heat" of solidification of supercooled water, *Chem. Phys. Lett.* 119 (1985) 553-555.

12. E. Tombari, C. Ferrari, and G. Salvetti, Heat capacity anomaly in a large sample of supercooled water. *Chem. phys. Lett.*.300 (1999) 749-751.

13. **D.G. Archer, R.W. Carter,** Heat capacities of H2O and NaCl(aq) in cold -stable and supercooled states, *J. Chem. Phys. B.* 104 (2000) 8563-8584.

14. **O. Mishima, L.D. Calver, and E. Whalley,** 'Melting ice' at 77 K and 10 kbar: a new method of making amorphous solids, *Nature.* 310 (1984) 393-395.

15. **O. Mishima, C.D. Calvert, E. Whalley,** An apparently first-order transition between two amorphous phases of ice induced by pressure, *Nature.* 314 (1985) 76-78.

16. **O. Mishima,** Reversible first-order transition between two H2O amorphs at 0.2 GPa and 135 K, *J. Chem. Phys.* 100 (1994) 5910.

17. **O. Mishima**, Relationship between melting and amorphisation of ice, *Nature*, 384 (1996) 546.

18. **O. Mishima,** Polyamorphism in water, *Proc. Jpn Acad., Serie B.* 86 (2010) 165-174.

19. **T. Loerting, W. Schustereder, K. Winkel, C.G. Salzmann, I. Kohl, and E. Mayer,** Amorphous ice: Stepwise formation of very-high-density amorphous ice from low-density-amorphous ice at 125 K, *Phys. Rev. Lett.* 96 (2006) 025702.

20. P.H. Poole, F. Sciortino, U. Essmann, H.E. Stanley, Phase behavior of metastable water, *Nature*, 360 (1992) 324-328.

21. V. Holten, & M.A. Anisimov, Entropy driven liquid-liquid separation in supercooled water, *Nature Sci. Rep.* 2 (2012) 713.

22. J.C. Palmer, F. Martelli, Y. Liu, R. Car, A.Z. Athanassios, Z. Panagiopoulos, & P. Benedetti, Metastable liquidliquid transition in a molecular model of water, *Nature*. 510 (2014) 385-388.

23. P.F. McMillan, Polyamorphic transformations in liquids and glasses, J. Mater. Chem. 14 (2004) 1506-1512.

24. S.V. Buldyrev, M. Campolat, S. Havlin, O. Mishima, M.R. Sadr-Lahijany, A. Scala, F.W. Starr, and E. Stanley, Physics of supercooled water: possibility of two liquids phases, *AIP Conf. Proc.* 469 (1999) 243-256.

25. **Z.R. Sun, G. Sun, Y.X. Chen, L.M. Xu,** Liquid-liquid phase transition in water, *SCi-China- Phys. Mech. Astrom.* 57 (2014) 810-818.

26. P. Corradini, M. Rovere, and P. Gallo, A route to explain water anomalies from results on an aqueous solution of salt, *J. Chem. Phys.* 132 (2010) 134508.

27. C.A. Angell, Two Phases, Nature Mater. 13 (2014) 673-675.

28. M.I. Ojovan, Ordering and structural changes at the glass-liquid transition, J. Non-Cryst. Sol. 382 (2013) 79.

29. **R.P. Wool,** Twinkling fractal theory of the glass transition. *J. Polymer Sci. Part B, Polym. Phys.* 46 (2008) 2765-2778.

30. **R.P. Wool, A. Campanella,** Twinkling fractal theory of the glass transition: rate dependence and time-temperature superposition, *J. Polymer Sci. Part B Polym. Phys.* 47 (2009) 2578-2589.

31. J.F. Stanzione III, K.E. Strawhecker, R.P. Wool,. Observing the twinkling nature of the glass transition, J. Noncryst. Sol. 357 (2011) 311.

32. S. Albert, Th. Bauer, M. Michl, G. Biroli, J.-P. Bouchaud, A. Loidl, P. Luckenheimer, R. Tourbot, C. Wiertel-Gasquet, F. Ladieu, Fifth-order susceptibility unveils growth of thermodynamic amorphous order in glass-formers, *Science*, 352 (2016) 1308-1311.

33. **D.S. Sanditov, M.I. Ojovan,** On relaxation nature of glass transition in amorphous materials. *Physica B.* 523 (2017) 96-113.

34. T.R. Kirpatrick, Mode coupling theory of the glass transition, Phys. Rev. A. 31 (1985) 939.

35. **T.R. Kirpatrick and D. Thirumalai, P.G. Wolynes,** Scaling concepts of viscous liquids near an ideal glassy state, *Phys. Rev. A.* 40(2) (1989) 1045.

36. **T. Kirpatrick, D. Thirumalai,** *Random first-order phase transition theory of the structural glass transition,* [ed.] V. Lubchenko, P. Wolynes. s.l. : Wiley and Son, Hoboken, New Jersey, 2012. p. 237.

37. X. Xia & P.G. Wolynes, Fragility of liquids predicted from the random first-order transition theory of glasses, *P.N.A.S.* 97(7) (2000) 2990-2994.

38. **R.F. Tournier,** First-order transitions in glasses and melts induced by solid siperclusters nucleated and melted by homogeneous nucleation instead of surface melting, *Chem. Phys.* 524 (2019) 40-54.

39. **R. F. Tournier,** Presence of intrinsic growth nuclei in overheated and undercooled liquid elements, *Physica B.* 392 (2007) 79-91.

40. **R.F. Tournier,** Fragile-to-fragile liquid transition at Tg and stable-glass phase nucleation rate maximum at the Kauzmann temperature, *Physica B*, 454 (2014) 253-271.

41. **R. F. Tournier,** Glass phase and other multiple liquid-to-liquid transitions resulting from two-liquid competition, *Chem. Phys. Lett.* 665 (2016) 64-70.

42. A. Ha, I. Cohen, X. Zhao, M. Lee, and D. Kivelson, Supercooled liquids and polyamorphism, J. Phys. Chem. Lett. 100 (1996) 1-4.

43. K.V. Miltenburg and K. Blok, Calorimetric investigation of a new solid phase in Triphenylphosphite, *J. Phys. Chem.* 100 (1996) 16457-16459.

44. **M. Kobayashi, & H. Tanaka,.** The reversibility and first-order nature of liquid-liquid transition in a molecular liquid, *Nature Comm.* 7 (2016) 13438.

45. **R. Kurita, and H. Tanaka,** On the abundance and general nature of the liquid-liquid phase transition in molecular systems, *J. Phys.: Condens. Matter.* 17 (2005) L293-L302.

46. **M. Zhu, J-Q Wang, J.H. Perepezko, and L. Yu,** Possible existence of two amorphous phases of D-Mannitol related by a first-order transition, *J. Chem. Phys.* 142 (2015) 244504.

47. **R.F. Tournier and E. Beaugnon,** Texturing by cooling a metallic melt in a magnetic field, *Sci. Technol. Adv. Mater.* 10 (2009) 014501.

48. **R.F. Tournier,** Crystallization of supercooledliquid elements induced by superclusters containing magic atom numbers, *Metals.* 4 (2014) 359-387.

49. R.F. Tournier, J. Bossy, 4He glass phase: a model for liquid elements, Chem. Phys. Lett. 658 (2016) 282-286.

50. **R.F.Tournier,** Lindemann's rule applied to the melting of crystals and ultra-stable glasses, *Chem. Phys. Lett.* 651 (2016) 198-202.

51. **R.F. Tournier**, Predicting glass-to-glass and liquid-to-liquid phase transitions in supercooled water using classical nucleation theory, *Chem. Phys.* 500 (2018) 45-53.

52. K. Ito, C.T. Moynihan, C.A. Angell, Thermodynalic determination of fragility in liquids and a fragile-to-strong liquid transition in water, *Nature*, 398 (1999) 492.

53. **R.F. Tournier.** Amorphous ices, [ed.] Pascal Richet. *Encyclopedia of glass science, technology, history, and culture,.* Hoboken : Wiley & Sons, 2019.

54. **H. Kanno and C.A. Angell,** Water: Anomalous compressibilities to 1.9 kbar and correlations with supercooling limits, *J. Phys.Chem.* 70 (1979) 4008-4016.

55. **O. Mishima, H.E. Stanley,** Decompression-induced melting of ice IV and the liqui-liquid transition in water,. *Nature*, 392 (1998) 164-168.

56. K. Amann-Winkel, C. Gainaru, P.H. Handle, M. Seidl, H. Nelson, R. Bôhmer, and T. Loerting, Water's second glass transition, *PNAS*. 110 (44) (2013) 17720-17725.

57. J.J. Shephard, C.G. Salzmann, Molecular reorientation dynamics govern the glass transition of the amorphous state, *J. Phys. Chem. Lett.* 7 (2016) 2181-2185.

58. J.J. Shephard, S. Ling, G.C. Sosso, A. Michalides, B. Slater and C.G. Salzmann, High-density amorphous ice simply via derailed state along the ice 1 to ice IV pathway, *J. Phys. Chem. Lett.* 8 (2017) 1645-1650.

59. C.A. Tulk, J.J. Molaison, A.R. Makhluf, C.E. Manning, & D.D. Klug, Absence of amorphous forms when ice is compressed at low temperature, *Nature*, 569 (2019) 542-545.

60. Y. He, J. Li. J. Wang, H. Kou, E. Beaugnon, Liquid-liquid structure transition and nucleation in undercooled Co-B eutectic alloys, *Applied Physics A*, 123 (2017) 391.

61. Y. Yue, Experimental evidence for the existence of an ordered structure in a silicate liquid above its liquidus temperature, *J. Non-Cryst. Sol.* 345 & 346 (2004) 523-527.



62. E.D. Zanotto, J.W.P. Schmelzer and V.M. Fokin, *Encyclopedia of glass science, technology, history, and culture,* [ed.] Pascal Richet. Hoboken : Wiley & Sons.

63. D. Kivelson, S.A. Kivelson, X. Zhao, Z. Nussinov, G. Tarjus, A thermodynamic theory of supercooled liquids, *Physica A*. 219 (1995) 27-38.

64. **B. Yang, J.H. Perepezko, J.W.P. Schmelzer, Y. GaO, and C. Schick,** Dependence of crystal nucleation on prior liquid overheating by differential fast scanning calorimeter, *J. Chem. Phys.* 140 (2014) 104513.

65. S. Wei, F. Yang, J. Bednarcik, I. Kaban, O. Shuleshova, A. Meyer & R. Busch, Liquid-liquid transition in a strong bulk metallic glass-forming liquid. *Nature Commun.* 4 (2013) 2083.

66. F.C. Franck, Supercooling of liquids, Proc. Roy. Soc. Lond. A215 (1952) 43-46.

67. K.F. Kelton, A.K. Gangopadhyay, T.H. Kim, G.W. Lee, A case of local icosahedral order in undercooled metallic liquid and the influence on the nucleation barrier, *J. Non-Cryst. Sol.* 352 (2006) 5318-5324.

68. N.A. Mauro, J.C. Bendert, A.J. Vogt, J.M. Gewin, K.F. Kelton, J. Chem. Phys. 135 (2011) 044502.

69. Y.T. Shen, T.H. Kim, A.K. Gandopadhyay, K.F. Kelton, Phys. Rev. Lett. 102 (2009) 057801.

70. D. Turnbull, Kinetics of solidification of supercooled liquid mercury, J. Chem. Phys. 1952, Vol. 20, p. 411.

71. K. Lu, Y. Li, Homogeneous nucleation catastroph as a kinetic stability limit for superheated crystal, *Phys. Rev. Lett.* 80 (1998) 4474-4477.

72. M.I. Ojovan, K.P. Travis, and R.J. Hand, Thermodynamic parameters of bonds in in glassy materials from viscosity temperature relationships, *J. Phys.: Cond. Matter.* 19 (2007) 415107.

73. R.H. Doremus, Melt viscosities of silicate glasses, Amer. Ceram. Soc. Bull. 82 (2003) 59-63.

74. M.I. Ojovan, Viscous flow and the viscosity of melts and glasses, Phys. Chem. Glasses. 53 (2012) 143.150.

75. Q. Zheng and J.C. Mauro, Viscosity of glass-forming systems, J. Am. Ceram. Soc. 100 (2017) 6-25.

76. C.A. Angell, Formation of glasses from liquids and biopolymers, Science, 267 (1995) 1924-1935.

77. **B. Wunderlich,** Study of the change in specific heat of monomeric and polymeric glasses during the glass transition, *J. Phys. Chem.* 64 (1960) 1952.

78. V.I. Kuzmin, D.I. Tytik, G.K. Belashchenko, A.N. Sirenko, Structure of silver clusters with magic numbers of atoms by data of molecular dynamics, *Colloid J.* 70 (2008) 284-296.

79. C. Way, P. Wadhwa, R. Busch,. The influence of shear rate and temperature on the viscosity and fragility of the Zr41.2Ti13.8Cu12.5Ni10.0Be22.5 metallic-glass-forming liquid, *Acta Materialia*. 2007, Vol. 55, pp. 2977-2983.

80. S. Hechler, B. Ruta, M. Stolpe, E. Pineda, Z. Evenson, O. Gross, A. Bernasconi, R. Busch, and I. Gallino, Microscopic evidence of the connection between liquid-liquid transition and dynamical crossover on an ultraviscous metallic glass former, *Phys. Rev. Mater.* 2 (2018) 085603.

81. **B.V. Bolshakov, A.G. Dzhonson,** On the number of amorphous phases in n-butanol: kinetics of free radicals oxidation by oxygen in frozen n-butanol, *J. Non-Cryst. Sol.* 2005, Vol. 351, pp. 444-454.

82. A. Dehaoui, B. Issenmann, and F. Caupin, viscosity of deeply supercooled water and its coupling to molecular diffusion, *PNAS*. 112 (39) (2015) 12020-12025.

83. **R.A. Fine & F.J. Millero,** Compressibility of water as a function of temperature and pressure, *J. Chem. Phys.* 59 (1973) 5529-5536.

84. **R.J. Speedy and C.A. Angell,** Isothermal compressibility of supercooled water and evidence for a thermodynamic singularity at -45°C, *J. Chem. Phys.* 65 (1976) 851-858.

85. **W. Kauzmann,** the nature of the glassy state and the behavior of liquids at low temperatures, *Chem. Rev.* 43(2) (1948) 219.

86. **O. Mishima, & Y. Suzuki,** Propagation of the polyamorphic transition of ice and the liquid-liquid critical point, *Nature,* 419 (2002) 599-603.

87. **C.A. Angell,** Insights into phases of liquid water from study of its unusual glass-forming properties, *Science*. 319 (2008) 582-587.

88. M. Oguni, S. Maruyama, K. Wakabayashi, A. Nagoe, Glass transitions of ordinary and heavy water within silica-gel nanopores, *Chem. Asian J.* 2 (4) (2007) 514-520.

89. **D.E. Hare and C.M. Sorensen,** The density of supercooled water. II. Bulk samples cooled to the homogeneous nucleation limit, *J. Chem. Phys.* 87 (1987) 4840-4845.

90. Q. Zheng, D.J. Durben, G.H. Wolf, C.A. Angell, Liquids at large negative pressures: Water at the homogeneous nucleation limit, *Science*, 254 (1991) 829-832.

91. M.S. Beasley, M. Tylinski, Y.Z. Chua, C. Schick, and M.D. Ediger, Glasses of three alkyl phosphates show a range of kinetic stabilities when prepared by physical vapor deposition, *J. Chem. Phys.* 148 (2018) 174503.

92. C. Marcolli, Ice nucleation triggered by negative pressure, Scientif. Rep. 7 (2017) 16634.