

Labelled analytical constituents of commercial dog foods according to the main point of sale. Are there any clues as to the origin of phosphorus?

E Thiercy, Antoine Rached, L Alves de Oliveira, Sébastien Lefebvre

▶ To cite this version:

E Thiercy, Antoine Rached, L Alves de Oliveira, Sébastien Lefebvre. Labelled analytical constituents of commercial dog foods according to the main point of sale. Are there any clues as to the origin of phosphorus?. Eurpean society of veterinary and comparative nutrition, Sep 2020, Vila Real (Online), Portugal. hal-02920542

HAL Id: hal-02920542 https://hal.science/hal-02920542

Submitted on 24 Aug 2020 $\,$

HAL is a multi-disciplinary open access archive for the deposit and dissemination of scientific research documents, whether they are published or not. The documents may come from teaching and research institutions in France or abroad, or from public or private research centers. L'archive ouverte pluridisciplinaire **HAL**, est destinée au dépôt et à la diffusion de documents scientifiques de niveau recherche, publiés ou non, émanant des établissements d'enseignement et de recherche français ou étrangers, des laboratoires publics ou privés.



Labelled analytical constituents of commercial dog foods according to the main point of sale. Are there any clues as to the origin of phosphorus?



VetAgro Sup

Campus Vétérinaire de Lyon

E. Thiercy, A. Rached, L. Alves de Oliveira, <u>S. Lefebvre</u>* VetAgro Sup, Food science and animal nutrition unit, 1 avenue Bourgelat, 69280 Marcy l'Etoile, France *sebastien.lefebvre@vetagro-sup.fr

Introduction:

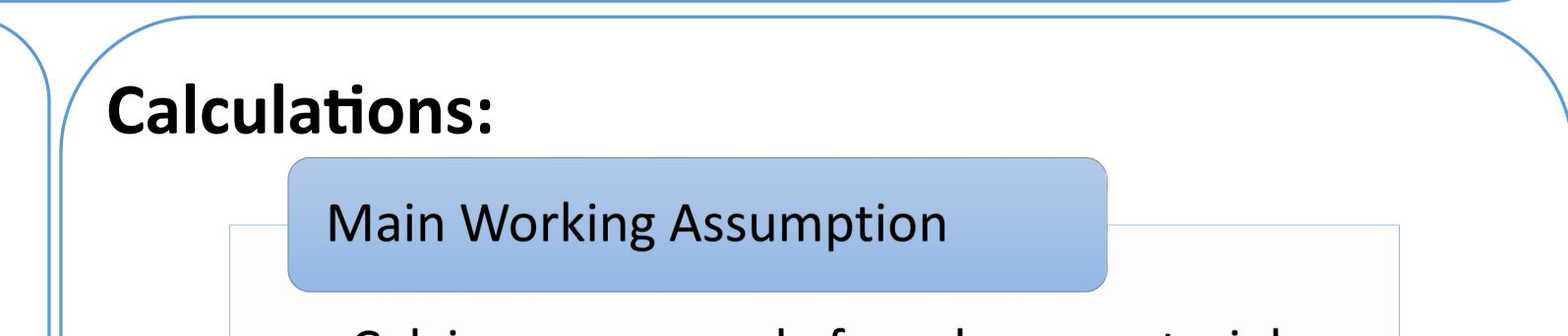
In our subconscious, a gradation has taken place between pet food depending on where it is sold. However, are these foods objectively different and could these differences have health consequences? Here we study the analytical constituents present on dog food labels in order to provide an objective view of the market. Finally, we propose an indicator to estimate the presence of soluble salts of phosphorus.

Foodstuffs studied

Dry adult maintenance dog food

Sources of data

• Preferably the manufacturer, if not online or physical store



Price data

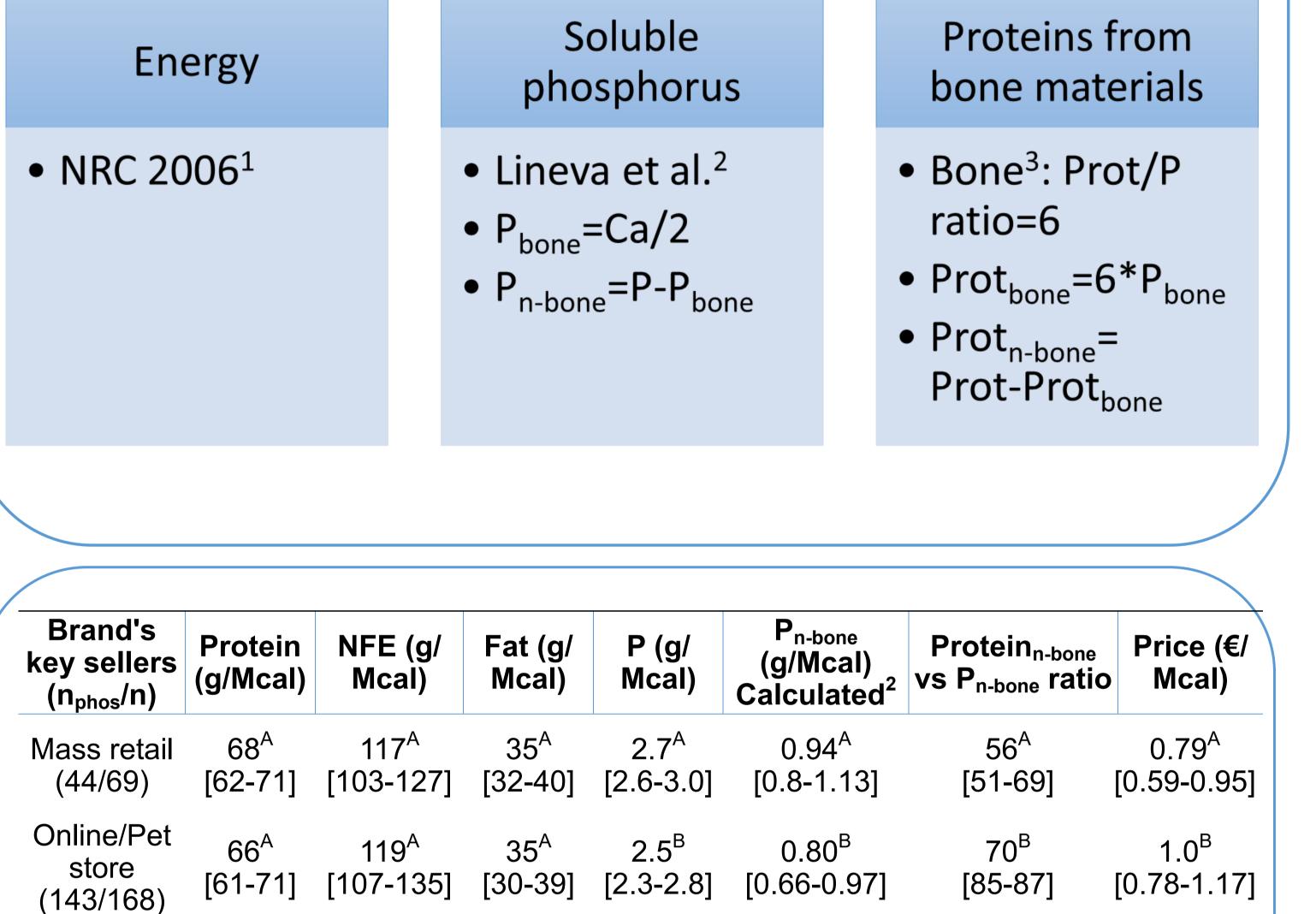
• The lowest price found for the largest commercial package

Classification

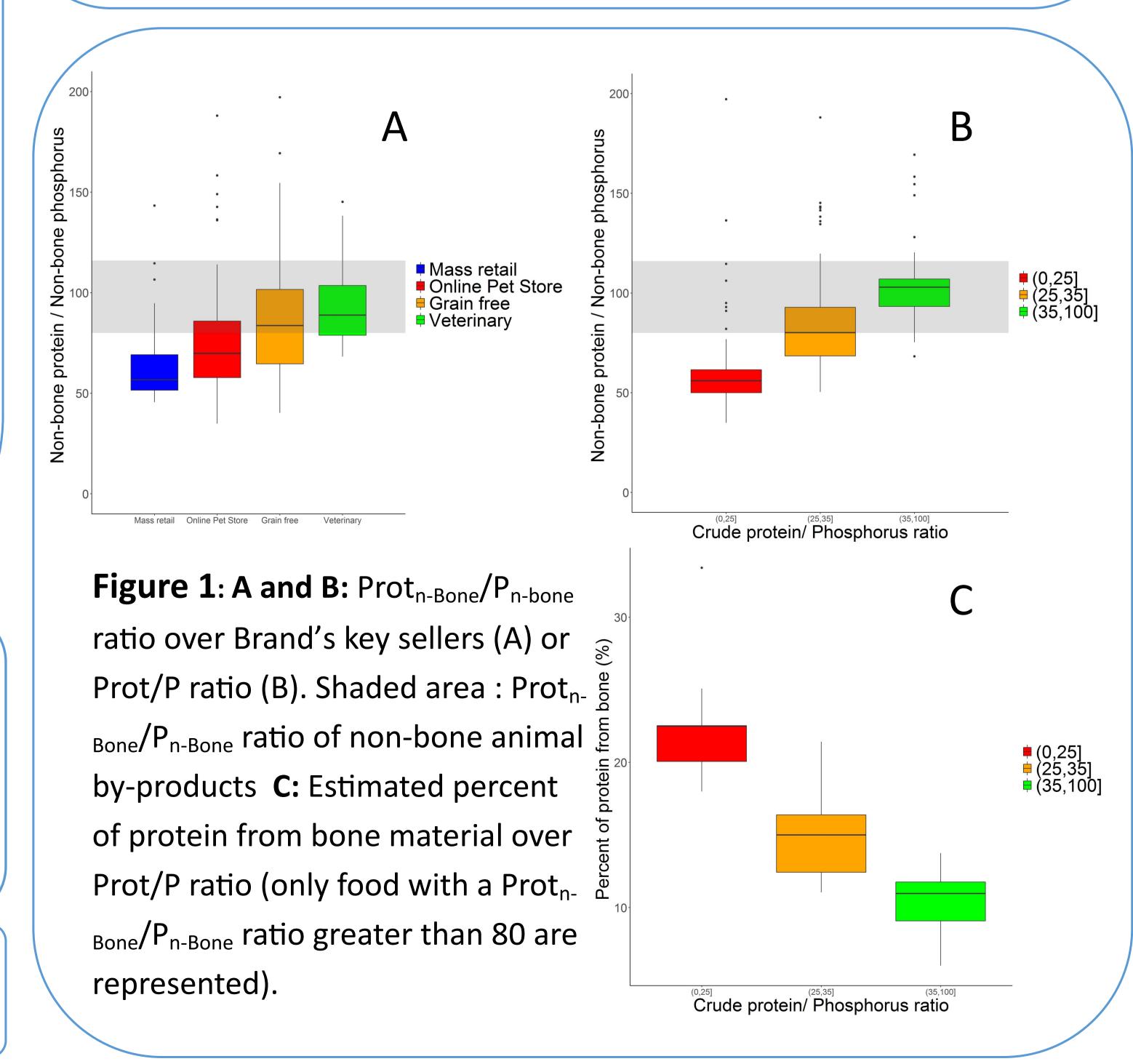
 According to their main point of sale and if they are grain-free or not : veterinary, mass retailers, online/pet store and grainfree.

Results/Discussion: A total of 409 dry commercial dog foods (320 with labelled phosphorus) were evaluated. The main results are presented in table 1. In this report, grain free products are sold exclusively in online or pet shops. All foods have phosphorus levels higher than the minimum recommendation of **FEDIAF** (1.16g/Mcal)⁴. The highest levels of calculated soluble phosphorus are reported in mass retail and online pet store product. In addition, the level of non-bone phosphorus in these products is not correlated with their level of none-bone proteins (Prot_{n-bone}/P_{n-bone}), which can be a source of organic phosphorus (fig 1A). In veterinary and grain free products, the Prot_{n-bone}/P_{n-bone} ratio is closest to the non-bone animal by-products (80-116⁵). Thus, it can be assumed that the **phosphorus** content of the added inorganic salt would be higher in entry-level products where the ratio is well below the limits of 80. This highly soluble phosphorus could be harmful to the kidney health². To estimate the presence of this inorganic phosphorus salt the crude protein to phosphorus (Prot/P) ratio can be used (fig 1B). When this ratio is less than **25**, it appears that a **significant amount of phosphorus** has been added to the diet, above 35 it is less likely and section 25-35 is uncertain. To explore the **dicrepancies** between the **two** ratios, we studied the percentage of protein of bone origin as a function of the Prot/P ratio for all foods with a $Prot_{n-bone}/P_{n-bone}$ ratio greater than 80 (Fig 1C). Thus a Prot/P ratio of less than 25 in the absence of added phosphorus could be a sign of a high proportion of bone protein in the food (>20%). It should be noted that the phosphorus levels provided on the label might be incorrect or underestimated. In addition, our working assumption: "Calcium comes only from bone material", while true in some cases, is not generalizable to all commercial

Calcium comes only from bone materials



1.35^C 79^B 93^B 41^B 0.84^{AB} 84^C 2.7^A Grain free [0.67-1.1] [65-110] [38-46] [2.4-3.1] [64-102] [1.2-1.54] (99/138) [67-95] 1.19^D 72^B 41^B 0.73^C 91^D 107^C 2.1^C Veterinary [91-122] [33-44] [1.8-2.3] [0.51-0.79] [82-125] [0.96-1.43] [65-84] (34/34) **Table 1:** Analytical constituents from different dog foods (median, the first and the third quartile). Different letters in the same column indicate a statistically significant difference (Kuskall Wallis).



dog foods. Therefore, the Prot/P ratio should only be used through a global analysis of the food.

Conclusion: This study highlights the differences between products depending on where they are sold, especially with regard to phosphorus. While more research is needed to understand the implication of added inorganic phosphorus on dog kidney health, its level needs to be communicated to the consumer .

References: 1. National Research Council. Nutrient Requirements of Dogs and Cats (2006). 2.Lineva et al. J Anim Physiol An N 103, 317–323 (2018). 3.Shirley et al. Poultry Science 80, 626–632 (2001).
4. FEDIAF. Nutritional Guidelines (2019). 5. ANSES. CIQUAL food database (2016).