

#### Human Serum Albumin-Alginate Esters Microparticles Prepared by Transacylation: Effect of Ester Group

Imane Hadef, Mehdi Omri, Christophe Bliard, Barbara Rogé, Florence

Edwards-Lévy

#### ▶ To cite this version:

Imane Hadef, Mehdi Omri, Christophe Bliard, Barbara Rogé, Florence Edwards-Lévy. Human Serum Albumin-Alginate Esters Microparticles Prepared by Transacylation: Effect of Ester Group. 1st European Conference on Pharmaceutics, Apr 2015, Reims, France. hal-02894581

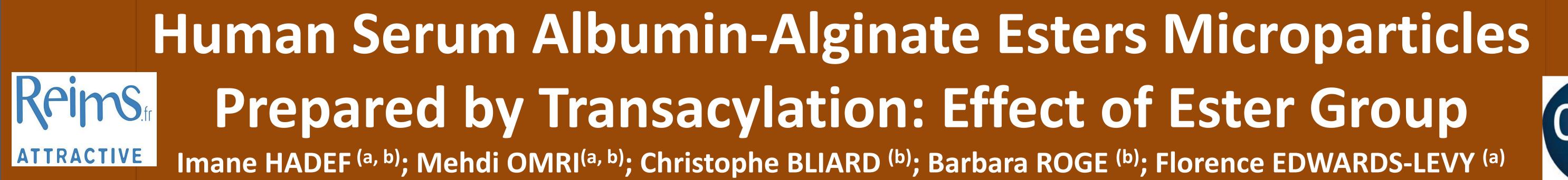
#### HAL Id: hal-02894581 https://hal.science/hal-02894581

Submitted on 9 Jul2020

**HAL** is a multi-disciplinary open access archive for the deposit and dissemination of scientific research documents, whether they are published or not. The documents may come from teaching and research institutions in France or abroad, or from public or private research centers. L'archive ouverte pluridisciplinaire **HAL**, est destinée au dépôt et à la diffusion de documents scientifiques de niveau recherche, publiés ou non, émanant des établissements d'enseignement et de recherche français ou étrangers, des laboratoires publics ou privés.



Distributed under a Creative Commons Attribution 4.0 International License







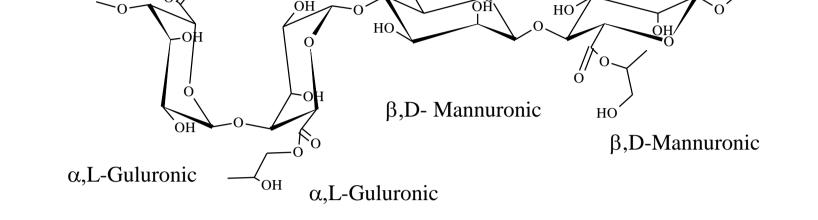
Institut de Chimie Moléculaire de Reims, CNRS UMR 7312 <sup>(a)</sup> U.F.R. Pharmacie, 51, rue Cognacq-Jay, 51096 Reims

<sup>(b)</sup> U.F.R. Sciences Exactes et Naturelles, Campus du Moulin de la Housse 51687 Reims florence.edwards@univ-reims.fr

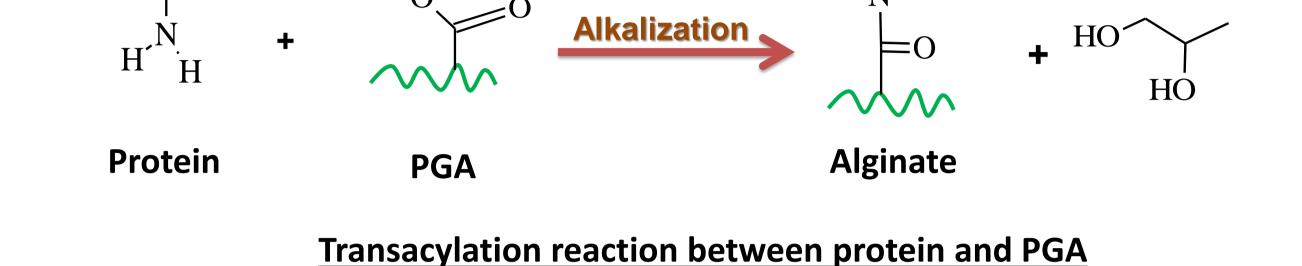


# **1. Introduction**

Microencapsulation using the transacylation reaction in a W/O emulsion is based on the creation of amide bonds between free amine functions of a protein and polysaccharide ester groups in the aqueous phase after alkalization. Several proteins have been implicated in this process, whereas commercial propylene glycol alginate (PGA) has been the only modified polysaccharide used up to now (1,2). The intrinsic properties of PGA such as viscosity, molecular mass, ester type and substitution degree limit its use in microparticle preparation hence the need to study other potential polysaccharide esters. Protein

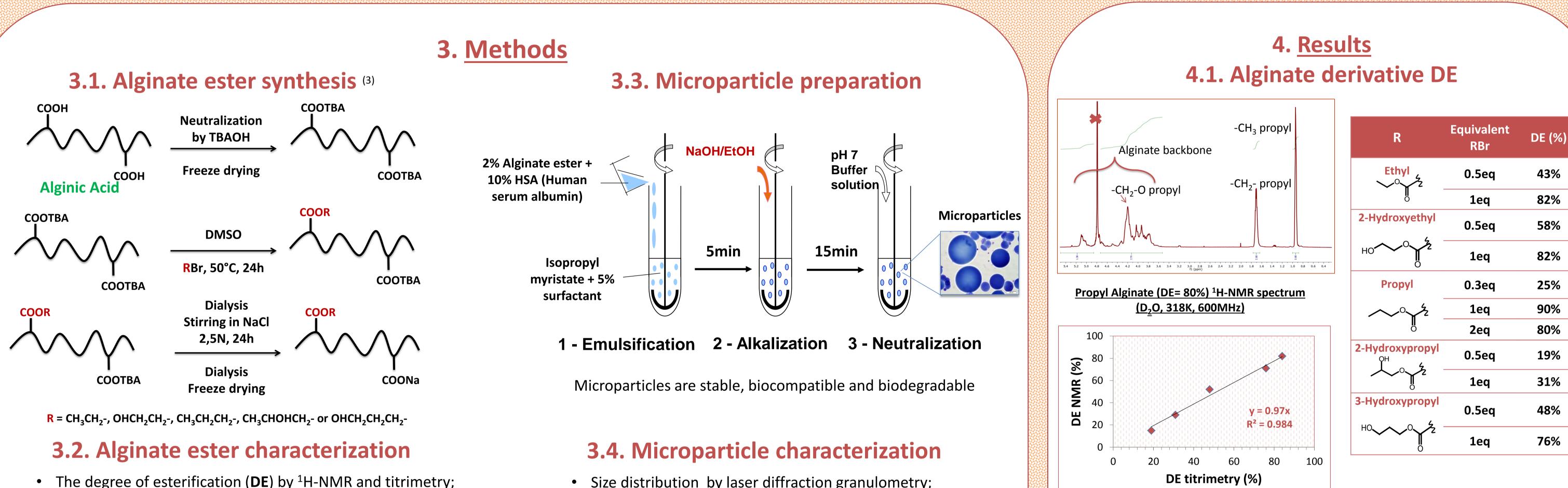


**Propylene Glycol Alginate (PGA)** 



# **2.** Purpose

Study the effect of the alginate polysaccharide ester structure and properties on the transacylation reaction and on microparticle characteristics.



- The degree of esterification (**DE**) by <sup>1</sup>H-NMR and titrimetry;
- Viscosity measurement of 2% ester aqueous solution (w/w); •
- Critical aggregation concentration(**CAC**) via Coomassie blue test<sup>(4)</sup>. •

- Size distribution by laser diffraction granulometry;
- Morphology by optical microscopy;
- Inner structure after microparticle cross-section.

### Esterification degree by <sup>1</sup>H-NMR vs titration

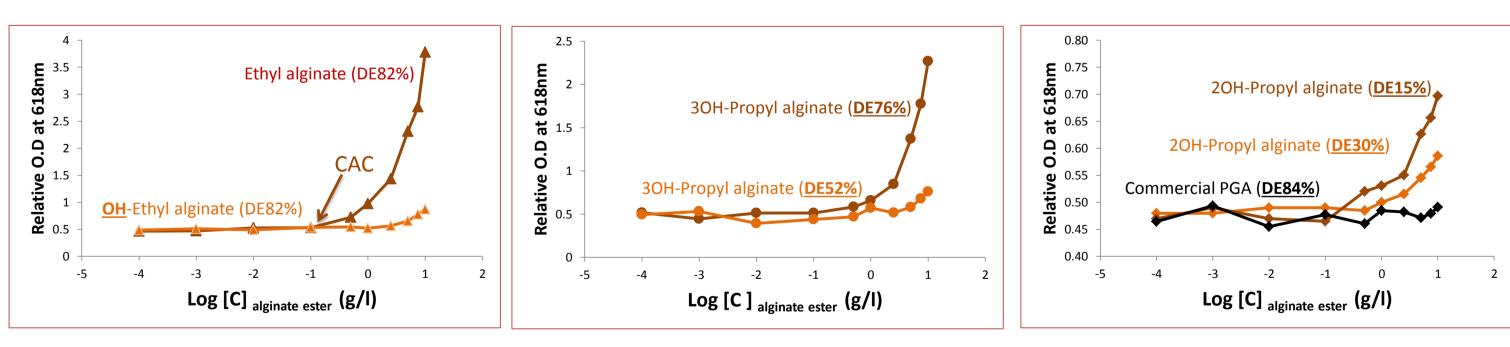
Good agreement between <sup>1</sup>H-NMR and titrimetric results.

> The DE could be controlled by adjusting the quantity of bromide

reagent.

## 4.3. Critical aggregation concentrations(CAC)

The spectral change of Coomassie blue was studied in the presence of alginate derivatives in water at increasing concentrations.

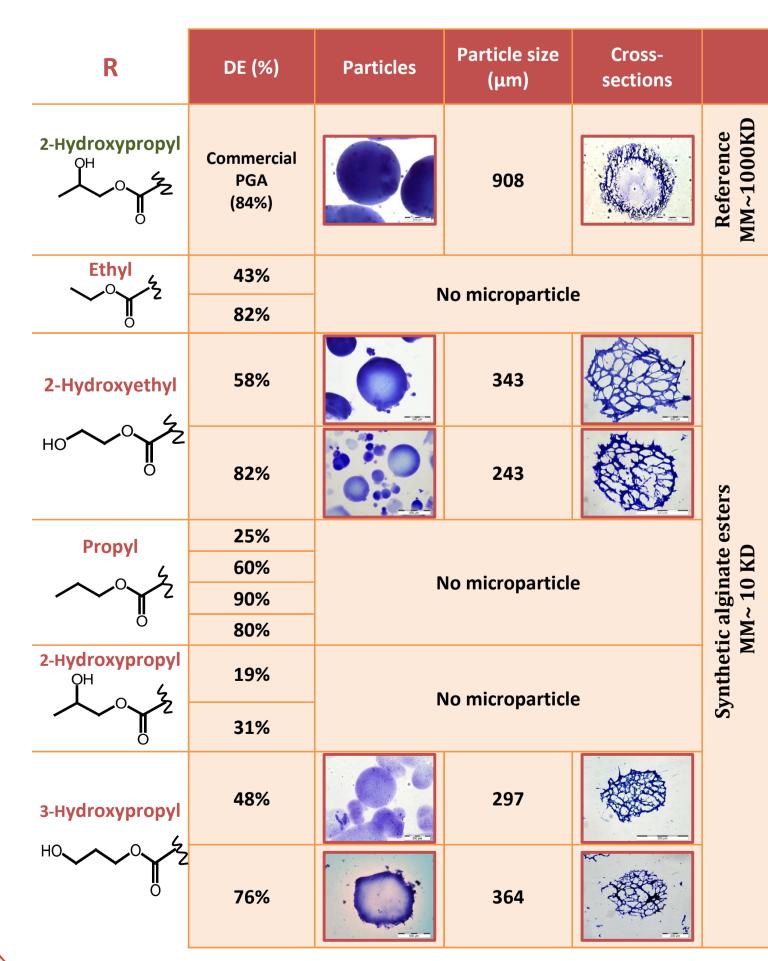


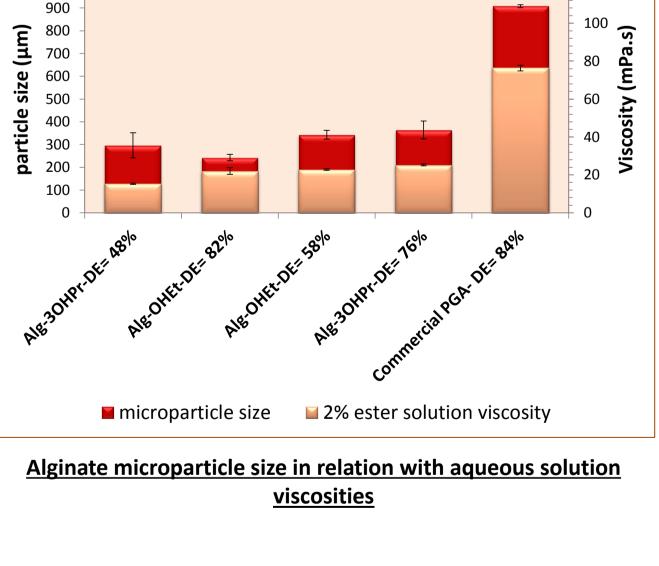
Absorbance change of Coomassie blue as a function of alginate ester concentration: effect of ester type and substitution degree

> For alkyl esters, hydrophobic microdomains were formed due to the association of alkyl

chains at lower polymer concentrations compared to hydroxyalkyl esters.

### **4.2.** Alginate ester microparticles





 $\rightarrow$  Alkyl alginate (propyl and ethyl)  $\rightarrow$  no microparticle.  $\rightarrow$  Hydroxyalkyl alginate with  $\neg$ DE $\rightarrow$  microparticles with

10% HSA-2% alginate ester (w/w) microparticles prepared by transacylation

lacework inner structure.

- > 1-Bromo-2-propanol was less reactive during esterification
  - $\rightarrow$  2-Hydroxypropyl alginate with  $\searrow$  DE  $\rightarrow$  No microparticle.
- $\succ$   $\searrow$  alginate molecular weight  $\rightarrow$   $\searrow$  aqueous solution viscosity
  - $\rightarrow$   $\Box$  microparticle size.

> Increasing the esterification degree or the length of the ester chain led to the formation of hydrophobic microdomains at lower polymer concentrations, except for propylene glycol alginates (20H-propyl alginate) for which increasing the esterification degree reduced

significantly their hydrophobicity.

> The formation of hydrophobic microdomains seemed unfavorable to the reaction with HSA.

# **5.** Conclusion

- $\succ$  The replacement of commercial PGA by a variety of other synthetic alginate esters in the process of microparticle formation using the transacylation procedure was studied.
- > The best candidates for the reaction with HSA were alginate esters with the highest critical aggregation concentrations observed with the hydroxyalkylated esters.
- > Alkyl alginates or low DE alginate esters didn't lead to microparticle formation under the given conditions of transacylation.
- > The use of low molecular weight alginates, displaying low aqueous solution viscosity, led to the formation of smaller microparticles.

# **6.** References

- 1. Levy, M.-C. & Edwards-Levy, F. Coating alginate beads with cross-linked biopolymers: A novel method based on a transacylation reaction. J. Microencapsul. 13, 169–183 (1996).
- 2. McDowell, R. New reactions of propylene glycol alginate. J. Soc. Cosmet. Chem. 21, 441–457 (1970).
- 3. Della Valle, F., & Romeo, A. Polysaccharide esters and their salts. US Patent, No.4, 965, 353 (1990).
- 4. Rastello De Boisseson, M. et al. Physical alginate hydrogels based on hydrophobic or dual hydrophobic/ionic interactions: Bead formation, structure, and stability. J. Colloid Interface Sci. 273, 131–139 (2004).