

#### Assessment of radiological doses to wildlife due to its exposure to radionuclides in the Rhône River: case studies in link with natural background and actual NPP releases.

Hugo Lepage, Karine Beaugelin, Lea Beaumelle, Frederique Eyrolle, Rodolphe Gilbin

#### ▶ To cite this version:

Hugo Lepage, Karine Beaugelin, Lea Beaumelle, Frederique Eyrolle, Rodolphe Gilbin. Assessment of radiological doses to wildlife due to its exposure to radionuclides in the Rhône River: case studies in link with natural background and actual NPP releases. European Geosciences Union General Assembly, EGU, Apr 2018, VIENNE, Austria. 2018. hal-02892914

#### HAL Id: hal-02892914 https://hal.science/hal-02892914

Submitted on 7 Jul2020

**HAL** is a multi-disciplinary open access archive for the deposit and dissemination of scientific research documents, whether they are published or not. The documents may come from teaching and research institutions in France or abroad, or from public or private research centers. L'archive ouverte pluridisciplinaire **HAL**, est destinée au dépôt et à la diffusion de documents scientifiques de niveau recherche, publiés ou non, émanant des établissements d'enseignement et de recherche français ou étrangers, des laboratoires publics ou privés.



Assessment of radionuclides and chemical substances ecological impact to wildlife in the Rhône River: case studies in link with natural background and actual Nuclear Power Plants releases. Hugo Lepage<sup>1</sup>, Karine Beaugelin-Seiller<sup>2</sup>, Léa Beaumelle<sup>1</sup>, Frédérique Eyrolle-Boyer<sup>1</sup>, Rodolphe Gilbin<sup>1,2</sup>





1 Institut de Radioprotection et de Sûreté Nucléaire, Research Laboratory on radionuclide Transfers in Aquatic ecosystems, Centre de Cadarache, 13115 St Paul lez Durance, France 2 Institut de Radioprotection et de Sûreté Nucléaire, Radionuclide Ecotoxicology Laboratory, Centre de Cadarache, 13115 St Paul lez Durance, France

# **Ecological impact of radionuclides**

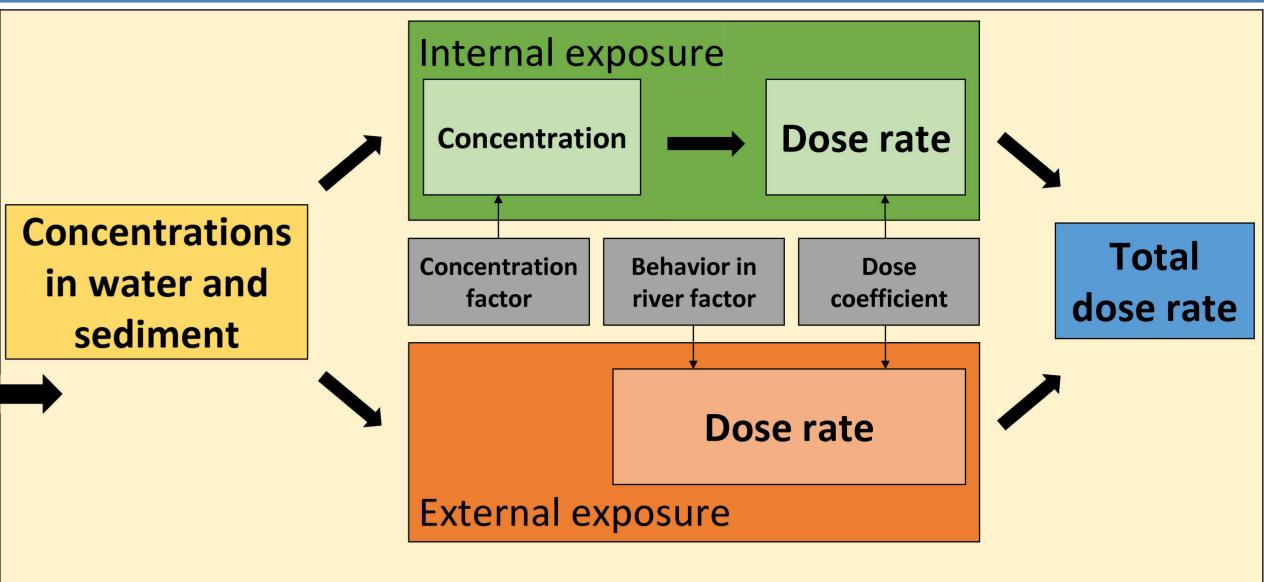
Artificial radionuclides are commonly observed in the environment:

- Authorized releases by nuclear industry (with associated chemical contaminants),
- Atmospheric fallouts from past events (Chernobyl, Fukushima...).

#### > Wildlife is chronically exposed to the associated ionizing radiation.

- Evaluation of the level of radiological risk for fauna and flora is needed,
- Radionuclides emit radiation that will interact with the organisms by internal and external exposure 0

Investigations were conducted according to the recommendations and guidance provided by the International Commission on Radiological Protection (ICRP) to characterize ecological impact of the presence of artificial radionuclides in the Rhône River (France), one of the most nuclearized river in the world with 14 reactors in 4 Nuclear Power Plants (NPP).



Determination of the total dose rate related to radionuclides in rivers.

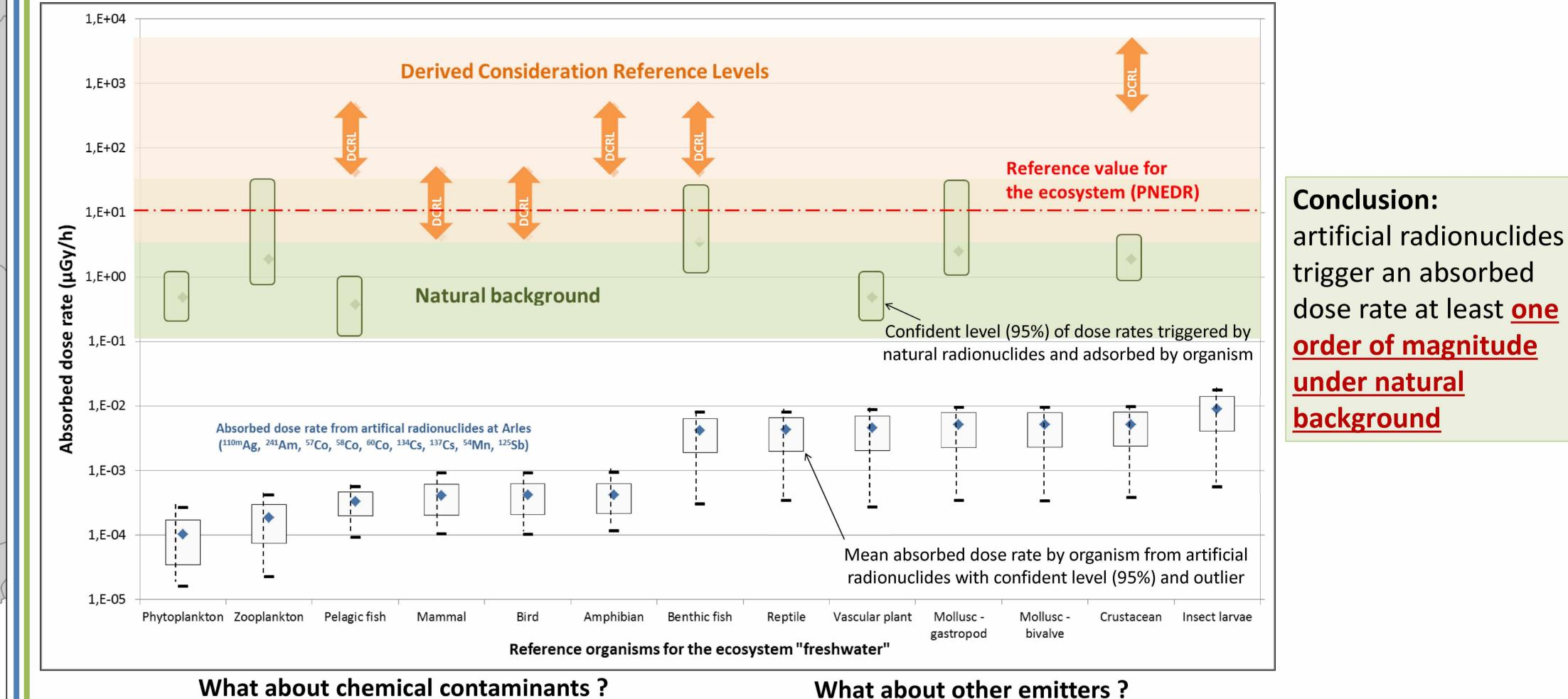
## **The Rhône River**


## **Radionuclides ecological impact at Arles in the Rhône River**<sup>a</sup>



- **Sampling:** suspended sediment and water samples collected at least every month at a Arles (monitoring station) since 2005.
- **Origins:** NPPs authorized releases, Marcoule fuel reprocessing plant, fallout of nuclear weapon testing and Chernobyl accident.

**Annual mean concentration** of 9 artificial radionuclides - gamma emitter - were used to determine the total dose rate with the **ERICA tool**<sup>b</sup>.





 $\rightarrow$  See next part.

 $\rightarrow$  See perspective.

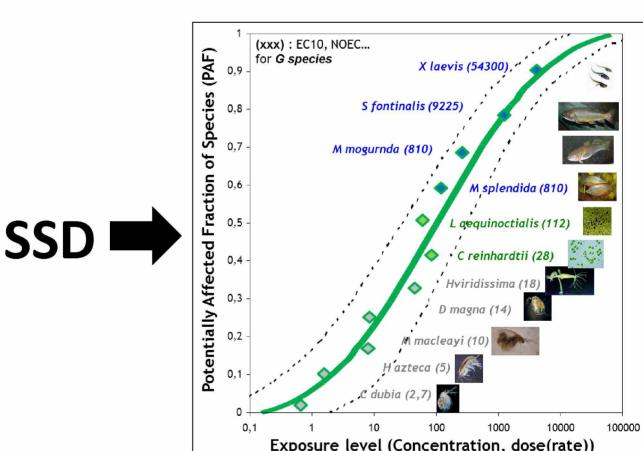
### Radionuclides and chemical substances ecological impact downstream Nuclear Power Plants of the Rhône River<sup>c</sup>

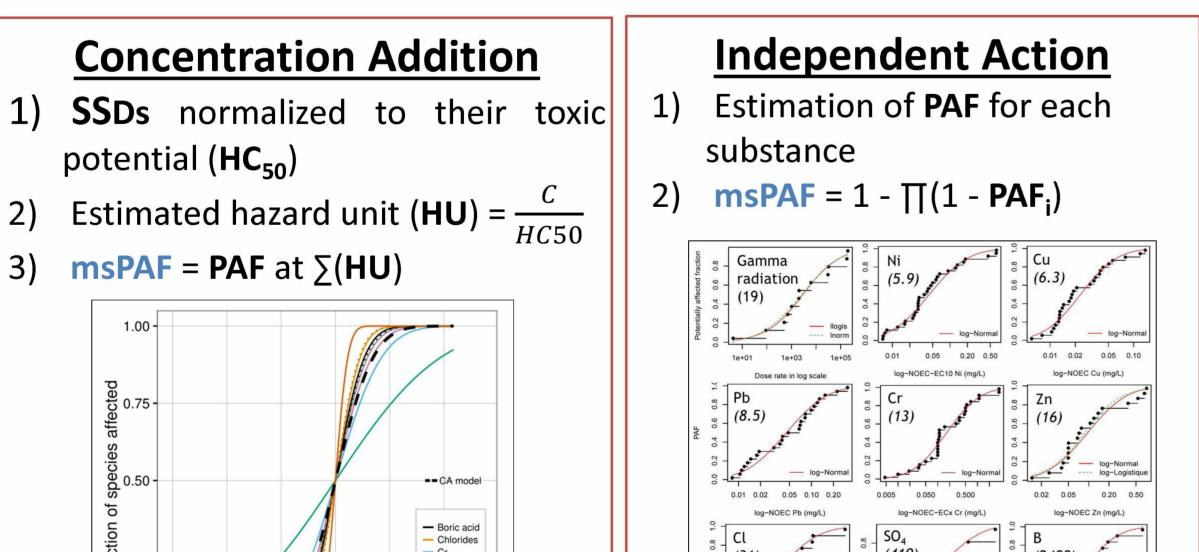
**Problematic:** several chemical substances released by the nuclear industry with radionuclides

> Risk assessment conducted using annual quantities of contaminants released by the four NPPs in the Rhône River in 2013.

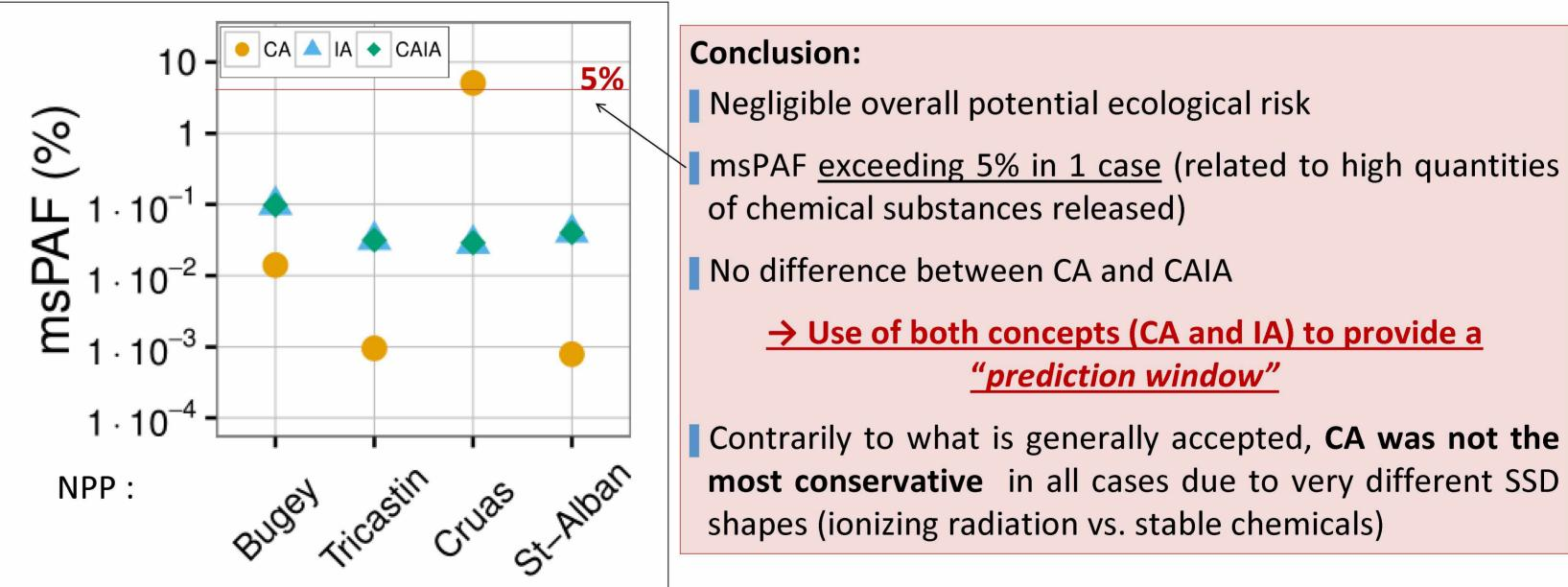
### Method:

- Determination of radionuclides and chemical substances common factor:
  - > Species Sensitivity Distribution (SSD) used for estimation of the Fraction of Affected Species (PAF).
- Combination by two different mixture models : Concentration Addition (CA) and Independent Addition (IA).
  - > provide the indicator of ecological risk called msPAF (fraction of species potentially affected by the mixture)
  - both models might also be mixed (model CAIA) => CA for substances with similar behavior then IA models is used to estimated the msPAF





### msPAF estimated with NPP released radionuclides and chemicals substances



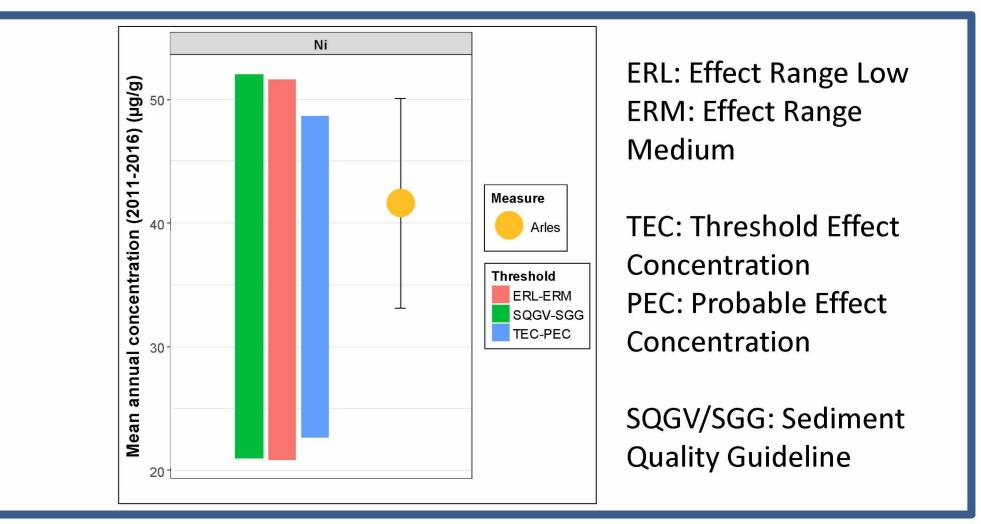


Contrarily to what is generally accepted, CA was not the **most conservative** in all cases due to very different SSD shapes (ionizing radiation vs. stable chemicals)

## **Perspective**<sup>d</sup>

Investigation of the ecological impact based on monitoring data (organics, inorganics and radionuclides) in Rhône River.

- $\blacktriangleright$  Many substances (**n**≈**1100**) and samples (**n**≈**232000**),
- > PCB, PAH or heavy metals sometimes exceeds environmental threshold example of nickel concentration at Arles =>
- Non negligible work to collect and combine these data (different locations, different periods, different sampling methods...).
  - **SSD not always available**



a This study was supported by the Rhône Sediment Observatory (OSR), a multi-partner research program partly funded by the Plan Rhône, and by the European Regional Development Fund (ERDF) allocated by the European Union. b Brown, J. E., et al. "The ERICA tool." Journal of Environmental Radioactivity 99.9 (2008): 1371-1383. c Beaumelle, Léa, et al. "Ecological risk assessment of mixtures of radiological and chemical stressors: Methodology to implement an msPAF approach." Environmental Pollution 231 (2017): 1421-1432. d This work is funded by the LabEx DRIIHM, French program "Investissements d'Avenir" (ANR-11-LABX-0010) which is managed by the ANR. It is supported by the OHM Vallée du Rhône