

## Alteration of the hydro-mechanical performances of a stabilised compacted soil exposed to successive wetting-drying cycles

Olivier Cuisinier, Farimah Masrouri, Abdelwadoud Mehenni

#### ▶ To cite this version:

Olivier Cuisinier, Farimah Masrouri, Abdelwadoud Mehenni. Alteration of the hydro-mechanical performances of a stabilised compacted soil exposed to successive wetting-drying cycles. Journal of Materials in Civil Engineering, 2020, 32 (11), pp.04020349. 10.1061/(ASCE)MT.1943-5533.0003270. hal-02888700

HAL Id: hal-02888700

https://hal.science/hal-02888700

Submitted on 3 Jul 2020

**HAL** is a multi-disciplinary open access archive for the deposit and dissemination of scientific research documents, whether they are published or not. The documents may come from teaching and research institutions in France or abroad, or from public or private research centers.

L'archive ouverte pluridisciplinaire **HAL**, est destinée au dépôt et à la diffusion de documents scientifiques de niveau recherche, publiés ou non, émanant des établissements d'enseignement et de recherche français ou étrangers, des laboratoires publics ou privés.

# 1 Alteration of the hydro-mechanical performances of a stabilised

compacted soil exposed to successive wetting-drying cycles

3	
4	
5	Olivier Cuisinier <sup>1*</sup> , Farimah Masrouri <sup>1</sup> & Abdelwadoud Mehenni <sup>1,2</sup>
6	
7	1 : LEMTA – UMR 7563 Université de Lorraine, CNRS. Vandœuvre-lès-Nancy. France
8	2 : Bouygues Construction. St-Quentin-en-Yvelines. France
9	
10	
11	
12	
13	
14	
15	
16	
17	
18	
19	* Corresponding author : Olivier Cuisinier
20	LEMTA, UMR 7563 Université de Lorraine-CNRS
21	2 rue du Doyen Marcel Roubault, BP 10162
22	F-54505 Vandœuvre-lès-Nancy Cedex, France
23	E-mail address: Olivier.Cuisinier@univ-lorraine.fr

24 ABSTRACT

This study intends to examine the impact of successive wetting and drying cycles on the strength and the hydraulic conductivity of lime and cement treated soil, with a special emphasis on the protocol that is employed to impose the cycles. Compacted specimens were cured for 90 days before being exposed to different numbers of wetting and drying cycles. These cycles were imposed to treated samples with two protocols. The first one is based on oven drying and full saturation, while the second one is based on the control of the relative humidity of the samples at room temperature, to thus obtain more realistic conditions for the wetting and drying cycles. The unconfined compressive strength and saturated hydraulic conductivity were monitored as a function of the number of cycles. The results highlight the role of the imposed wetting and drying cycles technique for a better assessment of the long term performances of treated soils. A special attention was also taken to evaluate the relationship between the alteration of hydraulic conductivity and mechanical strength as a function of the number of applied wetting and drying cycles. The results showed that the degradation of the strength of the treated samples is associated to a significant increase of their hydraulic conductivity as a function of the number of cycles.

#### Keywords:

39 Soil stabilisation; lime; cement; long term; wetting and drying cycles; strength; hydraulic conductivity

#### 1. Introduction

40

41

42

43

44

45

46

47

48

49

50

51

52

53

54

55

56

57

58

59

60

61

62

63

Soil stabilisation with lime and/or cement is commonly employed in geotechnical engineering to enhance soil characteristics like strength, bearing capacity, elastic modulus, among other features. The main effects of these treatments are relatively well characterised. Several authors (Bell, 1996; Brandl, 1981; Kafodya and Okonta, 2018; Little, 1995) showed that lime treatment improves the soil workability as well as the soil strength and elastic modulus. Lime can also have an impact on the hydraulic conductivity of soils depending on the compaction conditions (Le Runigo et al., 2009; McCallister and Petry, 1991), limit the swelling potential of expansive soils (Nalbantoglu and Tuncer, 2001; Stoltz et al., 2012), or improve soil resistance to erosion (Chevalier et al., 2012; Mehenni et al., 2016). In the case of cement addition, several studies showed the enhancement of mechanical characteristics of soils after cement treatment (Al-Amoudi, 2002; Sariosseiri and Muhunthan, 2009), a modification of the hydraulic conductivity (Bellezza and Fratalocchi, 2006), and a positive impact on swelling capacity in the case of expansive soils (Al-Rawas et al., 2005). Beyond the performance obtained with a given treatment, an important concern is the evaluation of the alteration of the performances of the treated soil over the service life of the structure to be built. Some in situ investigations of lime stabilised roads showed qualitatively that exposure to climatic conditions can have a negative impact on the behaviour of stabilised soils in the long term (Cuisinier and Deneele, 2008; Gutschick, 1978; Kelley, 1988). This was also evidenced through laboratory studies that showed that successive wetting/drying periods (Alavez-Ramirez et al., 2012; Chittoori et al., 2018; Guney et al., 2007; Khattab et al., 2007; Neramitkornburi et al., 2015; Rao et al., 2001) or repeated freezing/thawing (Bin-Shafique et al., 2010; Consoli et al., 2017; Dempsey and Thompson, 1968), etc.) may lead to a significant decrease of the treated soil hydromechanical characteristics. Other processes like leaching (Le Runigo et al., 2011; McCallister and Petry, 1991; Moghal et al., 2015), permanent contact with water (Kenai et al., 2006; Mehenni et al., 2015) can also induce a negative modification of the performances over time.

65

66

67

68

69

70

71

72

73

74

75

76

77

78

79

80

81

82

83

84

85

86

87

exposed to climatic conditions. In the context of this study, a particular attention was paid to the impact of successive wetting and drying on the performances of lime and cement stabilised soils. In most of the existing studies, the wetting and drying cycles experimental protocol is derived from the ASTM D559 standard (ASTM-D559, 2015) where the soil samples are alternatively immersed in water, and then placed in an oven for complete drying (Consoli et al., 2018; Guney et al., 2007; Horpibulsuk et al., 2016; Khoury and Zaman, 2007; Pedarla, 2009). The alteration degree can be evaluated by measuring the loss in mass of the samples after each cycle, or by the determination of mechanical characteristics as a function of the number of cycles (strength, resilient modulus, etc.). The beneficial effects of lime/cement stabilisation are partly lost once the mixture has been subjected to several wetting-drying cycles. However, this protocol could be considered relatively severe compared to the conditions a treated soil could be exposed to in situ. Indeed, during such cycles, the water content of the sample fluctuates between full saturation and totally dry state. Immersion in water may result in the progressive leaching of the treatment product out of the tested sample with a detrimental impact of long-term performance (Khattab et al., 2007; Le Runigo et al., 2011). Moreover, the high temperature the soil is exposed to in an oven could impede the results. First, the setting reactions are influenced by the temperature (Al-Mukhtar et al., 2010a, 2010b; Eades and Grim, 1960) and, secondly, it is also known that significant alteration of soil microstructure is associated to oven drying, especially compared to other methods of drying (Cuisinier and Laloui, 2004; Delage and Pellerin, 1984; Penumadu and Dean, 2000). Tang et al. (2011) showed that the bonding induced by lime-treatment are altered by successive wetting and drying. Therefore, a significant additional degradation of soil performance may result from a drying phase applied in an oven. Moreover, some authors suggested a positive relationship between the amplitude of the wetting and drying cycles and the degree of alteration of the performance (Cuisinier and Deneele, 2008; Stoltz et al., 2014). Therefore, employing an aggressive

Thus, several concerns exist regarding the long term characteristics of the stabilised soil over time when

88 method may lead to over-conservative conclusions about the long term performance of a given stabilised 89 soil exposed to wetting and drying cycles. 90 In this context, the objective of this study was to evaluate impact of the wetting and drying protocol on the 91 hydro mechanical behaviour of a lime or cement stabilised silty soil. Successive wetting and drying were 92 imposed to treat samples with two different protocols. The first one was derived from the ASTM D559 93 standard (ASTM-D559, 2015). The second one was based on the control of the relative humidity of the 94 samples at room temperature, to thus obtain more realistic conditions for the wetting and drying cycles. 95 Such protocol would permit to evaluate the alteration of the performance over time with the accumulation 96 of wetting and drying cycles. Both the unconfined compressive strength (UCS) and saturated hydraulic 97 conductivity were monitored as a function of the number of cycles.

#### 2. Materials and experimental setup

99 In this section, details regarding the tested materials, the experimental protocols and setups are 100 successively provided.

#### 2.1. Materials

98

101

102

103

104

105

106

107

108

109

110

111

112

The soil selected to perform this study was sampled in Northern France. The main characteristics are provided in Table 1. The mineralogical composition of the untreated soil was evaluated using X-ray diffraction. The results showed that the soil is mainly composed of quartz and feldspars, its clay fraction being composed of illite and kaolinite with a significant amount of interstratified illite and smectite minerals (Mehenni, 2015). The soil can be classified as CL according ASTM standard D2487, or A2 according the French classification system (LCPC–SETRA, 2000).

Quicklime (1 and 3%) and cement (3 and 6%) were selected as the treatment products. The product dosages were calculated on a dry soil weight basis. These quantities of treatment product were defined based on common practices relative to the use of these products in France (LCPC–SETRA, 2000). The quicklime contained more than 94% of quicklime (CaO). The category of the cement was CEM II with a proportion of 65% of clinker, 35% of limestone and fly ash.

#### 2.2. Samples preparation

113

114

115

116

117

118

119

120

121

122

123

124

125

126

127

128

129

130

131

132

133

134

135

136

137

First, the optimum water content and the maximum dry density for each soil for each treatment dosage were determined. The compaction characteristics of the soils, treated and untreated are provided in Table 2. The main concern of this study was focused on the hydromechanical performance of stabilised soils (strength and hydraulic conductivity). It has been shown that the hydraulic conductivity is minimum on the wet side of optimum (Benson and Daniel, 1990; Mitchell et al., 1965; Watabe et al., 2000). The investigations were focused on one specific compaction state for each treatment and each corresponding percentage, on the wet side of the optimum. This state was defined by  $W = W_{OMC+3\%}$  and  $\rho_{d} = 0.96 \rho_{dmax}$ , depending on the nature and percentage of each treatment, where w is the compaction moisture content (%),  $w_{OMC}$  is the optimum moisture content (%),  $p_d$  is the dry density (Mg/m<sup>3</sup>) and  $p_{dmax}$  is the maximum dry density (Mg/m<sup>3</sup>) (Table 2). In a first stage, the moisture content was set to the target value for compaction. A storage period of 24h permitted the homogenisation of the moisture content of the soil. Then, the soil and the treatment product were mixed in a mechanical mixer during a few minutes. The compaction curves were determined for each type and percentage of treatment according to the standard ASTM-D 698. Lime/soil mixtures were left for 1 hour in an airtight container before compaction to allow for the immediate reactions to take place. In the case of cement, compaction was carried out within a few minutes (maximum of 30 min) after the mixing process, to limit the impact of the setting reactions. The compacted samples were wrapped in plastic sheets and kept at  $20.0 \pm 1.5$ °C during the curing period, avoiding thus water exchange. This protocol has been employed in several studies (John et al., 2011; Lemaire et al., 2013; Okyay and Dias, 2010; Tang et al., 2011). The soil samples employed for strength and permeability determination, untreated and treated, were statically compacted by static axial compression in a cylindrical mold to the target dry density (Table 2) (European standard, 2005). The initial height of the samples was 70 mm with a diameter of 35 mm. After

139

140

141

142

143

144

145

146

147

148

149

150

151

152

153

154

155

156

157

158

159

treatment and compaction, the soil specimens were sealed in airtight bags and cured at 20°C during a period of 90 days prior to use.

#### 2.3. Wetting and drying protocols

Two experimental protocols were employed to impose the wetting and drying cycles. The first one is derived from the ASTM 559 standard. Samples, after the selected curing period, were successively immersed in demineralised water for two days, and then oven dried at 60°C for another two days in an oven. This method is denoted AG in the remaining of the paper. The second method employed a climatic chamber (SECASI technologies SH-600 ©) to impose the drying phase to the sample under a relative humidity of 54 % and a temperature of 20°C. This humidity was selected as it corresponds to the mean relative humidity than can be reached in summer in the Northern part of France. The wetting phase was applied by capillary rise: the samples were placed over a porous stone in contact with demineralised water. The samples were placed in a closed chamber, the temperature being maintained at 20°C and the relative humidity of the chamber close to saturation. To ensure homogeneity of the samples, they were periodically turned back during the wetting phase. One wetting and drying cycle lasted approximately 25 days. This method is denoted HR in the remaining of the paper. The temperature was kept at 20°C for the different phases to avoid any impact of temperature modification. on the long term behaviour of the samples with that protocol. In both cases, the mass of the samples was checked at the end of each phase and their dimensions measured. The moisture content of the samples at the end of each wetting and each drying phases was estimated. Only samples without a dry mass loss lower than 5% compared to the initial state were employed for strength and permeability analysis. The performances were determined up to 12 wetting and drying cycles.

161

#### 2.4. Determination of mechanical and hydraulic characteristics

Unconfined compressive strength UCS was determined with a displacement rate of 1.04 mm.min<sup>-1</sup>. For 162 each combination of parameters, three samples were tested. The results provided are the mean of these 163 three values. 164 Saturated hydraulic conductivity was determined in flexible wall permeameters connected to three 165 pressure volume controllers installed in a temperature-controlled room. This technique was used to limit 166 preferential flow paths along the sample, especially after the wetting and drying cycles. The protocol 167 developed to ensure full saturation of the samples is described in Table 3. The inflow and outflow were 168 also carefully monitored. The final degree of saturation, after the test, was determined and was always 169 higher than 98.5 %. More details about the protocol can be found in (Mehenni, 2015). One complete 170 hydraulic conductivity determination test lasted about a month. 171 The impact of the wetting and drying cycles was quantified relatively to the performances of the treated 172 soil cured at constant water content, without being exposed to wetting and drying cycles and kept up to 173 300 days at constant temperature, wrapped in plastic to avoid any loss or gain of water exchange with 174 the atmosphere. 175 This comparison must take into account the time required to impose the different cycles since 4 days are 176 required for the method AG while 25 days are necessary for HR method (Figure 1). Therefore, the results 177 will be plotted as a function of the time elapsed since the compaction of the samples.

#### 3. Impact of the wetting and drying cycles on the sample strength

179 This section is dedicated to the presentation of the impact of the wetting and drying cycles on the strength 180 of the samples.

#### 3.1. Untreated soil

178

181

182

183

184

The first test series was performed on the untreated soil samples, as a reference (Figure 2). In the case of the AG cycles, the samples were destroyed during the first cycle without the possibility to perform the mechanical tests. A slight reduction of the UCS of the untreated silt can be evidenced after the imposition

of the cycles with the method HR. After 12 cycles the UCS was 121 kPa, the mean water content of the samples at the time of testing being equal to  $17.5 \pm 1$  %, comparable to the initial moisture content of the samples (Table 2). Thus, the strength of the untreated soil after the cycles is of the same order of magnitude as the strength of the samples not submitted to wetting and drying cycles. Therefore, the impact of the wetting and drying cycles imposed with the HR method is limited.

#### 3.2. Lime-treated samples

Samples treated with 1 % of quicklime were submitted to the wetting and drying cycles after 90 days of curing at 20°C in hermetically sealed bags. During this curing period, strength increased from 200 kPa, one day after compaction up to 340 kPa after 90 days (Figure 3). The imposition of wetting and drying cycles with the AG method resulted in the destruction of the samples after the first cycle. The first cycles with the HR method induced a progressive decrease of the performance of the-treated soil. It remained stable between 6 and 12 cycles. The final strength was of the same order of magnitude as the UCS after 1 day of curing. The strength after 12 cycles can be compared to the strength of the sample cured for 300 days. The HR cycles reduced by a factor of 50% the strength of the treated soil. It should be noted that the samples evidenced no external signs of degradation after the cycles under these conditions.

In the case of the samples treated with 3 % of quicklime, the strength increased from about 250 kPa one day after compaction up to about 700 kPa after 300 days without cycles (Figure 4). The AG cycles led to an important decrease of the strength after 1 cycles. The HR method is associated to a significant decrease of the strength up to 3 cycles, subsequent cycles did not impact significantly the strength of the stabilised silt. The loss of strength after 12 cycles is about 60 % compared to the sample not submitted to wetting and drying and stored for 300 days at constant temperature.

#### 3.3. Cement-treated samples

The impact of the accumulation of wetting and drying cycles on the samples treated with 3 % of cement is plotted in Figure 5. The AG cycles induced a progressive continuous decrease of the strength. It was not possible to test the samples after 7 cycles since they were extensively degraded. The HR cycles led

to a progressive decrease of the strength of the samples, with a stabilisation of the performance after 3 cycles of wetting and drying. Compared to the sample stored 300 days without cycles, 12 HR cycles induced a loss of performance of the cement-treated soil of about 50 %. Similar trends were obtained with the samples treated with 6 % of cement (Figure 6). However, in the case of the AG cycles, the strength of the samples reached a stable value after 12 cycles. The cycles induced a reduction by a factor of 2 of the performance of the soil compared to the reference. HR cycles lead to a progressive decrease of the strength down to 750 kPa after 12 cycles, corresponding to a reduction of about 50 % of the strength of the cement-treated soil.

#### 4. Impact of the wetting drying cycles on the hydraulic conductivity

This section is dedicated to the presentation of the hydraulic conductivity results.

#### 4.1. Untreated soil

The hydraulic conductivity of the untreated soil increased from  $6.0 \times 10^{-09}$  m/s up to  $5.0 \times 10^{-08}$  m/s after the imposition of 6 HR cycles, corresponding to about one order of magnitude (Figure 7). The hydraulic conductivity remained stable between 6 and 12 cycles. It was not possible to determine the hydraulic conductivity after the AG cycles, the sample being too much damaged even after one cycle of wetting and drying.

#### 4.2. Lime-treated samples

The hydraulic conductivity of the samples treated with 1% of quicklime was equal to  $9.0 \times 10^{-09}$  m/s, after 90 days of curing, slightly higher than the hydraulic conductivity of the untreated soil (Figure 8). After 300 days of curing, no significant modification of the hydraulic conductivity was observed. The imposition of the cycles with the HR method led to a progressive increase of the permeability up to  $6.0 \times 10^{-08}$  m/s after 6 cycles, the permeability remained stable between 6 and 12 cycles. After the first cycle with the AGmethod, the results showed an increase of the permeability after the first wetting and drying cycle. Additional cycles led to a dramatic degradation of the sample, proper measurement of the permeability being no longer possible.

The variation of the hydraulic conductivity of samples treated with 3 % of quicklime as a function of the number of wetting and drying cycles is plotted in Figure 9. Before the imposition of wetting and drying cycles, the hydraulic conductivity was equal to  $1.0 \times 10^{-09}$  m/s after 90 days of curing. A dramatic increase of the hydraulic conductivity up to  $2.0 \times 10^{-07}$  m/s was observed after 6 cycles of wetting and drying performed with HR method. No loss of mass or modification of dimensions was evidenced during the cycles. The samples did not exhibit any external sign of damage. With the AG wetting and drying protocol, an increase of hydraulic conductivity was observed even after the first cycle up to  $4.80 \times 10^{-08}$  m/s, and remained almost constant after 6 cycles.

#### 4.3. Cement-treated samples

The hydraulic conductivity of the samples treated with 3 % of cement was equal to  $2.0 \times 10^{-09}$  m/s (Figure 10). The hydraulic conductivity increased progressively by more than one order of magnitude after the imposition of 12 cycles with the HR method, without any sign of external degradation of the samples. The wetting and drying cycles with the AG method induced similar increase of the hydraulic conductivity after 6 cycles, up to  $2.1 \times 10^{-08}$  m/s. It was not possible to determine the hydraulic conductivity for a larger number of cycles because of the degradation of the sample. This degradation might explain the dispersion in the results that was observed after 3 and 6 cycles.

The results obtained with 6% of cement are plotted in Figure 11. After 90 days of curing the hydraulic conductivity of the treated soil was lower than  $10^{-9}$  m/s. The imposition of the cycles with the HR method is associated to a progressive increase of the hydraulic conductivity of the treated soil up to  $4.9 \times 10^{-08}$  m/s, after 12 wetting and drying cycles. Similar trend was observed consequently to the imposition of the cycles with the AG, the hydraulic conductivity was equal to  $2.0 \times 10^{-08}$  m/s after 12 wetting and drying cycles. In both cases, the cycles induced an increase of the permeability without any significant external degradation of the samples or loss of mass over the cycles.

#### 5. Discussion

258

259

260

261

262

263

264

265

266

267

268

269

270

271

272

273

274

275

276

277

278

279

280

281

282

The results evidenced a positive relationship between the strength degradation and the relative increase of hydraulic conductivity, after the wetting and drying cycles, for both AG and HR protocols. On one hand, it is known that the silty soil micro-structure is dramatically altered by cyclic moisture content modification (Cuisinier and Laloui, 2004; Koliji et al., 2006; Stoltz et al., 2012), the soil hydraulic conductivity being directly impacted by these modifications of the micro-structure (Albrecht and Benson, 2001; Romero, 2013; Romero and Simms, 2008). On the other hand, some authors explained the impact of wetting and drying cycles on the performance of lime-treated samples by a progressive alteration of the soil microstructure (Aldaood et al., 2014; Consoli et al., 2018; Tang et al., 2011), i.e. the cementation between the particles. This impact of the cycles on the micro-structure of the soil, might also be connected to the fact that the samples were initially prepared at a moisture content on the wet side of the optimum moisture content, to minimise the hydraulic conductivity. Indeed, some authors showed that, for untreated compacted soils, the higher the water content, the more important the micro-structural modifications induced by drying (Birle et al., 2008; Chen et al., 2017). The results also allowed to discuss the impact of the wetting and drying protocols as a function of the treatment product and the dosage. The UCS test results were also plotted as a function of the number of wetting and drying cycles (Figure 12). The results showed that the AG-cycles tend to induce a significantly higher degradation of the samples with both lime contents, and with 3% of cement. The difference between the results obtained with the two types of wetting drying cycles increased progressively with the number of cycles. Moreover, with the HR method, the results tend to indicate a stabilisation of the performance after a certain number of wetting and drying cycles. Some authors showed that imposing the first wetting and drying cycles could induce a significant modification of the microstructure of the soil, the microstructure remaining constant after subsequent cycles. The extent of the reorganisation, and thus the modification of the hydromechanical behaviour of the material being a function of the moisture content (i.e. suction) amplitude (Chen et al., 2018; He et al., 2017). Moreover, the fact that with 6% of cement, the results obtained with two protocols are equivalent should be noted. Optimisation of the treatment product dosage implies the limitation of the amount of treatment product.. Employing the AG-method may lead to an underestimation of the long term performance of a treated soil, especially when an optimisation of the dosage is needed..

#### 6. Conclusions

283

284

285

286

287

288

289

290

291

292

293

294

295

296

297

298

299

300

301

302

303

304

305

306

The long term performance of a stabilised compacted soil was studied by its exposition to repeated wetting and drying cycles employing different protocols. The results showed that the exposure to wetting and drying cycles with both experimental protocols AG and HR has a negative impact on the strength of a treated soil as well as on its hydraulic conductivity. Both methods employed for wetting and drying are able to provide an evaluation of the performance alteration as a function of the number of cycles. However, the method based on oven drying and full immersion (AG) appeared to be conservative, since it conducted to the destruction of the samples treated with a smaller amount of treatment product while using the HR wetting and drying method. The results also showed that the degradation of the strength of the treated samples due to wetting and drying cycles is associated to an increase of up to two orders of magnitude of the hydraulic conductivity. This study shows that assessing the impact of wetting and drying cycles on mechanical and hydraulic behaviour of a stabilised soil is of primary importance since they can induce a dramatic alteration of the behaviour. The relevance of the experimental protocol employed to reproduce the cycles in the laboratory must be carefully evaluated since it could lead to over-conservative conclusions, or to the selection of a higher dosage of treatment products. Additional experiments and analysis are required to better identify the mechanisms at the origin of the degradation of the performances. These potential weathering processes should be taken into account in the design of engineering structures including soil treatment. The impact of the amplitude of the moisture content variation during the wetting and drying cycles should be investigated to better understand the degradation process.

#### 307 **7. Acknowledgement**

- The authors would like to thanks the support of Bouygues Travaux Publics for the completion of this work.
- The opinions, findings, conclusions, and recommendations expressed herein are those of the authors and
- do not necessarily represent the views of the sponsor.

#### 311 **8. References**

318

319

320

321

322

323

324

325

326

327

328

329

332

339

340

- 312 Al-Amoudi, O.S.B., 2002. Characterization and chemical stabilization of Al-Qurayyah sabkha soil. J. 313 Mater. Civ. Eng. 14, 478–484.
- 314 Alavez-Ramirez, R., Montes-Garcia, P., Martinez-Reyes, J., Cristina Altamirano-Juarez, D., Gochi-Ponce, 315 Y., 2012. The use of sugarcane bagasse ash and lime to improve the durability and mechanical 316 properties compacted soil blocks. Constr. Build. Mater. 34. of 317 https://doi.org/10.1016/j.conbuildmat.2012.02.072
  - Albrecht, B.A., Benson, C.H., 2001. Effect of Desiccation on Compacted Natural Clays. J. Geotech. Geoenvironmental Eng. 127, 67–75. https://doi.org/10.1061/(ASCE)1090-0241(2001)127:1(67)
    - Aldaood, A., Bouasker, M., Al-Mukhtar, M., 2014. Impact of wetting–drying cycles on the microstructure and mechanical properties of lime-stabilized gypseous soils. Eng. Geol. 174, 11–21. https://doi.org/10.1016/j.enggeo.2014.03.002
    - Al-Mukhtar, M., Lasledj, A., Alcover, J.-F., 2010a. Behaviour and mineralogy changes in lime-treated expansive soil at 20°C. Appl. Clay Sci. 50, 191–198. https://doi.org/10.1016/j.clay.2010.07.023
    - Al-Mukhtar, M., Lasledj, A., Alcover, J.-F., 2010b. Behaviour and mineralogy changes in lime-treated expansive soil at 50°C. Appl. Clay Sci. 50, 199–203. https://doi.org/10.1016/j.clay.2010.07.022
    - Al-Rawas, A.A., Hago, A.W., Al-Sarmi, H., 2005. Effect of lime, cement and sarooj (artificial pozzolan) on the swelling potential of an expansive soil from Oman. Build. Environ. 40, 681–687. https://doi.org/10.1016/j.buildenv.2004.08.028
- ASTM, n.d. Practice for Classification of Soils for Engineering Purposes (Unified Soil Classification System). ASTM International. https://doi.org/10.1520/D2487-17
  - ASTM-D559, 2015. Standard test methods for wetting and drying compacted soil-cement mixtures.
- 333 Bell, F.G., 1996. Lime stabilization of clay minerals and soils. Eng. Geol. 42, 223–237. 334 https://doi.org/10.1016/0013-7952(96)00028-2
- Bellezza, I., Fratalocchi, E., 2006. Effectiveness of cement on hydraulic conductivity of compacted soilcement mixtures. Ground Improv. 10, 77–90.
- Benson, G.H., Daniel, D.E., 1990. Influence of clods on hydraulic conductivity of compacted clay. J. Geotech. Eng. 116, 1231–1248.
  - Bin-Shafique, S., Rahman, K., Yaykiran, M., Azfar, I., 2010. The long-term performance of two fly ash stabilized fine-grained soil subbases. Resour. Conserv. Recycl. 54, 666–672. https://doi.org/10.1016/j.resconrec.2009.11.007
- Birle, E., Heyer, D., Vogt, N., 2008. Influence of the initial water content and dry density on the soil–water retention curve and the shrinkage behavior of a compacted clay. Acta Geotech. 3, 191–200. https://doi.org/10.1007/s11440-008-0059-y
- Brandl, H., 1981. Alteration of soil parameters by stabilization with lime, in: 10th International Conference on Soil Mechanics and Foundation Engineering - June 15-19, 1981. pp. 587-594.
- Chen, R., Xu, T., Lei, W., Zhao, Y., Qiao, J., 2018. Impact of multiple drying–wetting cycles on shear behaviour of an unsaturated compacted clay. Environ. Earth Sci. 77, 683. https://doi.org/10.1007/s12665-018-7868-6

- Chen, X., Hu, K., Chen, J., Zhao, W., 2017. Laboratory Investigation of the Effect of Initial Dry Density and Grain Size Distribution on Soil–Water Characteristic Curves of Wide-Grading Gravelly Soil. Geotech. Geol. Eng. https://doi.org/10.1007/s10706-017-0362-1
  - Chevalier, C., Haghighi, I., Herrier, G., 2012. Resistance to erosion of lime treated soils: a complete parametric study in laboratory, in: ICSE6 Paris August 27-31, 2012. pp. 1065–1072.
    - Chittoori, B.C.S., Puppala, A.J., Pedarla, A., 2018. Addressing Clay Mineralogy Effects on Performance of Chemically Stabilized Expansive Soils Subjected to Seasonal Wetting and Drying. J. Geotech. Geoenvironmental Eng. 144, 04017097. https://doi.org/10.1061/(ASCE)GT.1943-5606.0001796
    - Consoli, N.C., da Silva, K., Filho, S., Rivoire, A.B., 2017. Compacted clay-industrial wastes blends: Long term performance under extreme freeze-thaw and wet-dry conditions. Appl. Clay Sci. 146, 404–410. https://doi.org/10.1016/j.clay.2017.06.032
    - Consoli, N.C., Quiñónez Samaniego, R.A., González, L.E., Bittar, E.J., Cuisinier, O., 2018. Impact of Severe Climate Conditions on Loss of Mass, Strength, and Stiffness of Compacted Fine-Grained Soils–Portland Cement Blends. J. Mater. Civ. Eng. 30, 04018174. https://doi.org/10.1061/(ASCE)MT.1943-5533.0002392
    - Cuisinier, O., Deneele, D., 2008. Long-term behaviour of lime-treated expansive soil submitted to cyclic wetting and drying, in: Unsaturated Soils: Advances in Geo-Engineering Proceedings of the 1st European Conference on Unsaturated Soils, E-UNSAT 2008. pp. 327–333.
    - Cuisinier, O., Laloui, L., 2004. Fabric evolution during hydromechanical loading of a compacted silt. Int. J. Numer. Anal. Methods Geomech. 28, 483–499.
    - Delage, P., Pellerin, F.M., 1984. Influence de la lyophilisation sur la structure d'une argile sensible du Québec. Clay Miner. 19, 151–160.
    - Dempsey, B.J., Thompson, M.R., 1968. Durability properties of lime-soil mixtures. Highw. Res. Rec. 235, 61–75.
    - Eades, J.L., Grim, R.E., 1960. Reaction of hydrated lime with pure clay minerals in soil stabilization. Highw. Res. Board Bull. 262, 51–63.
    - European standard, 2005. EN 13286-53 Unbound and hydraulically bound mixtures Part 53: Methods for the manufacture of test specimens of hydraulically bound mixtures using axial compression.
    - Guney, Y., Sari, D., Cetin, M., Tuncan, M., 2007. Impact of cyclic wetting–drying on swelling behavior of lime-stabilized soil. Build. Environ. 42, 681–688. https://doi.org/10.1016/j.buildenv.2005.10.035
    - Gutschick, K.A., 1978. Lime stabilization under hydraulic conditions, in: 4th Lime Congress. pp. 1–20.
    - He, Y., Cui, Y.-J., Ye, W.-M., Conil, N., 2017. Effects of wetting-drying cycles on the air permeability of compacted Téguline clay. Eng. Geol. 228, 173–179. https://doi.org/10.1016/j.enggeo.2017.08.015
    - Horpibulsuk, S., Suksiripattanapong, C., Samingthong, W., Rachan, R., Arulrajah, A., 2016. Durability against Wetting–Drying Cycles of Water Treatment Sludge–Fly Ash Geopolymer and Water Treatment Sludge–Cement and Silty Clay–Cement Systems. J. Mater. Civ. Eng. 28, 04015078. https://doi.org/10.1061/(ASCE)MT.1943-5533.0001351
    - John, U.E., Jefferson, I., Boardman, D.I., Ghataora, G.S., Hills, C.D., 2011. Leaching evaluation of cement stabilisation / solidification treated kaolin clay. Eng. Geol. 123, 315–323. https://doi.org/10.1016/j.enggeo.2011.09.004
    - Kafodya, I., Okonta, F., 2018. Effects of natural fiber inclusions and pre-compression on the strength properties of lime-fly ash stabilised soil. Constr. Build. Mater. 170, 737–746. https://doi.org/10.1016/j.conbuildmat.2018.02.194
- Kelley, C.M., 1988. A long range durability study of lime stabilized bases at military posts in the southwest. Bull. 328 2nd Ed.
- Kenai, S., Bahar, R., Benazzoug, M., 2006. Experimental analysis of the effect of some compaction methods on mechanical properties and durability of cement stabilized soil. J. Mater. Sci. 41, 6956–6964. https://doi.org/10.1007/s10853-006-0226-1

406

407

408

409

410

411

412

413

414

415

420

421

422

423

424

425

426

427

428

429

430

431

432

433

434

435

436

437

438

439

- Khattab, S.A.A., Al-Mukhtar, M., Fleureau, J.-M., 2007. Long-term stability characteristics of a lime-treated plastic soil. J. Mater. Civ. Eng. 19, 358–366.
- Khoury, N., Zaman, M.M., 2007. Durability of stabilized base courses subjected to wet–dry cycles. Int. J. Pavement Eng. 8, 265–276. https://doi.org/10.1080/10298430701342874
- Koliji, A., Laloui, L., Cusinier, O., Vulliet, L., 2006. Suction induced effects on the fabric of a structured soil. Transp. Porous Media 64, 261–278. https://doi.org/10.1007/s11242-005-3656-3
  - LCPC-SETRA, 2000. Traitement des sols à la chaux et/ou aux liants hydrauliques Application à la réalisation des remblais et des couches de forme. LCPC-SETRA, Paris, France.
  - Le Runigo, B., Cuisinier, O., Cui, Y.-J., Ferber, V., Deneele, D., 2009. Impact of initial state on the fabric and permeability of a lime-treated silt under long-term leaching. Can. Geotech. J. 46, 1243–1257. https://doi.org/10.1139/T09-061
  - Le Runigo, B., Ferber, V., Cui, Y.J., Cuisinier, O., Deneele, D., 2011. Performance of lime-treated silty soil under long-term hydraulic conditions. Eng. Geol. 118, 20–28. https://doi.org/10.1016/j.enggeo.2010.12.002
  - Lemaire, K., Deneele, D., Bonnet, S., Legret, M., 2013. Effects of lime and cement treatment on the physicochemical, microstructural and mechanical characteristics of a plastic silt. Eng. Geol. 166, 255–261. https://doi.org/10.1016/j.enggeo.2013.09.012
- Little, D.N., 1995. Handbook for stabilization of pavement subgrades and base courses with lime. Natl. Lime Assoc. 219 p.
- McCallister, L.D., Petry, T.M., 1991. Physical property changes in a lime-treated expansive clay caused by leaching. Transp. Res. Rec. 1295, 37–44.
  - Mehenni, A., 2015. Comportement hydromécanique et érosion des sols fins traités. Université de Lorraine.
  - Mehenni, A., Cuisinier, O., Masrouri, F., 2016. Impact of Lime, Cement, and Clay Treatments on the Internal Erosion of Compacted Soils. J. Mater. Civ. Eng. 28, 04016071. https://doi.org/10.1061/(ASCE)MT.1943-5533.0001573
  - Mehenni, A., Cuisinier, O., Masrouri, F., 2015. Hydro-mechanical behavior and erodability of treated soils: short term effects and sustainability, in: Proceedings of the 16th European Conference on Soil Mechanics and Geotechnical Engineering. Edimburgh, pp. 2817–2822.
  - Mitchell, J.K., Hooper, D.R., Campanella, R.G., 1965. Permeability of compacted clays. J. Soil Mech. Found. Div. 91, 41–65.
    - Moghal, A.A.B., Kareem Obaid, A.A., Al-Refeai, T.O., Al-Shamrani, M.A., 2015. Compressibility and Durability Characteristics of Lime Treated Expansive Semiarid Soils. J. Test. Eval. 43, 20140060. https://doi.org/10.1520/JTE20140060
  - Nalbantoglu, Z., Tuncer, E.R., 2001. Compressibility and hydraulic condictivity of a chemically treated expansive clay. Can. Geotech. J. 38, 154–160.
  - Neramitkornburi, A., Horpibulsuk, S., Shen, S.L., Chinkulkijniwat, A., Arulrajah, A., Disfani, M.M., 2015. Durability against wetting–drying cycles of sustainable Lightweight Cellular Cemented construction material comprising clay and fly ash wastes. Constr. Build. Mater. 77, 41–49. https://doi.org/10.1016/j.conbuildmat.2014.12.025
  - Okyay, U.S., Dias, D., 2010. Use of lime and cement treated soils as pile supported load transfer platform. Eng. Geol. 114, 34–44. https://doi.org/10.1016/j.enggeo.2010.03.008
- Pedarla, A., 2009. Durability studies on stabilization effectiveness of soils containing different fractions of montmorillonite.
- Penumadu, D., Dean, J., 2000. Compressibility effect in evaluating the pore-size distribution of kaolin clay using mercury intrusion porosimetry. Can. Geotech. J. 37, 393–405. https://doi.org/10.1139/t99-121
- Rao, S.M., Reddy, B.V.V., Muttharam, M., 2001. The impact of cyclic wetting and drying on the swelling behaviour of stabilized expansive soils. Eng. Geol. 60, 223–233. https://doi.org/10.1016/S0013-7952(00)00103-4

- Romero, E., 2013. A microstructural insight into compacted clayey soils and their hydraulic properties. Eng. Geol. 165, 3–19. https://doi.org/10.1016/j.enggeo.2013.05.024
  - Romero, E., Simms, P.H., 2008. Microstructure Investigation in Unsaturated Soils: A Review with Special Attention to Contribution of Mercury Intrusion Porosimetry and Environmental Scanning Electron Microscopy. Geotech. Geol. Eng. 26, 705–727. https://doi.org/10.1007/s10706-008-9204-5
    - Sariosseiri, F., Muhunthan, B., 2009. Effect of cement treatment on geotechnical properties of some Washington State soils. Eng. Geol. 104, 119–125. https://doi.org/10.1016/j.enggeo.2008.09.003
    - Stoltz, G., Cuisinier, O., Masrouri, F., 2014. Weathering of a lime-treated clayey soil by drying and wetting cycles. Eng. Geol. 181, 281–289. https://doi.org/10.1016/j.enggeo.2014.08.013
    - Stoltz, G., Cuisinier, O., Masrouri, F., 2012. Multi-scale analysis of the swelling and shrinkage of a limetreated expansive clayey soil. Appl. Clay Sci. 61, 44–51. https://doi.org/10.1016/j.clay.2012.04.001
    - Tang, A.M., Vu, M.N., Cui, Y.-J., 2011. Effects of the maximum soil aggregates size and cyclic wetting-drying on the stiffness of a lime-treated clayey soil. Géotechnique 61, 421–429.
  - Watabe, S., Leroueil, S., Le Bihan, J.P., 2000. Influence of compaction conditions on pore-size distribution and satuarated hydraulic conductivity of a glacial till. Can. Geotech. J. 37, 1184–1194.

Page 17 of 32

Tables

### Table 1. Identification characteristics of the soil employed in this study.

Characteristics	Value		
Liquid limit (%)	28.5		
Plastic limit (%)	20.5		
Plasticity index (%)	8.0		
Passing sieve 80 µm (%)	99.2		
Clay size content (<2 µm) (%)	6.0		
Specific gravity Gs (-)	2.64		

469

Table 2. Impact of the different treatments on the compaction characteristics of the selected soil.

Type of	Notation	Optimum Proct	·	Compaction characteristics for the tested samples	
treatment	Notation	Pdmax	<b>W</b> OMC	$ ho_{ m d}$	W
		(Mg/m³)	(%)	(Mg/m³)	(%)
Silt	S	1.82	15.0	1.73	17.5
+ 1% lime	SL 1%	1.75	17.5	1.70	20.0
+ 3% lime	SL 3%	1.71	17.5	1.66	20.0
+ 3% cement	SC 3%	1.81	15.0	1.75	17.5
+ 6% cement	SC 6%	1.82	15.0	1.75	17.5

## Table 3. Saturation protocol for testing the saturated hydraulic conductivity in flexible wall

### 473 permeameter.

		Hydraulic	Base	Тор	Mean confining total	Mean confining
Phase	Time	gradient	pressure	pressure	stress $\sigma_3$	effective stress $\sigma'_3$
		(-)	(kPa)	(kPa)	(kPa)	(kPa)
1	1 to 3	42	30	0	50	35
'	days	42	30	U	50	33
2	1 week	21	30	20	50	25
3	1 week	21	80	70	100	25
4	1 week	21	180	170	200	25

FIGURES FIGURES

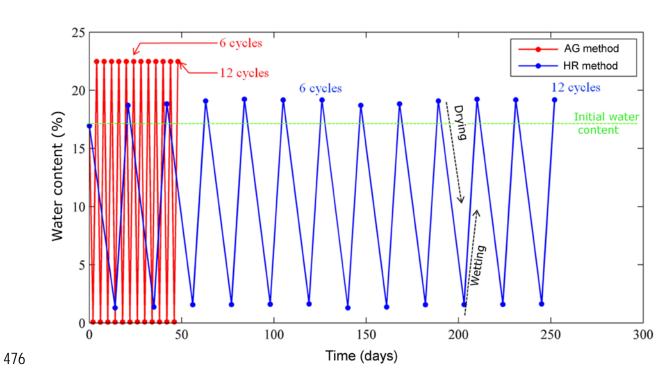


Figure 1. Time duration of the different experiments as a function of the wetting and drying protocol.

478

480

481

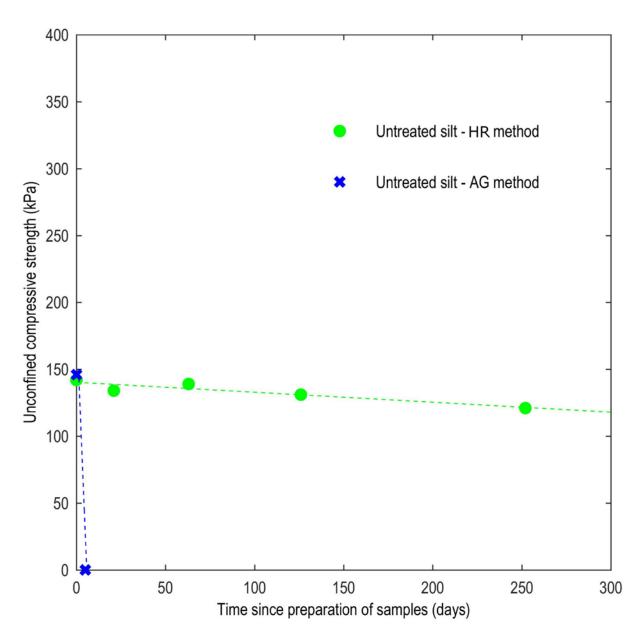


Figure 2. Impact of the wetting and drying cycles on the strength of the untreated soil.

Page 22 of 32

483

484

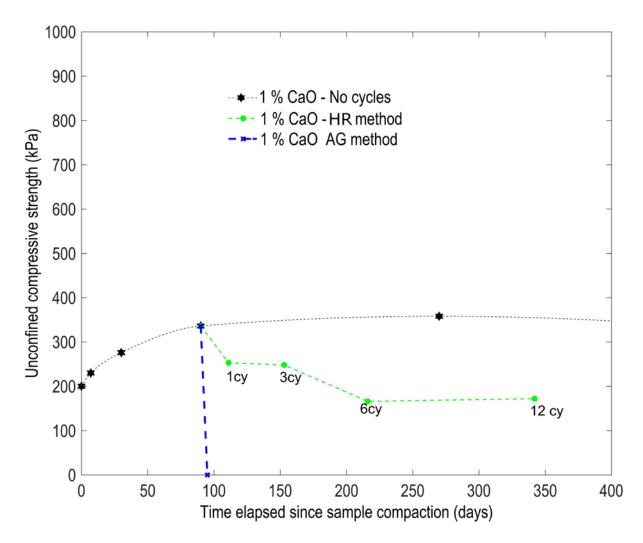


Figure 3. Impact of the wetting/drying cycles on the UCS of samples treated with 1 % of quicklime.

486

487

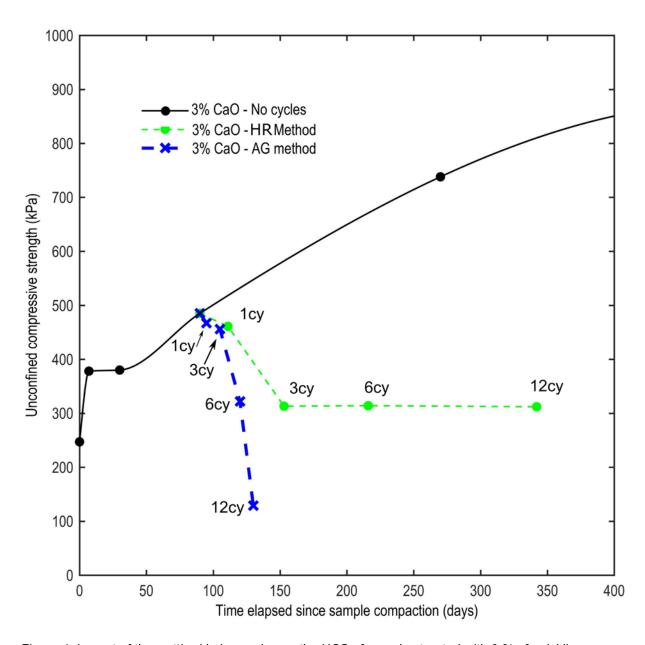


Figure 4. Impact of the wetting/drying cycles on the UCS of samples treated with 3 % of quicklime.

490

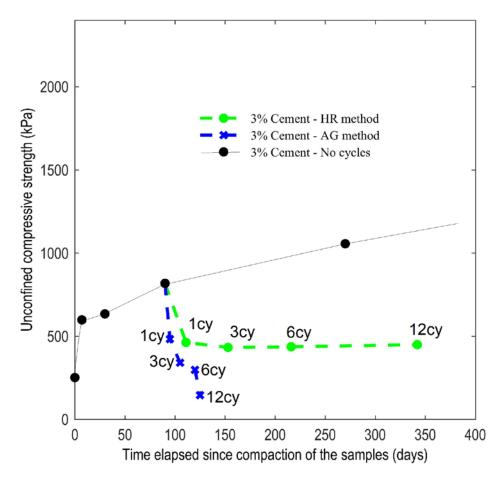


Figure 5. Impact of the wetting/drying cycles on the UCS of samples treated with 3 % of cement.

492

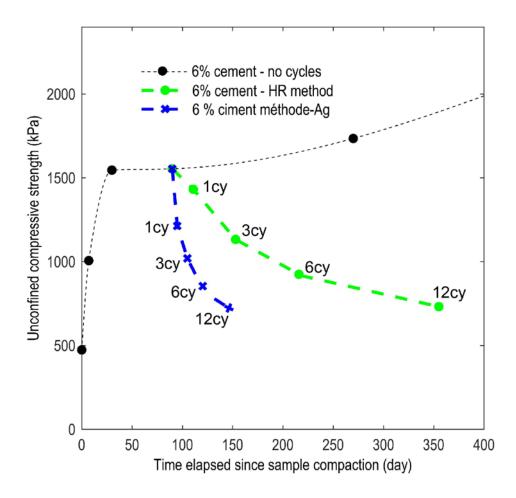


Figure 6. Impact of the wetting/drying cycles on the UCS of samples treated with 6 % of cement.

495

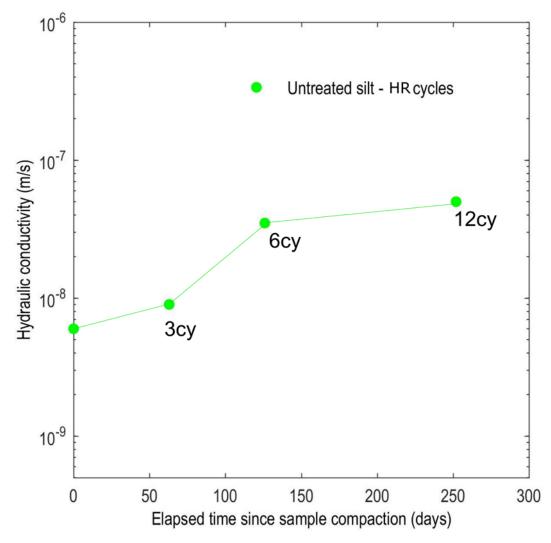


Figure 7. Impact of wetting and drying cycles on saturated hydraulic conductivity of the untreated silt.

500

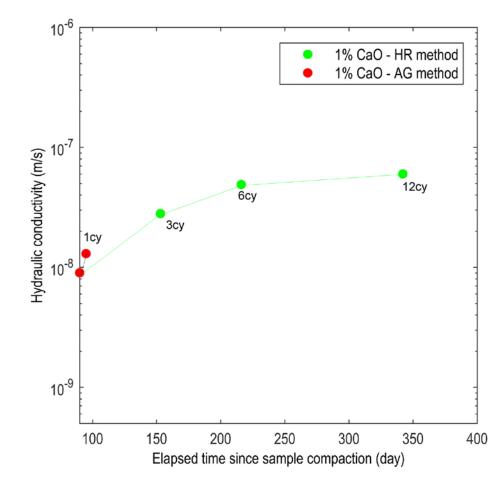


Figure 8. Impact of wetting and drying cycles on saturated hydraulic conductivity of the silt treated with 1% of quicklime.

Page 28 of 32

502

503

504

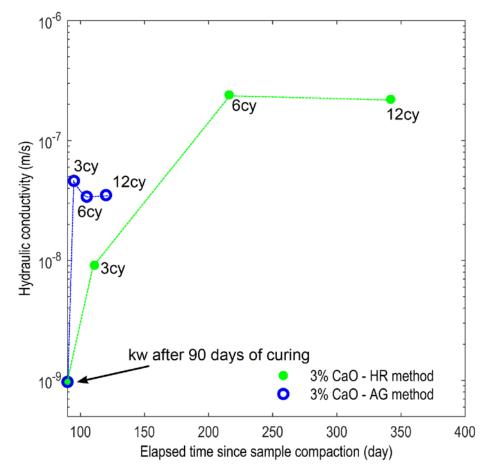


Figure 9. Impact of wetting and drying cycles on saturated hydraulic conductivity of the silt treated with 3% of quicklime.

Page 29 of 32

506

507

508

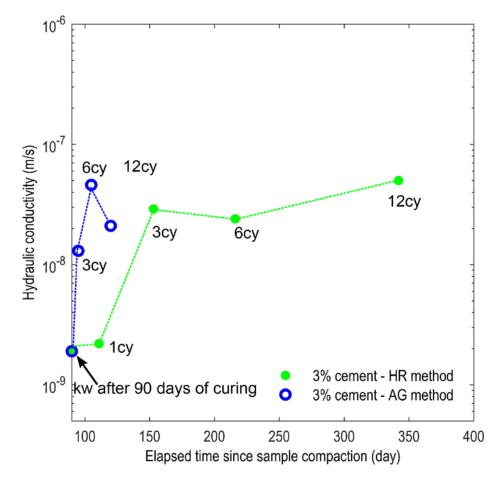


Figure 10. Impact of wetting and drying cycles on saturated hydraulic conductivity of the silt treated with 3% of cement.

Page 30 of 32

510

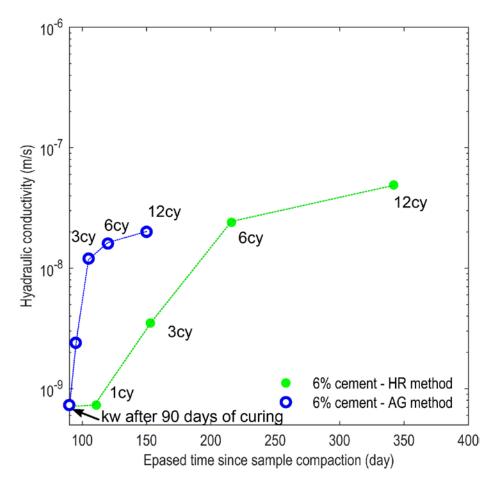


Figure 11. Impact of wetting and drying cycles on saturated hydraulic conductivity of the silt treated with 6% of cement.

513

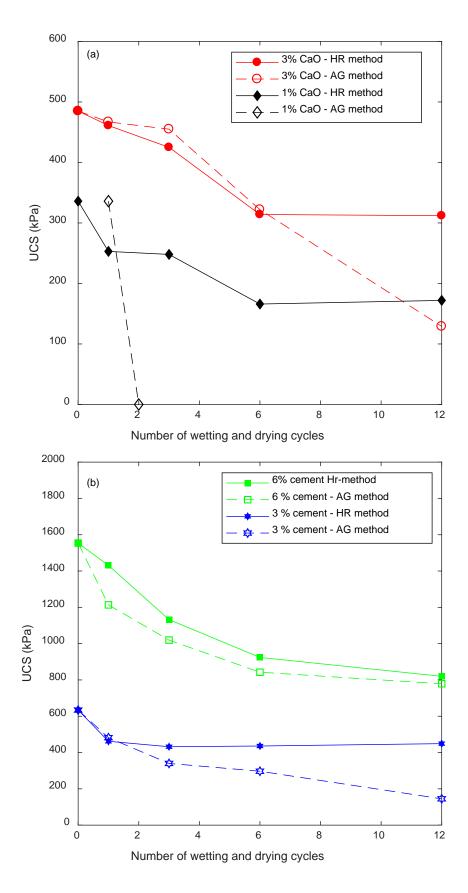


Figure 12. Degradation of strength as a function of the number of wetting and drying cycles for (a) limetreated samples and (b) cement treated samples.