Will autonomous vehicles contribute to the advent of low-carbon lifestyles? *A three scenario-analysis*

THOMAS LE GALLIC, PARIS (FRANCE)

CIRED - INTERNATIONAL RESEARCH CENTER ON ENVIRONMENT AND DEVELOPMENT

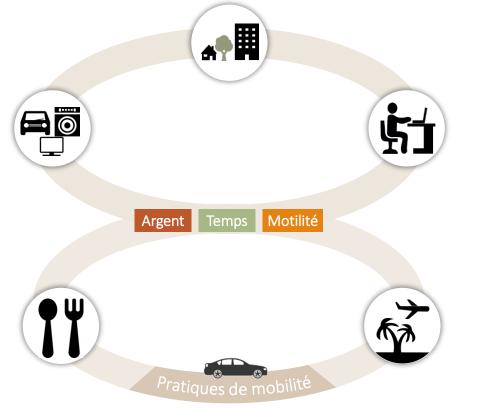
LVMT - LABORATORY "CITY, MOBILITY, TRANSPORT"



Introduction

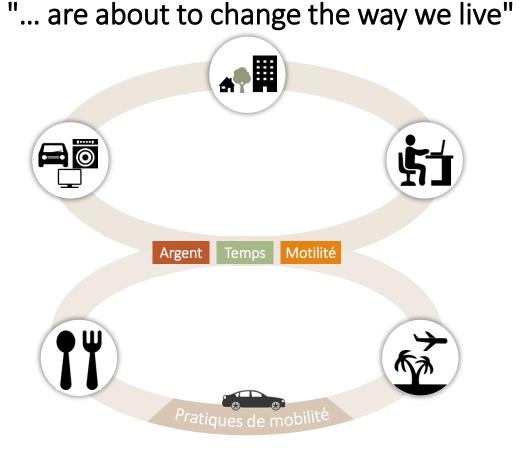
Autonomous vehicles ...

"... are about to change the way we live"



Introduction

Autonomous vehicles ...



"... could greatly reduce GHG emissions"

Greenblatt Saxena, 2015



Autonomous taxis could greatly reduce greenhouse-gas emissions of US light-duty vehicles

Jeffery B. Greenblatt* and Samveg Saxena

Autonomous vehicles (AVs) are conveyances to move passengers or freight without human intervention. AVs are potentially disruptive both technologically and socially¹⁻³, with claimed benefits including increased safety, road utilization, driver productivity and energy savings¹⁻⁶. Here we estimate 2014 and 2030 greenhouse-gas (GHG) emissions and costs of autonomous taxis (ATs), a class of fully autonomous^{7,8} shared AVs likely to gain rapid early market share, through three synergistic effects: (1) future decreases in electricity GHG emissions intensity, (2) smaller vehicle sizes resulting battery-electric vehicles (BEVs) can have similar GHG emissions

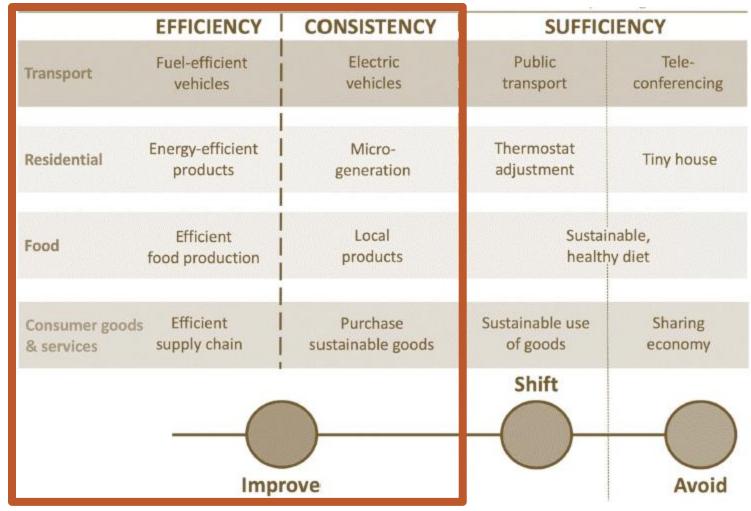
per mile. Passenger car and light truck fuel efficiencies were combined using fleet mix ratios projected for 2014 and 2030 (ref. 11). As shown in Fig. 1 (see Supplementary Table 2 for additional data), there is a 52% decrease in GHG emissions in moving from 2014 internal combustion engine vehicles (ICEVs) to 2030 ICEVs, a further 29% decrease in moving to hybrid-electric vehicles (HEVs), and (depending on hydrogen production assumptions) a 6% increase to 32% decrease in moving to hydrogen fuel-cell vehicles (HFCVs). Although HFCVs and

... will enable low-carbon lifestyles?

State of the art: a mainly technological perspective

Current studies

(e.g. Brown et al., 2014; Fagnant and Kockelman, 2014; Wadud, 2017; Wang et al., 2018)

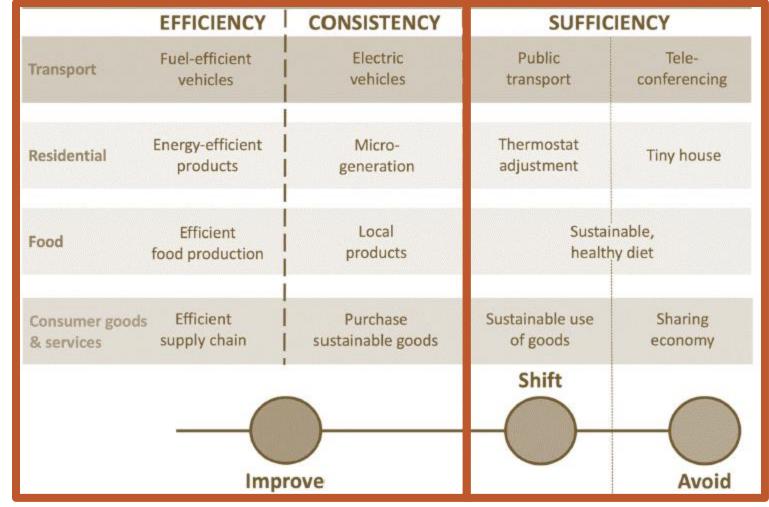


Source: van den Berg et al, 2019; in part based on Samadi et al, 2017 and Creutzig et al., 2018

State of the art: a mainly technological perspective

Current studies

(e.g. Brown et al., 2014; Fagnant and Kockelman, 2014; Wadud, 2017; Wang et al., 2018)



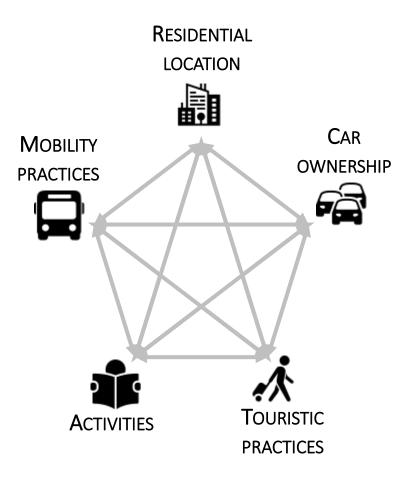
What about lifestyle change factors ?

Source: van den Berg et al, 2019; in part based on Samadi et al, 2017 and Creutzig et al., 2018

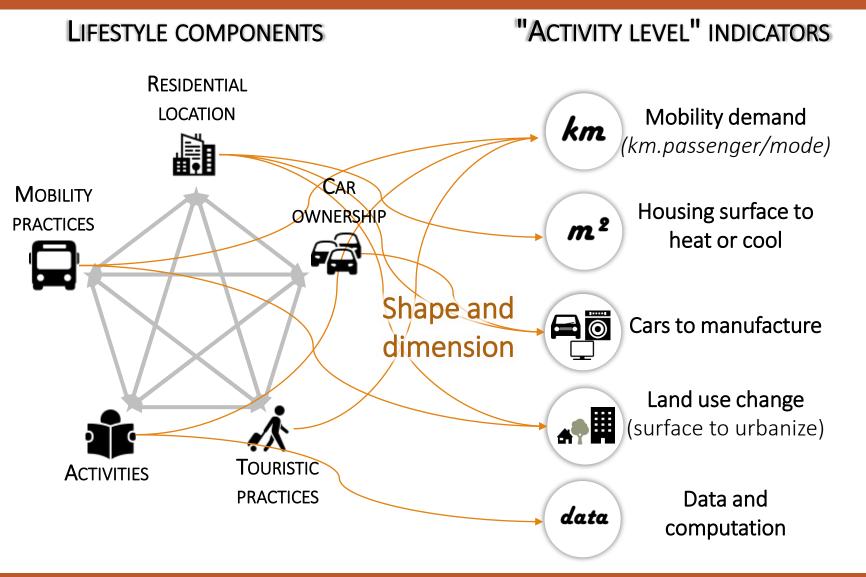
FRAMEWORK AND METHODS

The 'lifestyle' frameworks Five components of lifestyles

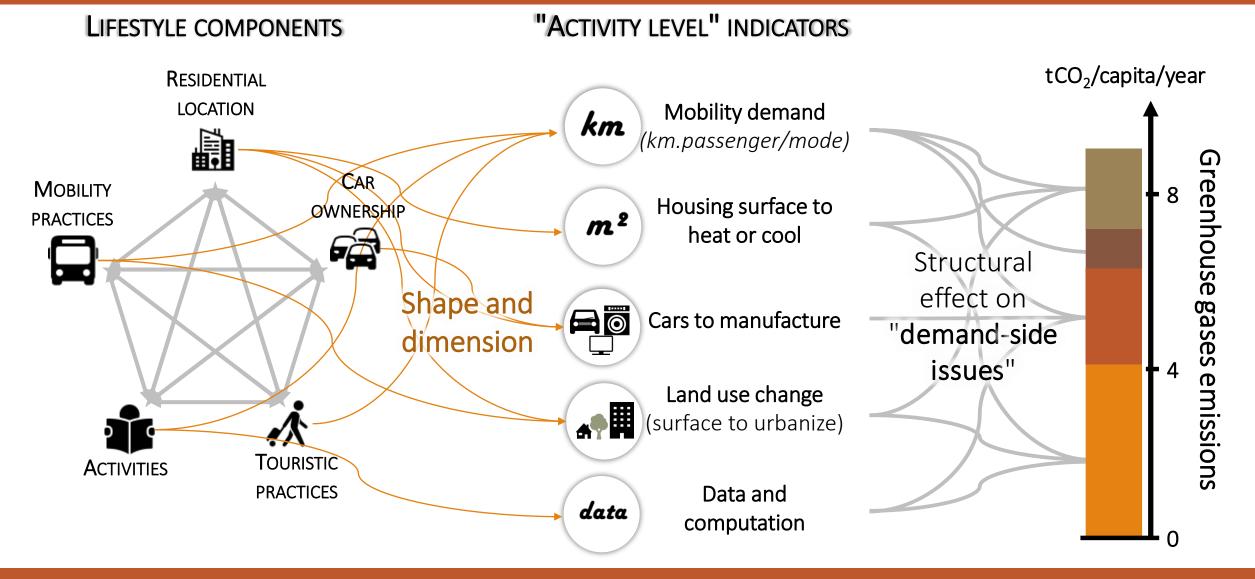
LIFESTYLE COMPONENTS



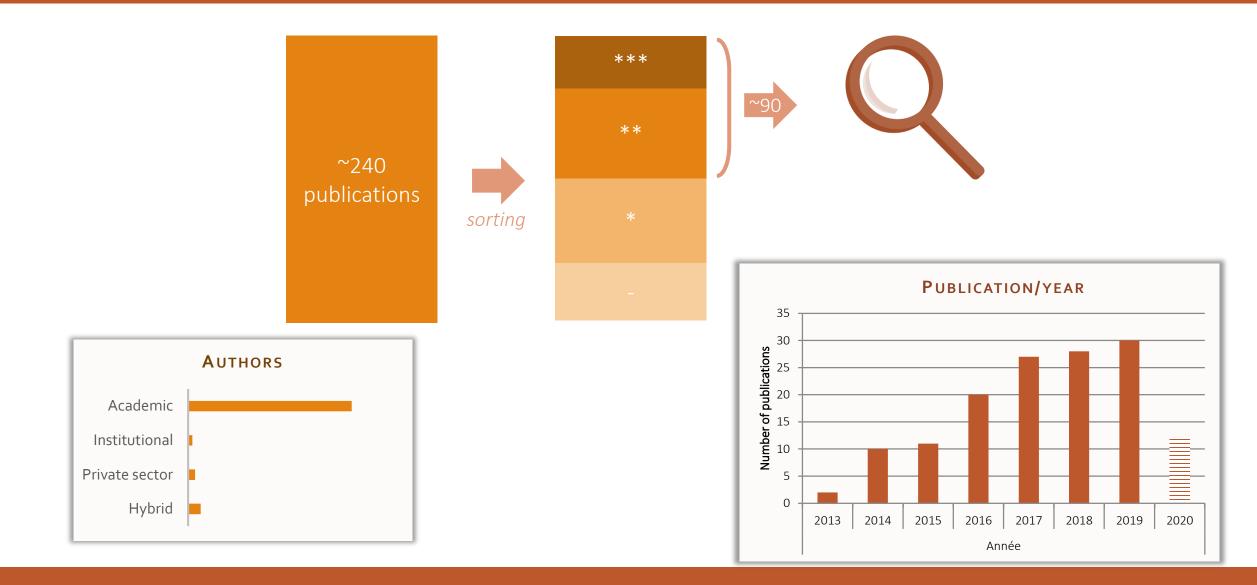
The 'lifestyle' frameworks Five components of lifestyles



The 'lifestyle' frameworks *Five components of lifestyles*

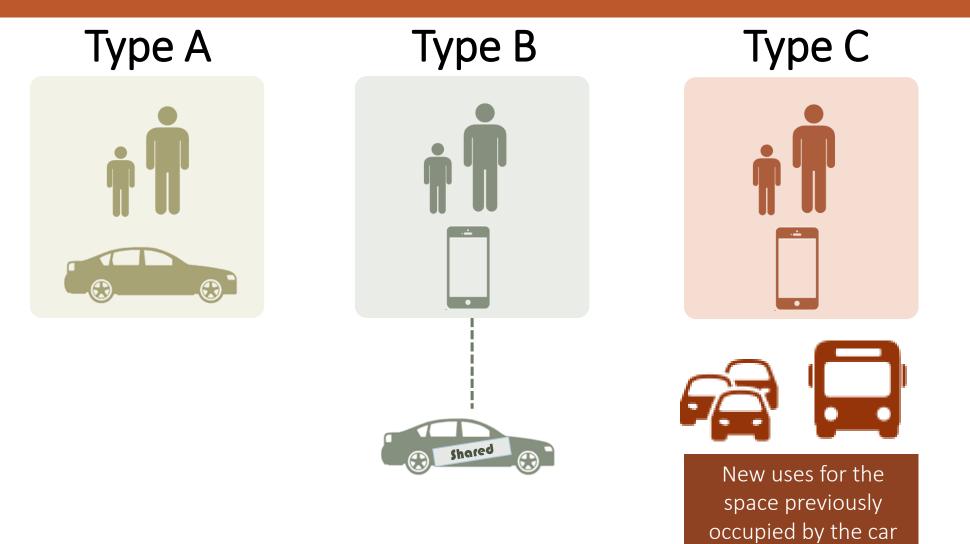


Corpus

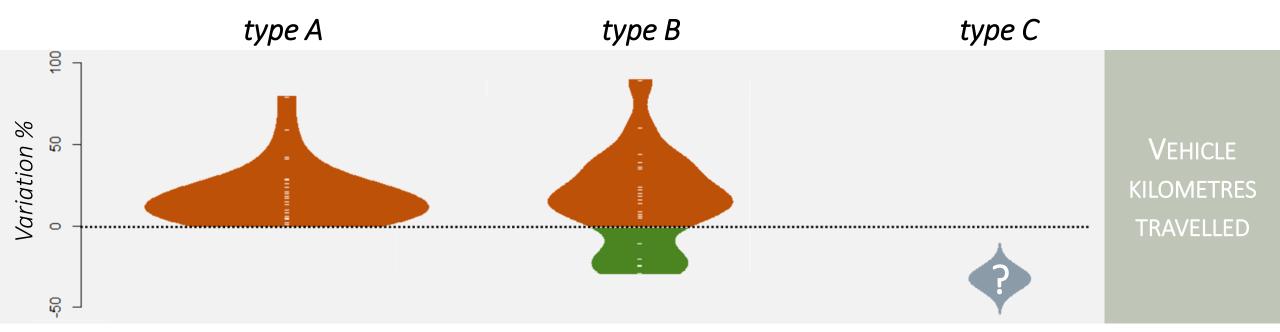




Three 'families' of scenarios



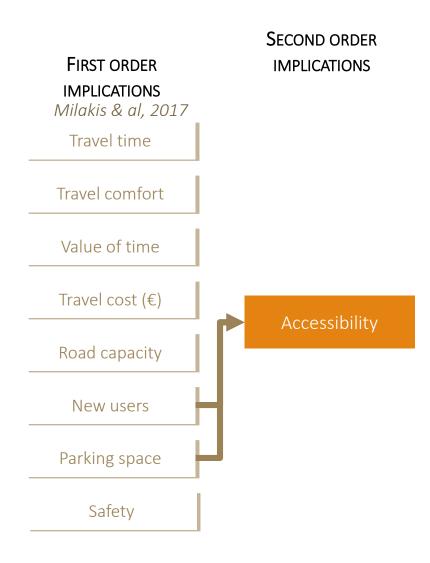




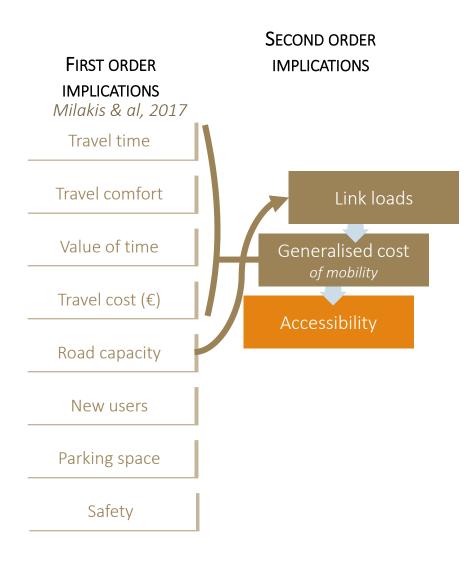
of autonomous vehicles on the land-use transportation system



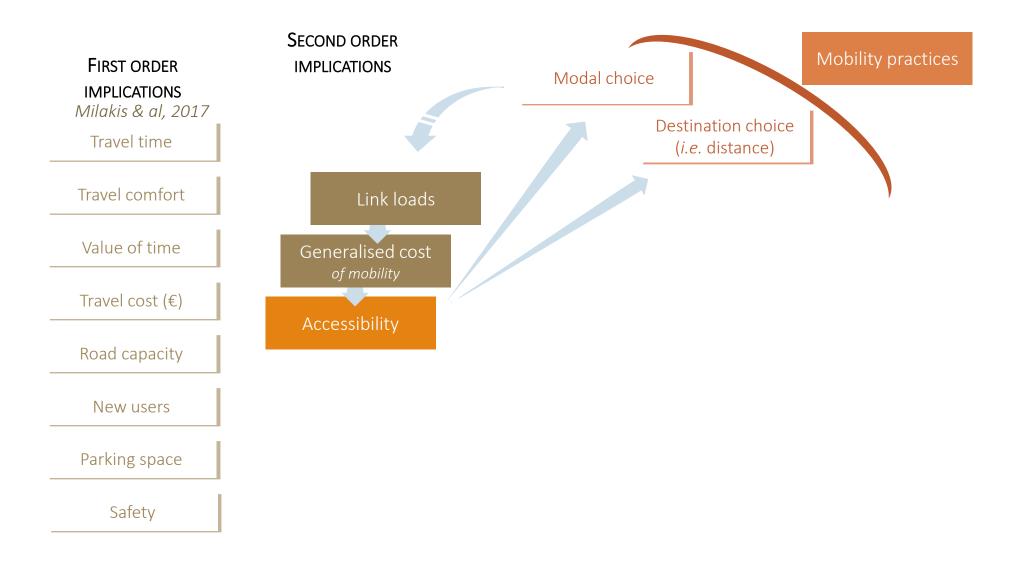
of autonomous vehicles on the land-use transportation system



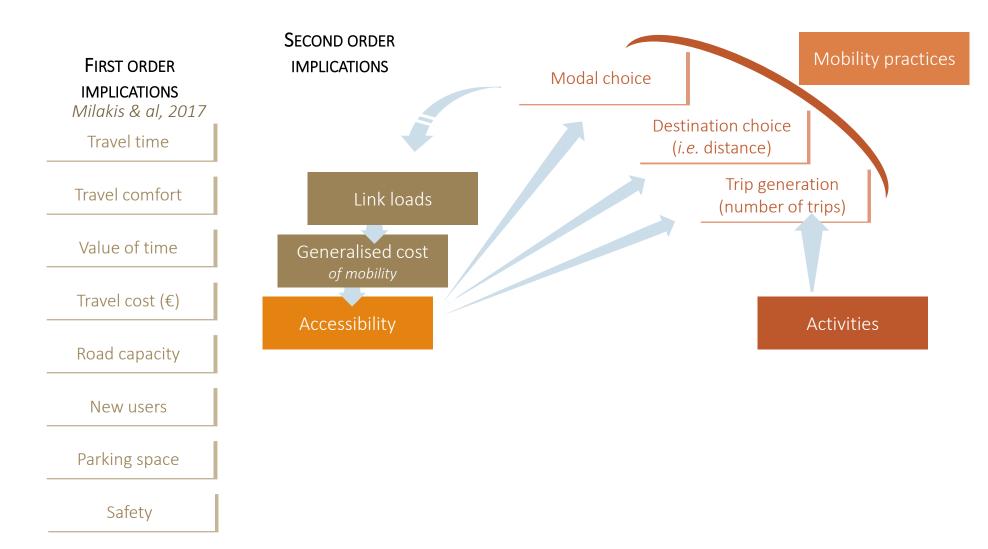
of autonomous vehicles on the land-use transportation system



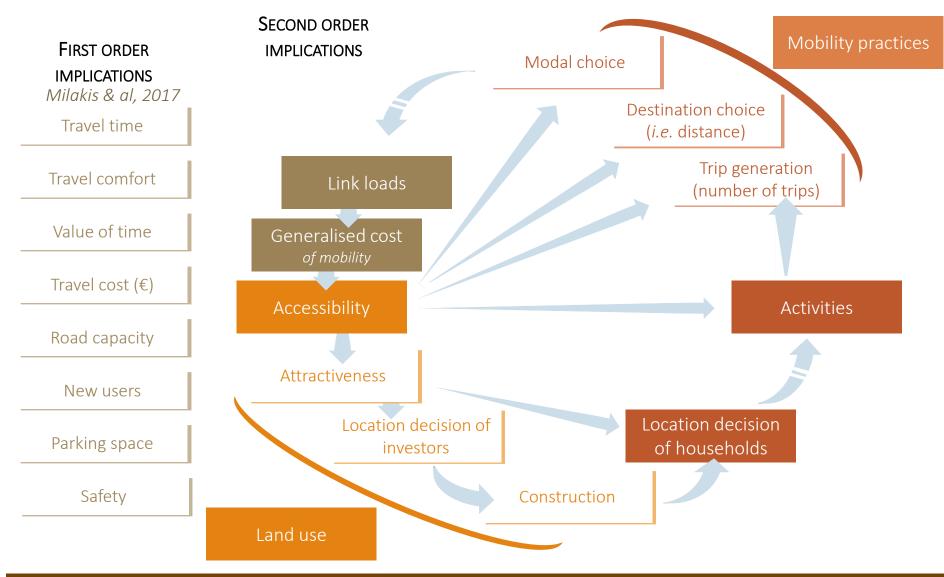
of autonomous vehicles on the land-use transportation system



of autonomous vehicles on the land-use transportation system



of autonomous vehicles on the land-use transportation system

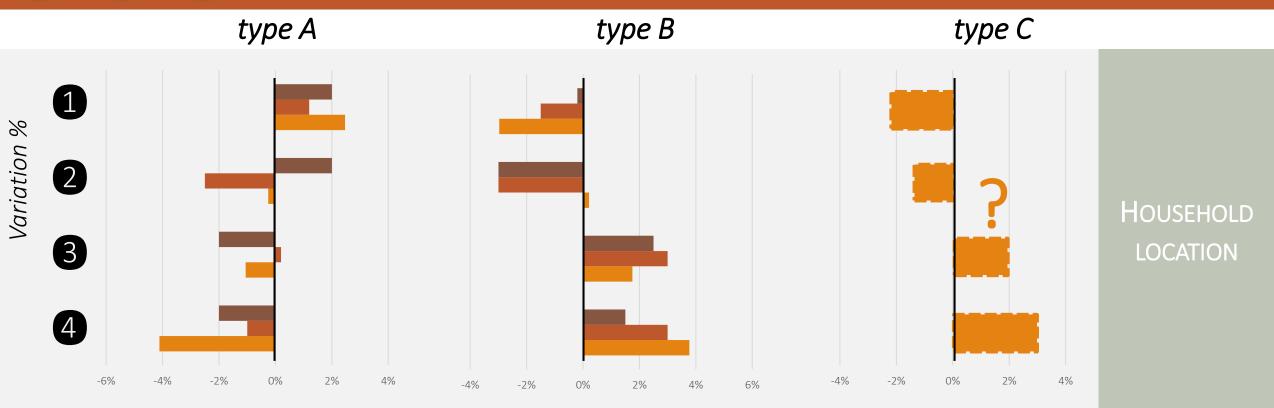


Changes in household location

∕ ▲♠∰

m²

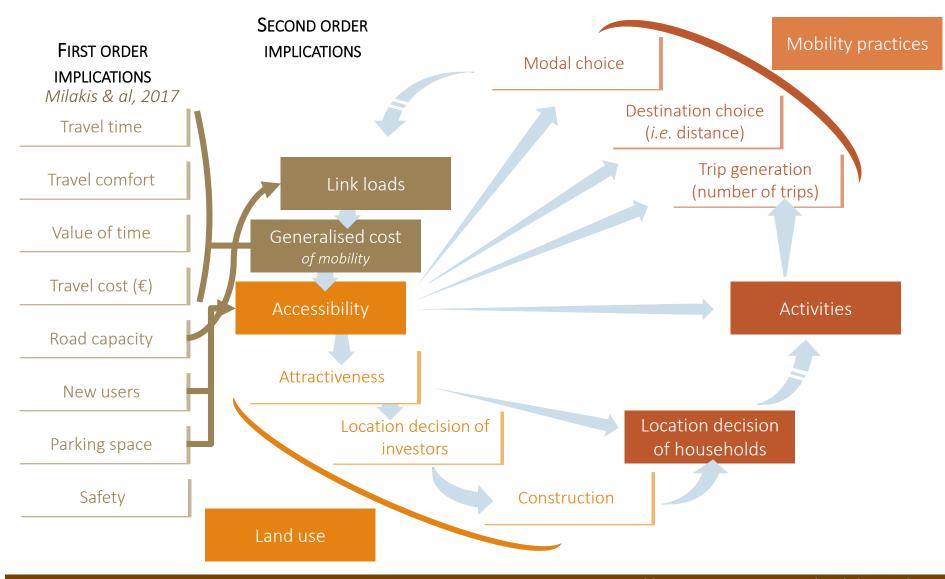
km



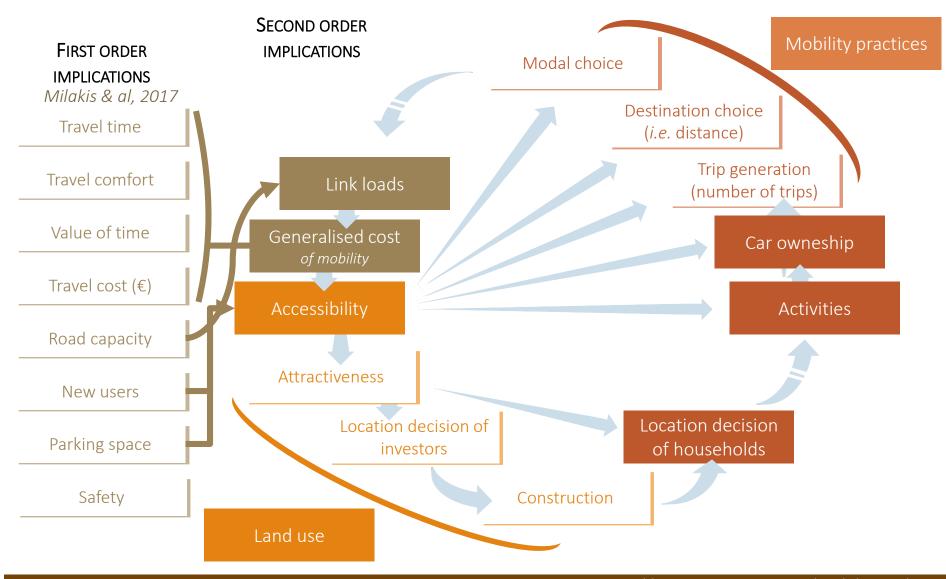
Source: from Gelauff et al, 2017; Thakur et al, 2016; Kim et al, 2015; Zhang et al, 2018



of autonomous vehicles on the land-use transportation system

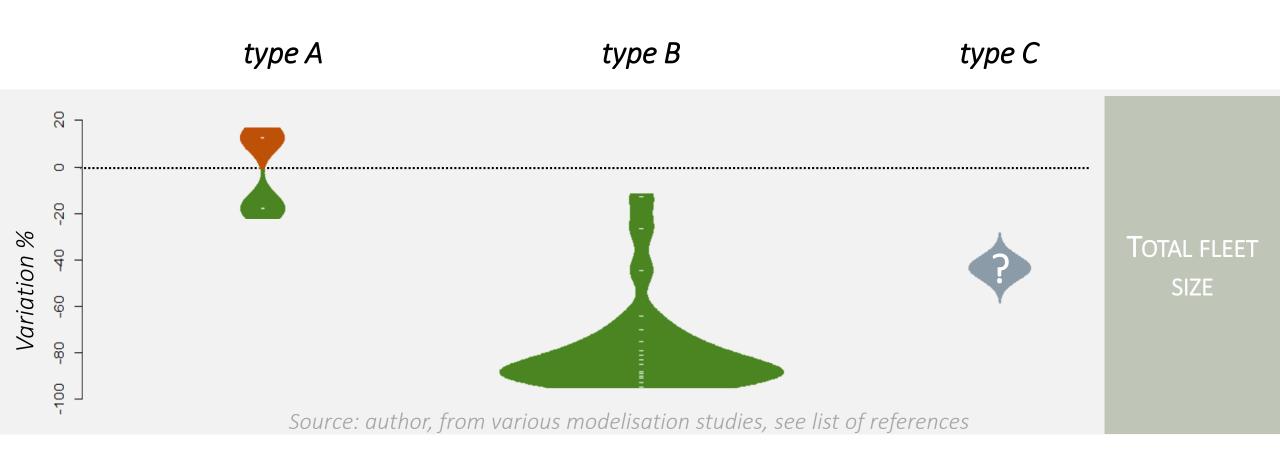


of autonomous vehicles on the land-use transportation system





Changes in total fleet size



Overview of the effects on activity level indicators

	Indicator type	Туре А	Туре В	Туре С	Quantification effort
Mobility demand	km passenger.km	+ ~+o to +30%	+/- ~-20 to +35%	-	***
Equipment demand	nb of cars/capita	-15 to -15%	+/- -60 to -90%	-	***
Surface area of housing	m² m²/capita	+ ~ +5 to +15%	-	-	*
Built-up land area	km² built-up	+	-	-	Ο
Long-distance mobility demand	km passenger.km	?	?	?	*
Data and computation	data Mb	+	+	+	Ο
Quantification effort		***	**	Ο	

Conclusion, discussion and limits

Three scenarios which are not equiprobable

- Scenarios B and C are more uncertain **technologically** and **economically**
- In terms of *public policies*: B and C need more intervention and regulation (e.g. Cohen and Cavoli, 2019; Papa and Ferreira, 2018)
- A is more probable with regard to **social attractiveness** (e.g. Nielsen and Haustein, 2018; Pakusch et al., 2018; Zmud and Sener, 2017

Three scenarios which are not exclusive

- Different scenarios in different type of areas (e.g. density) as in Glus et al. (2017)
- One after the other?

Limits: considering technology-lifestyles interactions

Thank you!

Brown, A., Gonder, J., Repac, B., 2014. An Analysis of Possible Energy Impacts of Automated Vehicles, in: Road Vehicle Automation, Lecture Notes in Mobility. Springer, Cham, pp. 137–153. https://doi.org/10.1007/978-3-319-05990-7_13

Cohen, T., Cavoli, C., 2019. Automated vehicles: exploring possible consequences of government (non)intervention for congestion and accessibility. Transport Reviews 39, 129–151. https://doi.org/10.1080/01441647.2018.1524401

Creutzig, F., Roy, J., Lamb, W.F., Azevedo, I.M.L., Bruine de Bruin, W., Dalkmann, H., Edelenbosch, O.Y., Geels, F.W., Grubler, A., Hepburn, C., Hertwich, E.G., Khosla, R., Mattauch, L., Minx, J.C., Ramakrishnan, A., Rao, N.D., Steinberger, J.K., Tavoni, M., Ürge-Vorsatz, D., Weber, E.U., 2018. Towards demand-side solutions for mitigating climate change. Nature Climate Change 8, 260–263. https://doi.org/10.1038/s41558-018-0121-1

Fagnant, D.J., Kockelman, K.M., 2014. The travel and environmental implications of shared autonomous vehicles, using agent-based model scenarios. Transportation Research Part C: Emerging Technologies 40, 1–13. https://doi.org/10.1016/j.trc.2013.12.001

Gelauff, G., Ossokina, I., Teulings, C., 2017. Spatial effects of automated driving: dispersion, concentration or both? - Publication - Netherlands Institute for Transport Policy Analysis (Working paper ?).

Glus, P., Rothman, E., Iacobucci, J., 2017. Driverless Future: A Policy Roadmap for City Leaders. Arcadis, HRetA, Sam Schwartz.

Greenblatt, J.B., Saxena, S., 2015. Autonomous taxis could greatly reduce greenhouse-gas emissions of US light-duty vehicles. Nature Climate Change 5, 860–863. https://doi.org/10.1038/nclimate2685

Kim, K.-H., Yook, ong-H., Ko, Y.-S., Kim, D.-H., 2015. An analysis of expected effects of the autonomous vehicles on transport and land use in Korea. Marron Institute of Urban Management.

Milakis, D., Arem, B. van, Wee, B. van, 2017. Policy and society related implications of automated driving: A review of literature and directions for future research. Journal of Intelligent Transportation Systems 21, 324–348. https://doi.org/10.1080/15472450.2017.1291351

Nielsen, T.A.S., Haustein, S., 2018. On sceptics and enthusiasts: What are the expectations towards self-driving cars? Transport Policy 66, 49–55. https://doi.org/10.1016/j.tranpol.2018.03.004

Pakusch, C., Stevens, G., Boden, A., Bossauer, P., 2018. Unintended Effects of Autonomous Driving: A Study on Mobility Preferences in the Future. Sustainability 10, 2404. https://doi.org/10.3390/su10072404

Papa, E., Ferreira, A., 2018. Sustainable Accessibility and the Implementation of Automated Vehicles: Identifying Critical Decisions. Urban Science 2, 5. https://doi.org/10.3390/urbansci2010005

Samadi, S., Gröne, M.-C., Schneidewind, U., Luhmann, H.-J., Venjakob, J., Best, B., 2017. Sufficiency in energy scenario studies: Taking the potential benefits of lifestyle changes into account. Technological Forecasting and Social Change 124, 126–134. https://doi.org/10.1016/j.techfore.2016.09.013

Thakur, P., Kinghorn, R., Grace, R., 2016. Urban form and function in the autonomous era. Presented at the Australasian Transport Research Forum (ATRF), 38th, 2016, Melbourne, Victoria, Australia.

van den Berg, N.J., Hof, A.F., Akenji, L., Edelenbosch, O.Y., van Sluisveld, M.A.E., Timmer, V.J., van Vuuren, D.P., 2019. Improved modelling of lifestyle changes in Integrated Assessment Models: Crossdisciplinary insights from methodologies and theories. Energy Strategy Reviews 26, 100420. https://doi.org/10.1016/j.esr.2019.100420

Wadud, Z., MacKenzie, D., Leiby, P., 2016. Help or hindrance? The travel, energy and carbon impacts of highly automated vehicles. Transportation Research Part A: Policy and Practice 86, 1–18. https://doi.org/10.1016/j.tra.2015.12.001

Wang, A., Stogios, C., Gai, Y., Vaughan, J., Ozonder, G., Lee, S., Posen, I.D., Miller, E.J., Hatzopoulou, M., 2018. Automated, electric, or both? Investigating the effects of transportation and technology scenarios on metropolitan greenhouse gas emissions. Sustainable Cities and Society 40, 524–533. https://doi.org/10.1016/j.scs.2018.05.004

Wegener, M., 1994. Operational urban models. State of the Art. Journal of the American Planning Association 60, 17.

Zhang, W., Guhathakurta, S., 2018. Residential Location Choice in the Era of Shared Autonomous Vehicles. Journal of Planning Education and Research 0739456X1877606. https://doi.org/10.1177/0739456X18776062

Zmud, J.P., Sener, I.N., 2017. Towards an Understanding of the Travel Behavior Impact of Autonomous Vehicles. Transportation Research Procedia, World Conference on Transport Research - WCTR 2016 Shanghai. 10-15 July 2016 25, 2500–2519. https://doi.org/10.1016/j.trpro.2017.05.281