



Organocatalytic carbon dioxide fixation to epoxides by perfluorinated 1,3,5-triols catalysts

Céline Sperandio, Jean Rodriguez, Adrien Quintard

► To cite this version:

Céline Sperandio, Jean Rodriguez, Adrien Quintard. Organocatalytic carbon dioxide fixation to epoxides by perfluorinated 1,3,5-triols catalysts. *Organic & Biomolecular Chemistry*, 2020, 18 (14), pp.2637-2640. 10.1039/d0ob00402b . hal-02568127

HAL Id: hal-02568127

<https://hal.science/hal-02568127>

Submitted on 8 May 2020

HAL is a multi-disciplinary open access archive for the deposit and dissemination of scientific research documents, whether they are published or not. The documents may come from teaching and research institutions in France or abroad, or from public or private research centers.

L'archive ouverte pluridisciplinaire **HAL**, est destinée au dépôt et à la diffusion de documents scientifiques de niveau recherche, publiés ou non, émanant des établissements d'enseignement et de recherche français ou étrangers, des laboratoires publics ou privés.

Organocatalytic carbon dioxide fixation to epoxides by perfluorinated 1,3,5-triols catalysts†

Céline Sperandio, Jean Rodriguez and Adrien Quintard  *

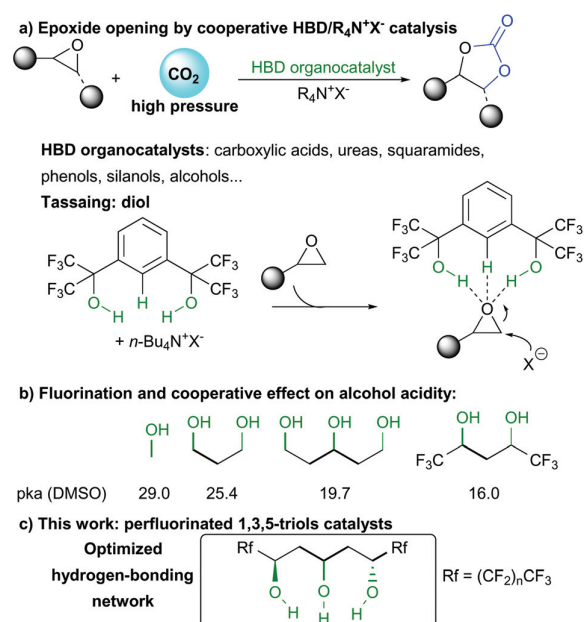
In order to improve epoxides conversion to carbonates by fixation of CO₂ a new type of perfluorinated triol catalysts was developed. These simple acyclic scaffolds of enhanced acidity are efficient for catalysis through selective H-bonding activation of the epoxide. In combination with TBAI as co-catalyst, this useful transformation is performed under only 1 atmosphere of CO₂ and between 30 to 80 °C. Both the 1,3,5-triol motif and the perfluorinated side chains are crucial in order to observe this epoxide opening under such mild conditions. In addition, the stereochemistry of the starting epoxide can efficiently be conserved during the carbonate formation.

Designing catalysts with improved activity and/or selectivity is at the heart of modern chemical research. For this purpose, chemists must identify new scaffolds possessing optimized functions and geometry for maximized efficiency in useful catalytic transformations.

The massive amount of CO₂ generated in the last decades have pushed chemists to take advantage of this chemical as an inexpensive and abundant raw material. In this context, CO₂ can be used in a circular economy platform either as an energy source through its transformation to fuels such as methanol, or as a source of bulk chemical commodities.¹ Among these, cyclic carbonates of great industrial utility can be generated by a fascinating epoxide opening with CO₂ (Scheme 1a). These carbonates can be used as alternative solvents or for the production of plastics, pharmaceuticals and other fine chemicals.² Given this industrial interest, development of new tools enabling the optimum reuse of CO₂ for the preparation of these higher value chemicals is vital.

In order to activate CO₂ towards its appropriate fixation on epoxides, tremendous efforts have been achieved to improve reaction efficiency and decrease costs and hazards.³ Progress

in that direction notably imply introduction of inexpensive organocatalysts of improved catalytic activity and avoiding unnecessary toxic metals.⁴ However, despite the design of better catalysts, the challenge is to introduce alternative catalytic scaffolds enabling CO₂ fixation under exquisitely mild conditions. Most notably, simple catalytic structures enabling CO₂ activation and fixation at temperatures below 100 °C and atmospheric pressure are highly desirable for greener industrial processes and still constitutes a challenge.⁵ Given the lack of activity of numerous organocatalysts, a number of systems combining Hydrogen Bond Donor catalysts (HBD) and a quaternary ammonium salt co-catalyst have been developed. The nucleophilic counter anion of the salt acts as a temporary



Scheme 1 Organocatalytic epoxide opening with CO₂ and proposed catalysts.

Aix Marseille Univ, CNRS, Centrale Marseille, iSm2, Marseille, France.

E-mail: adrien.quintard@univ-amu.fr; <http://ism2.univ-amu.fr/fr/annuaire/stereo/quintardadrien>

† Electronic supplementary information (ESI) available. See DOI: 10.1039/d0ob00402b

relay, opening the HBD-activated epoxide and serving as leaving group upon ring closure after CO₂ fixation.

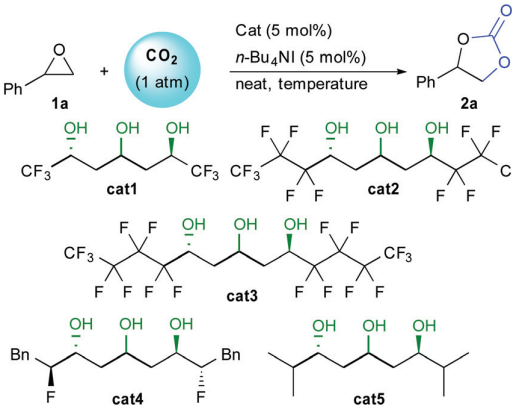
For such purpose, various HBD catalysts based on different active functions such as carboxylic acids,⁶ ureas and thiour-
eas,⁷ squaramides,⁸ phenols,⁹ silanols¹⁰ or alcohols¹¹ have been described in the last years. Among alcohol HBD, the group of Tassaing extensively studied the structure–activity relationship leading to improved catalytic efficiency (Scheme 1a). They discovered that heavily fluorinated distal 1,5-diols provided the best catalytic activity, even though high CO₂ pressure (>10 bars) was required to ensure optimum conversion.¹² In depth mechanistic studies indicated that the acidic fluorinated alcohols and the central aromatic proton were involved in the H-bond activation of epoxides. However, DFT calculations clearly indicated that the central aromatic scaffold was not optimum as observed through longer hydrogen bond between the aromatic proton and the Lewis basic oxygen atom.

In addition, in-depth analysis of alcohols acidity by the group of Kass indicated that a H-bonding cooperative effect in 1,3-polyols was responsible for enhanced acidity from a pK_a of 29.0 in the case of methanol to 19.7 for pentane-1,3,5-triol (Scheme 1b).¹³ Furthermore, insertion of CF₃ groups also considerably lowered the molecule acidity.¹⁴ Given these observations, we hypothesized that a perfluorinated 1,3,5-triol motif we recently discovered¹⁵ would provide the requisite H-bonding scaffold geometry for the critical epoxide opening and CO₂ activation. In addition, given the known anion coordination properties of such triol scaffolds, further stabilization of anionic intermediates could also facilitate the catalytic cycle (Scheme 1c).

In order to assess the feasibility of the epoxide opening under mild conditions, we tested the catalytic activity of different 1,3,5-triols using styrene oxide **1a** and 1 atmosphere of CO₂ (Table 1). Under neat conditions, all three perfluorinated triols **cat1–3** tested catalyzed the reaction at only 30 °C (entries 1–3). Increasing perfluorinated chains length slightly improved the conversion from 21% to 42% after only 6 hours. This result confirms the importance of the alcohol network acidity over the catalytic activity. Triol catalysts do not suffer from any deactivation and full conversion can be obtained after only 16 hours, highlighting their robustness and excellent activity under mild conditions (entry 4). In the absence of HBD catalyst, TBAI itself scarcely promotes the epoxide opening under those conditions (entry 5). Moreover, the HBD **cat3** alone is also poorly efficient providing trace amount of carbonate (entry 6).

In order to improve kinetics, the reaction was then performed at 80 °C. After 6 hours, good levels of conversion were obtained with **cat1–3** (75–85% conversion, entries 7–9), while full conversion was attained after 12 hours (entry 10). To understand the role of the perfluorinated chain, bis-fluorohydrin triol **cat4** was also tested under the same conditions.¹⁶ Even though this catalyst possessing the same central triol motif had shown good activity as HBD in Friedel–Crafts reactions, here, it provided only 10% conversion after 6 hours.

Table 1 Structure–activity relationship of different 1,3,5-triols

				
Entry	Catalyst	Temperature	Time	Conversion ^a
1	cat1	30 °C	6 h	21%
2	cat2	30 °C	6 h	36%
3	cat3	30 °C	6 h	42%
4	cat2	30 °C	16 h	>99%
5	None	30 °C	6 h	<5%
6 ^b	cat3	30 °C	6h	<5%
7	cat1	80 °C	6 h	75%
8	cat2	80 °C	6 h	80%
9	cat3	80 °C	6 h	85%
10	cat2	80 °C	12 h	>99%
11	cat4	80 °C	6 h	10%
12	cat5	30 °C	6 h	<5%

Unless otherwise stated, this reaction was carried with 5 mol% of triol, 5 mol% of TBAI under an atmospheric pressure (balloon) of CO₂. ^a Reaction conversions were obtained by ¹H NMR by determining the ratios between **1a** and **2a**. ^b In the absence of TBAI.

Finally, non-fluorinated triol **cat5** did not provide efficient epoxide activation providing only trace amount of **2a** (entry 12). These results clearly demonstrate the importance of the enhanced acidity of the triol core for optimum catalytic activity.

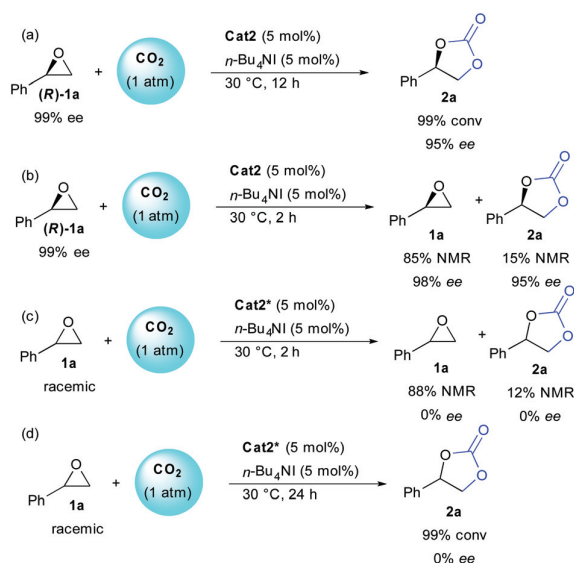
With optimal conditions in hand, we then scrutinized the efficiency of the transformation on variously substituted epoxides (Table 2). The remarkable reactivity observed using 5 mol% of organocatalyst **cat2** was further confirmed independently of the epoxide structure. In order to ascertain the impact of epoxide nature over reactivity, conversions were determined at different reaction times. Going from styrene oxide **1a** to propylene oxide **1b** slightly reduced reaction kinetic and full conversion were obtained after 24 h (entries 1–4). Adjacent alcohols and ethers functions were also well tolerated providing carbonates **2c–d** with full conversion after 24 hours (entries 5–8). Epichlorohydrin **1e** was more reactive providing 82% conversion after only 4 hours and full conversion after 12 hours (entries 9 and 10). Finally, even 1,2-disubstituted epoxides such as **1f**, usually recalcitrant to opening could be converted to the corresponding carbonate with full conversion and 89% yield after 48 hours (entry 12). The tolerance of our system towards increased steric hindrance further demonstrates the efficiency of **cat2** as HBD.

Table 2 Scope of the **cat2**-catalyzed epoxide opening

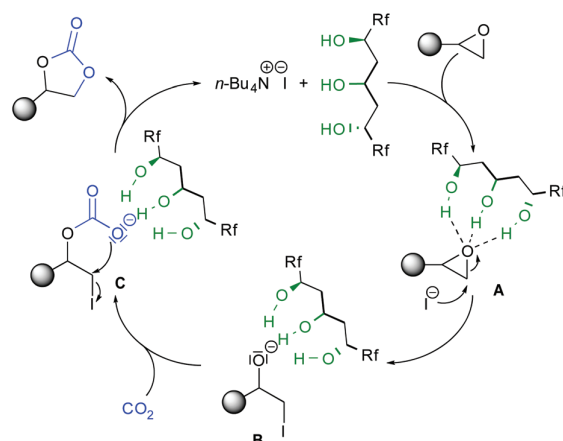
$R^1 = \text{Ph}, R^2 = \text{H}, \mathbf{2a}$ $R^1 = \text{CH}_2\text{OPh}, R^2 = \text{H}, \mathbf{2d}$ $R^1 = \text{Me}, R^2 = \text{H}, \mathbf{2b}$ $R^1 = \text{CH}_2\text{Cl}, R^2 = \text{H}, \mathbf{2e}$ $R^1 = \text{CH}_2\text{OH}, R^2 = \text{H}, \mathbf{2c}$ $R^1, R^2 = -(\text{CH}_2)_4-, \mathbf{2f}$				
Entry	Substrate	Time	Conversion ^a	Yield ^b
	2a	6 h	80%	nd
	2a	12 h	>99%	78%
	2b	4 h	35%	nd
	2b	24 h	99%	84%
	2c	4 h	35%	nd
	2c	24 h	99%	89%
	2d	4 h	50%	nd
	2d	24 h	99%	92%
	2e	4 h	82%	nd
	2e	12 h	99%	79%
	2f	4 h	14%	nd
	2f	48 h	99%	89% ^c

is reaction was carried with 5 mol% of **cat2**, 5 mol% of TBAI under atmospheric pressure (balloon) of CO₂. ^a Reaction conversions were obtained by ¹H NMR. ^b Isolated yield. nd = not determined. ^c Obtained the *cis*-diastereomer.

In order to get more insight on the mechanism, several control reactions were then performed (Scheme 2). Using the enantiopure epoxide (*R*)-**1a**, the stereochemical information is conserved on both starting epoxide and carbonate, indicating that the epoxide opening must occur preferentially on the primary carbon atom [(a) and (b)]. At full conversion (12 h), the enantioenriched carbonate **2a** was obtained in 95% ee (a). On the other hand, starting from a racemic epoxide **1a**, the



Scheme 2 Stereochemical outcome of the epoxide opening.



Scheme 3 Proposed mechanism for the epoxide opening.

enantioselective **cat2*** operated without enantioselectivity (c). Finally, at partial or full conversion, no resolution pathways could be observed providing either remaining epoxide or carbonate as racemates [(c) and (d)].

According to these experiments, the observed higher reactivity of **cat2** and from previous mechanistic studies using alcohols as HBD catalysts,^{7b,11,12} the reaction occurs through the synergistic role of TBAI and the 1,3,5-triol hydrogen bonding network (Scheme 3). According to the catalytic mechanism previously calculated for diols, the epoxide can be activated through simultaneous strong H-bonding interactions.¹⁷ Regioselective nucleophilic ring opening by the iodine leads to the triol-stabilized alcoholate **B**. Given the known anion-binding properties of **cat2**,¹⁵ the triol motif should stabilize the formed anion **B**. Subsequent addition to CO₂ provides iodo-carboxylate **C**, prone to cyclize forming the carbonate by iodine substitution and catalyst liberation. The improved reactivity of **cat2** as compared to previous catalysts is due to the cooperativity of the acyclic triol network enhanced by the presence of the two perfluorinated chains.

To conclude, we have demonstrated that perfluorinated triol scaffolds of appropriate geometry could be excellent catalysts for the conversion of epoxides to carbonates. In combination with TBAI as synergistic co-catalyst, under moderate temperature (30 to 80 °C) and of utmost importance using only 1 atmosphere of CO₂, full conversion to the corresponding carbonates could be observed.

In addition to the improvements it represents for this crucial reaction, this study opens the door to other related use of perfluorinated triols as organocatalysts or to a recyclable version thanks to the fluororous tag present on the catalyst structure.

Author contributions

The manuscript was written through contributions of all authors. All authors have given approval to the final version of the manuscript.

Conflicts of interest

A patent on the preparation and properties of perfluorinated 1,3,5-triols has been submitted by Céline Sperandio, Jean Rodriguez and Adrien Quintard. Patent declaration. EP19 305862.5. Submitted 27 June 2019.

Acknowledgements

The Centre National de la Recherche Scientifique (CNRS) and the Aix-Marseille Université are warmly acknowledged for financial support. All technical staff from Aix-Marseille Spectropole are acknowledged for their support.

Notes and references

- General reviews: (a) A. J. Hunt, E. H. K. Sin, R. Marriott and J. H. Clark, *ChemSusChem*, 2010, **3**, 306; (b) M. Aresta, A. Dibenedetto and A. Angelini, *Chem. Rev.*, 2014, **114**, 1709; (c) A. Otto, T. Grube, S. Schiebahn and D. Stolten, *Energy Environ. Sci.*, 2015, **8**, 3283; (d) Q. Liu, L. Wu, R. Jackstell and M. Beller, *Nat. Commun.*, 2015, **6**, 5933; (e) E. S. Sanz-Pérez, C. R. Murdock, S. A. Didas and C. W. Jones, *Chem. Rev.*, 2016, **116**, 11840; (f) D.-H. Lan, N. Fan, Y. Wang, X. Gao, P. Zhang, L. Chen, C.-T. Au and S.-F. Yin, *Chin. J. Catal.*, 2016, **37**, 826; (g) J. A. Martens, A. Bogaerts, N. De Kimpe, P. A. Jacobs, G. B. Marin, K. Rabaey, M. Saey and S. Verhelst, *ChemSusChem*, 2017, **10**, 1039; (h) M. Aresta, A. Dibenedetto and A. Angelini, *Chem. Rev.*, 2014, **114**, 1709.
- (a) C. Martin, G. Fiorani and A. W. Kleij, *ACS Catal.*, 2015, **5**, 1353; (b) M. Alves, B. Grignard, R. Mereau, C. Jerome, T. Tassaing and C. Detrembleur, *Catal. Sci. Technol.*, 2017, **7**, 2651; (c) A. W. Kleij, M. North and A. Urakawa, *ChemSusChem*, 2017, **10**, 1036; (d) R. Rajjak Shaikh, S. Pornpraprom and V. D'Elia, *ACS Catal.*, 2018, **8**, 419.
- J. W. Comerford, I. D. V. Ingram, M. North and X. Wu, *Green Chem.*, 2015, **17**, 1966.
- (a) G. Fiorani, W. Guo and A. W. Kleij, *Green Chem.*, 2015, **17**, 1375; (b) M. Cokoja, M. E. Wilhelm, M. H. Anthofer, W. A. Herrmann and F. E. Kühn, *ChemSusChem*, 2015, **8**, 2436; (c) J. Wang, *Curr. Green Chem.*, 2015, **2**, 3; (d) M. Alves, B. Grignard, R. Mereau, C. Jerome, T. Tassaing and C. Detrembleur, *Catal. Sci. Technol.*, 2017, **7**, 2651.
- For recent examples of organocatalysts not requiring additional onium salt: (a) X.-F. Liua, Q.-W. Songa, S. Zhanga and L.-N. He, *Catal. Today*, 2016, **263**, 69; (b) X. Wu, C. Chen, Z. Guo, M. North and A. C. Whitwood, *ACS Catal.*, 2019, **9**, 1895; (c) R. Sharma, A. Bansal, C. N. Ramachandran and P. Mohanty, *Chem. Commun.*, 2019, **55**, 11607 and references cited herein.
- (a) J. Tharun, G. Mathai, A. C. Kathalikkattil, R. Roshan, J.-Y. Kwak and D.-W. Park, *Green Chem.*, 2013, **15**, 1673; (b) N. Liu, Y.-F. Xie, C. Wang, S.-J. Li, D. Wei, M. Li and B. Dai, *ACS Catal.*, 2018, **8**, 9945.
- (a) Y.-D. Li, D.-X. Cui, J.-C. Zhu, P. Huang, Z. Tian, Y.-Y. Jia and P.-A. Wang, *Green Chem.*, 2019, **21**, 5231; (b) Y. Fan, M. Tiffner, J. Schörgenhuber, R. Robiette, M. Waser and S. R. Kass, *J. Org. Chem.*, 2018, **83**, 9991.
- (a) S. Sopena, E. Martin, E. C. Escudero-Adán and A. W. Kleij, *ACS Catal.*, 2017, **7**, 3532; (b) K. Takaishi, T. Okuyama, S. Kadosaki, M. Uchiyama and T. Ema, *Org. Lett.*, 2019, **21**, 1397.
- (a) J. W. Huang and M. Shi, *J. Org. Chem.*, 2003, **68**, 6705; (b) Y. M. Shen, W. L. Duan and M. Shi, *Eur. J. Org. Chem.*, 2004, 3080; (c) C. J. Whiteoak, A. Nova, F. Maseras and A. W. Kleij, *ChemSusChem*, 2012, **5**, 2032; (d) C. J. Whiteoak, A. H. Henseler, C. Ayats, A. W. Kleij and M. A. Pericàs, *Green Chem.*, 2014, **16**, 1552; (e) S. Liu, N. Suematsu, K. Maruoka and S. Shirakawa, *Green Chem.*, 2016, **18**, 4611; (f) Y. Toda, Y. Komiyama, H. Esaki, K. Fukushima and H. Suga, *J. Org. Chem.*, 2019, **84**, 15578.
- A. M. Hardman-Baldwin and A. E. Mattson, *ChemSusChem*, 2014, **7**, 3275.
- (a) S. Liang, H. Liu, T. Jiang, J. Song, G. Yang and B. Han, *Chem. Commun.*, 2011, **47**, 2131; (b) R. A. Watile, K. M. Deshmukh, K. P. Dhake and B. M. Bhanage, *Catal. Sci. Technol.*, 2012, **2**, 1051; (c) H. Büttner, K. Lau, A. Spannenberg and T. Werner, *ChemCatChem*, 2015, **7**, 459; (d) M. Wilhelm, M. H. Anthofer, M. Cokoja, I. I. E. Markovits, W. A. Herrmann and F. E. Kühn, *ChemSusChem*, 2014, **7**, 1357; (e) S. Kaneko and S. Shirakawa, *ACS Sustainable Chem. Eng.*, 2017, **5**, 2836; (f) S. Arayachukiat, C. Kongtes, A. Barthel, S. V. C. Vummaleti, A. Poater, S. Wannakao, L. Cavallo and V. D'Elia, *ACS Sustainable Chem. Eng.*, 2017, **5**, 6392; (g) Y. A. Rulev, Z. T. Gugkaeva, A. V. Lokutova, V. I. Maleev, A. S. Peregudov, X. Wu, M. North and Y. N. Belokon, *ChemSusChem*, 2017, **10**, 1152.
- (a) S. Gennen, M. Alves, R. Méreau, T. Tassaing, B. Gilbert, C. Detrembleur, C. Jerome and B. Grignard, *ChemSusChem*, 2015, **8**, 1845; (b) M. Alves, B. Grignard, S. Gennen, R. Mereau, C. Detrembleur, C. Jerome and T. Tassaing, *Catal. Sci. Technol.*, 2015, **5**, 4636; (c) M. Alves, R. Mereau, B. Grignard, C. Detrembleur, C. Jerome and T. Tassaing, *RSC Adv.*, 2016, **6**, 36327.
- (a) A. Shokri, J. Schmidt, X.-B. Wang and S. R. Kass, *J. Am. Chem. Soc.*, 2012, **134**, 16944; (b) A. Shokri, J. Schmidt, X.-B. Wang and S. R. Kass, *J. Am. Chem. Soc.*, 2012, **134**, 2094; (c) A. Shokri, A. Abedin, A. Fattahi and S. R. Kass, *J. Am. Chem. Soc.*, 2012, **134**, 10646.
- (a) A. Shokri, X.-B. Wang and S. R. Kass, *J. Am. Chem. Soc.*, 2013, **135**, 9525; (b) A. Shokri and S. R. Kass, *Chem. Commun.*, 2013, **49**, 11674.
- C. Sperandio, J. Rodriguez and A. Quintard, *Chem. Sci.*, 2020, **11**, 1629.
- C. Sperandio, G. Quintard, J. V. Naubron, M. Giorgi, M. Yemloul, J.-L. Parrain, J. Rodriguez and A. Quintard, *Chem. – Eur. J.*, 2019, **25**, 15098.
- Alternatively, a cooperative intramolecular H-bonding in the triol can increase the acidity of the catalyst favoring the epoxide activation by a single catalyst (see ref. 14).