

Foreground-Background Ambient Sound Scene Separation

Michel Olvera, Emmanuel Vincent, Romain Serizel, Gilles Gasso

▶ To cite this version:

Michel Olvera, Emmanuel Vincent, Romain Serizel, Gilles Gasso. Foreground-Background Ambient Sound Scene Separation. 28th European Signal Processing Conference (EUSIPCO), Jan 2021, Amsterdam, Netherlands. hal-02567542v1

HAL Id: hal-02567542 https://hal.science/hal-02567542v1

Submitted on 7 May 2020 (v1), last revised 25 Jul 2020 (v2)

HAL is a multi-disciplinary open access archive for the deposit and dissemination of scientific research documents, whether they are published or not. The documents may come from teaching and research institutions in France or abroad, or from public or private research centers. L'archive ouverte pluridisciplinaire **HAL**, est destinée au dépôt et à la diffusion de documents scientifiques de niveau recherche, publiés ou non, émanant des établissements d'enseignement et de recherche français ou étrangers, des laboratoires publics ou privés.

Foreground-Background Ambient Sound Scene Separation

Michel Olvera*, Emmanuel Vincent*, Romain Serizel* and Gilles Gasso[†]

*Université de Lorraine, CNRS, Inria, Loria, F-54000 Nancy, France

[†]LITIS EA 4108, Université & INSA Rouen Normandie, 76800 Saint-Étienne du Rouvray, France

Emails: {michel.olvera, emmanuel.vincent}@inria.fr, romain.serizel@loria.fr, gilles.gasso@insa-rouen.fr

Abstract—Ambient sound scenes typically comprise multiple short events occurring on top of a somewhat stationary background. We consider the task of separating these events from the background, which we call foreground-background ambient sound scene separation. We propose a deep learningbased separation framework with a suitable feature normalization scheme and an optional auxiliary network capturing the background statistics, and we investigate its ability to handle the great variety of sound classes encountered in ambient sound scenes, which have often not been seen in training. To do so, we create single-channel foreground-background mixtures using isolated sounds from the DESED and Audioset datasets, and we conduct extensive experiments with mixtures of seen or unseen sound classes at various signal-to-noise ratios. Our experimental findings demonstrate the generalization ability of the proposed approach.

Index Terms—Audio source separation, ambient sound scenes, generalization ability, deep learning.

I. INTRODUCTION

Source separation aims at separating the constituent sources of a given recording [1]. Current developments have benefited from deep learning-based approaches, and outstanding results have been achieved for speech enhancement or separation [2], [3]. These methods have been rapidly extended to non-speech separation tasks such as music separation [4].

It was not until recently that some works explored the separation of a much wider variety of sounds [5], [6], showing that deep neural networks can learn to separate short-duration mixtures of arbitrary sound classes. While this represents a big leap forward, real-life ambient sound analysis systems do not operate on short-duration mixtures of arbitrary sounds but on continuous recordings involving multiple short audio events in the presence of a somewhat stationary background. In order to move toward this realistic setting, we study the separation of all short events (considered as a whole) from a stationary background, a task referred to in this paper as foreground-background ambient sound scene separation.

When separating a target source from another one belonging to a distinct class, such as in speech enhancement where the speech signal is to be separated from disruptive noise, a neural

This work was made with the support of the French National Research Agency, in the framework of the project LEAUDS "Learning to understand audio scenes" (ANR-18-CE23-0020). Experiments presented in this paper were carried out using the Grid'5000 testbed, supported by a scientific interest group hosted by Inria and including CNRS, RENATER and several Universities as well as other organizations (see https://www.grid5000.fr).

network is given the mixture signal or its time-frequency representation as input and is trained to estimate the target signal or a time-frequency mask [7]–[9]. When separating a target source from another one belonging to the same class, such as in speaker extraction [10] where a given target speaker is to be separated from interfering speakers and noise, this approach is not applicable anymore. It is customary in such a setting to assume that an isolated excerpt of the target source is available and to use an auxiliary network to summarize it into a vector which is provided to the main separation network [11].

In this paper, we investigate whether a deep neural network can differentiate the rapidly varying spectro-temporal features of short audio events against the more slowly varying features of background sounds encountered in real-life environments, even when the foreground or background sound classes have not been seen in training. To do so, we rely on a deep neural network to estimate the soft time-frequency mask associated with short events, and incorporate an optional auxiliary network to inform it about the background statistics.

We provide three contributions. First, while auxiliary networks have been designed for speaker extraction [10] where all sources belong to the same class (speech), we extend their application to situations when the sources in a mixture belong to distinct classes (here, ambient sounds). Secondly, we show that per-channel energy normalization (PCEN) of the mixture time-frequency representation [12] improves the separation performance. Finally, we demonstrate the ability of the proposed approach to generalize to unseen foreground and/or background sounds.

The remainder of this article is organized as follows. Section II formulates the separation problem. We present the proposed framework and the experimental setup in Sections III and IV. The achieved results and discussion are provided in Section V. Finally, Section VI concludes the paper.

II. PROBLEM FORMULATION

We define the problem of foreground-background separation in single-channel audio recordings as the task of recovering the foreground component, usually composed of sounds with rapidly varying spectral characteristics, in the presence of a slowly varying background component. The input mixture $\boldsymbol{x}(t)$ is modeled as

$$x(t) = f(t) + b(t) \tag{1}$$

where

$$f(t) = \sum_{i=1}^{I} f_i(t)$$
 (2)

with I the number of foreground events and $\{f_i(t)\}_{i=1..I}$ the individual foreground events in the presence of a background sound b(t) that is assumed to be stationary. Given the mixture x(t), the goal is to estimate f(t) and b(t).

In this work, in order to draw clear conclusions, we focus on the recovery of a single foreground event overlapped with a single background sound, i.e., I=1. The analysis of more complex ambient mixtures is deferred to future work.

Separation is performed in the short-time Fourier transform (STFT) domain. The STFT coefficients X(n, f) of the mixture x(t) in time frame n and frequency bin f satisfy

$$X(n,f) = F(n,f) + B(n,f)$$
(3)

where F(n,f) and B(n,f) are the STFT coefficients of f(t) and b(t), respectively. We will use the notation \mathbf{X} , \mathbf{F} , \mathbf{B} for the $N_x \times F$ matrices comprising all complex-valued coefficients X(n,f), F(n,f) and B(n,f), with N_x the number of time frames and F the number of frequency bins. The STFT-domain components $\widehat{\mathbf{F}}$ and $\widehat{\mathbf{B}}$ estimated by the separation method are transformed into time-domain signals $\widehat{\mathbf{f}}(t)$ and $\widehat{\mathbf{b}}(t)$ by computing the inverse STFT.

III. SEPARATION FRAMEWORK

The proposed foreground-background separation framework is depicted in Fig. 1. Inspired by the approach taken by *SpeakerBeam* [10] for single-channel target speaker extraction, it relies on a main deep neural network and an optional auxiliary network to locate background and foreground components in the time-frequency plane.

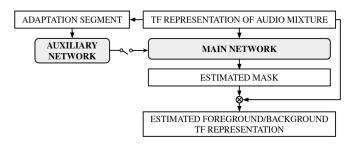


Fig. 1. Block diagram of the proposed separation scheme.

Classically, the two networks operate on the nonlinear Mel frequency scale [13]. In the following, we denote by F' the number of Mel bands and $|\mathbf{X}|^{\text{Mel}}$ the mixture Mel spectrogram which is obtained by multiplying the magnitude STFT $|\mathbf{X}|$ by the $F' \times F$ Mel filterbank matrix.

When the auxiliary network is *inactive*, the main network takes the mixture log-Mel spectrogram $\log |\mathbf{X}|^{\mathrm{Mel}}$ as input and outputs a time-frequency mask $\mathbf{M}^{\mathrm{Mel}}$, i.e., an $N_x \times F'$ matrix with real-valued entries in [0,1] that quantify the proportion of foreground sound in each time-frequency bin. This matrix is then projected back to the STFT-domain to obtain a $N_x \times F$

mask M¹. Using the mask, the estimated STFT magnitudes of the foreground and background components are obtained as

$$|\widehat{\mathbf{F}}| = \mathbf{M} \odot |\mathbf{X}|$$
 and $|\widehat{\mathbf{B}}| = (\mathbf{1} - \mathbf{M}) \odot |\mathbf{X}|,$ (4)

where \odot denotes an element-wise multiplication and 1 is a matrix of ones.

When the auxiliary network is active, prior information about the background sound is assumed to be available in the form of an adaptation segment a(t). Depending on the allowed latency, this could be a part of the mixture to be processed and/or a preceding time interval which has been classified with high confidence as background-only, i.e., without any overlapping foreground event. The auxiliary network compresses the $N_a \times F'$ log-Mel spectrogram of the adaptation segment $\log |\mathbf{A}|^{\mathrm{Mel}}$, with N_a the corresponding number of frames, into a fixed-size vector λ which is used together with the mixture log-Mel spectrogram $\log |\mathbf{X}|^{\text{Mel}}$ by the main network to output a time-frequency mask \mathbf{M}^{Mel} . This mask is converted to the STFT domain and used to estimate the STFT magnitudes of the foreground and background components via (4). Such estimates are combined with the mixture phase to obtain the time-domain signals $\mathbf{f}(t)$ and $\mathbf{b}(t)$ by means of inverse STFT.

IV. EXPERIMENTAL SETUP

A. Dataset

In order to assess the generalization ability of the proposed framework in controlled conditions, we generated simulated foreground-background mixtures by randomly selecting isolated sounds from the development and evaluation sound banks of the Domestic Environment Sound Event Detection (DESED) dataset [14] and Audioset [15], cutting them to 2 s length, and mixing them at various signal-to-noise ratios (SNRs) randomly chosen between -3 and 3 dB. Sounds shorter than 2 s are repeated as many times as needed.

The data are split in three subsets for training, validation and evaluation. The corresponding sound classes are listed in Table I. We considered a total of 25 sound classes: 10 classes of foreground events and 15 classes of background sounds. The isolated signals used to generate each subset are disjoint.

For the training and validation sets, only 5 foreground classes from DESED and 10 background classes from Audioset and DESED are used. These *seen* classes relate to domestic environments. The training data are augmented using Scaper [16].

The evaluation set involves mixtures of these 15 seen classes and/or the remaining 10 *unseen* classes, including 5 foreground classes and 5 background classes from Audioset. The unseen background classes are unrelated to domestic environments. The evaluation set comprises the following four subsets:

- C1: mixtures of seen foreground and background classes,
- C2: mixtures of seen foreground classes and unseen background classes,

¹We adopted this approach since directly outputting an STFT-domain mask did not make a significant difference.

TABLE I SOUND CLASSES CONSIDERED FOR THE CREATION OF THE DATASET.

Set	Foreground	Background
Training	DESED: dog, speech,	DESED: vacuum
	cat, dishes,	cleaner, blender,
Validation	alarm-bell-ringing	frying, running
		water, electric
Evaluation C1		shaver-toothbrush,
		Audioset: bathub,
Evaluation C3	Audioset: squeak,	mechanical fan,
	chopping food,	microwave oven,
	door, slam, coins	hair dryer, drill
Evaluation C2	DESED: speech,	Audioset: noise,
	dog, cat, dishes	pink noise, white
	alarm-bell-ringing	noise, waterfall,
		vibration
Evaluation C4	Audioset: squeak,	
	chopping food,	
	door, slam, coins	

C3: mixtures of unseen foreground classes and seen background classes,

C4: mixtures of fully unseen foreground and background classes.

Overall, the training set consists of 15,000 mixtures (8.3 hours) generated from 604 isolated foreground events and 786 background events, along with 6,000 mixtures for the validation set (3.3 hours) generated from 131 foreground events and 175 background events, and 1,000 mixtures for each evaluation subset (0.5 hours) generated from 194 and 326 isolated foreground and background events, respectively. All data are single-channel signals sampled at 44.1 kHz.

B. Input features and per-channel energy normalization

We compute the STFT with a window size of 2048 samples (46 ms) and a hop size of 512 samples (12 ms), leading to an overlap of 75% across frames. We then compute the log-Mel spectrogram using a Mel-filterbank of F' = 128 filters.

In our first experiments, we found that the spectro-temporal structure of the foreground in the mixture log-Mel spectro-gram is often less salient at higher frequencies, hence more poorly estimated. This led us to explore per-channel energy normalization (PCEN) [17] as a way to enhance the foreground over the background. Instead of logarithmic compression, PCEN uses a simple feed-forward automatic gain control to dynamically stabilize signal levels. It is defined as

$$\mathrm{PCEN}(n,f') = \left(\frac{|X|^{\mathrm{Mel}}(n,f')}{(\epsilon + \overline{|X|^{\mathrm{Mel}}}(n,f'))^{\alpha}} + \delta\right)^r - \delta^r,$$

where f' denotes the Mel band index and $|X|^{\text{Mel}}(n, f')$ is a smoothed version of $|X|^{\text{Mel}}(n, f')$, which is computed using a first-order infinite impulse response (IIR) filter as

$$\overline{|X|^{\text{Mel}}}(n, f') = (1 - s) \times \overline{|X|^{\text{Mel}}}(n - 1, f') + s \times |X|^{\text{Mel}}(n, f'),$$

with s the smoothing constant. This normalization scheme preserves frequency patterns while reducing stationary background sounds, thus making it a suitable acoustic front-end for the task at hand. We adopted the default PCEN parameters

defined in [17], i.e., $s=0.025, \ \epsilon=10^{-6}, \alpha=0.98, \delta=2,$ and r=0.5, which are suited for indoor applications.

C. Main network

The neural network architecture is similar to what have been used in [10] and [18]. The main neural network comprises a stack of 3 recurrent layers with bidirectional long short-term (BLSTM) memory cells, each followed by a dense layer with an hyperbolic tangent activation function. Each BLSTM layer has 300 neurons per direction, resulting in an output dimension of 600, which is then projected by the dense layer to 256 dimensions. The last layer is a dense layer with an output dimension of 128 that matches the number of Mel bands used to compute the input spectrogram, and a sigmoid nonlinearity that ensures the output values are between 0 and 1.

D. Auxiliary network

The auxiliary network is a sequence-summarizing network [11]. It compresses the adaptation segment into a fixed-sized vector $\boldsymbol{\lambda} = \frac{1}{N_a} \sum_{n=1}^{N_a} g(\log |\mathbf{a}|^{\text{Mel}}(n))$, where $|\mathbf{a}|^{\text{Mel}}(n)$ denotes the n-th frame of $|\mathbf{A}|^{\text{Mel}}$, and $g(\cdot)$ is the nonlinear transformation carried out by the network over each frame. This transformation comprises two dense layers with 128 neurons each and rectified linear unit (ReLU) activation functions.

The network outputs are averaged across all N_a frames to produce the adaptation vector λ . The entries of that vector are then used as scaling factors for the outputs of the first BLSTM layer of the main network.

The auxiliary network is trained jointly with the main network.

E. Training objective

Whether the auxiliary network is active or not, the model is trained by minimizing the squared Frobenius norm between the Mel spectrogram of the ground truth foreground event and the Mel spectrogram of the mixture multiplied element-wise by the estimated mask:

$$\min \|\mathbf{M}^{\text{Mel}} \odot |\mathbf{X}|^{\text{Mel}} - |\mathbf{F}|^{\text{Mel}}\|_F^2.$$
 (5)

F. Model configurations

We built four models to investigate the separation task, which are briefly described below. The first model, referred to as M1, is trained with log-Mel spectrograms as inputs and does not use the auxiliary network in the mask estimation process. The second model, M1+, is similar to M1 and makes use of the auxiliary network. Models M2 and M2+ are defined similarly but use PCEN spectrograms as inputs instead of log-Mel spectrograms.

For comparison, we also computed the ideal ratio mask (IRM) $\mathbf{M}^{IRM} = \mathbf{F}^{Mel}/(\mathbf{F}^{Mel} + \mathbf{B}^{Mel})$, where \mathbf{F}^{Mel} and \mathbf{B}^{Mel} are the Mel spectrograms of the ground truth foreground and background signals. We used Mel spectrograms as the time-frequency representation for the computation of the IRM such that the corresponding results provide an upper bound for the performance of the foreground-background separation task.

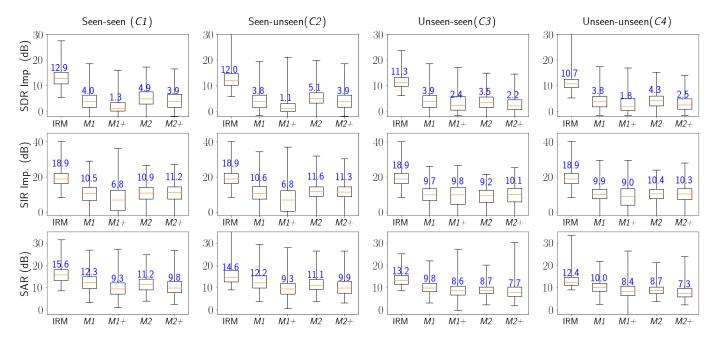


Fig. 2. SDR and SIR improvements and SAR (dB) achieved by the four model configurations and the IRM on the four subsets of the evaluation set.

V. RESULTS

As objective criteria to evaluate the quality of the separation, we used the signal-to-distortion ratio (SDR), source-to-interference ratio (SIR) and signal-to-artifacts (SAR) metrics defined by [19]. Fig. 2 reports the SDR and SIR improvements and the SAR achieved by the four model configurations and the IRM on the four subsets of the evaluation set.

A. Impact of feature normalization and the auxiliary network

Model M2 achieved a higher median SDR improvement than other models on subsets C1, C2 and C4. In particular, compared to model M1, it increased the median SDR improvement by 0.9, 1.3 and 0.5 dB for C1, C2 and C4, respectively. This indicates that PCEN improves the separation performance in terms of SDR and SIR. However the performance of model M2 decreases for mixtures with unseen foreground classes, while that of model M1 shows less variability. Regarding models using the auxiliary network, M1+ and M2+ perform worse than their counterparts M1 and M2 in terms of SDR. In fact, model M1+ is the worst among all models. Model M2+showed similar performance than M2 in terms of SIR, but its lower SAR scores impacted negatively its SDR performance. However, M2+ can relate to model M1 on subsets with seen foreground. Since the sources to be separated are of substantially different classes, the use of an auxiliary network may not be necessary. This stands in contrast with the speaker extraction task in which the signals to be separated are from the same class, and an auxiliary network is beneficial.

B. Robustness to unseen events

Robustness to unseen foreground-background classes can be analyzed by comparing the four subplots in each row of Fig. 2 with each other. The SDR improvement achieved by model *M1*

is persistent over the four evaluation subsets, showing good generalization for any combination of either seen or unseen foreground-background sound classes in terms of SDR. Model M2 improves SDR scores, but shows less robustness to unseen sound classes, nevertheless its performance on subsets C3 and C4, can be compared to that of model M1.

C. Signal distortion

Fig. 3 illustrates the effect of the auxiliary network from a qualitative perspective. Adding the adaptation segment to the main network causes the background sound to be more strongly reduced, leading to strong distortion of the foreground (M1+). PCEN improves the results (M2+). Yet, the separation results for models M1 and M2 confirm that better separation quality is achieved when the auxiliary network is inactive. The reader may visit the accompanying website² for audio examples.

VI. CONCLUSION

We presented the foreground-background ambient sound separation task, in which short duration events occur on top of a background sound. This task is closer to the conditions faced by real-life ambient sound analysis systems than the mixtures of arbitrary sounds considered in some previous studies. We performed a series of experiments to assess the performance of a deep learning-based model to discriminate the rapidly varying spectro-temporal features of foreground events against the slowly varying features of background sounds. We considered a scheme comprising a main mask estimation network and analyzed the effects of feeding an auxiliary network with an adaptation segment. Also, we explored the impact of feature

²http://molveraz.com/ambient-sound-scene-separation/

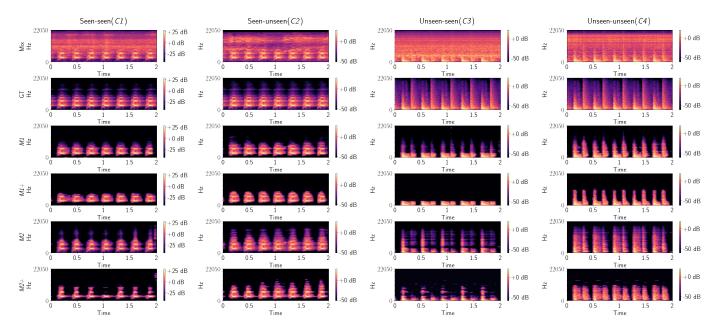


Fig. 3. Examples of foreground estimates obtained using the four model configurations on the four subsets of the evaluation set. GT stands for ground truth.

normalization. Under the proposed experimental protocol, we found that the use of adaptation segments to inform the network is detrimental to the separation process while the use of PCEN is beneficial. The similar improvements achieved by the proposed model over mixtures of seen and unseen sound classes show its generalization capabilities in terms of SDR.

REFERENCES

- [1] E. Vincent, T. Virtanen, and S. Gannot, *Audio Source Separation and Speech Enhancement*. John Wiley & Sons, 2018.
- [2] F. Weninger, H. Erdogan, S. Watanabe, E. Vincent, J. Le Roux, J. R. Hershey, and B. Schuller, "Speech enhancement with LSTM recurrent neural networks and its application to noise-robust ASR," in *International Conference on Latent Variable Analysis and Signal Separation*, 2015, pp. 91–99.
- [3] D. Yu, M. Kolbæk, Z.-H. Tan, and J. Jensen, "Permutation invariant training of deep models for speaker-independent multi-talker speech separation," in 2017 IEEE International Conference on Acoustics, Speech and Signal Processing (ICASSP), 2017, pp. 241–245.
- [4] A. A. Nugraha, A. Liutkus, and E. Vincent, "Multichannel music separation with deep neural networks," in 24th European Signal Processing Conference (EUSIPCO), 2016, pp. 1748–1752.
- [5] I. Kavalerov, S. Wisdom, H. Erdogan, B. Patton, K. Wilson, J. Le Roux, and J. R. Hershey, "Universal sound separation," in 2019 IEEE Workshop on Applications of Signal Processing to Audio and Acoustics (WASPAA), 2019, pp. 175–179.
- [6] E. Tzinis, S. Wisdom, J. R. Hershey, A. Jansen, and D. P. W. Ellis, "Improving universal sound separation using sound classification," arXiv preprint arXiv:1911.07951, 2019.
- [7] T. Kounovsky and J. Malek, "Single channel speech enhancement using convolutional neural network," in 2017 IEEE International Workshop of Electronics, Control, Measurement, Signals and their Application to Mechatronics (ECMSM), 2017, pp. 1–5.
- [8] Y. Zhao, D. Wang, I. Merks, and T. Zhang, "DNN-based enhancement of noisy and reverberant speech," in 2016 IEEE International Conference on Acoustics, Speech and Signal Processing (ICASSP), 2016, pp. 6525– 6529.
- [9] C. S. J. Doire, M. Brookes, P. A. Naylor, C. M. Hicks, D. Betts, M. A. Dmour, and S. H. Jensen, "Single-channel online enhancement of speech corrupted by reverberation and noise," *IEEE/ACM Transactions* on Audio, Speech, and Language Processing, vol. 25, no. 3, pp. 572– 587, 2016.

- [10] M. Delcroix, K. Žmolíková, K. Kinoshita, A. Ogawa, and T. Nakatani, "Single channel target speaker extraction and recognition with speaker beam," in 2018 IEEE International Conference on Acoustics, Speech and Signal Processing (ICASSP), 2018, pp. 5554–5558.
- [11] K. Veselý, S. Watanabe, K. Žmolíková, M. Karafiát, L. Burget, and J. H. Černocký, "Sequence summarizing neural network for speaker adaptation," in 2016 IEEE International Conference on Acoustics, Speech and Signal Processing (ICASSP), 2016, pp. 5315–5319.
- [12] Y. Wang, P. Getreuer, T. Hughes, R. F. Lyon, and R. A. Saurous, "Trainable frontend for robust and far-field keyword spotting," in 2017 IEEE International Conference on Acoustics, Speech and Signal Processing (ICASSP), 2017, pp. 5670–5674.
- [13] D. Wang and J. Chen, "Supervised speech separation based on deep learning: An overview," *IEEE/ACM Transactions on Audio, Speech, and Language Processing*, vol. 26, no. 10, pp. 1702–1726, 2018.
- [14] N. Turpault, R. Serizel, A. Parag Shah, and J. Salamon, "Sound event detection in domestic environments with weakly labeled data and soundscape synthesis," in Workshop on Detection and Classification of Acoustic Scenes and Events (DCASE), 2019.
- [15] J. F. Gemmeke, D. P. W. Ellis, D. Freedman, A. Jansen, W. Lawrence, R. C. Moore, M. Plakal, and M. Ritter, "Audio set: An ontology and human-labeled dataset for audio events," in 2017 IEEE International Conference on Acoustics, Speech and Signal Processing (ICASSP), 2017, pp. 776–780.
- [16] J. Salamon, D. MacConnell, M. Cartwright, P. Li, and J. P. Bello, "Scaper: A library for soundscape synthesis and augmentation," in 2017 IEEE Workshop on Applications of Signal Processing to Audio and Acoustics (WASPAA), 2017, pp. 344–348.
- [17] V. Lostanlen, J. Salamon, M. Cartwright, B. McFee, A. Farnsworth, S. Kelling, and J. P. Bello, "Per-channel energy normalization: Why and how," *IEEE Signal Processing Letters*, vol. 26, no. 1, pp. 39–43, 2018.
- [18] J. R. Hershey, Z. Chen, J. Le Roux, and S. Watanabe, "Deep clustering: Discriminative embeddings for segmentation and separation," in 2016 IEEE International Conference on Acoustics, Speech and Signal Processing (ICASSP). IEEE, 2016, pp. 31–35.
- [19] E. Vincent, R. Gribonval, and C. Févotte, "Performance measurement in blind audio source separation," *IEEE Transactions on Audio, Speech,* and Language Processing, vol. 14, no. 4, pp. 1462–1469, 2006.