

# Accessory mineral constraints on crustal evolution: elemental fingerprints for magma discrimination

Emilie Bruand, Mike Fowler, Craig Storey, Oscar Laurent, Clementine Antoine, Martin Guitreau, Esa Heilimo, Oliver Nebel

### ► To cite this version:

Emilie Bruand, Mike Fowler, Craig Storey, Oscar Laurent, Clementine Antoine, et al.. Accessory mineral constraints on crustal evolution : elemental fingerprints for magma discrimination. Geochemical Perspectives Letters, In press. hal-02462901v1

# HAL Id: hal-02462901 https://hal.science/hal-02462901v1

Submitted on 31 Jan 2020 (v1), last revised 11 Mar 2020 (v2)

**HAL** is a multi-disciplinary open access archive for the deposit and dissemination of scientific research documents, whether they are published or not. The documents may come from teaching and research institutions in France or abroad, or from public or private research centers. L'archive ouverte pluridisciplinaire **HAL**, est destinée au dépôt et à la diffusion de documents scientifiques de niveau recherche, publiés ou non, émanant des établissements d'enseignement et de recherche français ou étrangers, des laboratoires publics ou privés.

### 1 Accessory mineral constraints on crustal evolution : elemental fingerprints for magma

### 2 discrimination

3

Bruand Emilie, Fowler Mike, Storey Craig, Laurent Oscar, Antoine Clementine, Guitreau
Martin, Heilimo Esa, Nebel Oliver

- 6
- 7

### 8 Abstract

9 Underexplored accessory minerals such as titanite and apatite have the potential to give 10 insights into the nature and the petrogenesis of their host rock. Their trace element and REE-11 rich compositions carry a record of crystallisation history and chemical characteristics of their 12 source. Moreover, titanite and, to a certain extent, apatite are resistant to erosion during 13 sedimentary cycles which makes them ideal to reconstruct the history of long-eroded 14 continental landmasses. Here we report new trace element data on apatite and titanite from 15 granitoids of different Archean cratons and comparative granitoids from the Phanerozoic. 16 Trace element signatures of both minerals reveal systematic chemical trends in Y, LREE and 17 Sr contents related to the nature of their host magma, which are used to construct 18 discrimination diagrams delineating Archean TTGs from sanukitoids, and modern adakites 19 from S/I-type granites. By comparing Archean granitoids (TTG and sanukitoids) and their 20 Phanerozoic counterparts (adakite and high Ba-Sr granites), we show that the robust nature 21 of these phases makes them reliable recorders of petrogenetic information from Archean 22 rocks, that usually have been affected by secondary processes (metamorphism, deformation, 23 hydrothermal activity). Applied to the rock record, both phases potentially provide detailed 24 archives of magmatic evolution through time.

25 26

### 1. Introduction

27

28 Rare earth element (REE) bearing minerals have been used widely to date geological events 29 and are prime archives for magmatic petrogenesis. Their ability to incorporate a range of 30 trace elements in addition to REE make them extremely useful to track geological processes. 31 While most studies on accessory minerals have focussed on zircon (e.g. U-Pb, Hf isotopes, 32 O isotopes, trace elements), the development of more advanced *in-situ* techniques has also 33 facilitated other phases to be dated (e.g., monazite, Kohn and Vervoort 2008, titanite, Storey 34 et al. 2007), thus providing additional chronological constraints on host rock history. 35 However, despite the impressive number of studies on accessory minerals available today 36 (see Nasdala et al. 2017), knowledge of the behaviour of trace elements within accessory 37 minerals in rocks that make up the continental crust is still limited. The few contributions

38 focussing on less-studied REE-bearing minerals (e.g. apatite and titanite ; Belousova et al. 39 2001; Chu et al. 2009; Bruand et al. 2014) have shown that trace element concentrations 40 retain considerable information relevant to petrogenesis and provenance, potentially even 41 more than zircon, whose compositional variability in the most common continental igneous 42 rocks (e.g. granitoids, Grimes et al. 2015) is relatively limited. In experimental work focussing 43 on metaluminous compositions, Protwake and Klemme (2005, 2006) have suggested that 44 REE and other trace elements are sensitive to melt evolution. Recent publications based on 45 a small number of samples (Bruand et al. 2016, 2017, 2019) have shown that apatite and titanite trace element chemistry combined with O isotopes are useful tracers of granitoid 46 47 petrogenesis and therefore have the potential to discriminate the different magmas through 48 time and could provide an opportunity to track the secular evolution of the early Earth and the 49 onset of modern-style plate tectonics. For this contribution, we have studied the chemical 50 signatures of accessory minerals in a range of crust-forming granitoids through time, from a 51 relatively hot Archaean Earth producing «tonalites-trondjhemites-granodiorites» (TTG) 52 toward a cooler modern Earth producing plutonic equivalents of the calc-alkaline series 53 (basalt-andesite-dacite-rhyolite – BADR), via the Neoarchaean – Palaeoproterozoic transition 54 to modern plate tectonics signalled by sanukitoids and related rocks. We demonstrate that 55 their trace element signatures can be used to discriminate between critical magma types and 56 can be robust with respect to metamorphism. We then discuss the causes of consistent 57 differences in accessory mineral chemistry and implications of their robust discrimination for 58 studies of magmatic and crustal evolution through geological times.

59

#### 60

#### 2. Granitoid samples and their crustal evolution context

61

62 The granitoid record (Fig. 1) has evolved from the Archean to the Phanerozoic, as a 63 reflection of Earth's cooling and evolution of tectono-magmatic processes (see Moyen and 64 Laurent 2018 and references therein). Granitoids representing newly formed continental crust have hence changed from Archean TTGs, formed by partial melting of mafic crust, via 65 66 sanukitoids and related rocks in the Neoarchean and Palaeoproterozoic that carry the 67 signature of a nascent mantle wedge, towards granodiorites and granites with arc magma 68 compositions (the plutonic equivalents of BADR). Many fundamental questions remain regarding the geodynamics of the early Earth, the growth of the continental crust and the 69 70 transition to subduction-driven tectonics, some of which may be addressed with a more 71 complete understanding of timings and proportions of granitoid magma genesis. Here we 72 present new geochemical data on titanite and apatite from granitoids selected from this 73 overall temporal progression (i) Archean TTG from three different cratons (Slave Province, 74 Karelia and Kaapvaal), (ii) sanukitoids from the Karelia and Kaapvaal cratons, (iii) 75 Neoproterozoic calc-alkaline granitoids from Guernsey (UK Channel Islands) in the 76 Armorican terrane. Studied Archean localities have been affected by metamorphic conditions 77 up to amphibolite facies. In addition to these, we have included likely Phanerozoic 78 equivalents to test the impact of metamorphism on their older counterparts: TTG-like 79 (adakites from Antarctica; Pankhrust et al. 1998) and sanukitoid-like rocks (high Ba-Sr granites from Caledonian Scotland; Fowler and Rollinson 2012). Detailed sample 80 81 descriptions, geological settings and whole-rock compositions can be found in 82 Supplementary Information.

83

84 3. Results

85

Trace elements concentrations obtained by LA-ICPMS on single minerals and related analytical protocols are described in Supplementary Information. After initial data interrogation using principal component analysis (PCA) on both apatite and titanite datasets, REEs, Y and Sr were found to be most effective for discriminating magma type. These results are presented and discussed below.

91

### 92 3.1. Apatite chemistry

93

94 Chondrite-normalized REE patterns for apatite from all studied samples are plotted on Figure 95 2A-E. TTG samples (Fig. 2A) are characterized by a systematic depletion in light REE (LREE) relative to heavy REE (HREE;  $La_N/Lu_N < 1$ ) usually with a strong negative Eu 96 97 anomaly (usually Eu/Eu\* = 0.15-0.8). The most depleted patterns tend to have a less 98 pronounced to absent Eu anomaly and noticeable middle REE (MREE) fractionation from 99 HREE. Adakite (TTG-like) apatite crystals (Fig. 2B) have a relatively flat LREE pattern 100  $(La_N/Sm_N = 0.5-1.8)$  with slightly lower HREE  $(La_N/Lu_N = 1.5-4)$  and a negative Eu anomaly (Eu/Eu\* = 0.3-0.4). Typical BADR REE patterns (Fig. 2C) show higher LREE content with 101 102 strong enrichment compared to the HREE ( $La_N/Lu_N > 15$ ), with moderate negative Eu 103 anomalies (Eu/Eu<sup>\*</sup>  $\approx$  0.5). Similarly, sanukitoids and high Ba-Sr granite REE patterns (Fig. 2 104 D-E) reveal a general enrichment in LREE relative to HREE ( $La_N/Lu_N = 10-100$ ) usually with 105 moderate negative Eu anomalies (Eu/Eu<sup>\*</sup>  $\approx$  0.4-0.8). In the high Ba-Sr group, the most mafic 106 samples often lack Eu anomalies.

Following the PCA procedure, a 10\*Sr-LREE-10\*Y discrimination diagram was constructed (Fig. 3A). Apatite from TTG and TTG-like granitoids are clearly distinguishable from other granitoid types, defining a distinct cluster towards the 10\*Y corner and having Sr contents ranging between 150 and 430 µg/g (Table S3). On the other hand, sanukitoids, sanukitoidlike and BADR samples are characterized by higher LREE and Sr contents (up to 1000 µg/g) and thus form a separate field towards that baseline. Similarly, a  $La_N/Sm_N$  versus Y diagram (Fig. 4A) highlights a strong compositional difference. TTG and TTG-like apatite grains are Y rich (up to approximately 4600 µg/g) with low La (< 300 µg/g), whereas sanukitoid, high Ba-Sr granite and BADR apatite grains define a field poor in Y (<1000 µg/g) and with La up to approximately 2800 µg/g.

117

118 3.2. Titanite chemistry

119

120 REE patterns of titanite from the studied samples are presented in figure 2F-I, although 121 titanite is not present in all studied samples (see supplementary information). There are 122 many similarities with the patterns for apatite (Fig. 2A-E). Titanite grains from one TTG 123 sample (Fig. 2F) are characterized by pronounced LREE depletion relative to HREE (usually 124  $La_N/Lu_N < 0.5$ ). In contrast with apatite, the patterns have variable, usually large Eu 125 anomalies ( $Eu/Eu^* = 0.2-40$ ), generally negative for those with higher total REE, positive for 126 lower total REE. Titanite from sanukitoids and high Ba-Sr granites (Fig. 2G-H) show strong 127 enrichment of LREE relative to HREE ( $La_N/Lu_N \approx 3-45$ ), usually with a convex-upward LREE 128 section and a noticeable negative Eu anomaly. A few sanukitoid titanites in each of the 129 samples studied have steep downward LREE slopes and/or a positive Eu anomaly (Fig. 2G). 130 The BADR REE patterns (Fig. 2I) are closely comparable with the high Ba-Sr samples, but 131 can be separated into two groups that are sample specific. Sample EG-07 titanite crystals 132 have convex-upward LREE (La<sub>N</sub>/Sm<sub>N</sub> = 0.4-0.9) and a negative Eu anomaly (Eu/Eu<sup>\*</sup>  $\approx$  0.6-0.7) whereas one from sample BD-02 has continually decreasing LREE ( $La_N/Sm_N > 1$ ) with 133 134 no Eu anomaly (Fig. 2I, Appendix A.1).

Using a similar trivariate diagram to apatite (Fig. 3B, but note the different Sr multiplier accounting for lower Sr contents in titanite), TTG titanite compositions may be discriminated from all other samples. Titanite from TTG define an end member with high Y (up to 24000  $\mu$ g/g) and low Sr (usually < 20  $\mu$ g/g) and LREE (e.g. usually La < 150  $\mu$ g/g) contents relative to sanukitoids and BADR samples (Y and La contents are up to 4000  $\mu$ g/g; Sr > 40  $\mu$ g/g).

141

142 4. Discussion

143

The temporal evolution of granitoids has been well established (Fig. 1, see also Moyen and Martin 2012 for review). Most TTGs can be discriminated on the basis of several whole-rock chemical indicators, the most prevalent of which is stronger HREE depletion (Fig. 2J). The present study has also shown systematic differences in TTG apatite and TTG titanite compositions relative to sanukitoids and post-Archean granitoids (Figs 2-3), in particular higher Y and HREE contents with low  $La_N/Sm_N$  ratio (Fig. 2, 4A). Intriguingly, this is completely opposite to the whole-rock signatures (Fig. 2J). In the following text, we attempt to rationalise such observations in terms of possible controls on apatite and titanite chemistry, and in the light of current literature.

153

154 4.1 Effects of metamorphism and/or deformation

155

156 Because Archean rocks may have suffered metamorphism and/or deformation, there is the 157 obvious possibility that accessory mineral chemistry has been modified and record 158 metamorphic/hydrothermal rather than igneous processes. The studies available on the 159 impact of metamorphism and hydrothermalism on apatite and titanite are limited (e.g. Broska 160 et al. 2007) and often describe lithologies and/or whole rock compositions (metapelites or 161 orthogneisses) that are very different from our samples (e.g., Bea and Montero 1999; Garber 162 et al. 2017). Therefore, in order to test the robustness of apatite and titanite magmatic 163 signatures, we have analysed apatite and titanite from Phanerozoic equivalents of TTG 164 (adakite, Fig. 2B) and sanukitoid (high Ba-Sr granites, Fig. 2E, H), unaffected by any 165 metamorphic event. Their chondrite-normalized REE patterns correspond closely to the 166 Archean equivalents (Fig. 2A, D, G) and overlap the relevant fields on the discrimination 167 diagrams above (Fig. 3, Fig. 4A).

A few TTG apatite patterns show extreme depletion in LREE with no Eu anomaly (Fig 2A). This can be explained petrographically, by the observed association of secondary allanite and apatite, which form on the expense of primary REE-bearing phases (Fig. S1). The highly LREE-depleted group in our samples, is therefore interpreted to have formed under high-grade metamorphic conditions and are characterised by lower La<sub>N</sub>/Sm<sub>N</sub> but retains original HREE signatures.

174

175 4.2 Effects of whole-rock composition

176

The systematic chemical differences between the accessory mineral groups studied here,
from different types of granitoid, strongly suggest that bulk rock character exerts strong
control on the trace-element composition of accessory minerals.

180

181 4.2.1 The influence of whole rock SiO<sub>2</sub>

182

Partition coefficient studies have shown that incorporation of REE in apatite and titanite
increases with SiO<sub>2</sub> of the magma (Prowatke and Klemme 2005,2006). TTGs studied herein
vary between 65 wt% and 74 wt% SiO<sub>2</sub>, the other granitoids range between 53 and 77 wt%.

186 Within the former, apatite and titanite total REE contents do not systematically increase with 187 [SiO<sub>2</sub>] of the melt (Appendix A.1). Furthermore, sanukitoid or BADR samples with similar 188 SiO<sub>2WR</sub> have apatite and titanite characterised by comparatively higher LREE and lower 189 HREE. Such systematic differences are therefore not controlled simply by silica content.

- 190
- 191 4.2.2 The influence of Alumina Saturation Index (ASI)
- 192

193 The striking dichotomy in the TTG between LREE depletion in the accessory minerals and 194 LREE enrichment in whole rocks suggests that another LREE-bearing phase is required for 195 mass balance. Likely contenders would be allanite and monazite, but since these are also 196 common in many other granitoid types, this is unlikely to be the sole explanation.

197 Figure 4A includes literature data, and highlights the presence of two distinct groups of 198 apatite that are strongly dependent on ASI. ASI < 1 samples (metaluminous) correspond to 199 our sanukitoids-BADR apatites (Group 1), whereas peraluminous samples (ASI >1) have a 200 comparable chemical signature to TTG apatite grains (low LREE and high HREE-Y, Group 201 2). This corroborates previous studies on apatite (Harrison and Watson 1984; Pichavant et 202 al. 1992) and monazite (Montel 1986) solubilities, which suggest that apatite solubility 203 increases with ASI and (to a lesser extent) with SiO<sub>2</sub> in metaluminous magmas. Conversely, 204 Montel (1986) has shown that monazite solubility decreases as ASI increases. This is also 205 consistent with the presence of « remaining » primary monazite surrounded by secondary 206 allanite and apatite identified on the studied Acasta samples (Supplementary Information). It 207 should be noted that monazite solubity can also be influenced by other factors (e.g. P 208 content in the melt, Skora and Blundy 2012). In summary, our dataset demonstrates that in 209 peraluminous compositions early monazite will strongly partition LREE with the remaining 210 melt relatively enriched in HREE and Y, which will be incorporated by later apatite and 211 titanite. These conclusions were also reach in previous work on Phanerozoic granitoids (e.g. 212 Chu et al. 2009).

213

Interestingly, apatites from two metaluminous samples are Y-rich and LREE poor (Fig. 4A), which is inconsistent with the general trend. These exceptions have the highest SiO<sub>2</sub> content (>73 wt%), a phenomenon also described by Sha and Chappell (1999). High melt SiO<sub>2</sub> content increases apatite solubility (Harrison and Watson 1984) and therefore delays its saturation. Consequently, apatite may grow late, allowing early LREE phases (monazite and/or allanite) to incorporate most of the LREE.

220

4.2.3 Other variables

222

223 We have shown above that aluminosity and consequent timing of mineral saturation is a first 224 order control on accessory mineral chemistry. However, our TTG apatite compositions have 225 systematically even lower LREE concentrations than published apatite data for peraluminous 226 rocks (Fig. 4A) so other variables must also be important. For example, previous authors 227 have inferred that differences in magmatic apatite composition could be related to magma 228 fO<sub>2</sub> (Sha and Chappell 1999; Belousova et al. 2001). It remains unclear whether this is linked 229 to the nature of the TTG source (e.g. composition such as high Na<sub>2</sub>O and low REE content 230 compare to other granitoids,  $fO_2$ , temperature,  $H_2O$ -saturated or undersaturated melting) or is 231 another effect of co-crystallising accessory phases. Experimental constraints are currently 232 lacking.

233

4.2.4 The significance of Sr

235

236 Previous work (e.g. Halla et al. 2009; Moyen 2011) has distinguished high-pressure TTG, 237 corresponding to a deep source in equilibrium with garnet and rutile but no plagioclase, from 238 low-pressure TTG consistent with residual plagioclase. As a direct consequence of residual 239 mineralogy, HP-TTG have low HREE, Nb and Ta and high Sr whereas LP-TTG show the 240 opposite signature for comparable bulk compositions (e.g. Moyen and Martin 2012). Previous 241 authors (Belousova et al. 2001; Jennings et al., 2011; Bruand et al. 2014) have shown a 242 strong correlation between Sr in apatite and in the corresponding whole-rock. Our data sit on 243 this previously reported correlation. Accordingly, in our apatite dataset, two TTG and our 244 adakite samples that have typical HP-TTG signature have systematically higher Sr 245 concentrations than the others that have LP TTG signature (Fig. 4C). Figure 4C also shows 246 that the HP-TTG apatite analyses have lower Y (and by analogy, HREE). All these 247 observations confirm that apatite Sr content can allow discrimination between HP and LP-248 TTG. Interestingly, correlation between unusually high Sr content of monazite and HP 249 conditions has also been previously reported in the Bohemian Massif peraluminous rocks 250 (Finger and Krenn 2007).

251

4.4 Implications for crustal evolution research.

253

The preservation of magmatic trace element signatures in apatite and titanite, from metamorphosed terranes such as those of Archean age, provides a useful method to reconstruct ancient magmatic history. For example, in this study, we demonstrate that accessory minerals of late Archean granitoids (sanukitoids) are different from Archean TTGs. Such differences reflect whole-rock compositions which themselves reflect petrogenetic processes. Thus, the different petrogeneses of TTGs and sanukitoids (early subduction or 260 « drip tectonics »; Nebel et al. 2018) are reflected by accesssory mineral chemistry. 261 Therefore detailed investigation of the apatite and titanite mineral chemical archive could 262 tightly constrain the change in geodynamics at the end of the Archean. Finally, our data 263 reveal an efficient distinction of parental magma types based on REE-Sr-Y alone which 264 further encourages application to the detrital mineral record. Voluminous data exist from 265 zircons, but the results described above promise much closer constraints on parent rock 266 identity, thus providing vital access to the primary history of eroded terranes and helping to 267 reconstruct the historical evolution of continental crust from the early Earth to the present 268 day.

269

### 270 Acknowledgements

We are grateful to Stuart Kearns and J-L Devidal for microanalytical analyses, to Geoff Long for amazing technical support. This work was supported by the Natural Environment Research Council (grant NE/I025573/1) and by the French Government Laboratory of Excellence initiative n° ANR-10-LABX-0006. This is Laboratory of Excellence ClerVolc contribution number 387. We deeply thank the editor H. Marschall and two anonymous reviewers for their input.

277

#### 278 Figure Captions

Fig. 1 Cartoon of continental crust evolution, from TTG (blue) and sanukitoid (pink) in the

- 280 Archean towards typical arc magma (green) in Proterozoic and Phanerozoic, plus samples
- studied in this contribution.
- Fig. 2 Chondrite-normalised REE patterns for apatite (A-E) and titanite (F-I). J diagram
- 283 represents La/Yb vs Yb values normalized to chondrite for whole rock data, modified after
- Moyen and Martin (2012). Green and blue fields correspond to post 2.5 Ga granitoids and
- 285 TTG, respectively.
- Fig. 3 Ternary discrimination diagrams; 10\*Sr-LREE-10\*Y for apatite and 100\*Sr-LREE-10\*Y
  for titanite.
- 288 Fig.4 Apatite compositions: A La vs Y diagram discriminating 2 groups of apatite, B -
- $\label{eq:lass} La_N/Sm_N \ vs \ ASI \ (nAl/((nCa-3.33*nP)+nNa+nK))), \ discriminating \ peraluminous \ from$
- 290 metaluminous compositions and C Sr vs Y, discriminating apatite from HP- and LP-TTG291 magmas.
- 292

### 293 References

- Bea F, Montero P (1999) Behavior of accessory phases and redistribution of Zr, REE, Y, Th,
- and U during metamorphism and partial melting of metapelites in the lower crust: An
- 296 example from the Kinzigite Formation of Ivrea-Verbano, NW Italy. Geochim Cosmochim

Acta 63:1133–1153.

- Belousova E, Griffin W, O'Reilly SY, Fisher N (2002) Igneous zircon: trace element
- composition as an indicator of source rock type. Contrib to Mineral Petrol 143:602–622.
- 300 Belousova EA, Walters S, Griffin WL, O'Reilly SY (2001) Trace-element signatures of
- apatites in granitoids from the Mt Isa Inlier, Northwestern Queensland. Aust J Earth Sci48:603–619.
- Broska I, Harlov D, Tropper P, Siman P (2007) Formation of magmatic titanite and titaniteilmenite phase relations during granite alteration in the Tribe?? Mountains, Western
  Carpathians, Slovakia. Lithos 95:58–71.
- Bruand E, Fowler M, Storey C, Darling J (2017) Apatite trace element and isotope
  applications to petrogenesis and provenance. Am Mineral 102:75-84.
- Bruand E, Storey C, Fowler M (2016) An apatite for progress: Inclusions in zircon and titanite
   constrain petrogenesis and provenance. Geology 44:91-94.
- Bruand E, Storey C, Fowler M (2014) Accessory mineral chemistry of high Ba-Sr granites
- from Northern Scotland: Constraints on petrogenesis and records of whole-rock
  Signature. J Petrol 55:1619-1651.
- Bruand E, Storey C, Fowler M, Heilimo E (2019) Oxygen isotopes in titanite and apatite , and
  their potential for crustal evolution research. Geochim Cosmochim Acta 255:144–162.
- 315 Chu MF, Wang KL, Griffin WL, et al (2009) Apatite composition: Tracing petrogenetic

316 processes in Transhimalayan granitoids. J Petrol 50:1829–1855.

- Finger F, Krenn E (2007) Three metamorphic monazite generations in a high-pressure rock
- from the Bohemian Massif and the potentially important role of apatite in stimulating
  polyphase monazite growth along a PT loop. Lithos 95:103–115.
- 320 Fowler M, Rollinson H (2012) Phanerozoic sanukitoids from Caledonian Scotland:
- 321 Implications for Archean subduction. Geology 40:1079–1082.
- Garber JM, Hacker BR, Kylander-Clark ARC, Stearns M, Seward G (2017) Controls on Trace
   Element Uptake in Metamorphic Titanite : Implications for Petrochronology. J Petrol
   58:1031–1058.
- Grimes CB, Wooden JL, Cheadle MJ, John BE (2015) "Fingerprinting "tectono magmatic
   provenance using trace elements in igneous zircon. Contrib to Mineral Petrol 170:1–26.
- Halla J, Hunen J Van, Heilimo E, Hölttä P (2009) Geochemical and numerical constraints on
  Neoarchean plate tectonics. 174:155–162.
- Harrison TM, Watson EB (1984) The behavior of apatite during crustal anatexis: Equilibrium
  and kinetic considerations. Geochim Cosmochim Acta 48:1467–1477.
- 331 Jennings ES, Marschall HR, Hawkesworth CJ, Storey CD (2011) Characterization of magma
- from inclusions in zircon: Apatite and biotite work well, feldspar less so. Geology
- 333 39:863–866.

334 Kohn MJ, Vervoort JD (2008) U-Th-Pb dating of monazite by single-collector ICP-MS: Pitfalls 335 and potential. Geochemistry, Geophys Geosystems 9:1-16. 336 Li H, Hermann J (2017) The effect of fluorine and chlorine on trace element partitioning 337 between apatite and sediment melt at subduction zone conditions. Chem Geol 473:55-338 73. 339 Montel JM (1986) Experimental determination of the solubility of Ce-monazite in SiO2-Al2O3-340 K2O-Na2O melts at 800°C, 2kbar, under H2O-saturated conditions. Geology 14:659-341 662. 342 Moyen J (2011) Lithos The composite Archaean grey gneisses : Petrological signi fi cance, 343 and evidence for a non-unique tectonic setting for Archaean crustal growth. Lithos 344 123:21-36. 345 Moyen J, Laurent O (2018) Lithos Archaean tectonic systems : A view from igneous rocks. 346 303:99-125. 347 Moyen J, Martin H (2012) Forty years of TTG research. Lithos 148:312-336. 348 Nasdala L, Broska I, Harlov DE, Macdonald R (2017) Recent progress in the study of 349 accessory minerals. Mineral Petrol 102:431-433. 350 Nebel O, Capitanio FA, Moyen J, et al (2018) When crust comes of age : on the chemical 351 evolution of Archaean, felsic continental crust by crustal drip tectonics. J. of the Royal 352 Soc. 353 Pankhrust RJ, Weaver SD, Bradshaw JD, et al (1998) Geochronology and geochemistry of 354 pre-Jurassic superterranes in Marie Byrd Land, Antartica. J Geophys Res 103:2529-355 2547. 356 Pichavant M, Montel JM, Linda R (1992) Apatite solubility in peraluminous liquids : 357 Experimental data and an extension of the Harrison-Watson model. Geochemica 358 Cosmochim Acta 56:3855-3861. 359 Prowatke S, Klemme S (2005) Rare earth element partitioning between titanite and silicate 360 melts: Henry's law revisited. Geochim Cosmochim Acta 70:4997-5012. 361 Prowatke S, Klemme S (2006) Trace element partitioning between apatite and silicate melts. 362 Geochim Cosmochim Acta 70:4513–4527. 363 Sha L-K, Chappell BW (1999) Apatite chemical composition, determined by electron 364 microprobe and laser-ablation inductively coupled plasma mass spectrometry, as a 365 probe into granite petrogenesis. Geochim Cosmochim Acta 63:3861-3881. 366 Skora S, Blundy J (2012) Monazite solubility in hydrous silicic melts at high pressure 367 conditions relevant to subduction zone metamorphism. Earth Planet Sci Lett 322:104-368 114. 369 Storey CD, Smith MP, Jeffries TE (2007) In situ LA-ICP-MS U-Pb dating of metavolcanics of 370 Norrbotten, Sweden: Records of extended geological histories in complex titanite

371 grains. Chem Geol 240:163–181.

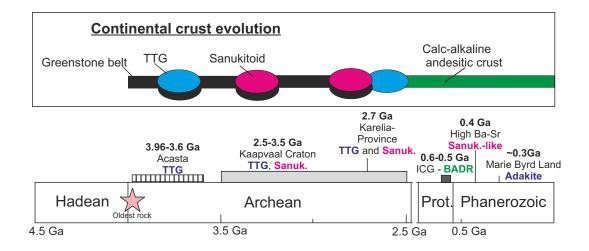


Fig.1 Bruand et al.

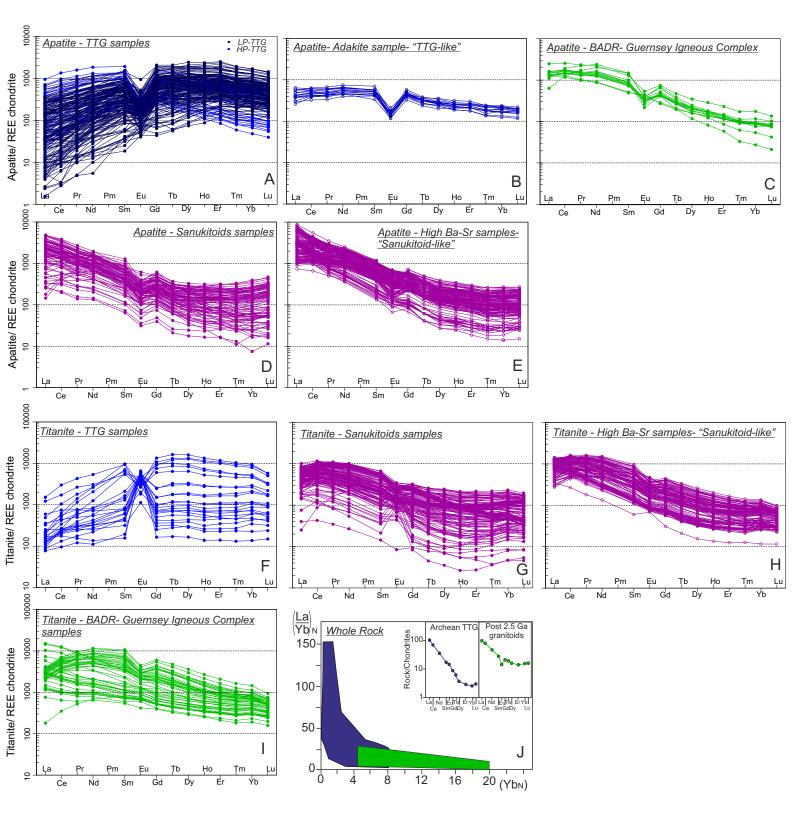


Figure 2 Bruand et al.

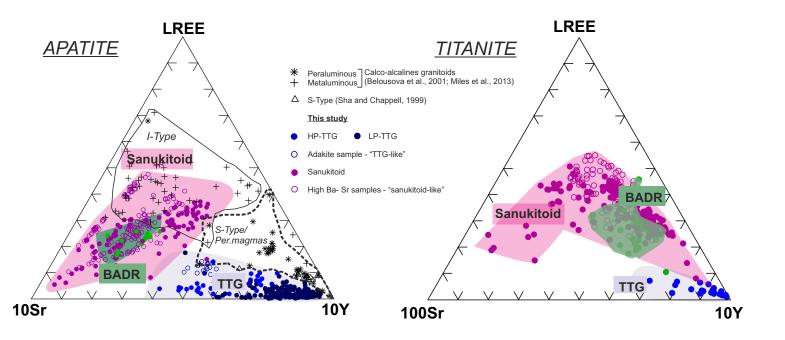
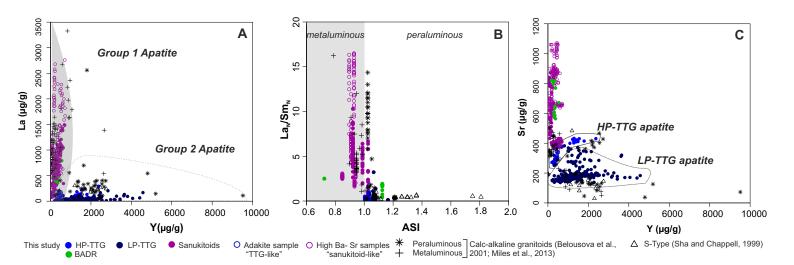


Fig. 3





© 2019 The Authors Published by the European Association of Geochemistry

# Accessory mineral constraints on crustal evolution: elemental fingerprints for magma

E. Bruand, M. Fowler, C. Storey, O. Laurent, C. Antoine, M. Guitreau,

E. Heilimo, O. Nebel

## **Supplementary Information**

### Sample description

In this work, we have systematically analysed apatite and titanite (when present) from a range of granitoids from the Archean toward the Phanerozoic (Fig. 1).

### TTG and TTG-like

TTG are the main components of Archean cratons and have been interpreted as the results of melted garnet-bearing metabasalt either in subduction or intraplate contexts. They are silica –rich (SiO<sub>2</sub>>64 wt%), have a high Na<sub>2</sub>O content (3-7 wt%), are low in ferromagnesian, Cr and Ni contents (Moyen and Martin 2012 and references therein). In this contribution, TTG from different cratons have been studied : Kaapvaal craton (South Africa), Karelia craton (Finland) and the Slave province (Acasta, Canada). In the Kaapvaal craton, the TTG sampled (DWK-04 and HRG-1) are from the Pietersburg block and have been both dated at about 2.9 Ga (Laurent et al. 2013). Karelia's samples (EPHE 2004-369.2 and 413.1) have also been characterised (Mikkola et al. 2011) and have been dated at about 2.8 Ga. Acasta samples (AG09-009/14/15 and 16) have previously been characterised for their whole rocks and are dated between 3.9 Ga (AG09-016) and 3.6 Ga (AG09-009/14/15; Guitreau et al. 2014; Mojzsis et al. 2014). For comparison with those TTG, a TTG-like sample was also analysed. It is an early permian biotite microgranite from Marie Byrd Land

(Antarctica). This sample exposes the same whole rock characteristics as the TTG (high SiO<sub>2</sub>, sodic nature, low  $K_2O/Na_2O < 0.5$ , High Sr >400 and La, low Y; Pankhrust et al. 1998) and is therefore belonging to the high-silica adakites group previously defined by Martin et al. (2005). Their main petrographic characteristics are compiled in Table A.1. All samples have apatite and zircon as accessory phases. One sample has titanite (EPHE 2004- 369.2) and sample AG09 009 has small grains of primary monazite surrounded by secondary allanite, apatite and grains of thorite (Antoine et al., personal communication). All Acasta's samples have clusters of secondary fibrous allanite.

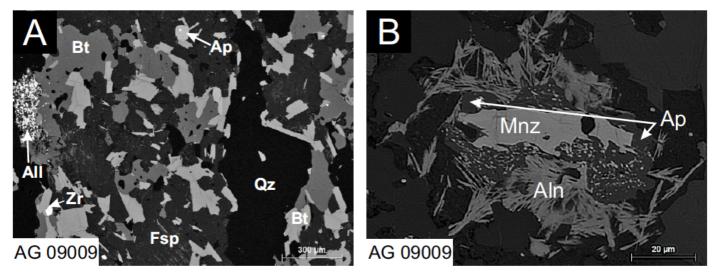


Fig. 1- BSE images of TTG (Acasta) with aggregates of secondary fibrous allanite. Careful study of the samples allowed to find preserved primary monazite partly replaced by secondary allanite, apatite and thorite due to later metamorphic overprinting (Antoine et al., personal communication).

### Sanukitoids and High Ba-Sr granite

Sanukitoids are typical magmas appearing at the Archean-Proterozoic transition. Their chemistries have been interpreted as the result of the interaction between a melt or fluid and a mantle wedge. They are chemically characterised by silica contents up to 60 wt%, Cr>100 ppm, high Na<sub>2</sub>O, K<sub>2</sub>O, Sr, Ba and LREE contents (Martin et al. 2005).

Sanukitoids samples in this study are from the Karelia and Kaapvaal cratons. Sanukitoids from Kaapvaal are a granodiorite and a diorite from the Limpopo belt (MAT 43 and MAT 13, (Laurent et al. 2014a, b, 2017; Laurent and Zeh 2015) and have been dated around 2.7 Ga. Karelia's samples have also been dated around 2.7 Ga (Heilimo et al. 2011) and are both granodioritic in composition.

The high Ba-Sr suite studied here are the modern equivalent of the sanukitoids (Fowler and Rollinson 2012). They are Caledonian granitoids that have been characterised for major, trace, Nd ans O isotopes whole rock composition (Fowler et al. 2001; Fowler et al. 2008). The whole-rock chemistry of the selected samples range from granodiorite to granitic compositions. They are located in the northwestern part of Scotland and have been dated at about 425 Ma (Kocks et al. 2014). Description of their mineralogy can be found in Bruand et al. (2014). All samples contain apatite,

titanite and zircon with some containing allanite or monazite. Trace elements data on accessory phases available in this contribution are from Bruand et al. (2014).

### **Basalt-Andesite-Dacite-Rhyolite (BADR)**

The « modern » granitoids samples (BADR samples) studied in this contribution are from the Guernsey igneous complex (Channel Island) which is part of the Armorican massif and is divided geologically into two main parts. The southern part mainly comprises Paleoproterozoic gneisses (The Icartian gneisses; Samson et al. 2003) intruded by syntectonic and subsequently deformed Neoproterozoic granitoids (Perelle quartz-diorite and l'Erée granite; Samson and D'Lemos 1999) and the northern part is dominated by the undeformed, Neoproterozoic Northern Igneous Complex. In order to cover the entire Neoproterozoic plutonic history, samples studied here are from deformed (11-EG-07) and undeformed granitoids (11-BD-02). Sample 11-BD-02 is a diorite while 11-EG-07 is a granodiorite (Appendix A.1).Plutonic rocks from the Northern Igneous Complex have a calc-alkaline signature and were emplaced at the end of the Cadomian orogeny (c.a. 560-550 Ma, de Bremond d'Ars et al. 1992). They are referred to by Brown et al. (1990) as post-tectonic units. The deformed sample from l'Erée granite (EG-07) in the southern part of the island and its field relationships (e.g. the presence of dykes absent in the north and the presence of foliation) indicate that it belongs to the early Cadomian event and intruded the Icartian basement syntectonically. This is also suggested by age data (Samson et al. 2003) at 614 Ma +/- 2 Ma. The early Cadomian intrusions in the Channel Islands are calc-alkaline in composition and have typical volcanic arc granites signature (Power et al. 1990). Description of main phases can be found in table 1. Accessory phases found in the Guernsey igneous complex are apatite, zircon and +/- titanite.

#### **Table S-1. Samples description**

		Туре	Age (Ma)	literature	Comments	Accessories
Kaapvaal craton, South Africa	DWK-04	TTG	2941	Laurent et al., 2013; Laurent et al, 2014 WR	Trondhjemite	apatite, zircon
	HRG-1	TTG	2933		Trondhjemite	apatite zircon
	MAT 13	Sanukitoid	2679	Laurent et al., 2013; Laurent et al, 2014 WR	Granodiorite	apatite, titanite, zircon
Karelia craton, Finland	EPHE 2004 369.2	TTG	2821	Mikkola et al., 2011 corresponding sample A1857	Granodiorite	apatite, titanite, zircon, aln
	EPHE 2013 413.1	TTG	2785	Käpyaho et al., 2006 corresponding sample A1705	Tonalite	apatite, zircon
	STHA-2009-316	Sanukitoid	2722	Heilimo et al., 2011 corresponding sampleA1339	Granodiorite	apatite, titanite, zircon
	A572	Sanukitoid	2723	Heilimo et al., 2011	Granodiorite	apatite, titanite, zircon
Marie Byrd Land, Antartica	402-1D	Adakite	early permian	Pankhrust et al., 1998	Pietite missegrapite	anatita sissan
High Ba-Sr, Scotland			425	Fowler et al. 2008; Fowler and Rollinson, 2012	Biotite microgranite	apatite, zircon
	SR1	Sanukitoid-like			Granodiorite	apatite, titanite, zircon
	SR2	Sanukitoid-like	425		Appinite	apatite, titanite, zircon
	SR3	Sanukitoid-like	425		Granodiorite	apatite, titanite, zircon, aln
	SR4	Sanukitoid-like	425		Granodiorite	apatite, titanite, zircon
	RA1	Sanukitoid-like	425	Kocks et al., 2014; Fowler et al. 2001, 2008; Fowler	Appinite	apatite, titanite, zircon
	RT1	Sanukitoid-like	425	nd Rollinson, 2012	Tonalite	apatite, titanite, zircon, aln
	R2	Sanukitoid-like	425		Tonalite	apatite, titanite, zircon, aln
	RGH1	Sanukitoid-like	425		Granite	apatite, titanite, zircon
Slave Province, Acasta, Canada	AG09 009	TTG	3600	Mojzsis et al 2014 for WR and Guitreau et al. 2012	Granitic orthogneiss	apatite, zircon, monazite
	AG09 014	TTG	3600	for dating	Tonalitic orthogneiss	apatite, zircon
	AG09 015	TTG	3600		Tonalitic orthogneiss	apatite, zircon
	AG09 016	TTG	3947		Tonalitic orthogneiss	apatite, zircon
Province, Channel	11-BD-02	Arc Magma- Diorite	560-550		Bordeaux diorite locality	apatite, titanite, zircon
	11-EG-07	Arc Magma - Granite	614	Samson et al. (2014)	L'Erée granite locality/granodiorite	apatite, titanite, zircon

	GPS Coordinates	GPS Coordinates			GPS
Sample	GPS COORdinates	Sample	GPS COORdinates	Sample	Coordinates
DWK-04 <sup>1</sup>	Lat 23.611944S Long 30.328889E	AG09016 <sup>3</sup>	Lat 65.160650N Long 115.546033W	SR4 <sup>6</sup>	Lat 56.730766N Long 5.540805W
HRG-1 <sup>1</sup>	Lat 23.792512S Long 29.127496E	402.1D <sup>4</sup>	Pankhrust et al. 1998	SR3 <sup>6</sup>	Lat 56.685100N Long 5.627994W
EPHE 2004 369.2 <sup>2</sup>	Lat 65.27511096N Long 29.18714509E	STHA-2009-316 <sup>5</sup>	Lat 63.22764732N Long 30.65472253E	SR1 <sup>6</sup>	Lat 56.689443N Long 5.602272W
EPHE 2013-413.1 <sup>2</sup>	Lat 64.1841557N Long 28.874444 E	A572⁵	Lat 64.44985108N Long 29.00994815E	RT1 <sup>6</sup>	Lat 57.993611N Long 4.197395W
AG09009 <sup>3</sup>	Lat 65.170217N Long 115.562683W	MAT-13 <sup>1</sup>	Lat 23.525368S Long 29.703366E	11-EG-07*	Lat 49.454750N Long 2.655250W
AG09014 <sup>3</sup>	Lat 65.160250N Long 115.547317W	RHG-1 <sup>6</sup>	Lat 58.010645N Long 4.250916W	11-BD-02*	Lat 49.490000N Long 2.578361W
AG09015 <sup>3</sup>	Lat 65.160250N Long 115.547317W	R2 <sup>6</sup>	Lat 57.996508N Long 4.185728W		

## Analytical techniques

The samples were crushed (jaw-crusher, ball mill or Selfrag<sup>TM</sup>), sieved ( $<355 \mu m$ , 355-500  $\mu m$  and 500-1000  $\mu m$  fractions) and passed over a Wilfley table. A diamagnetic separator was then used to obtain fractions of different heavy minerals based on their diamagnetic properties. Titanite and apatite were handpicked, mounted in epoxy resin discs and polished for in-situ chemical analysis. Titanite and apatite have also been analysed within thick sections (c.150µm).

### Image acquisition

Back-scattered electron (BSE) images of titanite were taken with a scanning electron microscope (SEM) JEOL JSM-6100 at the University of Portsmouth (accelerating voltage = 20 kV). Cathodoluminescence (CL) images of apatite were taken with a KeDev Centaurus cathodoluminescence detector housed within a JEOL 6060LV SEM at the University of Portsmouth, or a JEOL JSM-5910 LV with an OPEA detector at the Laboratoire Magmas et Volcans (Clermont-Ferrand, France; accelerating voltage = 15 kV).

### **Electron probe microanalysis (EPMA)**

A Cameca SX-100 microprobe at Bristol University was used for determination of major elements in titanite and zircon using TAP, LPET, PET and LLIF crystals. PC0, TAP, LPET and LLIF crystals were used for apatite. An electron beam of 1 µm was used for titanite and 10 µm for apatite, both with 20 kV accelerating voltage and, 40nA and 10 nA beam currents respectively. An electron beam of 5 µm was used for zircon with an accelerating voltage of 17 kV and a beam current of 100 nA. Several trace elements in these minerals were also analysed for comparison with laser ablation ICP-MS (LA-ICPMS) data. The Durango apatite standard (Marks *et al.*, 2012) and the 91500 zircon standard (Wiedenbeck *et al.*, 2004) were analysed during sessions to monitor data quality.

### **Trace element analysis : LA-ICPMS**

Trace element contents of titanite and apatite were determined by LA-ICPMS at the University of Portsmouth using an Agilent 7500cs (quadrupole) ICPMS and a New-Wave UP213 ( $\lambda$ =213 nm) solid state Nd:YAG laser, or at the Laboratoire Magmas et Volcans (Clermont-Ferrand, France) using an Element XR associated with an excimer laser ATL (Resonetics M-50E;  $\lambda$ =193 nm). Each analysis consisted of ca. 30 s background acquisition and 60 to 80 s sample acquisition. The diameter of the laser beam was 30 µm for titanite and 9-30 µm for apatite.

Internal references used for normalisation of LA-ICPMS data were <sup>43</sup>Ca for apatite and titanite and were obtained by EPMA. Details of instruments conditions can be found in Table S-2. Geochemical Data Toolkit (GCDkit, Version 5.0; Janousek et al. 2006) was used to plot the data. All data trace elements on accessory phases and whole rock data presented in this contribution can be found as a supplementary file (Table S.3).

Table S-2 - Laser models and conditions to measure apatite and titanite trace elements

	Frequence	Fluence	Laser Spot	External Standard	Secondary standard analysed during runs
Excimer laser ATL 193 nm Resonetics M-50E with XR Element (Laboratoire Magmas et Volcans)	1-2 Hz	2.8-2.9 J/cm <sup>2</sup>	9-12 µm	NIST 610 (Pearce et al., 1997) or GSE- 1G (Jochum et al. 2005)	Durango for Apatite (Marks et al., 2013)
New-Wave UP213 (I=213 nm) solid state Nd:YAG laser and 7500 cs Agilent (University of Portsmouth)	10 Hz	4 J/cm <sup>2</sup>	30 µm	NIST 610	Durango for Apatite (Marks et al., 2013) and in house Khan standard for titanite
Excimer laser S155 Resonetics	5 Hz	3-4 J/cm <sup>2</sup>	29 µm	NIST 610	Durango

# with Element 2 (Goethe Universitaet Frankfurt)

Table S-3 – Whole rock analysis and trace elements analysis on apatite and titanite from the different samples studied in this contribution. Chondrite values used for normalization are from Boynton (1984).

### Supplementary Information References

- Boynton W V (1984) Chapter 3 Cosmochemistry of the Rare Earth Elements: Meteorite Studies. In: Henderson P (ed) Rare Earth Element Geochemistry. Elsevier, pp 63–114
- Brown M, Power GM, Topley CG, D'Lemos RS (1990) Cadomian magmatism in the North Armorican Massif. Geol Soc London, Spec Publ 51:181–213. doi: 10.1144/GSL.SP.1990.051.01.12
- Bruand E, Storey C, Fowler M (2014) Accessory mineral chemistry of high Ba-Sr granites from Northern Scotland: Constraints on petrogenesis and records of whole-rock Signature. J Petrol. doi: 10.1093/petrology/egu037
- de Bremond d'Ars J, Martin H, Auvray B, Lécuyer C (1992) Petrology of a magma chamber: the Plutonic Complex of Guernsey (Channel Islands, UK). J Geol Soc London 149:701–708. doi: 10.1144/gsjgs.150.4.0788
- Fowler M, Rollinson H (2012) Phanerozoic sanukitoids from Caledonian Scotland: Implications for Archean subduction. Geology 40:1079–1082. doi: 10.1130/G33371.1
- FOWLER MB, HENNEY PJ, DARBYSHIRE DPF, GREENWOOD PB (2001) Petrogenesis of high Ba-Sr granites: the Rogart pluton, Sutherland. J Geol Soc London 158:521–534. doi: 10.1144/jgs.158.3.521
- Fowler MB, Kocks H, Darbyshire DPF, Greenwood PB (2008) Petrogenesis of high Ba-Sr plutons from the Northern Highlands Terrane of the British Caledonian Province. Lithos 105:129–148. doi: 10.1016/j.lithos.2008.03.003
- Guitreau M, Blichert-Toft J, Mojzsis SJ, et al (2014) Lu-Hf isotope systematics of the Hadean-Eoarchean Acasta Gneiss Complex (Northwest Territories, Canada). Geochim Cosmochim Acta 135:251–269. doi: 10.1016/j.gca.2014.03.039
- Heilimo E, Halla J, Huhma H (2011) Single-grain zircon U-Pb age constraints of the western and eastern sanukitoid zones in the Finnish part of the Karelian Province. Lithos 121:87–99. doi: 10.1016/j.lithos.2010.10.006
- Janousek V, Farrow CM, Erban V (2006) Interpretation of Whole-rock Geochemical Data in Igneous Geochemistry : Introducing Geochemical Data Toolkit (GCDkit). 47:1255–1259. doi: 10.1093/petrology/egl013
- KOCKS H, STRACHAN R, EVANS J, FOWLER M (2014) Contrasting magma emplacement mechanisms within the Rogart igneous complex, NW Scotland, record the switch from regional contraction to strike-slip during the Caledonian orogeny., 151(5), . Geol Mag 151:899–915.
- Laurent O, Martin H, Moyen JF, Doucelance R (2014a) The diversity and evolution of late-Archean granitoids: Evidence for the onset of "modern-style" plate tectonics between 3.0 and 2.5 Ga. Lithos 205:208–235. doi: 10.1016/j.lithos.2014.06.012
- Laurent O, Paquette J, Martin H, Doucelance R (2013) LA-ICP-MS dating of zircons from Meso- and Neoarchean granitoids of the Pietersburg block (South Africa): Crustal evolution at the northern margin of the Kaapvaal

craton. Precambrian Res 230:209-226. doi: 10.1016/j.precamres.2013.02.009

- Laurent O, Rapopo M, Stevens G, et al (2014b) Contrasting petrogenesis of Mg–K and Fe–K granitoids and implications for post-collisional magmatism: Case study from the Late-Archean Matok pluton (Pietersburg block, South Africa). LITHOS 196–197:131–149. doi: 10.1016/j.lithos.2014.03.006
- Laurent O, Zeh A (2015) A linear Hf isotope-age array despite different granitoid sources and complex Archean geodynamics : Example from the Pietersburg block ( South Africa ). Earth Planet Sci Lett 430:326–338. doi: 10.1016/j.epsl.2015.08.028
- Laurent O, Zeh A, Gerdes A, Villaros A (2017) How do granitoid magmas mix with each other? Insights from textures, trace element and Sr Nd isotopic composition of apatite and titanite from the Matok pluton ( South Africa ). doi: 10.1007/s00410-017-1398-1
- Martin H, Smithies RH, Rapp R, et al (2005) An overview of adakite, tonalite-trondhjemiten-granodiorite (TTG), and sanukitoid: Relationships and some implications for crustal evolution. Lithos 79:1–24. doi: 10.1016/j.lithos.2004.04.048
- Mikkola P, Huhma H, Heilimo E, Whitehouse M (2011) Archean crustal evolution of the Suomussalmi district as part of the Kianta Complex, Karelia: Constraints from geochemistry and isotopes of granitoids. Lithos 125:287–307. doi: 10.1016/j.lithos.2011.02.012
- Mojzsis SJ, Cates NL, Caro G, et al (2014) Component geochronology in the polyphase ca. 3920Ma Acasta Gneiss. Geochim Cosmochim Acta 133:68–96. doi: 10.1016/j.gca.2014.02.019
- Moyen J, Martin H (2012) Lithos Forty years of TTG research. LITHOS 148:312–336. doi: 10.1016/j.lithos.2012.06.010
- Pankhrust RJ, Weaver SD, Bradshaw JD, et al (1998) Geochronology and geochemistry of pre-Jurassic superterranes in Marie Byrd Land, Antartica. J Geophys Res 103:2529–2547.
- Power GM, Brewer TS, Brown M, Gibbons W (1990) Late Precambrian foliated plutonic complexes of the Channel Islands and La Hague: early Cadomian plutonism. Geol Soc London, Spec Publ 51:215–229. doi: 10.1144/GSL.SP.1990.051.01.13
- Samson SD, D'Lemos RS (1999) A precise late Neoproterozoic U-Pb zircon age for the syntectonic Perelle quartz diorite, Guernsey, Channel Islands, UK. J Geol Soc London 156: 1:47–54. doi: 10.1144/gsjgs.156.1.0047
- Samson SD, D'Lemos RS, Blichert-Toft J, Vervoort J (2003) U-Pb geochronology and Hf-Nd isotope compositions of the oldest Neoproterozoic crust within the Cadomian orogen: New evidence for a unique juvenile terrane. Earth Planet Sci Lett 208:165–180. doi: 10.1016/S0012-821X(03)00045-1