

#### Characterizing the Relation between Hubs and Overlapping Nodes in Modular Networks

Zakariya Ghalmane, Chantal Cherifi, Hocine Cherifi, Mohammed Hassouni

#### ▶ To cite this version:

Zakariya Ghalmane, Chantal Cherifi, Hocine Cherifi, Mohammed Hassouni. Characterizing the Relation between Hubs and Overlapping Nodes in Modular Networks. COMPLEX NETWORKS 2019, Dec 2019, Lisbon, Portugal. hal-02444926

HAL Id: hal-02444926

https://hal.science/hal-02444926

Submitted on 19 Jan 2020

**HAL** is a multi-disciplinary open access archive for the deposit and dissemination of scientific research documents, whether they are published or not. The documents may come from teaching and research institutions in France or abroad, or from public or private research centers.

L'archive ouverte pluridisciplinaire **HAL**, est destinée au dépôt et à la diffusion de documents scientifiques de niveau recherche, publiés ou non, émanant des établissements d'enseignement et de recherche français ou étrangers, des laboratoires publics ou privés.



# Characterizing the Relation between Hubs and Overlapping Nodes in Modular Networks

Zakariya Ghalmane

Chantal Cherifi

University of Lyon 2 FRANCE

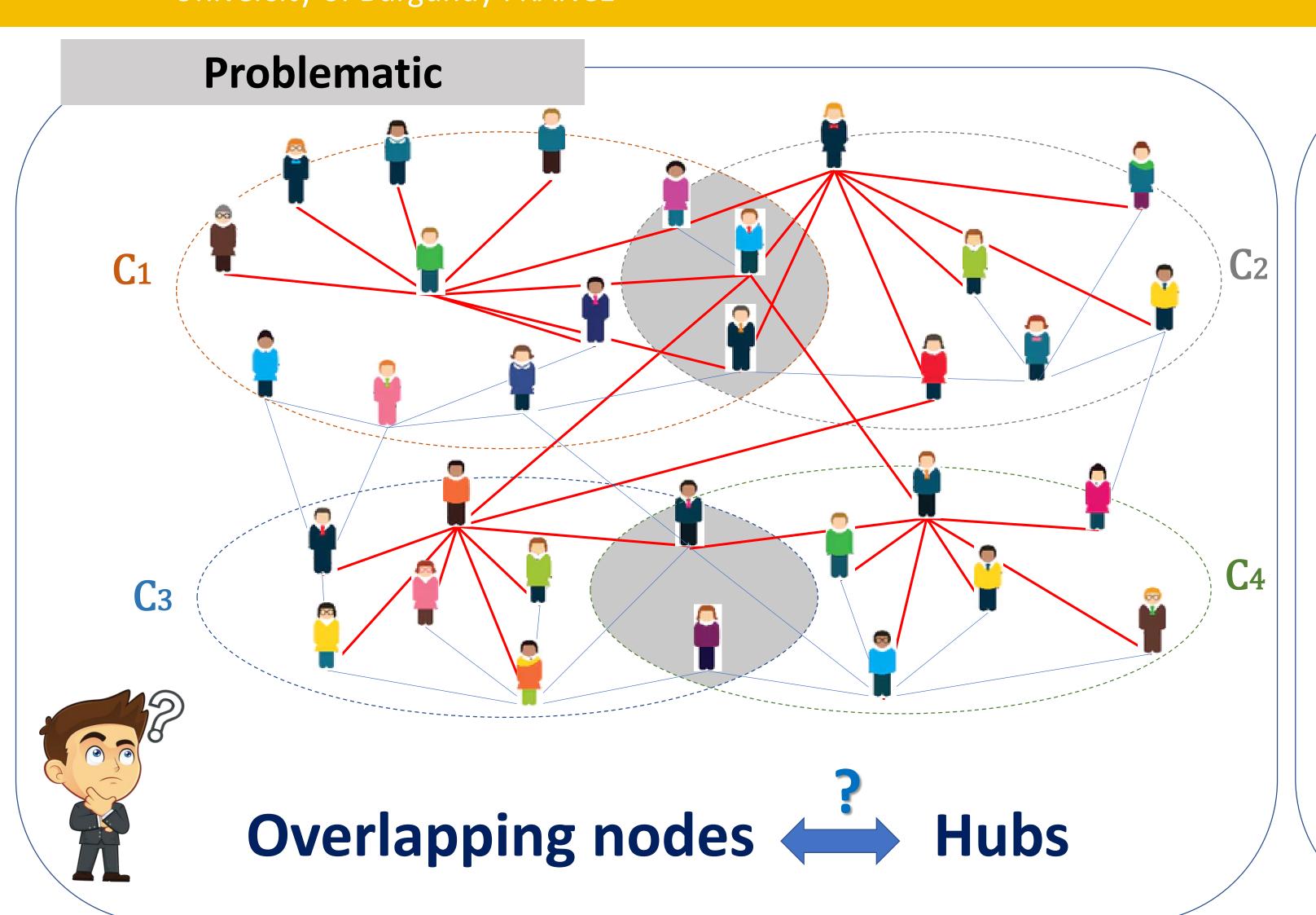
Hocine Cherifi

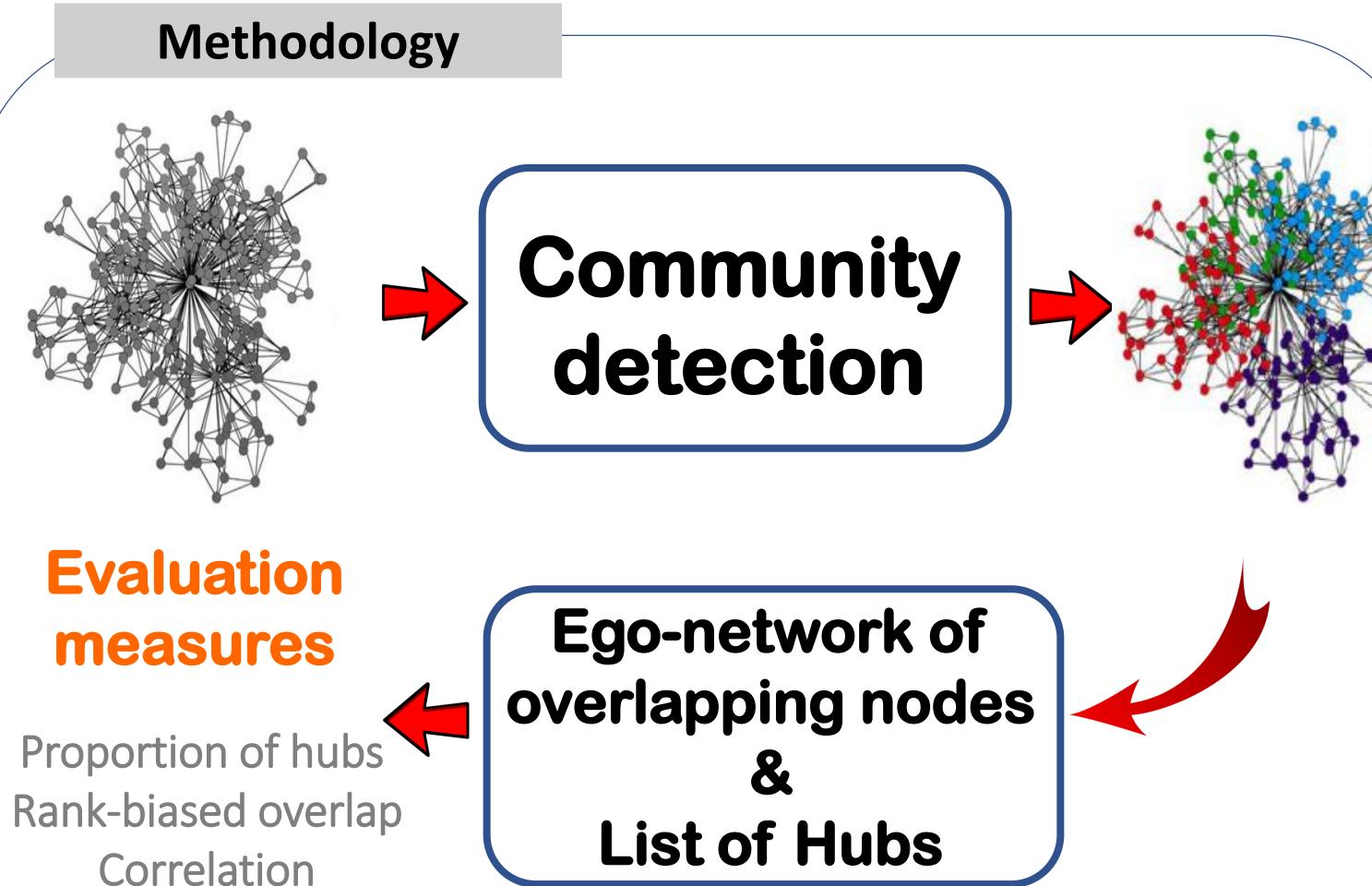
University of Burgundy FRANCE

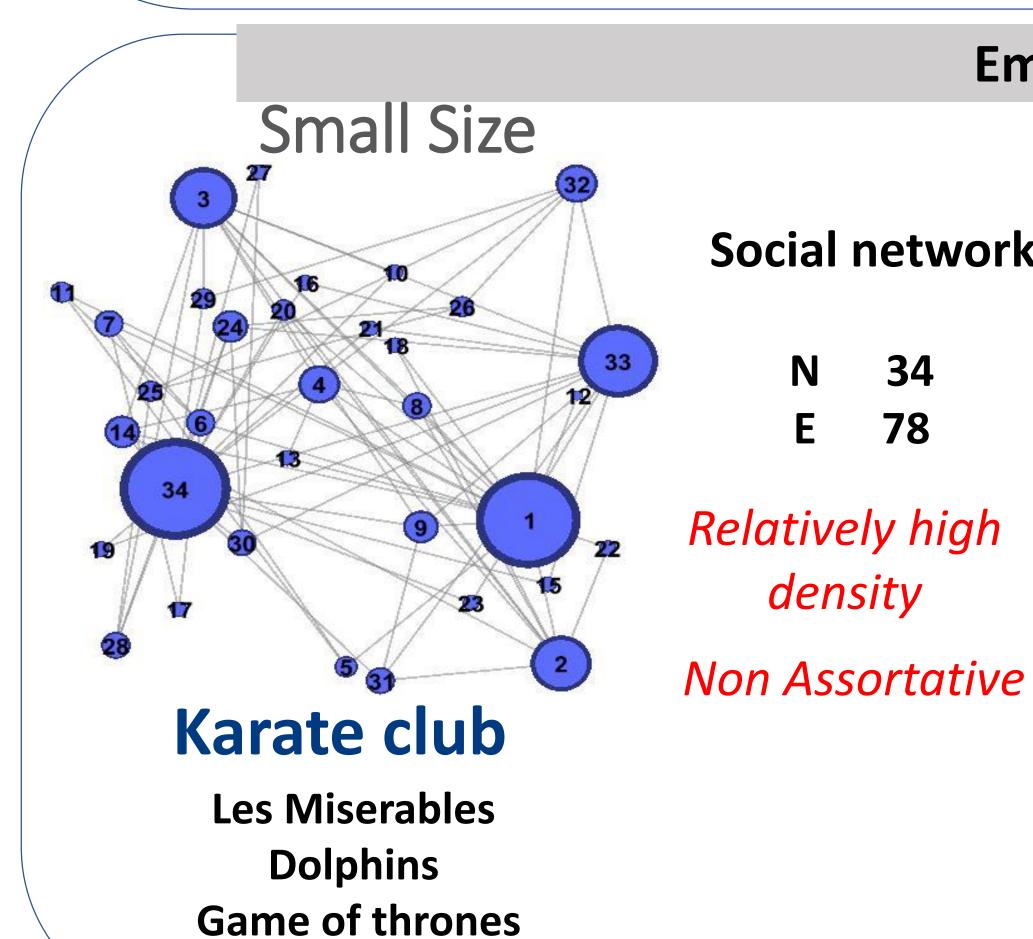
Mohammed El Hassouni

University Mohammed V MOROCCO

University of Burgundy FRANCE







## **Social network**

34

**Empirical Networks** 

**Ego-Facebook** 

Ca-GrQc

Medium Size

**Social network** 

Degree distribution

4039 88234

Small density

**Assortative** 

**Condense Matter** 

Large Size

Collaboration

network

Very small

density

**Assortative** 

Theoretical

23133

93497

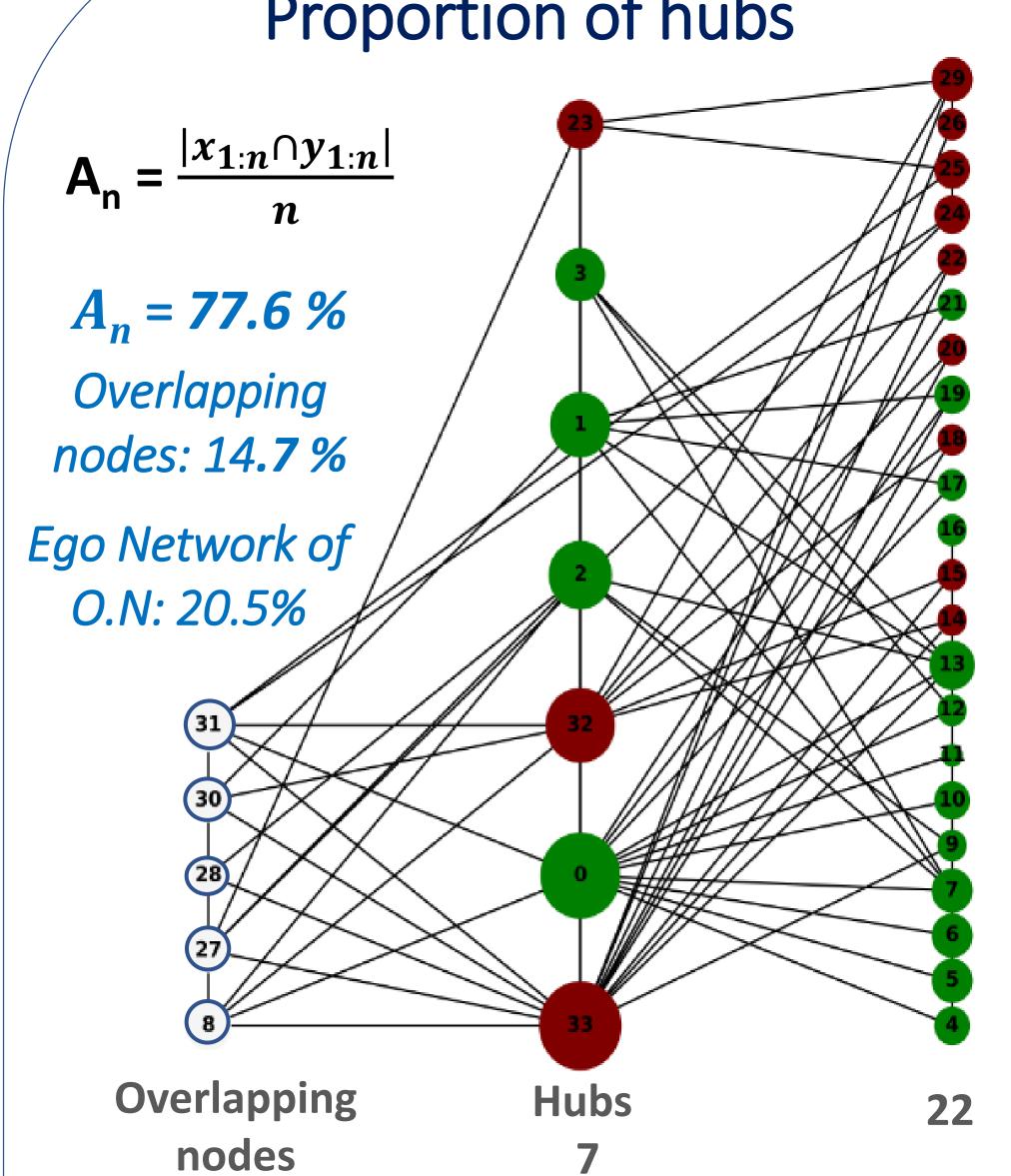
ca-HepTh **Enron Email** Amazon dblp

 $\alpha_1 = 2.61$ 

) 10-

## American college football Results

## Proportion of hubs



#### Rank-biased overlap

$$g(X,Y) = \sum_{d=1}^{n} (1-P)P^{d-1} * A_d$$

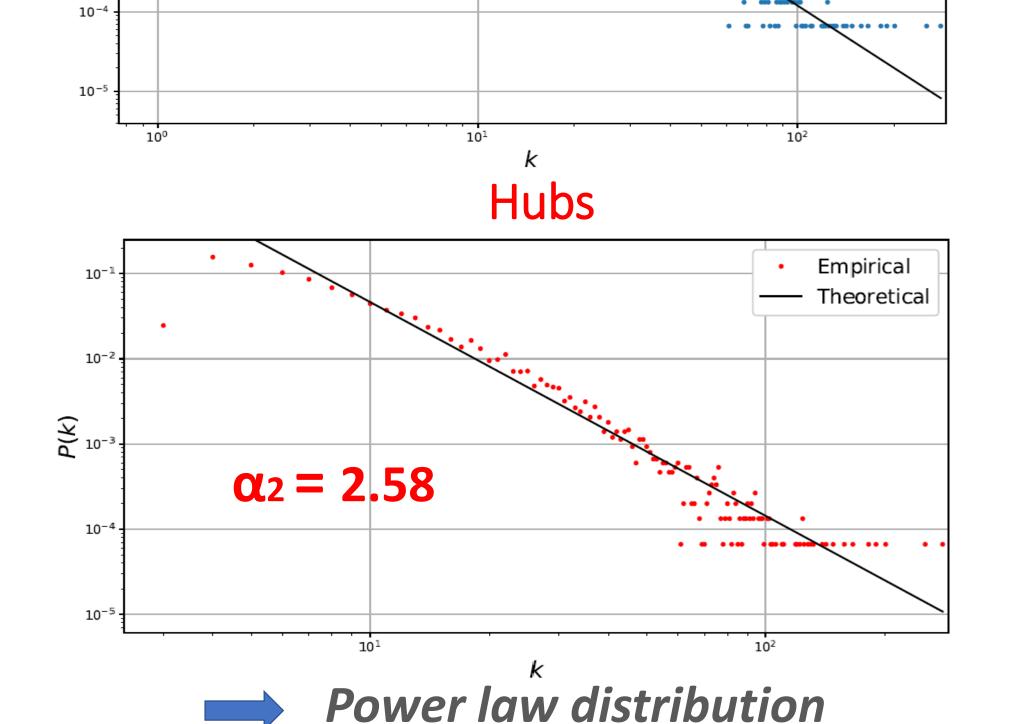
Network	p=0.5	p=0.98
Karate club	0.99	0.84
ego-Facebook	0.99	0.84
CondMat	1	0.99

#### Correlation

Network	Pearson Correlation	Spearman Correlation
Karate club	0.99	0.98
ego-Facebook	0.98	0.98
CondMat	0.98	0.99


# Degree distribution

#### Neighbors of the overlapping nodes



## Distance

**Global Network** VS Overlap-Hub Network



Network	Distance Global		Distance Overlap-Hub	
	Average	Median	Average	Median
Karate club	2.408	2	1.616	2
Facebook	3.692	5	2.906	2
CondMat	5.352	6	2.232	3

Network	Overlapping nodes (%)	Ego network of O.N( %)	Proportion of hubs (%)
ego-Facebook	3.1	21.8	59.25
CondMat	9.34	50.9	79.57