

Non-symmetrical Bis-silylated Precursor Can (Also) Self-Direct the Assembly of Silsesquioxane Films

Lingli Ni, Abraham Chemtob, Céline Croutxe-Barghorn, Séverinne Rigolet, Irena Deroche, Laure Michelin, Loïc Vidal

▶ To cite this version:

Lingli Ni, Abraham Chemtob, Céline Croutxe-Barghorn, Séverinne Rigolet, Irena Deroche, et al.. Non-symmetrical Bis-silylated Precursor Can (Also) Self-Direct the Assembly of Silsesquioxane Films. Journal of Sol-Gel Science and Technology, 2017, 84, pp.222-230. 10.1007/s10971-017-4482-0 . hal-02442153

HAL Id: hal-02442153 https://hal.science/hal-02442153

Submitted on 16 Jan 2020 $\,$

HAL is a multi-disciplinary open access archive for the deposit and dissemination of scientific research documents, whether they are published or not. The documents may come from teaching and research institutions in France or abroad, or from public or private research centers. L'archive ouverte pluridisciplinaire **HAL**, est destinée au dépôt et à la diffusion de documents scientifiques de niveau recherche, publiés ou non, émanant des établissements d'enseignement et de recherche français ou étrangers, des laboratoires publics ou privés.

1	Non-symmetrical Bis-silylated Precursor Can (Also) Self-
2	Direct the Assembly of Silsesquioxane Films
3	Lingli Ni, ^{#*} Abraham Chemtob, †* Céline Croutxé-Barghorn, ‡ Séverinne Rigolet, † Irena Deroche, †
4	Laure Michelin, † Loïc Vidal †
5	[#] Key Laboratory for Palygorskite Science and Applied Technology of Jiangsu Province, College of
6	Chemical Engineering, Huaiyin Institute of Technology, Huaian 223003, People's Republic of China
7	[†] Institute of Material Science of Mulhouse, CNRS, UMR 7361, University of Haute-Alsace, 3 bis rue
8	Alfred Werner 68093 Mulhouse Cedex, France
9	[‡] Laboratory of Photochemistry and Macromolecular Engineering, ENSCMu, University of Haute-
10	Alsace, 3 bis rue Alfred Werner 68093 Mulhouse Cedex, France
11	
12	*Corresponding authors:
13	Dr. Abraham Chemtob; E-mail: abraham.chemtob@uha.fr; Tel: +33 3 8960 8834
14	Dr. Lingli Ni; E-mail: <u>nilingli520@126.com;</u> Tel: +86 517 8355 9056; Fax: +86 517 8355 9056
15	

16 Abstract:

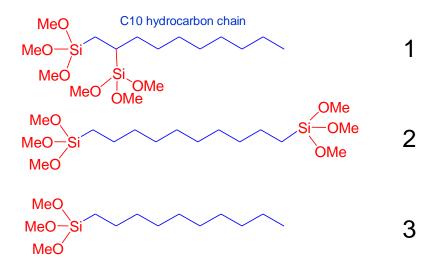
17 Symmetric α, ω -bis-silvlated precursors are the standard building blocks of self-assembled bridged silsesquioxanes, a unique class of robust ordered nanomaterials prepared by sol-gel process without external 18 19 surfactant. We report an unprecedented approach based on the utilization of a dissymmetric bis-silylated 20 precursor, 1,2-bis(trimethoxysilyl)decane (1), in which the two alkoxy groups are carried by adjacent methylene 21 groups. Extensive characterization - based on X-ray diffraction, real-time FTIR, electron and optical microscopy, ²⁹Si solid-state NMR, thermogravimetry, and molecular modeling — shows surprisingly that such 22 23 non-symmetrical precursor is highly conducive to achieve highly ordered lamellar mesostructure, able to sustain 24 temperature up to 120 °C. To emphasize the effect of the alkoxy group functionality and position, comparison is 25 made systematically with analogous silsesquioxanes derived from bis-(2) and mono-silylated (3) precursors. The 26 sol-gel polymerization of 1 is unique by its ability to produce a homogeneous film possessing structural 27 characteristic on multiple scales: uniform microcrystallites consisting of nanolamellar organosilica hybrid 28 material. The most likely mesostructure consists of bilayers of slightly interpenetrated trans C_8H_9 chains, with a 29 single central siloxy-hydrocarbon chain (Si₂O(OH)₄-C₂H₃)_n. To permit a good lateral chain packing, the 30 hydrocarbon chain of two adjacent silicon atoms point in opposite directions. 31 32 Keywords: self-assembly, silsesquioxane, non-symmetric, photopolymerization, template-free, alkoxysilane 33

35 **1. Introduction**

36 One of the frontiers in materials chemistry is the design of robust polymer structures with nanometer size 37 organization [1]. Of high interest is their potential to improve and tune properties such as mechanical strength [2] 38 or permeability [3], which are highly dependent on local order and geometry. Among the different 39 nanostructuration routes possible, polymerization within Lyotropic Liquid Crystal (LLC) mesophases has been 40 currently recognized as one of the simplest conceptually, and also the most suitable for scaling-up [4]. In this 41 field, sol-gel polymerization of alkoxysilane precursors is undeniably the most successful example [5]. In 42 combination with supramolecular self-assembly, this step-growth process has been extensively used to 43 produce a full range of robust siloxane-crosslinked ordered nanomaterials [6, 7]. Generally, the LLC 44 mesophases originate from an external surfactant (macro)molecule with the additional cooperative interaction of 45 alkoxysilane (Si-(OR')₄) or organoalkoxysilane (R_n-Si-(OR')_{4-n}) species.

46 To drive self-assembly, it is now established that a templating species such as surfactant can be obviated, 47 but at the cost of molecular design to achieve alkoxysilane precursors able, alone, to self-organize [8, 9]. Since 48 the discovery on the late 1990s that long chain n-alkylalkoxysilane can self-assemble spontaneously during sol-49 gel polymerization [10], a wealth of precursors endowed with the same self-organization capacity has been 50 released [11-13]. However, their self-directed self-assembly has been much less documented than that of conventional amphiphiles. Today, the necessary and sufficient structural factors at the molecular level that 51 52 govern their self-assembly ability are not well identified because of different challenges. Firstly, these specific 53 organosilanes reveal generally their amphipathic structure - and thus their self-assembling ability - only after 54 hydrolysis of the lyophobic alkoxysilyl groups into lyophilic silanol groups [14]. Additionally, the resultant 55 amphipathic silicic acid species (=Si-OH) generated in situ remain ill-defined and transient. Consequently, they 56 do not display a clearly defined phase behavior compared to conventional surfactants, and are difficult to isolate 57 because subjected to irreversible condensation reactions to form stable siloxane bonds [15, 16]. Last but not 58 least, alkoxysilane self-directed self-assembly is not only a question of precursor design, because this process 59 strongly relies also on environmental conditions (relative humidity, temperature...), processing parameters (catalyst, solvent, dilution...), as well as on sol-gel condensation rates [17]. 60

61 Today, most of the research on precursor design has been focused on telechelic α,ω -bis-silvlated linear precursors ((R'O)₃Si-R-Si(OR')₃) carrying reactive ethoxy or methoxy silyl groups at each extremity. It is 62 generally agreed that such symmetrical architecture may drive close packing and weak interactions (such as van 63 64 der Waals, *n*-*n* stacking and H-bonding, etc.) between side-by-side organic moieties [12, 18, 19]. End-to-end 65 linking reaction takes place eventually to lock in the mesostructure through siloxane bonds' formation, in a 66 manner which is compliant with the preorganized chain template. Recent studies were instrumental in shedding light onto the complex structuring mechanism [20, 21]. Although the literature reports a number of self-67 68 assembled organosilica derived from mono-silvlated precursors ((R'O)₃Si-R) [11, 13, 22], the originality relies 69 less on the alkoxy group architecture, and much more on the variety of bridging or pendant organic lyophobic 70 groups in terms of chemical composition [23], length [24, 25], branching [26] or unsaturation [27]. However, 71 there are many questions arising on the influence of the position of the single or multiple Si(OR')₃ groups along 72 the organic chain R, their functionality, the introduction of branching, because all these structural factors are able 73 to affect sol-gel reactivity, solubility of the hydrolyzed species, the nature of the LLC mesophases, or the packing of the precursor molecules [28]. Recently, efforts have been made by Kuroda and coworkers to investigate more complex precursor architectures by replacing the monomeric $-Si(OR')_3$ extremities by predesigned branched or cubic multisiloxane units [29-32]. The net effect was a decrease of the mesophase packing parameter (because of the higher volume of the hydrophilic head), and higher curvature's aggregates exhibiting hexagonal or cubic organization were synthesized.



80 Scheme 1. Structure of the three C_{10} -based trimethoxysilane precursors: 1, 2 and 3.

81

79

82 In this study, we report a very promising and unprecedented approach based on the utilization of a 83 dissymmetric linear bis-silvlated precursor: 1,2-bis(trimethoxysilvl)decane (1, see structure in Scheme 1). 84 Previous works showed that dissymmetric precursors were useful to fabricate mesoporous periodically ordered 85 organosilica (POM) structures but only through a surfactant-templated process [33, 34]. In 1, the two 86 methoxysilyl groups are no longer located at opposite ends of the hydrocarbon chains, but carried by two 87 adjacent methylene groups, thereby inducing a dissymmetric structure. Breaking the symmetry is likely to 88 change molecule polarizability, interfacial and self-assembling properties, and possibly the type and level of 89 organization. After hydrolysis, the organosilane 1 will contain two hydrophilic groups $(Si(OH)_3)$ connected by a 90 short linkage (-CH₂-CH₂-), as well as a single hydrophobic group (C_8H_{17}). Therefore, its structure resembles that 91 of gemini surfactant [35, 36]. These dimeric surfactants, having generally two hydrophobic tails, stand out by 92 their unique properties compared to conventional surfactant: lower critical micelle concentration, higher surface 93 activity, unusual aggregation behavior [37]. To emphasize the effect of alkoxy group architecture, the self-94 assembly of 1 was systematically compared with that of two other homologues shown in Scheme 1, and based 95 on a similar straight chain of 10 carbons: a symmetric analogue $2 (1,10-bis(trimethoxysilyl)decane, (H_3CO)_3Si-$ 96 $C_{10}H_{20}$ -Si(OCH₃)₃), and a mono-silvlated analogue **3** (*n*-decyltrimethoxysilane, (H₃CO)₃Si- $C_{10}H_{21}$).

We report herein extensive characterization — based on X-ray diffraction, real-time FTIR, transmission electron microscopy, polarized optical microscopy, ²⁹Si solid-state NMR, thermogravimetry, and molecular modeling — showing that the dissymmetrical architecture of **1** is highly conducive to achieve highly ordered organosilica lamellar mesostructure. To compare the self-assembly of these three precursors, we used a sol-gel photoprocess, a UV light-induced inorganic polymerization developed by our group since 2011 [38]. Based on a conventional hydrolytic mechanism, it relies on photoacid-catalyzed hydrolysis and condensation reactions starting from a solvent-free liquid precursor (1-3) deposited as thin films and containing only a photoacid
 generator (see experimental section for details).

105

106 **2. Experimental section**

107 2.1. Chemicals

108 1,2-bis(trimethoxysilyl)decane (1, 95 % mol.) and *n*-decyltrimethoxysilane (3, 95 % mol.) were supplied by
 ABCR. 1,10-bis(trimethoxysilyl)decane (2, 95 % mol.) was purchased from SiKÉMIA. Photoacid generator
 UV1241 (bis-dodecyl diphenyliodonium hexafluoroantimonate salt) was provided by Deuteron. All of the
 chemicals were used as received.

112 2.2. Synthesis of hybrid films derived from alkylsilane precursors (1-3)

113 In a typical procedure, photoacid generator (UV1241, 0.5 % wt.) was dissolved in the alkoxysilane 114 precursor (1-3) to form a photolatent solution in the absence of UV light. Then the resultant formulation was 115 deposited on a silicon wafer using an Elcometer 4340 automatic film applicator equipped with a wire wound bar to produce a ~2 µm thick liquid film. Sol-gel photoinduced polymerization was performed at room temperature 116 under the polychromatic light of a medium pressure mercury-xenon lamp (Hamamatsu, L8251, 200 W, 365 nm 117 reflector) coupled with a flexible light-guide, with an incident light intensity adjusted at 20 mW cm⁻². The 118 samples were irradiated 1800 s to yield solid polysilsesquioxane hybrid film with minimal temperature increase 119 120 at the film surface (< + 3 °C). During UV irradiation, the room humidity was also maintained between 50 and 55%. Note that the as-synthesized films were never heated. 121

122 2.3. Characterization

123 The resulting samples were characterized by a range of techniques: time-resolved FTIR, X-ray diffractions (XRD), polarized optical microscopy (POM), transmission electron microscopy (TEM), ²⁹Si solid state NMR. 124 thermogravimetry (TGA). FTIR spectra were recorded in real time mode during irradiation with a Bruker Vertex 125 70 spectrophotometer equipped with a MCT detector. The resolution of the infrared spectra was 2 cm⁻¹. Small 126 127 angle XRD were obtained on a PANalytical θ - θ mounting X'pert Pro MPD diffractometer with fixed slits using Cu/K α radiation ($\lambda = 1.5418$ Å). Before analysis, films on silicon wafers were directly deposited on a stainless 128 steel sample holder. Data were collected between 1 and 10° 2θ degrees with a scanning step of 0.017° s⁻¹. The 129 evolutions of the XRD patterns with temperature were followed, on scratched film, on a PAN analytical θ -2 θ 130 mounting X'Pert PRO MPD diffractometer (Cu/Ka1 radiation: $\lambda = 1.5406$ Å) and equipped with an Anton Paar 131 132 HTK1200 heating chamber in flat plate reflection geometry (sample cup made of Al₂O₃). Both diffractometers 133 were equipped with an X'Celerator real-time multiple strip detector. The TEM observations were performed with a Philips CM200 microscope operating at 200 kV. The powders were deposited at the surface of copper 134 observation grids directly. The ²⁹Si Cross Polarization Magic Angle Spinning (CP-MAS) solid state NMR 135 spectra was performed on a Bruker Avance II 300 spectrometer with a Bruker double channel 7 mm probe at a 136 137 Larmor frequency of 79.48 MHz. Spectra were recorded with a recycling delay of 10 s, a spinning frequency of 138 4 kHz and a contact time of 4 ms, using a ramp for Hartmann-Hahn matching and a high-power proton decoupling during the acquisition ¹H spin-lattice relaxation times (T_i) were measured with the inversion-139 recovery pulse sequence for all samples. ²⁹Si chemical shift is relative to tetramethylsilane. Birefringent 140

- 141 properties of the UV-cured films were investigated by a polarized optical microscope of Olympus BX51-P. The
- 142 microscopic structures of the synthesized silsesquioxanes were built from scratch on the basis of the X-ray
- diffraction pattern, using the Materials Studio Simulation Package. The geometries of considered structures were
- optimized through the classical molecular mechanics energy minimization procedure. We achieved the energy
- minimization using the Forcite module included in Material Studio Simulation Package with the quasi Newton-Raphson minimization algorithm and convergence criterions of 1.0×10^{-5} kcal/mol for the energy tolerance and
- 147 1.0×10^{-4} kcal/mol/Å for the residual force tolerance. The interactions between the system constituting atoms are
- 148 described through Dreiding force field parameters [39], well suited for hybrid solid systems. No specific
- 149 constraints were imposed to the structure optimizations.
- 150

151 **3. Results and discussion**

152 The three organosilica hybrid films P1, P2 and P3 derived respectively from 1, 2 and 3 were analyzed by 153 XRD to assess their mesoscopic organization. Only the symmetrical bis-silvlated precursors 2 and its monosilylated analogue **3** have been used in the past for the preparation organosilica hybrid materials by conventional 154 155 sol-gel process, but in any case, amorphous products were reported [40-43]. Because of too short alkylene 156 spacers, the cohesive forces between organic moieties are considered insufficient to drive self-assembly. By contrast, in our case, all samples showed clear indications of mesostructuration after UV irradiation as is evident 157 from the XRD patterns displayed in Figure 1. Remarkably, the XRD pattern of P1 obtained from the 158 dissymmetric bis-silylated derivative exhibited two sharp and intense Bragg peaks at 3.84° and 7.58° 2θ with 159 associated d spacing distance of 23.0 Å and 11.6 Å, respectively. These peaks were straightforwardly indexed as 160 the (001) and (002) directions of a lamellar structure with a basal spacing of 23.0 Å, indicative of a long range 161 periodic ordering. Surprisingly, P2 prepared from the symmetric bis-silylated precursor resulted in a single broad 162 163 and weak Bragg diffraction at 5.34°, indicative of a lower level of ordering. Conversely, P3 demonstrated also an 164 ability to self-assemble since its XRD pattern showed three harmonics at 2.96° (29.5 Å), 5.79° (15.1 Å) and 8.62° 165 (10.1 Å), although the peaks were less intense and broader than in **P1**. In **P3**, the interlamellar distance of 29.5 Å closely corresponds to the theoretical value of 29.6 Å predicted for the bilayer structure, CH₃(CH₂)₉SiO_X---166 O_XSi(CH₂)₉CH₃, from molecular models with a fully extended length of 30.0 Å for each alkylsiloxane unit (see 167 last section on molecular modelling for details). Regarding P1 (23.0 Å), the intense diffraction peak at a 2θ value 168 of 7.58° corresponds obviously to the lamellar ordering along the c-axis, but the d-spacing of 23.0 Å cannot be 169 170 related to the length of the organic unit. This is the reason why a complete molecular modelling study was 171 performed in the last section.

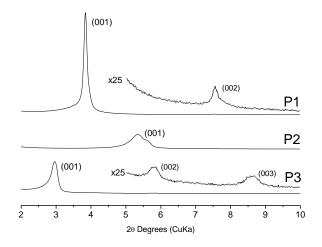
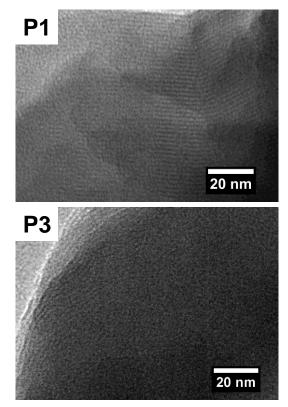


Figure 1. Experimental small angle X-ray diffraction patterns of UV-irradiated hybrid films: P1, P2 and P3 and
 their structural models.

176

177 Firstly, it may be inferred from XRD data that introducing a dissymmetry in the bis-silylated precursor architecture can be an effective means to achieve a higher level of ordering. Secondly, this change does not 178 179 affect the type of mesostructure which remains of lamellar-type, currently the most reported mesophase for selfdirected organosilica systems [13]. Thirdly, there is the confirmation that sol-gel photopolymerization is a 180 181 relevant method for creating a regular assembly of organic and inorganic moieties by offering optimal reaction 182 conditions for LLC templating as discussed in a separate publication [44]. To highlight the key features: 183 thermodynamically, photopolymerization is optimal for mesophase formation because it is conducted at ambient 184 temperature, without organic solvent. In addition, spatial control enables to irradiate in a closed chamber allowing the control of the relative humidity (55 % in these experiments), which is a critical parameter in silica 185 thin film self-assembly. Finally, optimal control of light irradiance (20 mW cm⁻²) enables maintaining fluidity on 186 187 a larger timescale to prevent the system from "freezing" at an intermediate disordered state, while achieving 188 relatively fast solid film formation (30 min irradiation)


Further proofs of the periodic mesostructuration of the hybrid films **P1** and **P3** were provided by electron microscopy. The TEM images of **Figure 2** confirmed the layered morphology presumably consisting of stacks of organic chains layers and $SiO_x(OH)_y$ sheets identified by their slight difference of contrast. The stripes were particularly well-defined in the case of **P1**, providing an additional evidence of its high level of organization. The interlamellar distance of 2.3 nm and 2.9 nm found respectively in **P1** and **P3** were in accordance with the values obtained by XRD. Also noteworthy is that it was not possible to detect some organized regions by TEM in the sample **P2**, agreeing with the fact that self-assembly probably involves a very minor fraction of this sample.



198 Figure 2. TEM image of P1 and P3 films.

199

200 Hybrid films' birefringent properties were also examined by POM. For all precursors, the initial liquid films 201 were completely dark, suggesting an isotropic behaviour. Unlike P2, P1 and P3 both showed birefringent 202 domains under crossed polarizers, indicative of an anisotropic organization. Remarkably, the P1 crystal grew as 203 thin and well-defined needles, which were visible only under polarised light. The dimensions of a typical 204 microscopic crystallite of P1 were approx. 10-100 µm in length, and 5 µm in width. When the long axis was 205 parallel to the polarizer or analyzer, each needle displayed a very strong and uniform birefringence with a perfect 206 optical extinction, implying that each needle is associated with a single crystal. This result agrees with a hybrid 207 material of controlled and homogeneous morphology (film) possessing structural characteristic on multiple 208 scales: well-defined and uniform microcrystallites consisting of nanolamellar organosilica hybrid material. In 209 contrast, P3 film revealed under polarised light many bright submicrometer particle-like features devoid of 210 uniform microcrystal. This result indicates a very different crystallization process, resulting in the formation of 211 non-uniform microdomains of different sizes randomly distributed in the film, which is relatively common with 212 ordered organosilica hybrid materials [45].



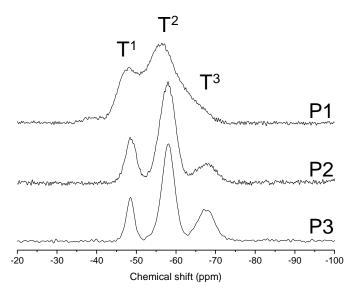
214

215 Figure 3. Microscopy images in polarized light of P1 and P3 hybrid films

217 ²⁹Si CP MAS NMR spectroscopy indicates that the as-synthesized films were composed of condensed and completely hydrolysed silsesquioxane. As illustrated in Figure 4, the spectra were dominated by T² siloxane 218 219 species $(OH(R)Si(OSi)_2, -58 \text{ ppm})$ with the following order of condensation: P3 > P2 > P1. Exact values for the 220 degree of condensation are not purposely provided because CP measurement can minimize the proportion of T3 221 sites as these latter have no nearby hydrogens from which to cross-polarise. Nevertheless, a comparison between 222 these samples obtained under similar acquisition conditions is perfectly correct. In P1, the spatial proximity 223 between the two reactive Si(OR'₃) groups results in a greater steric hindrance that reduces the sol-gel reactivity, 224 accounting for the lower degree of condensation. Broad lines are found in all instances, which reflect the 225 amorphous state of the siloxane network. Such result is expected since the crystallinity in self-assembled 226 organosilica only arises from the periodicity of the organic units. More intriguing, however, was the strong 227 broadening of the resonances found with P1, informative of possibly more rigid segments compared to other 228 samples. For P1, the higher degree of order (see XRD data) is consistent with a more homogeneous distribution 229 of isotropic chemical shifts (Si feels a chemically similar environment) which should contribute conversely to 230 line narrowing because of the higher mobility induced by self-assembly. The opposite result clearly states that in 231 ²⁹Si CP MAS spectrum the dominant interactions must be different: dipolar interactions (which are not 232 completely suppressed), and more probably the intrinsic mobility of the siloxane chains. Therefore, it can be 233 hypothesized that complex motional effects may contribute to the line widths of the silicon CP MAS spectrum of 234 **P1**. While the silicon atoms form generally a single siloxane $(SiO)_n$ backbone in lamellar organosilica hybrids 235 (P2-3), we assume that a different chemical environment can arise in P1 leading to formation of a hybrid ((SiO-

 $C_2H_4)_n$, motionally more restricted central chain. This different chemical structure is fully presented in the molecular modelling section below. Additionally, because of the precursor's dissymmetric structure, the 2 silicon atoms are likely to display distinct chemical shifts which may account for broadness the resonances.

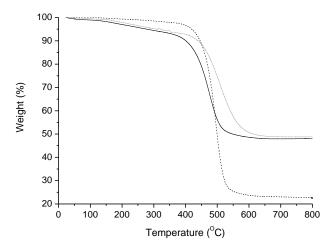
239



240

Figure 4. Solid state ²⁹Si CP MAS NMR spectra of UV cured hybrid films P1, P2 and P3 242

Figure 5 displays TGA plots of the three organosilica hybrid materials obtained under nitrogen, supporting their high thermal stability. Regardless of the precursor, three discernible weight loss regions were observed: (I) a small one below 150 °C due to the loss of physically bound water, (II) a second one at 150 - 400 °C because of the loss of water released from the condensation reactions between unreacted SiOH groups and (III) a large weight loss after 400 °C due to the decomposition of alkylene groups in the hybrid materials, presumably leaving a stable SiO_x residue. Clearly, siloxane cross-linking provides a significant thermal stability to these three hybrid films.



250

Figure 5. Thermal gravimetric analysis of the UV-cured hybrid films under N₂ flow: P1 (--), P2 (...), and P3 (---)

Additionally, it is also important to assess whether the silsesquioxane organization can be preserved upon heating. To reply to this question, **Figure 6** displays a series of thermoXRD patterns of **P1** monitored in situ in

- 255 the 2θ range (between 3.00° to 4.40° 2θ range) to show the evolution of the 001 reflection when temperature is 256 increased in the measurement enclosure. By increasing temperature from 25 °C to 120 °C, the 001 peak only slightly shifts to lower angles (from 3.71° to $3.64^{\circ} 2\theta$) translating an extension of the interlamellar distance, but 257 258 without any signal broadening as assessed by a steady Full Width at Half Maximum (FWHM) value of 0.26°. 259 More interestingly, cooling back to room temperature leads the 001 reflection to return to its initial position, 260 providing strong evidence of a high thermal stability. Other experiments (not reported) supported the stability of 261 P1's crystalline mesostructure during a 1 h heating at 100 °C or after a 1h immersion in acetone. By contrast, P3 262 became amorphous (as exemplified by the disappearance of the sharp diffraction peaks) for a threshold temperature as low as 46 °C, similarly to reported results of hexadecyl silsesquioxane hybrids [46-48]. Such 263 264 difference can be ascribed to the higher level of ordering of P1, with stronger cohesive forces inside the
- supramolecular materials hindering the thermal disordering of the product.

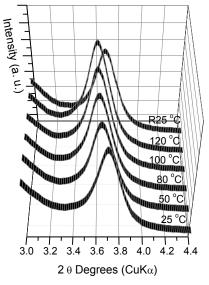


Figure 6. In-situ thermo XRD patterns with 001 reflections of UV-cured P1 film for different temperatures up to
 120 °C (R25°C refers to the sample returning to 25 °C after heating)

269

270 The structural models of P1, P2 and P3 were designed using molecular mechanics simulation with the 271 Dreiding force field. For sake of simplicity, our models shown in Figure 7 were built as stacked planar 272 structures, resulting from 2D monomers interlinking. However, the existence of siloxane bonds between two Si 273 atoms arranged in parallel opposite planes could be also envisaged. Regardless of the precursors, there is a good 274 agreement between the experimental XRD data and the simulated XRD spectra associated to the structural 275 models (Figure 8). As depicted in Figure 7, P2 and P3 display the conventional structural features of ordered 276 mono- and bridged lamellar silsesquioxane [49]. Arising from the mono-silylated precursor, P3 consists of 277 bilayered stacks of highly trans C₁₀H₂₁ chains, with a single Si-O-Si backbone. The alkyl chains carried by two 278 adjacent silicon atoms point in opposite direction so as to avoid steric hindrance (meaning that half of the silicon 279 atoms have chains pointing upward while the other half have chains pointing downward) [50]. P2, or rather the 280 ordered fractions of P2, consists of alternating stacks of $C_{10}H_{20}$ bridging groups connected to a single siloxy 281 chain. Again, this staggered packing arrangement is present since the Si-O-Si bond distance is too short to 282 accommodate all-trans alkyl chains due to repulsive interactions between adjacent chains.

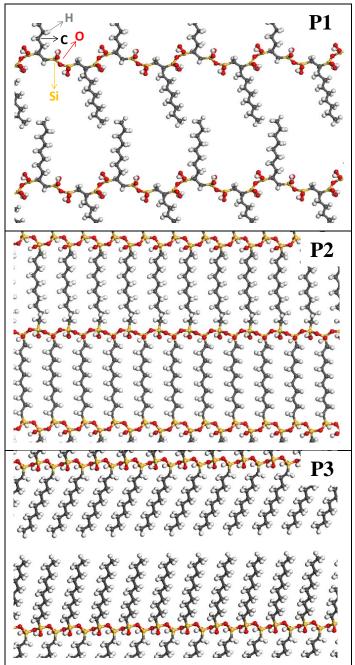


Figure 7. Simulated structure models of UV cured hybrid films P1, P2, P3

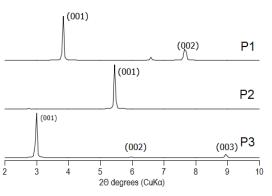


Figure 8. Simulated small angle X-ray diffraction patterns of the 3 structural models P1, P2 and P3 presented in

286 Figure 7.

287 It is really with P1 that the added value of molecular modelling emerges. In this latter case, we propose as the most likely mesostructure a bi-layered stack of slightly interpenetrated highly trans C₈H₁₇ chains, with a 288 single central hybrid siloxy-hydrocarbon (Si₂O(OH)₄-C₂H₃)_n backbone. In this structure the large inter chain 289 spacing provides a better stability and enables to achieve periodicity on long range order. Interestingly, the 290 291 hybrid nature of the central chain comes from the interlinking of dissymmetric monomers, which imposes the presence of T¹ siloxane species in the present 2D structure (T² can also exist by condensation reaction between 292 two opposite Si atoms belonging two separate planes, not represented in Figure 7). By contrast, P2 and P3 show 293 294 a central siloxy sheet based on T² siloxane species. Interestingly, such result is in agreement with the ²⁹Si NMR 295 data, highlighting P1 as the less condensed mesostructure. In a previous work, Dieudonné also emphasized the 296 detrimental effect of a high condensation's degree on structural ordering [15]. The fact that the central chain is 297 not only composed of flexible siloxane bonds but comprises Si-CH₂ bindings may lead to mobility restrictions, 298 consistent with the broader NMR resonances of silicon CP-MAS spectrum. There is also an increased free 299 volume available to the chains as the result of increased distance between the alkyl chains. Clearly, other 300 structural models of P1 matching the inter-lamellar spacing given by XRD – can be also designed but are not physically possible. An illustrative example is displayed on Figure 9. This alternative model corresponds to a 301 partially interpenetrated system, exhibiting inter-chain distances as short as 3.0 Å, resulting in steric hindrance 302 between shortest hydrogen atoms of distinct alkyl chains, separated by a distance inferior to 1.5 Å. Consequently, 303 304 energy minimization of the displayed model leads to a structure with alkyl chains pushed out of the siloxy planes, 305 thus increasing the closest inter-chain distance to approximately 4 Å: similar to the usually observed inter-chain 306 distance in such systems and contributing to the stability of the organic layer [51]. Therefore, as the 307 silsesquioxanes are supposed to be composed of stacked, more or less plane parallel layers, the most plausible 308 microscopic model representing the P1 structure is the first. Accordingly, steric constraints from Van der Waals 309 diameters of C and its bonded H (i.e., 3.5 and 2.5 Å, respectively) prevent the build-up of such dense structure 310 [52].



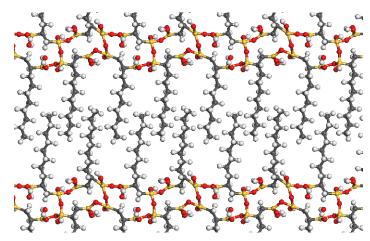


Figure 9. Example of an alternative microscopic model for the structure P1. The too short inter-chain distances
 prevent lateral packing of alkyl chains, making this model impossible.

314

315 4. Conclusion

The formation of hybrid film with a hierarchical structure and uniform macroscopic morphology (film) was achieved by the self-directed sol-gel photopolymerization of a dissymmetric bis-silylated alkyltrimethoxysilane

- 318 precursor (1). At microscopic level, well-defined crystallites were generated within the film, consisting
- themselves of nanolayered organosilica. The mesostructure organization was deduced through the combination of experimental XRD, ²⁹Si solid-state NMR data and molecular modeling. The most likley mesoscopically
- 321 organized structure was determined by taking into account steric restrictions which arise when the Si-O-Si bond
- 322 distance is less than the van der Waals radii of the alkyl chains. In **P1**, the most probable structure consists of bi-
- 323 layered stack of slightly interpenetrated highly trans C_8H_9 chains, with a single "hybrid" chain based on a
- 324 repeating $-O-Si-CH_2$ unit. **P1** had a higher level ordering than its symmetric analogue **P2**. Additionally, its
- 325 mesostructure was also more thermally stable to disorder than **P3** formed with the mono-sylilated analogue
- 326 despite a lower level of condensation. The apparent contradiction can be understood on the basis that the
- 327 dominant process governing mesostructure stability is the higher fraction of crystalline phase. Future studies will
- focus on the self-assembly of novel dissymetric bisilylated precursors without surfactant by varying the position
- 329 of the alkoxy groups onto the hydrocarbon backbone. In addition, the self-assembly study of dimeric
- 330 organosilane structures containing two hydrophobic groups (hydrocarbon chain) and two hydrophilic groups
- 331 (Si(OH)₃ groups) in the molecule may be of interest because of their strong analogy with gemini surfactants.
- 332

333 Acknowledgements

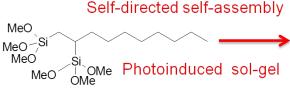
- Dr. Lingli Ni would like to thank the financial support from the National Natural Science Foundation of China (No. 51503072), Natural Science Foundation of Jiangsu Province (No. BK20150419) and Six Talent Peaks Project in Jiangsu Province (No. 2016XCL010).
- 337


338 **References:**

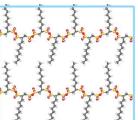
- 339 1. Kumar C (2010) Nanostructured Thin Films and Surfaces (Wiley-VCH, Weinheim).
- 340 2. Wang J, Cheng Q, Tang Z (2012) Chem Soc Rev 41(3):1111-1129.
- 341 3. Gin D, Bara J, Noble R, Elliott B (2008) Macromol Rapid Commun 29(5):367-389.
- 342 4. Yan F, Texter J (2006) Adv Colloid Inter Sci 128–130:27-35.
- 343 5. Brinker CJ (2004) MRS Bulletin 29(9):631-640.
- 344 6. Wan Y, Zhao D (2007) Chem Rev 107(7):2821-2860.
- 345 7. Innocenzi P, Malfatti L (2013) Chem Soc Rev 42(9):4198-4216.
- Moreau JJE, Vellutini L, Wong Chi Man M, Bied C, Bantignies JL, Dieudonné P, Sauvajol JL (2001) J Am Chem Soc 123(32):7957-7958.
- 348 9. Shimojima A, Kuroda K (2003) Angew Chem Int Ed 42(34):4057-4060.
- 349 10. Huo Q, Margolese DI, Stucky GD (1996) Chem Mater 8(5):1147-1160.
- 350 11. Fujita S, Inagaki S (2008) Chem Mater 20(3):891-908.
- 351 12. Mehdi A, Reye C, Corriu R (2011) Chem Soc Rev 40(2):563-574.
- 352 13. Chemtob A, Ni L, Croutxé-Barghorn C, Boury B (2014) Chem Eur J 20(7):1790-1806.
- 353 14. Yusa S, Ohno S, Honda T, Imoto H, Nakao Y, Naka K, Nakamura Y, Fujii S (2016) RSC Adv 6(77):73006-73012.
- Bantignies JL, Vellutini L, Maurin D, Hermet P, Dieudonne P, Wong Chi Man M, Bartlett JR, Bied C,
 Sauvajol JL, Moreau JJE (2006) J Phys Chem B 110(32):15797-15802.
- 16. Dieudonné P, Wong Chi Man M, Pichon BP, Vellutini L, Bantignies JL, Blanc C, Creff G, Finet S,
 Sauvajol JL, Bied C, Moreau JJE (2009) Small 5(4):503-510.
- 359 17. Boury B, Corriu R (2003) Chem Rec 3(2):120-132.
- Ruiz-Hitzky E (2005) Organic-Inorganic Materials: From Intercalation Chemistry to Devices. Functional
 Hybrid Materials (Wiley-VCH Verlag GmbH & Co. KGaA), pp 15-49.
- 362 19. Mehdi A (2010) J Mater Chem 20(42):9281-9286.
- 20. Creff G, Pichon BP, Blanc C, Maurin D, Sauvajol JL, Carcel C, Moreau JJE, Roy P, Bartlett JR, Wong Chi Man M, Bantignies JL (2013) Langmuir 29(18):5581-5588.
- 21. Cojocariu AM, Cattoen X, Le Parc R, Maurin D, Blanc C, Dieudonne P, Bantignies JL, Wong Chi Man M,
 Bartlett JR (2016) Phys Chem Chem Phys 18(11):7946-7955.

- 367 Carlos LD, de Zea Bermudez V, Amaral VS, Nunes SC, Silva NJO, Sá Ferreira RA, Rocha J, Santilli CV, 22 368 Ostrovskii D (2007) Adv Mater 19(3):341-348.
- Shimojima A, Sugahara Y, Kuroda K (1998) J Am Chem Soc 120(18):4528-4529. 369 23.
- Shimojima A, Sugahara Y, Kuroda K (1997) Bull Chem Soc Jpn 70(11):2847-2853. 370 24.
- Moreau JJE, Vellutini L, Wong Chi Man M, Bied C, Dieudonné P, Bantignies JL, Sauvajol JL (2005) 371 25. Chem Eur J 11(5):1527-1537. 372
- 373 26. Nunes SC, Bürglová K, Hodačová J, Ferreira RAS, Carlos LD, Almeida P, Cattoën X, Wong Chi Man M, 374 de Zea Bermudez V (2015) Eur J Inorg Chem 2015(7):1218-1225.
- 375 27. Croissant JG, Cattoen X, Durand JO, Wong Chi Man M, Khashab NM (2016) Nanoscale 8:19945-19972.
- 376 28. Rosen MJ (2004) Surfactants and Interfacial Phenomena (John Wiley & Sons, Inc.).
- 377 29. Shimojima A, Liu Z, Ohsuna T, Terasaki O, Kuroda K (2005) J Am Chem Soc 127(40):14108-14116.
- 378 30. Shimojima A, Goto R, Atsumi N, Kuroda K (2008) Chem Eur J 14(28):8500-8506.
- 379 Kuroda K, Shimojima A, Kawahara K, Wakabayashi R, Tamura Y, Asakura Y, Kitahara M (2014) Chem 31. 380 Mater 26:211-220.
- Shimojima A, Kuge H, Kuroda K (2011) J Sol-Gel Sci Technol 57(3):263-268. 32. 381
- Temtsin G, Asefa T, Bittner S, Ozin GA (2001) J Mater Chem 11(12):3202-3206. 382 33.
- Yang Q, Kapoor MP, Inagaki S (2002) J Am Chem Soc 124(33):9694-9695. 383 34.
- 384 35. Song LD, Rosen MJ (1996) Langmuir 12(5):1149-1153.
- 36. Katagiri K, Hashizume M, Ariga K, Terashima T, Kikuchi J (2007) Chem Eur J 13(18):5272-5281. 385
- 37. Menger FM, Keiper JS (2000) Angew Chem Int Ed 39(11):1906-1920. 386
- Chemtob A, Ni L, Croutxe-Barghorn C, Demarest A, Brendle J, Vidal L, Rigolet S (2011) Langmuir 387 38. 388 27(20):12621-12629.
- 389 39. Mayo SL, Olafson BD, Goddard WA (1990) J Physl Chem 94(26):8897-8909.
- 390 40. Oviatt H, Shea Kenneth, James S (1993) Chem Mater 5(7):943-950.
- 41. Baney RH, Itoh M, Sakakibara A, Suzuki T (1995) Chem Rev 95(5):1409-1430. 391
- Ben F, Boury B, Corriu RJP, Le Strat V (2000) Chem Mater 12(11):3249-3252. 392 42.
- 393 43. Arkles B, Pan Y, Larson GL, Singh M (2014) Chem Eur J 20(30):9442-9450.
- 394 44. Ni L, Chemtob A, Croutxe-Barghorn C, Brendle J, Vidal L, Rigolet S (2012) J Phys Chem C 395 116(45):24320-24330.
- 396 Ni L, Chemtob A, Croutxe-Barghorn C, Brendle J, Vidal L, Rigolet S (2012) J Mater Chem 22:643-652. 45.
- 397 46. Fujii K, Fujita T, Iyi N, Kodama H, Kitamura K, Yamagishi A (2003) J Mater Sci Lett 22:1459-1461.
- 398 47. Bourlinos AB, Chowdhury SR, Jiang DD, An YU, Zhang Q, Archer LA, Giannelis EP (2005) Small 1:80-399 82.
- 400 48. Fujii K, Kodama H, Iyi N, Fujita T, Kitamura K, Sato H, Yamagishi A, Hayashi S (2013) New J Chem 401 37:1142-1149.
- 402 49. Okamoto K, Goto Y, Inagaki S (2005) J Mater Chem 15(38):4136-4140.
- 403 50. Stevens MJ (1999) Langmuir 15(8):2773-2778.
- 404 51. Bonhomme F, Kanatzidis MG (1998) Chem Mater 10(4):1153-1159.
- 405 Wang R, Baran G, Wunder SL (2000) Langmuir 16(15):6298-6305. 52.
- 406 407

408 **Graphical abstract**







Ordered Bridged Silsesquioxane Film Lamellar mesostructure