

Dielectric response in the vicinity of an ion: A nonlocal and nonlinear model of the dielectric properties of water

H Berthoumieux, F Paillusson

▶ To cite this version:

H Berthoumieux, F Paillusson. Dielectric response in the vicinity of an ion: A nonlocal and nonlinear model of the dielectric properties of water. Journal of Chemical Physics, 2019, 150 (9), 10.1063/1.5080183. hal-02415086

HAL Id: hal-02415086

https://hal.science/hal-02415086

Submitted on 12 Dec 2023

HAL is a multi-disciplinary open access archive for the deposit and dissemination of scientific research documents, whether they are published or not. The documents may come from teaching and research institutions in France or abroad, or from public or private research centers.

L'archive ouverte pluridisciplinaire **HAL**, est destinée au dépôt et à la diffusion de documents scientifiques de niveau recherche, publiés ou non, émanant des établissements d'enseignement et de recherche français ou étrangers, des laboratoires publics ou privés.

Dielectric response in the vicinity of an ion: A nonlocal and nonlinear model of the dielectric properties of water

Cite as: J. Chem. Phys. **150**, 094507 (2019); https://doi.org/10.1063/1.5080183 Submitted: 06 November 2018 . Accepted: 12 February 2019 . Published Online: 05 March 2019

H. Berthoumieux 🗓, and F. Paillusson 🗓







ARTICLES YOU MAY BE INTERESTED IN

Heterogeneity of water structure and dynamics at the protein-water interface
The Journal of Chemical Physics 150, 094701 (2019); https://doi.org/10.1063/1.5081739

Unravelling the contribution of local structures to the anomalies of water: The synergistic action of several factors

The Journal of Chemical Physics 150, 094506 (2019); https://doi.org/10.1063/1.5087471

Statistics of small length scale density fluctuations in supercooled viscous liquids
The Journal of Chemical Physics 150, 094505 (2019); https://doi.org/10.1063/1.5080277



Dielectric response in the vicinity of an ion: A nonlocal and nonlinear model of the dielectric properties of water

Cite as: J. Chem. Phys. 150, 094507 (2019); doi: 10.1063/1.5080183 Submitted: 6 November 2018 • Accepted: 12 February 2019 • Published Online: 5 March 2019







H. Berthoumieux^{1,2} and F. Paillusson³





AFFILIATIONS

- ¹CNRS, UMR 7600, LPTMC, F-75005 Paris, France
- ²Sorbonne Universités, UPMC Univ Paris 06, UMR 7600, LPTMC, F-75005 Paris, France
- School of Mathematics and Physics, University of Lincoln, Lincoln LN6 7TS, United Kingdom

ABSTRACT

The goal of this work is to propose a simple continuous model that captures the dielectric properties of water at the nanometric scale. We write an electrostatic energy as a functional of the polarisation field containing a term in P⁴ and non-local Gaussian terms. Such a hamiltonian can reproduce two key properties of water: the saturation of the polarisation response of water in the presence of a strong electrostatic field and the nanometric dipolar correlations of the solvent molecules modifying the long range van der waals interaction. This model explores thus two fundamental aspects that have to be included in implicit models of electrolytes for a relevant description of electrostatic interactions at nanometric scales.

Published under license by AIP Publishing. https://doi.org/10.1063/1.5080183

I. INTRODUCTION

The dielectric properties of a medium represent a crucial model ingredient of any theory of condensed matter phase in that they underlay many phenomena characteristic of the said medium: from the solvation energy^{1,2} and the role of ions in liquid phases³ to the dispersion forces between mesoscopic media of different kinds.4 Changing the dielectric model can have dramatic effects on the qualitative behavior of a system indeed.5-9

For most liquid phases, one can assume that the dielectric response is local—i.e., the medium dielectric polarisation field at any given point only depends on the electric field at that same point-and linear-i.e., the medium dielectric polarisation field and the electric field can be related by a simple electric-field-independent linear kernel. This is a very good approximation for systems much larger than the solvent dipolar correlation lengths and for weak electric fields but which becomes a priori insufficient for other scenarios. For example, lab-on-chip experiments involving micro- and nano-fluidic channels are on the rise, 10,11 many of the biological organelles

are of nanometric size, 12 the dielectric response of the solvent in an ion's hydration shell cannot be modeled with linear models that overestimate it,8.13 and numbers of recent experimental and numerical measurements have confirmed that the dielectric properties of the fluid close to interfaces drastically differ from bulk properties. 14,15

To make things worse, water, the most ubiquitous liquid on Earth, has been shown to display features characteristic of non-local dielectric models with bulk dipolar correlations that extend over few nanometers and oscillate. This is because water is an associated liquid structured by a network of intermolecular hydrogen bonds. The few k_BT strength of the H-bond leads to correlations between the water dipole orientations on a few hydration

It appears all the more relevant that water does rarely come in "pure" form. The properties of water molecules around ions remain a topic of active research as they play a role both at the molecular and at the nanometric level. For example, the electrostatic interaction between an ion and the water molecules of its first solvation layer is the dominant contribution to the NMR relaxation measurements of quadrupolar ions in liquid phase. 16

It thus appears that in addition to the existing good understanding of the local and linear dielectric responses of liquids, it becomes increasingly important to elucidate their nonlocal and nonlinear features too.

In practice, nonlocality and nonlinearity can be captured through the two-point susceptibility tensor $\underline{\chi}(\mathbf{r},\mathbf{r}')$ of the macroscopic electric polarisation $P(\mathbf{r})$ to a change in the electric displacement $D(\mathbf{r}')$, $^{1.6}$

$$\frac{\delta \mathbf{P}(r)}{\delta \mathbf{D}(r')} \equiv \underline{\chi}(\mathbf{r}, \mathbf{r}'). \tag{1}$$

In Eq. (1), nonlocality is expressed through components of $\underline{X}(r,r')$ that differ from a Dirac-delta function, while nonlinearity would manifest itself in a functional dependence of these components on the source field $\mathbf{D}(r)$.

Extensive Molecular Dynamics (MD) simulations with explicit water models such as SPC/E (extended simple point charge model) or TIPnP¹⁷ offer an encouraging possibility of probing nonlocal saturated dielectric properties down to the microscopic level but do not furnish analytical expressions of the observables. A radically different approach to consider nonlocal properties of fluid that has also bore fruits to model hydrophobicity is that of Density Functional Theories (DFT) for water.^{18,19} They focus on the description of the density fluctuations at nanometric lengthscale and give a good framework for the study of density fluctuation driven phenomena such as the interaction between hydrophobic objects.²⁰ However they do not take into account the molecular and the multipolar nature of the solvent. Mid-way approaches between MD simulations and DFT can be found in molecular DFT theories or liquid state theory integral equation approaches²¹ combined with molecular fields such as 3D-RISM.^{22,23} Such multiscale approaches mixing continuum models with insights from classical force fields or MD simulations include the nonlocal dielectric properties of water and have been very useful to estimate solvation energies of various kinds of solutes and are still making progress to tackle the proper solvation of activation sites in proteins through combination with electronic DFT methods.24 These latter mixed approaches have the drawback that, in practice, they tend to put quantities such as the dielectric susceptibility of the solvent-e.g., water-as an input to the theory and not an output of it25 and are furthermore not usually analytically tractable. For these reasons, another popular approach is that of implicit solvent continuum models relying on a quadratic Landau-Ginsburg expansion of the free energy with respect to polarisation and density which are able to reproduce qualitative features of the dielectric properties and the structure factor of water. 13,26-28 Nevertheless, these models being linear do not include the saturation of the dielectric response in the presence of strong

These nonlinear effects are of prime importance to describe the response of water in the vicinity of charges. Ultimately, the dielectric properties of electrolytes at the nanometric scale are the results of water-water, water-ion, and

ion-ion interactions, and an implicit model treating solvent and ions on the same footing while accounting for nonlocal and nonlinear effects is still missing. Some progress has been made in recent years along these lines.^{29,30}

Continuous field-theoretic models derived from a microscopic description of water as a gas of Langevin dipoles give access to the aforementioned saturation effects in water. These models describe the existence of a hydration shell associated with a low permittivity surrounding an ion which is coherent with the low interfacial permittivity recently measured and can induce the permittivity decrement observed in electrolytes. However the model is purely local and does not include the lengthscale associated with water-water correlations. The goal of this work is therefore to combine the strengths of the nonlocal linear Landau-Ginsburg functionals with that of the nonlinear field-theoretic models by proposing a model for water comprising both nonlocal and nonlinear effects and by probing the dielectric properties of such a medium in the surrounding of an ion.

In this paper, we focus on the dielectric properties of water and propose a nonlocal nonlinear functional of the polarization field ${\bf P}$ defined as the density of water dipoles.

This paper is organized as follows: In the first part, we present a nonlocal nonlinear functional of the polarization **P** and show that this model captures dielectric properties of bulk water. In the second part, we consider the response of this medium to an ion and study the combined effects of nonlocality and nonlinearity. In the third part, we evaluate the full nonlinear nonlocal position-dependent 1-point dielectric response of the polarisation in the hydration shell. The last part is devoted to the conclusion.

A. Description of the model and theory

We consider a continuous dielectric medium characterised by a statistical polarisation vector field $\mathcal{P}(r)$ and the corresponding electrostatic energy written as a functional of the polarization vector $\mathcal{P}(r)$,

$$\mathcal{H}[\mathcal{P}] = \frac{1}{2\epsilon_0} \int d^3r \left[\gamma (\mathcal{P}(\mathbf{r})^2 + P_0^2)^2 + \kappa_l (\nabla \cdot \mathcal{P}(\mathbf{r}))^2 + \alpha (\nabla (\nabla \cdot \mathcal{P}(\mathbf{r})))^2 \right] + \frac{1}{2\epsilon_0} \int d^3r d^3r' \frac{\nabla_{\mathbf{r}} \cdot \mathcal{P}(\mathbf{r}) \nabla_{\mathbf{r'}} \cdot \mathcal{P}(\mathbf{r'})}{4\pi |\mathbf{r} - \mathbf{r'}|}.$$
 (2)

With the system being rotational invariant, the appropriate order parameter is $\mathcal{P}(\mathbf{r})\cdot\mathcal{P}(\mathbf{r})$. The term $\int d^3r\gamma(\mathcal{P}(\mathbf{r})^2+P_0^2)^2$ contains a term scaling in $(\mathcal{P}(\mathbf{r})\cdot\mathcal{P}(\mathbf{r}))^2$ corresponding to the first nonlinear contribution to consider. The reference polarisation P_0 introduces a threshold value for this nonlinear behavior that occurs for P larger than P_0 . The derivative terms of the functional introduce scale dependent dielectric properties. The last term corresponds to the long-range Coulomb interaction.

We then introduce the partition function of the model via

$$\mathcal{Z}[\mathbf{D}_0] \equiv \int \mathcal{D}[\boldsymbol{\mathcal{P}}] e^{-\beta \mathcal{H}[\boldsymbol{\mathcal{P}}] + \frac{\beta}{\epsilon_0} \int d^3 r \, \boldsymbol{\mathcal{P}}(\mathbf{r}) \cdot \mathbf{D_0}(\mathbf{r})}, \tag{3}$$

where $\mathbf{D}_0(\mathbf{r}) = \epsilon_0 \mathbf{E}_0$ and \mathbf{E}_0 is the external electrostatic field. We note that $\mathbf{D}_0(\mathbf{r})$ also enables $\mathcal{Z}[\mathbf{D}_0]$ to act as a generating functional of the moments of \mathcal{P} . In particular, the macroscopic polarisation field reads

$$\mathbf{P}(\mathbf{r}) \equiv \langle \mathcal{P}(\mathbf{r}) \rangle = \frac{\epsilon_0}{\beta} \frac{1}{\mathcal{Z}[\mathbf{D}_0]} \frac{\delta \mathcal{Z}[\mathbf{D}_0]}{\delta \mathbf{D}_0(\mathbf{r})}, \tag{4}$$

and the two-point moment tensor reads

$$\langle \mathcal{P}(\mathbf{r}) \otimes \mathcal{P}(\mathbf{r}') \rangle = \frac{\epsilon_0^2}{\beta^2} \frac{1}{\mathcal{Z}[\mathbf{D}_0]} \frac{\delta^2 \mathcal{Z}[\mathbf{D}_0]}{\delta \mathbf{D}_0(\mathbf{r}) \delta \mathbf{D}_0(\mathbf{r}')}.$$
 (5)

From Eq. (1), it then becomes

$$\underline{\chi}(\mathbf{r}, \mathbf{r}') = \frac{\beta}{\epsilon_0} (\langle \mathcal{P}(\mathbf{r}) \otimes \mathcal{P}(\mathbf{r}') \rangle - \mathbf{P}(\mathbf{r}) \otimes \mathbf{P}(\mathbf{r}')). \tag{6}$$

The mean field polarisation $P_{\text{MF}}(r)$ of this medium is, by definition, the most probable field configuration, i.e., the field minimising the energy,

$$\frac{\delta \mathcal{H}[\mathcal{P}]}{\delta \mathcal{P}(\mathbf{r})}\Big|_{\mathcal{P}(\mathbf{r}) = \mathbf{P}_{\mathrm{MF}}(\mathbf{r})} = \frac{1}{\epsilon_0} \mathbf{D}_0(\mathbf{r}) \tag{7}$$

and is the solution of the equation

$$2\gamma \mathbf{P}_{\mathrm{MF}}(\mathbf{r}) \left(\mathbf{P}_{\mathrm{MF}}(\mathbf{r})^{2} + \mathbf{P}_{m}^{2} \right) - \kappa_{\mathrm{I}} \nabla (\nabla \cdot \mathbf{P}_{\mathrm{MF}}(\mathbf{r}))$$
$$+ \alpha \nabla (\nabla \cdot (\nabla (\nabla \cdot \mathbf{P}_{\mathrm{MF}}(\mathbf{r})))) = \mathbf{D}_{0}(\mathbf{r}),$$
(8)

with

$$P_m = \pm P_0 \sqrt{1 + 1/(2\gamma P_0^2)}.$$
 (9)

In bulk, the right hand side of Eq. (8) is identically zero and the mean polarisation vanishes, $\mathbf{P}_{\mathrm{MF}} = \mathbf{0}$. The polarisation P_m is a threshold value distinguishing two behaviors of the medium. For polarisation response or fluctuations smaller or larger than P_m , the medium behaves as a linear medium or a nonlinear medium.

B. Susceptibility and bulk polarisation correlations of water to the Gaussian expansion

In order to capture the susceptibility tensor $\underline{\chi}$, the partition function in Eq. (3) can be estimated by expanding $\mathcal{H}[\mathcal{P}]$ about the bulk mean field solution $\mathbf{P}_{\mathrm{MF}}(r) = 0$,

$$\mathcal{Z}[\mathbf{D}_0] \approx e^{-\beta \mathcal{H}[\mathbf{P}_{\mathrm{MF}}(\mathbf{r})=0]}$$

$$\times \int \mathcal{D}[\delta \mathbf{P}] e^{-\frac{\beta}{2} \int d^3 r \int d^3 r' \delta \mathbf{P}(\mathbf{r}) \underline{\mathbf{M}}_{\mathbf{r},\mathbf{r}'}^{-1} \delta \mathbf{P}(\mathbf{r}') + \frac{\beta}{\epsilon_0} \int d^3 r \mathbf{D}_0(\mathbf{r}) \cdot \mathbf{P}(\mathbf{r})}$$

$$\approx \sqrt{\frac{2\pi}{\beta \det(\mathbf{M}^{-1})}} e^{-\beta \mathcal{H}[\mathbf{P}_{\mathrm{MF}}(\mathbf{r}) = 0]} e^{\frac{\beta}{2\epsilon_0^2} \int d^3 r \int d^3 r' \mathbf{D}_0(\mathbf{r}) \underline{\mathbf{M}}_{\mathbf{r},\mathbf{r}'} \mathbf{D}_0(\mathbf{r}')}$$
(10)

with $\mathcal{P}(r) = \mathbf{P}_{\mathrm{MF}} + \delta \mathbf{P}(r)$ and $\underline{\mathbf{M}}_{r,r'}^{-1}$ being the second functional derivative of $\mathcal{H}[\mathcal{P}]$ with respect to \mathcal{P} and evaluated at the bulk mean field value $\underline{\mathbf{M}}_{r,r'}^{-1} \equiv \frac{\delta \mathcal{H}}{\delta \mathcal{P}(r)\delta \mathcal{P}(r')} \Big|_{\mathbf{P}_{\mathrm{MF}}=0}$. Using Eq. (2), one finds

$$\underline{\mathbf{M}}_{\mathbf{r},\mathbf{r}'}^{-1} = \frac{1}{\epsilon_0} \left(2\gamma P_m^2 \mathbf{Id} + \kappa_l(\nabla_{\mathbf{r}} \cdot) \otimes (\nabla_{\mathbf{r}} \cdot) + \alpha(\nabla_{\mathbf{r}} \nabla_{\mathbf{r}} \cdot) \otimes (\nabla_{\mathbf{r}} \nabla_{\mathbf{r}} \cdot) \right) \delta(\mathbf{r} - \mathbf{r}').$$
(11)

Applying Eqs. (4) and (6) to Eq. (10), it follows that at the Gaussian level we have

$$\mathbf{P}(\mathbf{r}) \stackrel{\text{Gauss.}}{=} \frac{1}{\epsilon_0} \int d^3 \mathbf{r}' \, \underline{\mathbf{M}}_{\mathbf{r},\mathbf{r}'} \mathbf{D}_0(\mathbf{r}'), \tag{12}$$

$$\underline{\chi}(\mathbf{r},\mathbf{r}') \stackrel{\text{Gauss.}}{=} \frac{1}{\epsilon_0} \underline{\mathbf{M}}_{\mathbf{r},\mathbf{r}'}. \tag{13}$$

From Eq. (12), we retrieve that the response of the mean polarisation to an external field at the Gaussian level of approximation is linear, albeit potentially nonlocal.

To resolve for $\underline{\chi}$, we make use of the fact that the tensor components of $\underline{\mathbf{M}}^{-1}$ take a simple form in Fourier space decomposable in terms of longitudinal and transverse parts,

$$M_{ij}^{-1}(q) = M_{\perp}^{-1}(q) \left(\delta_{ij} - \frac{q_i q_j}{q^2} \right) + M_{\parallel}^{-1}(q) \frac{q_i q_j}{q^2}$$

with

$$M_{\perp}^{-1}(q) = 2\gamma P_m^2 / \epsilon_0 \tag{14}$$

and

$$M_{\parallel}^{-1}(q) = (2\gamma P_m^2 + \kappa_1 q^2 + \alpha q^4)/\epsilon_0, \tag{15}$$

where \mathbf{q} is the wave vector and q is its magnitude.

Using Eqs. (5), (10), (13), and (14), the bulk polarization correlations calculated to the Gaussian order can be expressed as

$$\langle P_{\alpha}(0)P_{\beta}(r)\rangle = \epsilon_0 k_B T \int d^3q e^{i\mathbf{q}\cdot\mathbf{r}} \underline{\chi(\mathbf{q})}_{\alpha\beta}.$$
 (16)

The longitudinal susceptibility associated with this model at the Gaussian level,

$$\chi_{\parallel \text{lin}}(q) = \frac{1}{2\gamma P_{--}^2 + \kappa_1 q^2 + \alpha q^4},\tag{17}$$

has been shown to qualitatively reproduce the susceptibility of water obtained both experimentally and using explicit models of the liquid such as SPC/E.²⁵ In particular, it can fit the macroscopic value of the susceptibility and the position and value of its main maximum. The expression of the polarization correlation obtained from Eq. (16) contains an oscillating exponentially short range term that adds to and dominates the long range Coulombic term in $1/r^3$ on nanometric distances.²⁸ Note that in this work, the transverse susceptibility $\chi_{\perp}(q) = 1/2\gamma P_0^2$ is supposed to be local; however, the nonlocal transverse effects can be considered in the present framework.²⁸

C. Quantifying nonlinearities in bulk

We now want to characterise the nonlinear effects, if any, owing to the Hamiltonian in Eq. (2). Following Ref. 5, we note that in the linear and homogeneous case $\mathbf{P}(\mathbf{r}) = \int d^3r' \, \underline{\chi}_{\text{lin}} (\mathbf{r} - \mathbf{r}') \mathbf{D}_0(\mathbf{r}')$. Thus, if the external field \mathbf{D}_0 is of the form $\mathbf{D}_0(\mathbf{r}) = D_0 \cos(qx)\mathbf{u}_x$, with x being a Cartesian coordinate and \mathbf{u}_x being the associated unit vector, we have a polarisation of the form $\mathbf{P} = \mathbf{P}(x)\mathbf{u}_x$ satisfying

$$P(x) = \int dx' \,\chi_{\parallel \, \text{lin}}(x - x') D_0 \cos(qx')$$
$$= \chi_{\parallel \, \text{lin}}(q) D_0 \cos(qx), \tag{18}$$

the transverse part of the response vanishing in this case. From Eq. (18), we see that, provided the system is probed with an external field of the proper form, one can write $\chi_{\parallel \text{lin}}(q) = \frac{\partial P(0)}{\partial D_0}$. We generalise this result by defining the Fourier transform of an effective longitudinal susceptibility $\chi_{\parallel \text{eff}}$ associated with a general polarisation $P[D_0 \cos(qx)]$,

$$\chi_{\parallel eff}(q, D_0) \equiv \left. \frac{\partial P(q, D_0, x)}{\partial D_0} \right|_{x=0}. \tag{19}$$

At the mean field level, in the presence of the external perturbation, the amplitude P(x) is the solution of the equation

$$P(x)^{3} + P_{m}^{2}(P(x) - \chi_{b}D(x)) - \frac{\kappa_{1}}{2\gamma}P^{(2)}(x) + \frac{\alpha}{2\gamma}P^{(4)}(x) = 0, \qquad (20)$$

obtained from Eq. (8) and where $P^{(i)}(x)$ stands for the ith derivative of P(x) and with $\chi_b \equiv \chi_{\parallel \, \rm lin}(0)$ as the linear macroscopic longitudinal susceptibility of the medium given in Eq. (17). P(x) can be expressed as an expansion in D_0 to the third order such that (cf. Appendix C) $P(x) = D_0 \chi_{\parallel \, \rm lin}(q) \cos(qx) - \frac{D_0^3}{4P_{m\chi_b}^2} \left(3\chi_{\parallel \, \rm lin}(q)^4 \cos(qx) + \chi_{\parallel \, \rm lin}(q)^3\chi_{\parallel \, \rm lin}(3q)\cos(3qx)\right)$. The negative sign before the term in D_0^3 reproduces the saturation effect expected from a Hamiltonian in P^4 . Note that the term

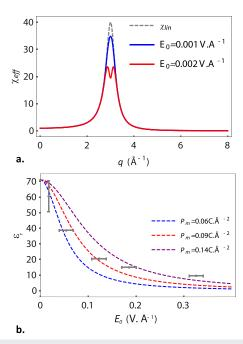


FIG. 1. (a) Susceptibility and effective response of a nonlinear dielectric medium. The dashed plot represents the susceptibility of the medium [Eq. (17)]. The blue and red curves represent the effective response given in Eq. (19) of a medium submitted to a small excitation, E_0 , for $P_m = 0.09$ C Å $^{-2}$. The curves are obtained for $2\gamma P_m^2 = 1.01$, $\kappa_I = -0.22$ Å 2 , $\alpha = 0.012$ Å 4 . (b) Dielectric permittivity under constant field, $\epsilon_I (E_0)$ [Eq. (21)], for different values of P_m compared to results obtained with molecular dynamics using the SPC/E model for water (gray points and error bars). The molecular dynamics results are reproduced from Fig. 11 of Ref. 36. The curves are obtained for $2\gamma P_m^2 = 1.01$, $\kappa_I = -0.22$ Å 2 , $\alpha = 0.012$ Å 4 .

in D_0^3 has to be much smaller than the term in D_0 to ensure the validity of the performed expansion, translating into the condition $D_0 \ll \frac{2P_m}{\chi_{\parallel lin}(q) \left(3\chi_{\parallel lin}(q)/\chi_b + \chi_{\parallel lin}(3q)/\chi_b\right)^{1/2}}.$ The corresponding effective susceptibility can be a superficient of the corresponding of the corresponding to the correspondin

effective susceptibility can readily be obtained from Eq. (19) and is plotted in Fig. 1 with a comparison with the Gaussian susceptibility given in Eq. (17). The model reproduces qualitatively the results obtained with molecular dynamics simulations by Kornyshev and co-workers with the BJH model of water.³⁵ The saturation effects occur first for the wave number associated with the maximum, and the susceptibility is flattened in Fourier space, reducing the nonlocal character of the medium, and this effect increases with the amplitude as illustrated in Fig. 1(a). Figure 1(b) shows the comparison of the simulation results obtained with the explicit model of water SPC/E³⁶ and the theoretical model presented here for the dielectric permittivity of water under constant field,

$$\epsilon_r(\mathrm{E}_0) = 1/(1-\chi_{eff}(0,\epsilon_0\mathrm{E}_0))$$

with

$$\chi_{eff}(q, D_0) \approx \chi_{\parallel}(q) - \frac{3}{2} D_0^2 \gamma \chi_{\parallel}(q)^3 (3\chi_{\parallel}(q) + \chi_{\parallel}(3q)),$$
 (21)

calculated using Eq. (19) expanded to D_0^2 with different values of P_m . One sees that the model reproduces the trend of the simulation results for $P_m \approx 0.09$ C Å⁻¹. For large excitation fields, the second order expansion of $\epsilon_r(E_0)$ plotted here fails to reproduce the simulation results.

II. POSITION-DEPENDENT DIELECTRIC RESPONSE INDUCED BY A POINT-LIKE ION

A. Polarisation around an ion for a nonlocal nonlinear medium

We now consider the response of the medium to the electrostatic field generated by an ion located in r = 0. The corresponding electric displacement field reads $\mathbf{D}_{ion}(r) = D_{ion}(r)\mathbf{u}_r$ with

$$D_{ion}(r) = \frac{e}{4\pi r^2},\tag{22}$$

with e being the charge of the ion. At the mean field level, the macroscopic polarisation field of the form $\mathbf{P}_{\mathrm{MF}}(\mathbf{r}) = P_{\mathrm{i}}(\mathbf{r})\mathbf{u}_{\mathrm{r}}$ satisfies Eq. (8) which can be written in the following dimensionless form:

$$\left(\frac{P_{i}(r)}{P_{m}}\right)^{3} + \frac{P_{i}(r)}{P_{m}} - \kappa_{l}\chi_{b}\left(\frac{P_{i}''(r)}{P_{m}} + 2\frac{P_{i}'(r)}{rP_{m}} - 2\frac{P_{i}(r)}{r^{2}P_{m}}\right) + \alpha\chi_{b}\left(\frac{P_{i}^{(4)}(r)}{P_{m}} + 4\frac{P_{i}^{(3)}}{rP_{m}} - 4\frac{P_{i}''(r)}{r^{2}P_{m}}\right) = \frac{l^{2}}{r^{2}}.$$
(23)

The distance,

$$l = \sqrt{\frac{e}{4\pi P_m} \chi_b},\tag{24}$$

characterises the range of the saturation effects for $P_i(r)$ as it is the distance beyond which the local linear response $P_{ll} = \chi_b e/4\pi l^2$ to the electrostatic field generated by the ion is smaller than P_m .

The response of a local nonlinear dielectric medium—obtained by neglecting all the spatial derivatives of P in Eq. (23)—and of a nonlocal linear dielectric medium—obtained by neglecting the term in P^3/P_m^3 in Eq. (23)—have been studied in the literature, 13.32 and some relevant results are presented in Appendixes A and B.

We compare the polarisation around an ion obtained in this framework with the molecular dynamics simulation results. We solve numerically the complete equation given in Eq. (23) with the Mathematica software. To do so, we fix the value of the polarisation and its derivative equal to one of the first hydration shells around a chloride obtained with molecular dynamics simulations 37 P_i(3.16 Å) = -0.68 C Å $^{-2}$ and P'_i(3.16 Å) = 1.8 C Å $^{-3}$, and at a distance of 1 nm, we impose local linear conditions, i.e., P_i(10) = P_{loc}(10) and P'_i(10) = P'_{loc}(10) with P_{loc}(r) = $\chi_b e/4\pi r^2$ and e = -1.6 10 $^{-19}$ C for the chloride.

The results are presented in Fig. 2. Figure 2(a) represents the results obtained with molecular dynamics simulations (red points) with a SPC/E model for water and a charged Lennard-Jones sphere for the chloride (see Ref. 37 for all the parameters), the local linear polarisation $P_{loc}(r) = \chi_b e/4\pi r^2$ (gray dashed line), and the solution of Eq. (23) for $P_m = 0.1$ C Å⁻², i.e., l = 3.5 Å. The polarisation presents an oscillating decay over 1 nm before converging to the local polarisation $P_{loc}(r)$. The model presented here reproduces both the oscillations and the range of the decay of the nonlocal contribution. This

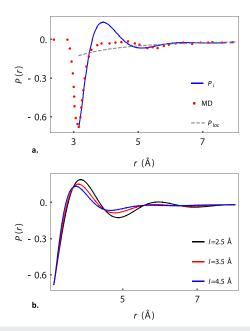


FIG. 2. Polarisation response $P_i(r)$ (C Å⁻²) to the electrostatic field generated by a monovalent anion. (a) The plain curve represents $P_i(r)$, solution of Eq. (23), as a function of r, for the set of parameters given in Fig. 1 and $P_m = 0.1$ C Å⁻², l = 0.35 nm. The local polarisation P_{loc} is represented by the gray dashed line, and the molecular dynamics results are indicated with the red points, reproduced from Fig. 11 of Ref. 37. (b) Polarisation response $P_i(r)$ (C Å⁻²), solution of Eq. (23), as a function of r, for increasing values of l.

qualitative agreement with the molecular dynamics results is encouraging.

Figure 2(b) represents the solution of Eq. (23) for the aforementioned boundary conditions and for increasing values of *l*. One sees that the range of the oscillation regime increases with the decrease in *l*.

Our nonlocal nonlinear dielectric model can thus reproduce both the reported saturation and oscillation behavior of the polarisation response of water in the neighbourhood of an ion as obtained from MD simulations. The range of the perturbation of a charged inclusion on dielectric properties of water is about 1 nm as illustrated by computation of the polarization or of the dielectric permittivity around a solute reproduced in Fig. 2(a).37 At first glance, a hydration length of 0.3 nm < l < 0.4 nm for a monovalent ion corresponding to a saturation polarisation of 0.08 C $Å^{-2}$ < P_m < 0.14 Å⁻² gives results comparable with the qualitative behavior of water reported from Refs. 14, 37, and 38. More detailed MD simulations could permit to determine the best fitting value of P_m for the response of water to an ion. However, to our knowledge, the polarisation response of water to an ion beyond the first hydration shell has not yet been computed with MD.

B. Dielectric susceptibility in the vicinity of the ion

We now look at the macroscopic one-point dielectric susceptibility of water in the vicinity of the ion. The dielectric longitudinal susceptibility is not homogeneous in a solution and depends, in particular, on the local concentration of ions. The static dielectric constant of an electrolyte is known to be a decreasing function of the salt concentration. The intuitive comprehension of this phenomenon is that each ion generates a strong field that "freezes" the dipoles around it, which cannot respond anymore to an external excitation. The intuitive comprehension of this phenomenon is that each ion generates a strong field that "freezes" the dipoles around it, which cannot respond anymore to an external excitation.

A local nonlinear dielectric medium can present a vanishing dielectric permittivity in the vicinity of an ion as shown by Orland and co-workers. 32 Following their approach, we determine here the dielectric susceptibility of a nonlocal nonlinear medium in the hydration shell of an ion pinned at r = 0.

To do so, we calculate the mean-field response of the medium \mathbf{P}_{D_0} to an additional source field \mathbf{D}_0 supplementing that of the fixed ion. Using Eq. (8), it follows

$$\frac{\mathbf{P}_{D_0}^3(\mathbf{r})}{\mathbf{P}_m^3} + \frac{\mathbf{P}_{D_0}(\mathbf{r})}{\mathbf{P}_m} + \kappa_l \nabla \left(\nabla \cdot \frac{\mathbf{P}_{D_0}(\mathbf{r})}{\mathbf{P}_m} \right) \\
+ \alpha \nabla \left(\nabla \cdot \left(\nabla \left(\nabla \cdot \frac{\mathbf{P}_{D_0}(\mathbf{r})}{\mathbf{P}_m} \right) \right) \right) = \frac{l^2}{r^2} \mathbf{u}_r + \chi_b \frac{\mathbf{D}_0}{\mathbf{P}_m}.$$
(25)

From Eq. (19), the bulk static longitudinal susceptibility can be obtained by finding the polarisation response to a directional uniform displacement field. In this part, we consider a perturbation to the existing field generated by the ion of the form $\mathbf{D}_0 = D_0 \mathbf{u}_r$. We can probe the distance-dependent effective susceptibility around the ion for a radial polarisation response $\mathbf{P}_{D_0}(\mathbf{r}) = P_{D_0}(r)\mathbf{u}_r$, via

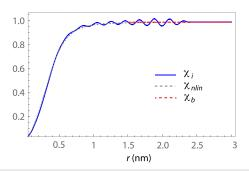


FIG. 3. Susceptibility for a nonlinear nonlocal medium around an ion. The blue solid line represents $\chi_i(r)$ (relative to the bulk value) given in Eq. (26) for a monovalent ion and $P_m=0.31$ C Å $^{-2}$, I=0.2 nm. The dotted line represents the susceptibility around an ion for a nonlinear local medium given in Eq. (A6), and the red dashed line represents the bulk susceptibility, $\chi_b \equiv \chi_{\parallel \, {\rm lin}}(q=0)$.

$$\chi_{ion}(r) = \left. \frac{\partial P_{D_0}(r)}{\partial D_0} \right|_{D_0 = 0}.$$
 (26)

Equation (26) is evaluated numerically by solving Eq. (25) for a radial excitation field and a small value of D_0 as $\lim_{D\to 0} (P(r, D_0) - P(r, 0))/D_0$, and the result is plotted in Fig. 3.

Figure 3 presents the dielectric susceptibility in the vicinity of a monovalent ion for a nonlocal nonlinear medium, the plain blue curve; for a nonlinear local medium, the gray dotted line; and for a linear nonlocal medium, the red dashed line. For $r \ll l$, $\chi_{ion}(r)$ behaves as the susceptibility of a nonlinear local medium. The ion is surrounded by a zone of vanishing susceptibility indicating that the solvent molecules located in the first hydration shell of the ion are "frozen," i.e., they interact electrostatically only with the ion and do not respond to an external field. For a nonlinear local medium, as one moves away from the ion, the molecules see an homogeneous medium associated with a given bulk dielectric susceptibility. For a nonlocal nonlinear medium, we observe an oscillating behavior of over-responses and under-responses around the bulk value due to the nonlocality of the medium. The influence of the ion extends over few nanometers for this set of parameters.

III. CONCLUSION

In this article, we have proposed a functional of the polarisation ${\bf P}$ including non-Gaussian and nonlocal terms and reproducing the dielectric properties of water at the nanometric scale. We have determined the position-dependent polarisation around a point-like ion obtained and showed the existence of a hydration shell whose range is characterised both by a saturation length l corresponding to a distance to which the field generated by the ion is equal to the saturation polarisation of the medium and a nonlocal length λ_e owing to the dipolar correlations in bulk water. We have shown that one effect of nonlocality is to extend the range of saturation effects over lengthscales corresponding to short-range molecular interactions. The behavior obtained for the polarisation field around an ion is in qualitative agreement

with molecular dynamics results, and a comparison with more detailed results would permit to refine the parameter values to describe water. Finally, we determined the macroscopic susceptibility around an ion and found layers of substantial overand under-screening around it, already observed in water mediated electrostatic interactions.⁴⁰

To conclude, this work demonstrates the potential of Landau-Ginsburg approaches extended beyond Gaussian and local models and that semimicroscopic models of water, such as the functional in P⁴ proposed here, are a good compromise between calculation feasibility and molecular details and could be used to efficiently model the dielectric properties of electrolytes.

ACKNOWLEDGMENTS

H.B. acknowledges support from the CNRS through the Défi INFINITI - AAP 2018.

APPENDIX A: RESPONSE OF A LOCAL NONLINEAR DIELECTRIC MEDIUM TO THE ELECTROSTATIC FIELD GENERATED BY AN ION

In this section, we determine the response $\mathbf{P}_{nlin}(\mathbf{r})$ = $P_{nlin}(\mathbf{r})\mathbf{u}_r$ of a local nonlinear dielectric medium to a field generated by an ion located at r=0. The amplitude of the response is the solution of the equation

$$(P_{nlin}(r))^3 + P_m^2(P_{nlin}(r) - P_1(r)) = 0$$
(A1)

obtained from Eq. (23) by neglecting the nonlocal terms. $P_1(r)$ is equal to $\chi_b D_{ion}(r)$. This equation (A1) has been previously derived and solved by Orland and co-workers in the framework of the Poisson-Dipolar model that they developed to model aqueous electrolytes.^{8,32} Following their work, we express $P_{nlin}(r)$ as the root of this third-order polynomial equation,

$$P_{nlin}(r) = P_m f\left(\frac{l^2}{r^2}\right),\tag{A2}$$

with
$$l = \sqrt{\frac{e}{4\pi P_m} \chi_b}$$
 and $f(x) = (x/2 + \sqrt{x^2/4 + 1/27})^{1/3}$

+ $\left(x/2 - \sqrt{x^2/4 + 1/27}\right)^{1/3}$. The length l defines two regions: the hydration shell $r \ll l$ in which the polarisation response is attenuated compared to the linear regimes and where the dipoles of the solvent are frozen by the electrostatic field and a region far from the ion $r \gg l$ where the dipoles respond linearly to the field. Approximate expressions of $P_{nlin}(r)$ are easily obtained in these two regions,

$$P_{nlin}(r) \approx P_m \left(\frac{l^2}{r^2}\right)^{1/3}$$
 for $r \ll l$ (A3)

$$P_{nlin}(r) \approx \chi_d D_{ion}(r)$$
 for $r \gg l$. (A4)

The response $P_{nlin}(r)$ is plotted in Fig. 4 for increasing values of l and compared to the response of a linear medium. One sees the saturation effect for $r \le l$ and the rapid convergence to a linear response for $r \ge l$. Molecular dynamics results 14,37

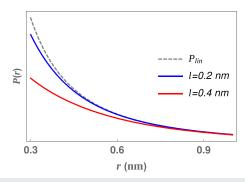


FIG. 4. Responses of linear and nonlinear dielectric media to the electrostatic field generated by a monovalent ion. The dashed plot represents the response of a linear medium, $P_{lin}(r) = \chi_b D(r)$, with $\chi_b = 71/70$; the blue and red curves correspond to the response $P_{nlin}(r)$ of nonlinear media associated with increasing hydration length I = 0.2 nm and I = 0.4 nm. The polarisation P is expressed in C $Å^{-2}$.

have shown that a local linear dielectric response is obtained around monovalent ions for a distance of about 1 nm which leads to l comprised between 2 Å and 4 Å, as illustrated in Fig. 4.

The macroscopic susceptibility around the ion is obtained by calculating the response of the polarisation in the presence of the ion to a constant field \mathbf{D}_0 . We first determine the expression of the polarisation $\mathbf{P}_{nlin,D}$ solution of the equation

$$P_{nlin}(\mathbf{r})^2 \mathbf{P}_{nlin}(\mathbf{r}) + P_m^2(\mathbf{P}_{nlin}(\mathbf{r}) - \chi_b(\mathbf{D}_{ion}(\mathbf{r}) + \mathbf{D}_0)) = 0.$$
 (A5)

One sees that $\mathbf{P}_{nlin}(r)$ is collinear to $(\mathbf{D}_{ion}(r) + \mathbf{D}_0)$ in all points rand that its amplitude $P_{nlin,D}(r)$ is equal to $P_{nlin,D}(r) = f(l^2/r^2)$ + $D_0\chi_b/P_m$) if \mathbf{D}_0 is radial. Defining the nonlinear positiondependent susceptibility in the presence of the ion as

$$\chi_{nlin}(r) = \frac{\partial P_{nlin,D}(r)}{\partial D_0}|_{D_0=0}.$$
 (A6)

This function is plotted in Fig. 3.

APPENDIX B: RESPONSE OF NONLOCAL LINEAR MEDIUM TO AN ELECTROSTATIC FIELD GENERATED

In this section, we calculate the response $P_{nloc}(r)$ of a nonlocal linear medium to the electrostatic field generated by an ion.

Far from the ion $(r \gg l)$, the polarisation tends to zero and one can linearise Eq. (23) by neglecting the nonlinear term in $(P/P_m)^3$. One obtains the following linear differential equation for a polarisation of the form $\mathbf{P}_{nloc}(\mathbf{r}) = P_{nloc}(\mathbf{r})\mathbf{u}_{\mathbf{r}}$:

$$\begin{split} \frac{P_{nloc}(r)}{P_{m}} - \kappa_{l\chi_{b}} & \left(\frac{P_{nloc}''(r)}{P_{m}} + 2 \frac{P_{nloc}'(r)}{r P_{m}} - 2 \frac{P_{nloc}(r)}{r^{2} P_{m}} \right) \\ + & \alpha_{\chi_{b}} \left(\frac{P_{nloc}^{(4)}(r)}{P_{m}} + 4 \frac{P_{nloc}^{(3)}}{r P_{m}} - 4 \frac{P_{nloc}''(r)}{r^{2} P_{m}} \right) = \frac{l^{2}}{r^{2}}. \end{split} \tag{B1}$$

The solution of this equation has already been studied in a previous study, 13 and we only give the main steps to obtain it.

Using the potential $\psi(r)$ such as $P(r) = d\psi(r)/dr$ and writing the linearised equation in Fourier space, one obtains

$$\tilde{\psi}(q) = \frac{e}{q^2 (2\gamma P_m^2 + \kappa_l q^2 + \alpha q^4)},$$

$$= \frac{e}{a^2} \chi_{\parallel \text{lin}}(q). \tag{B2}$$

The expression of the potential $\psi(r)$ in real space is then

$$\psi(r) = -\chi_b \frac{e}{4\pi r} + \frac{1}{4\pi r\alpha} \frac{\lambda_e \lambda_o}{\left(\frac{1}{\lambda_o^2} - \frac{1}{\lambda_e^2}\right)^2 + \frac{2}{\lambda_e^2 \lambda_o^2}} e^{-r/\lambda_e}$$

$$\times \left(\frac{2}{\lambda_o^2 \lambda_o^2} \cos(r/\lambda_o) + \left(\frac{1}{\lambda_o^2} - \frac{1}{\lambda_o^2}\right) \sin(r/\lambda_o)\right), \quad (B3)$$

where λ_e and λ_o are the decay and the oscillation length of the dielectric response of the medium and are equal to

$$\lambda_e = \frac{\sqrt{2}}{q_0 \sqrt{1/\sqrt{\zeta} - 1}}, \quad \lambda_o = \frac{\sqrt{2}}{q_0 \sqrt{1/\sqrt{\zeta} + 1}}, \tag{B4}$$

with $q_0^2=\kappa_{\rm l}/2\alpha$ and $\zeta=\alpha q_0^4\chi_b$. The linear nonlocal polarisation vector field ${\bf P}_{n{
m loc}}$ owing to the ion is then equal to

$$\mathbf{P}_{nloc}(r) = \overrightarrow{\nabla}\psi(r),\tag{B5}$$

which tends to $P(r) = \chi_b D_{ion}(r)$ for $r \gg \lambda_e$. λ_e is equal to 0.4 nm for the set of parameters reproducing water properties.

APPENDIX C: POWER EXPANSION OR BORN **EXPANSION OF THE MEAN-FIELD POLARISATION**

We first recall that in general for an equation of the form

$$\mathcal{L}[P](x) = f(x), \tag{C1}$$

with $\mathcal{L}[\cdot]$ as a linear operator, one can express the solution to

$$P(x) = \int \mathcal{G}(x, x') f(x') dx', \qquad (C2)$$

where $\mathcal{G}(x, x')$ is the Green function associated with $\mathcal{L}[\cdot]$ satis-

$$\mathcal{L}[\mathcal{G}](x, x') = \delta(x - x'). \tag{C3}$$

The general one-dimensional mean field equation in Eq. (20) of the main text can be recast in the form

$$2\gamma P^{3}(x) + \mathcal{L}[P](x) = D(x), \tag{C4}$$

with $\mathcal{L}[P](x) \equiv \int dy \ M_{\parallel x,y}^{-1} P(y)$ for which we know the Green function to be $\chi_{\parallel lin}(x-x')$ [cf. Eq. (12)]. Moving the nonlinear term on the right hand side gives rise to a recursive equation which leads to a natural expansion of the solution sometimes referred to as the Born expansion,41

$$\begin{split} P(x) &= \int dx_1 \, \chi_{\parallel \, \text{lin}}(x - x_1) (D(x_1) - 2\gamma P^3(x_1)) \\ &= \int dx_1 \, \chi_{\parallel \, \text{lin}}(x - x_1) \bigg[D(x_1) + \\ &- 2\gamma \bigg(\int dx_2 \, \chi_{\parallel \, \text{lin}}(x_1 - x_2) (D(x_2) + 2\gamma P^3(x_2)) \bigg)^3 \bigg] \\ &\stackrel{\mathcal{O}(D^3)}{=} \int dx_1 \, \chi_{\parallel \, \text{lin}}(x - x_1) D(x_1) - \int dx_1 \, \chi_{\parallel \, \text{lin}}(x - x_1) \\ &\times 2\gamma \bigg(\int dx_2 \, \chi_{\parallel \, \text{lin}}(x_1 - x_2) D(x_2) \bigg)^3. \end{split} \tag{C5}$$

Using the result from Eq. (18), it becomes

$$P(x) = \chi_{\parallel \text{lin}}(q) D_0 \cos(qx) - 2\gamma \int dx_1 \chi_{\parallel \text{lin}}(x - x_1) \chi_{\parallel \text{lin}}(q)^3 D_0^3 \cos^3(qx)$$

$$= D_0 \chi_{\parallel \text{lin}}(q) \cos(qx) - 2\gamma D_0^3 (3\chi_{\parallel \text{lin}}(q)^4 \cos(qx) + \chi_{\parallel \text{lin}}(q)^3 \chi_{\parallel \text{lin}}(3q)).$$
(C6)

REFERENCES

- ¹A. A. Kornyshev, The Chemical Physics of Solvation (Elsevier, Amsterdam, 1985).
- ²D. Bashford and D. A. Case, "Generalized born models of macromolecular solvation effects," Ann. Rev. Phys. Chem. **51**, 129–152 (2000).
- ³G. Le and J. Zhang, "A general Poisson-Boltzmann model with position-dependent dielectric permittivity for electric double layer analysis," Langmuir 27, 5366–5370 (2011).
- ⁴V. A. Parsegian, Van der Waals Forces (Cambridge University Press, Cambridge, 2006).
- ⁵A. A. Kornyshev and G. Sutmann, "Nonlocal dielectric saturation in liquid water," Phys. Rev. Lett. **79**, 3435 (1997).
- ⁶A. Hildebrandt, R. Blossey, S. Rjasanow, O. Kohlbacher, and H.-P. Lenhof, "Novel formulation of nonlocal electrostatics," Phys. Rev. Lett. **93**, 108104 (2004).
- ⁷R. Podgornik and V. A. Parsegian, "Van der waals interactions in a dielectric with continuously varying dielectric function," J. Chem. Phys. **121**, 7467 (2004).
- ⁸A. Levy, D. Andelman, and H. Orland, "Dielectric constant of ionic solutions: A field-theory approach," Phys. Rev. Lett. **108**, 227801 (2012).
- ⁹H. Li and B. Lu, "An ionic concentration and size dependent dielectric permittivity Poisson-Boltzmann model for biomolecular solvation studies," J. Chem. Phys. **141**, 024115 (2014).
- ¹⁰E. Samiel, M. Tabrizian, and M. Hoorfar, "A review of digital microfluidics as portable platforms for lab-on a-chip applications," Lab Chip **16**, 2376– 2396 (2016).
- ¹¹A. Siria, M.-L. Bocquet, and L. Bocquet, "New avenue for large-scale harvesting of blue energy," Nat. Rev. Chem. 1, 0091 (2017).
- ¹²S. Cogliati, J. A. Enriquez, and L. Scorrano, "Mitochondrial cristae: Where beauty meets functionality," <u>Trends Biochem. Sci.</u> 41, 261–273 (2016).
- ¹³H. Berthoumieux, "Gaussian field model for polar fluids as a function of density and polarization: Toward a model for water," J. Chem. Phys. **148**, 104504 (2018).
- ¹⁴C. Shaff and S. Gekle, "Dielectric response of the water hydration layer around spherical solutes," Phys. Rev. E. **92**, 032718 (2015).
- ¹⁵L. Fumagalli, A. Esfandiar, R. Fabregas, S. Hu, P. Ares, A. Janardanan, Q. Yang, B. Rhada, T. Tanagushi, K. Watanabe, G. Gomila, K. S. Novoselov, and A. K. Geim, "Anomalous low dielectric constant of confined water," Science 360, 1339–1342 (2018).
- ¹⁶A. Carof, S. Salanne, T. Charpentier, and B. Rotenberg, "On the microscopic fluctuations driving the NMR relaxation of quadrupolar ions in water," J. Chem. Phys. 143, 194504 (2015).

- ¹⁷P. A. Bopp, A. A. Kornyshev, and G. Sutmann, "Static nonlocal dielectric function of liquid water," Phys. Rev. Lett. **76**, 1280–1283 (1996).
- ¹⁸K. Lum, D. Chandler, and J. D. Weeks, "Hydrophobicity at small and large length scales," J. Chem. Phys. **106**, 2047–2053 (1999).
- ¹⁹A. P. Willard and D. Chandler, "Instantaneous liquid interfaces," J. Phys. Chem. B 114, 1954–1958 (2010).
- ²⁰D. Chandler, "Interfaces and the driving force of hydrophobic assembly," Nature 437, 640–647 (2005).
- ²¹ L. Belloni, D. Borgis, and M. Levesque, "Screened coulombic orientational correlations in dilute aqueous electrolytes," J. Chem. Phys. Lett. **8**, 1985–1989 (2018)
- ²²F. Hirata and P. J. Rossky, "An extended rism equation for molecular polar fluids," Chem. Phys. Letts **83**, 329–334 (1981).
- ²³ L. M. da Costa, S. Hayaki, SR. Stoyanov, S. Gusarov, X. Tan, M. R. Gray, J. M. Stryker, R. Strykler, J. W. Carneiro, H. Sato, P. R. Seidi, and A. Kovalenko, "3D-RISM-KH molecular theory of solvation and density functional theory investigation of the role of water in the aggregation of model asphaltenes," Phys. Chem. Chem. Phys. 14, 3922–3934 (2012).
- ²⁴D. Roy, N. Blinov, and A. Kovalenko, "Predicting accurate solvation free energy in n-octanol using 3D-RISM-KH molecular theory of solvation: Making right choices," J. Phys. Chem. **121**, 9268–9273 (2017).
- ²⁵G. Jeanmairet, M. Levesque, R. Vuillemier, and D. Borgis, "Molecular density functional theory of water," J. Phys. Chem. Lett. 4, 619–624 (2013).
- ²⁶A. A. Kornyshev, S. Leikin, and G. Sutmann, "Overscreening' in a polar liquid as a result of coupling between polarization and density fluctuations," Electrochim. Acta 42, 849–865 (1997).
- ²⁷A. C. Maggs and R. Everaers, "Simulating nanoscale dielectric response," Phys. Rev. Lett. **96**, 230603 (2006).
- $^{28}\mbox{H.}$ Berthoumieux and A. C. Maggs, "Fluctuation-induced forces governed by the dielectric properties of water- a contribution to the hydrphobic interaction," J. Chem. Phys. 143, 104501 (2015).
- ²⁹F. Paillusson and R. Blossey, "Slits, plates, and Poisson-Boltzmann theory in a local formulation of nonlocal electrostatics," Phys. Rev. E **82**, 052501 (2010).
- ³⁰S. Buyugdagli and R. Blossey, "Nonlocal and nonlinear electrostatics of a dipolar coulomb fluid," J. Phys.: Condens. Matter **26**, 285101 (2014).
- ³¹A. Abrashkin, A. Andelman, and H. Orland, "Dipolar Poisson-Boltzmann equation: Ions and dipoles close to charge interfaces," Phys. Rev. Lett. **99**, 077801 (2007).
- ³²A. Levy, D. Andelman, and H. Orland, "Dipolar Poisson-Boltzmann approach to ionic solutions: A mean field and loop expansion analysis," J. Chem. Phys. 139, 164909 (2013).
- ³³R. A. Adar, T. Markovich, A. Levy, H. Orland, and D. Andelman, "Dielectric constant of ionic solutions: Combined effects of correlations and excluded volume," J. Chem. Phys. **149**, 054504 (2018).
- ³⁴J. B. Hasted, D. M. Ritson, and C. H. Collie, "Dielectric properties of aqueous ionic solutions. part i and ii," J. Chem. Phys. **16**, 1–21 (1948).
- ³⁵P. Bopp, G. Jancsó, and K. Heizinger, "An improved potential for non-rigid water molecules in the liquid phase," Chem. Phys. Lett. **98**, 129–133 (1983).
- ³⁶I.-C. Yeh and M. L. Berkowitz, "Dielectric constant of water at high electric fields: Molecular dynamics study," J. Chem. Phys. **110**, 7935–7942 (1999).
- ³⁷G. Jeanmairet, N. Levy, M. Levesque, and D. Borgis, "Molecular density functional theory of water including density-polarization coupling," J. Phys.: Condens. Matter **16**, 244005 (2016).
- ³⁸G. Jeanmairet, B. Rotenberg, M. Levesque, D. Borgis, and M. Salanne, "A molecular density functional theory approach to electron transfer reaction," Chem. Sci. **10**, 2130–2143 (2019).
- ³⁹ N. Gavish and K. Promislow, "Dependence of the dielectric constant of the electrolyte solutions on ionic concentration: A microfield approach," Phys. Rev. E 94, 012611 (2016).
- ⁴⁰J. Rottler and B. Krayenhoff, "Numerical studies of nonlocal electrostatic effects on the sub-nanoscale," J. Phys.: Condens. Matter **21**, 255901 (2009)
- ⁴¹A. Das, Field Theory: A Path Integral Approach, 2nd ed. (World Scientific Publishing Co. Inc., London, 2006).