

# Functional traits modulate plant community responses to alien plant invasion

Guillaume Fried, Marta Carboni, Lucie Mahaut, Cyrille Violle

## ▶ To cite this version:

Guillaume Fried, Marta Carboni, Lucie Mahaut, Cyrille Violle. Functional traits modulate plant community responses to alien plant invasion. Perspectives in Plant Ecology, Evolution and Systematics, 2019, 37, pp.53-63. 10.1016/j.ppees.2019.02.003 . hal-02411669

## HAL Id: hal-02411669 https://hal.science/hal-02411669

Submitted on 22 Oct 2021

**HAL** is a multi-disciplinary open access archive for the deposit and dissemination of scientific research documents, whether they are published or not. The documents may come from teaching and research institutions in France or abroad, or from public or private research centers. L'archive ouverte pluridisciplinaire **HAL**, est destinée au dépôt et à la diffusion de documents scientifiques de niveau recherche, publiés ou non, émanant des établissements d'enseignement et de recherche français ou étrangers, des laboratoires publics ou privés.



Distributed under a Creative Commons Attribution - NonCommercial 4.0 International License

Version of Record: https://www.sciencedirect.com/science/article/pii/S1433831918301628 Manuscript\_5b17fa8560d88936f00eacfea98c8f74

# 1 Functional traits modulate plant community responses to alien plant

- 2 invasion
- 3

### 4 Guillaume Fried<sup>1\*</sup>, Marta Carboni<sup>2,3</sup>, Lucie Mahaut<sup>4</sup>, Cyrille Violle<sup>3</sup>

- 5
- 6 \*corresponding author, guillaume.fried@anses.fr
- 7
- <sup>1</sup> Anses, Laboratoire de la Santé des Végétaux, Unité Entomologie et Plantes Invasives, 34988
- 9 Montferrier-sur-Lez, France.
- <sup>2</sup> Department of Biological Sciences, University of Toronto-Scarborough, 265 Military Trail
- 11 Toronto, ON, M1C 1A4, Canada
- <sup>3</sup> Department of Sciences, Università Roma TRE, V.le Marconi 446, 00146 Roma, Italy
- <sup>4</sup>Centre d'Ecologie Fonctionnelle et Evolutive, UMR 7372 CNRS Université de Montpellier

14 – Université Paul Valéry – EPHE, 34293 Montpellier, France.

- 15
- 16 Declarations of interest: none

17

#### 18 Abstract (399 words)

19 It is well known that alien plant invasion modifies the composition and diversity of resident plant communities, yet our ability to predict patterns of vegetation responses to invasion is 20 21 hampered by a poor understanding of which functional traits make some resident plants more or less vulnerable to invader impacts. For example, resident species may be more likely to 22 persist and coexist with the invader if they display different strategies of resource use (i.e. high 23 niche differences) or if they share similar highly competitive traits (i.e. competitive hierarchy). 24 25 Here, we used a trait-based approach to 1) specifically test whether species changes in abundance following plant invasion is random or depends on specific functional trait values, 2) 26 27 identify which functional strategies allow resident species to coexist with the invader and 3) assess to what extent communities where the invader has been removed return to a reference 28 state. To do so, we applied a semi-experimental approach with the annual vine Humulus 29 japonicus, an invasive species in riparian habitats of Southern France. We monitored plant 30 communities seven times over two years in non-invaded reference plots, invaded plots and 31 32 removal plots in which the invader had been removed at the seedling stage. We quantified species richness and functional richness as well as mean community trait values of seven traits. 33 The comparison of invaded and removal plots highlighted a strong impact of Humulus 34 japonicus on both species and functional richness of riparian communities. Resident species 35 that had a distinct flowering onset from the invader faced less pronounced declines. 36 Specifically, species that flowered before the invader reached high cover, and species that had 37 a short flowering duration had lower risk of declining. In addition, species coexisting with the 38 invader when it reached its maximum cover displayed high stature and high seed mass. These 39 results suggest that both *niche differentiation* (in terms of flowering strategy) and *competitive* 40 hierarchies (in terms of height and regeneration strategy) play a role in explaining plant 41 community responses to plant invasion. Finally, while species richness recovered rapidly in 42

removal plots, functional richness remained lower than in non-invaded plots, pointing to a stateshift that would otherwise go undetected. Overall, our study highlights that the analysis of the functional traits of both invaders and resident species, combined with regular monitoring over time of non-invaded reference plots, invaded and removal plots can greatly improve our understanding of the impact of plant invasion on resident communities.

48

49 Keywords: flowering phenology; functional traits; impact; invasive plants; seed mass;
50 temporal niche

51

#### 52 Introduction

Research in invasion ecology has gradually shifted from explaining the success of invasive 53 species' to understanding their effects on invaded communities and ecosystems (Vilà et al., 54 55 2011). Studies are increasingly finding evidence of strong impacts of invasive plants on plant communities, including species loss and changes in taxonomical composition (Fried et al., 56 2014; Hejda et al., 2009). Further advances was rendered possible by using functional traits 57 (Castro-Díez et al., 2016; Hejda and Bello, 2013; Jucker et al., 2013), showing that impacts of 58 alien plants are not random and that certain characteristics make some resident species more 59 vulnerable than others (Hejda, 2013; Hejda et al., 2017). However, these studies did not take 60 into account simultaneously the traits of the invasive species and the traits of the resident 61 species in light of the coexistence theory (MacDougall et al., 2009). Here, we contribute to 62 answering one of the basic questions associated with the impacts of invasive species: is it more 63 advantageous for native species to possess characteristics contrasting to the invader (and 64 therefore escape the invader's competition) or to possess similar characteristics and compete 65 66 with the invader?

Trait differences between species are thought to influence biotic interactions and 67 ultimately determine which species can coexist locally (i.e. "biotic filtering") (Weiher et al., 68 2011). Specifically, according to modern coexistence theory, both niche differences and fitness 69 differences influence competitive outcomes (Chesson, 2000; Kraft et al., 2015). On the one 70 hand, under strong biotic filtering by a dominant invasive alien plant, resident species may 71 persist and coexist with the invader if they possess different traits, reflecting different strategies 72 73 of resource use (i.e. high niche differences) (Figure 1A, on top). In the same way, resident species with similar traits will be more directly impacted, and as a result of their competitive 74 75 exclusion, the average trait values of resident species in invaded communities should shift away from the traits of the invader (Figure 1A, at the bottom). On the other hand, species may persist 76

together with the invader if they have similar fitness and equivalent competitive effects (Figure 77 1B, on top), i.e. if they share similar highly competitive traits for resource use (Gallien et al., 78 2015; Mayfield and Levine, 2010). In this case, it is the species with less competitive traits that 79 will be excluded (e.g. shorter species will be excluded by a taller invader that out-shades them) 80 (Violle et al., 2009). Consequently, if only similarly competitive species (e.g., with similar plant 81 height) coexist with the invader, the average trait values of resident species in the invaded 82 communities will become closer to those of the invader (Figure 1B, at the bottom). Thus, 83 identifying which resident species have persisted and which have been displaced according to 84 their trait values and their differences with those of the invader can unravel the mechanisms 85 underlying coexistence with the invader and the impacts observed (Gallien and Carboni, 2017). 86 From what precedes, the functional structure of the community (i.e., the composition 87 and distribution of functional traits in the community) is expected to be altered as a consequence 88 89 of plant invasion (Castro-Díez et al., 2016). The impact of biological invasion on the functional structure can be assessed by measuring two major components, which are the range (diversity) 90 91 and the mean of trait values. First, the functional richness (FRic) is the amount of functional 92 space filled by the community, an equivalent to trait range but in a multidimensional space. Hence, changes in FRic between non-invaded and invaded communities can inform us on 93

whether species loss is associated with a decrease in the range of trait values (Villéger et al., 94 2008). Second, the community weighted mean (CWM) of a trait is the mean value of that trait 95 across co-occurring species weighted by their abundance (Garnier et al., 2004). The analysis of 96 CWMs of invaded communities is informative in two complementary ways. On the one hand, 97 comparing the CWMs of non-invaded communities with those of the persisting species in 98 invaded communities (i.e. excluding the invader) can help identifying which are the viable 99 strategies for coexistence with the invader. On the other hand, including the invader in the 100 calculation of the CWMs of invaded communities (i.e. the overall final species assemblage) can 101

reveal potential changes in ecosystem functions provided by the community in the post-invasionstate (Garnier et al., 2016).

So far, most studies quantifying the impacts of invasive species have relied on 104 comparing paired plots of invaded and non-invaded communities (e.g. Castro-Díez et al. 105 (2016); Fried et al. (2014); Jucker et al. (2013)). A much smaller number of studies, have also 106 experimentally removed the invader from the surveyed plots (e.g. Hejda (2012); Hulme and 107 Bremner (2006)). First, removal experiments provide a more direct and less biased measure of 108 impact because removal and invaded paired plots only differ by the presence-absence of the 109 invader, provided the invader is removed at an early stage (Kumschick et al., 2014). Second, 110 when coupled with regular surveys in time, removal plots allow following how communities 111 change after invasion, once the invader is controlled, and whether or not they recover towards 112 a similar state to that of uninvaded reference communities. 113

114 Here we apply a trait-based approach in order to address the following questions: 1) what is the impact of an invasive plant on the species richness and functional richness of 115 116 resident communities? 2) Are certain species with particular traits more affected by invasion than others? Does this depend on trait distance to the invader or on trait hierarchies? 3) To what 117 extent communities where the invader has been removed return to a reference state in terms of 118 species and functional richness, and in terms of dominant traits (community weighted means of 119 traits)? To answer these questions, we used a semi-experimental approach with the invasive 120 annual vine *Humulus japonicus* as a model species. Three kinds of plots were compared: 1) 121 invaded plots with high density of the invader, 2) removal plots in invaded sites where the 122 annual vine seedlings were removed early in the season, and 3) still non-invaded plots which 123 are considered as representing the reference state of the habitat before invasion. Comparing 124 these treatments can inform about the impact of the invader (invaded versus removal plots) but 125 also about the resilience of restored communities (removal versus non-invaded plots). 126

127

#### 128 Material and methods

#### 129 Study area and habitat

Our experiment was set up along the Gardon River, a tributary of the Rhône, in the 130 Mediterranean region of France (between 44°02'00.16"N, 4°07'53.35"E 43°59'11.93"N, 131 4°12′20.03″E). The Gardon River has a typical Mediterranean-type flow regime characterized 132 by a low mean annual discharge (33 m<sup>3</sup>/s) with higher flows during winter, extreme seasonal 133 variations, and rapid fluctuations in response to intense rainfall with flood peaks around 100 134 times greater than the mean discharge, usually in autumn (September, October) but occasionally 135 in spring (April) (Dezileau et al., 2014). Riparian vegetation of Mediterreanean rivers such as 136 the Gardon River consists in a succession of different communities from herbaceous pioneer 137 communities dominated by Persicaria lapathifolia, Veronica anagallis-aquatica and Bidens 138 139 frondosa (Bidention communities) to riparian forests dominated by Populus alba. A previous study showed that *H. japonicus* has its optimum in the *Bidention* communities in eutrophic soils 140 141 and full sun exposure (Fried et al., 2018).

142

143 Experimental design

We used a hierarchical sampling design with 60 plots nested into four sites: Vézénobres-1
(44°02′00.16″N, 4°07′53.35″E), Vézénobres-2 (44°01′56.46″N, 4°08′32.20″E), Ners
(44°01′24.77″N, 4°10′02.86″E), Brignon (43°59′11.93″N, 4°12′20.03″E). Invaded plots were
chosen at the invasion front downstream of the river (Ners, Brignon) and non-invaded plots
were chosen beyond the invasion front upstream of the river (Vézénobres-1, Vézénobres-2).
Plots within sites were located 3–500 meters apart from each other. The four sites were located
1–10 km apart.

In early March 2014, 40 experimental plots were set up at the invasion front in two of 151 the above mentioned sites (Brignon, Ners) where H. japonicus was identified as being 152 dominant, based on dense stands of *H. japonicus* seedlings and observations of *H. japonicus* 153 154 dominance during previous years. In each site, we randomly selected 10 small areas where two paired- $1m^2$  permanent subplots were established. The paired subplots were distant 0.5–1.5 m 155 apart from each other, while different pairs were separated by a distance of 2–25 m. Due to the 156 spatial proximity, site conditions are very similar within a pair. Within each pair, we randomly 157 allocated the two treatments: one of the two subplots was left unmanipulated, i.e. invaded by 158 *H. japonicus* (Invaded plots), while in the second one, we removed all seedlings of *H. japonicus* 159 160 (Removal plots). We assume that removal of small seedlings (~1 cm height in March 2014 and March 2015) of an annual plants resulted in minimal disturbances in the Removal plots 161 (Kumschick et al., 2014). In order to avoid shade effect from adjacent *H. japonicus*, the removal 162 163 was also applied in a buffer zone of 0.25 m. There were only few later emergences of H. japonicus (only in April 2014 and April 2015), but we repeatedly had to cut stems of H. 164 165 *japonicus* coming from adjacent areas due to the lateral stem growth of the vine on the ground. Additionally, 20 plots were randomly chosen within two other sites upstream of the river 166 (Vézénobres-1, Vézénobres-2) beyond the invasion front where we presumed that H. japonicus 167 has never occurred yet (all presences of *H. japonicus* were downstream of these two sites). 168 Choosing non-invaded reference plots in the same sites where the invader was dominant was 169 not possible as only very few uninvaded areas were left. Therefore, reference sites were chosen 170 based on similar position to the river (distance, topography), similar soil type and similar 171 species pool (vegetation dominated by Bidens spp.) compared to the sites used for Invaded and 172 Removal plots. In all plots in all sites we visually estimated cover (to the nearest 5%) of all 173 species at repeated intervals, four times in 2014 (March, April, May, July) and three times in 174 2015 (April, June, August). 175

In order to characterize the invasive species and the resident communities, we used 176 seven traits from different sources: Raunkiær's life forms (annuals, biennials with rosettes, 177 erected perennials, perennials with stolons, perennials with rhizoms or tubers (geophytes), tree 178 seedlings, and vines), flowering onset (month), flowering duration (month) (Julve, 1998), 179 maximum plant height (m) (Tison and De Foucault, 2014), seed mass (g), specific leaf area 180 (SLA, mm<sup>2</sup>.mg<sup>-1</sup>) and leaf dry matter content (LDMC, mg.g<sup>-1</sup>) (Kleyer et al., 2008). We chose 181 this set of traits because they capture differences in regeneration and acquisition strategies as 182 well as the temporal use and competitive ability for resources in riparian habitats (Garnier et 183 al., 2016). 184

185

Assessing impact of H. japonicus on species and functional richness of resident communities 186 First, we quantified how *H. japonicus* affected species and functional richness of resident 187 188 communities. Preliminarily, in order to estimate and compare total species richness ( $\gamma$  richness) in the three treatments (considering all the 20 plots of each treatment), species' accumulation 189 190 curves were used with the second-order jack-knife method to avoid a negatively biased estimate 191 of species richness (Colwell and Coddington, 1994). Then, at the plot scale, the impact of H. japonicus on resident communities' diversity was assessed based on species richness (S) and 192 functional richness (FRIc). FRic is the amount of functional space filled by the community, an 193 analogue of trait range in a multidimensional space (Villéger et al., 2008). Species richness (S) 194 and functional richness (FRic) across invasion treatments were analyzed using mixed effect 195 models to account for the nested sampling design and the repeated sampling in time in the same 196 plots. Subplot identity (nested within Plots, with Plots nested within Sites) was considered as a 197 random factor on the intercept. Site ("Ners", "Brignon", "Vézénobres-1","Vézénobres-2"), 198 199 Treatment ("Invaded", "Removal" and "Non-invaded"), Year (2014 and 2015) and Season, i.e. sampling dates of the consecutive censuses throughout one growing season, and their 200

interactions were included as fixed factors. For species richness S, we used a GLMM with a log 201 link function and we assumed a Poisson distribution error. For FRic, we used a LMM and we 202 assumed a Gaussian distribution error. Plant height and seed mass were log-transformed before 203 204 the analyses. Starting from the maximum model, we created simplified models and tested with  $\chi^2$  the growth of residual deviance associated to the omission of each term or interactions 205 (deletion tests). Given that riverbeds in the study area are strongly colonized by a number of 206 additional alien plants (Chytrý et al., 2008; Fried et al., 2018), models were fitted also using 207 only native species richness (S<sub>native</sub>) and native functional richness (FRic<sub>native</sub>) to assess if the 208 patterns observed for native species follow the same trend as those observed for the whole 209 community. Results were comparable (Appendix A), and in the following, except where noted, 210 we report only the trends based on the entire community. We also developed another series of 211 complementary mixed effect models in order to assess separately the effect of Treatment on S 212 213 and FRic at the beginning (March 2014) and at the end of the experiment (August 2015) (see Appendix B). 214

These analyses were carried out in the R statistical framework (R Development Core Team, 2008) using package lme4, and post-hoc tests were performed with function lsmeans of package emmeans. Residuals were visually inspected to detect trends that could bias estimates but all assumptions of (G)LMMs were met.

219

#### 220 Assessing which species and characteristics are most vulnerable

Second, in order to identify the response of individual species to invasion by *H. japonicus*, and whether this response can be explained by trait distances (*niche differentiation*) or trait hierarchies, we computed species abundance (the average cover a species occupied in the plots, *A*) and species frequency (the number of plots in which a species occurred, Fr) of each species in the Invaded and in the Removal plots. Here we focused on the Invaded-Removal paired plots as they only differ by the presence-absence of the invader and represent therefore the most
straightforward and unbiased method to measure the effect of the invader (Kumschick et al.,
2014).

229 Preliminarily, to assess the overall changes on resident species abundance and frequency due to the presence of the invader, we compared the average abundance and frequency across 230 all species (i.e., species is the unit of repetition) in Invaded and Removal plots (considering all 231 sampling dates together) using a pairwise Wilcoxon test. Then, for each species, we calculated 232 the Relative Impact (RI) of *H. japonicus* on species frequency and on species abundance, with 233  $RI_x = \frac{x_{Rem} - x_{Inv}}{x_{Rem} + x_{Inv}}$ , where x is the variable of interest (frequency or abundance), *Inv* represents the 234 Invaded plots and *Rem* represents the Removal plots (Vila et al., 2006). RI<sub>x</sub> ranges between -1 235 (species only in Invaded plots) and 1 (species only in Removal plots). When  $RI_x$  is computed 236 by combining all the sampling dates (early spring to late summer, along an increasing cover 237 238 gradient of *H. japonicus*), this index can detect species that can avoid the maximum development of *H. japonicus* with an early life-cycle (i.e., species that would be equally present 239 in the early censuses of Invaded and Removal plots but absent in late censuses of both types of 240 241 plots). When computed for the last censuses of the experiment (July 2014 and August 2015, which correspond to the maximum development of *H. japonicus* cover),  $RI_x$  will highlight 242 species that are able to coexist with dense stands of the invader. 243

For both temporal scales (all censuses and last censuses), we tested whether the relative impacts of *H. japonicus* on the frequency ( $RI_{Fr}$ ) and on the abundance ( $RI_A$ ) of each species were related to their functional distance to *H. japonicus* or to trait hierarchy. For this purpose, we compared two models. In the first, under the niche differentiation hypothesis (Fig. 1A), the explanatory variables consisted for each species in the *absolute* difference of their trait values with *H. japonicus* (i.e., the distance to *H. japonicus*, always positive). In the second model, under the competitive hierarchy hypothesis (Fig. 1B), the explanatory variables consisted for each species in the *relative* difference of their trait value with *H. japonicus* (e.g., a species that is shorter than *H. japonicus* will have a negative value for height difference). We used linear regressions with RI<sub>Fr</sub> and RI<sub>A</sub> of each species as the dependant variables and Raunkiær's life forms and absolute or relative distance of trait values between *H. japonicus* and each species as explanatory variables. Only the species occurring in both Removal and Invaded plots were considered in these analyses (discarded species represented less than 1% of species occurrences).

258

#### 259 Assessing the impact of H. japonicus on the functional structure of resident communities

The impact on the functional structure was assessed by comparing FRic (see above) and CWMs 260 in the three treatments. Because we were interested in the impact of *Humulus japonicus* on the 261 resident plant communities, we first computed CWMs excluding Humulus japonicus to account 262 263 for shifts of the community per se (Thomsen et al., 2016). Second, we computed CWMs including *H. japonicus* to account for potential overall shifts in ecosystem functioning 264 265 (Thomsen et al., 2016). We compared the CWMs (excluding *H. japonicus*) across treatments at the end of the season when the invader reached its maximum cover (July 2014 and August 266 2015). For this purpose, LMM and deletion tests were used with CWMs as the response 267 variable, Treatment, Site and their interaction as fixed factors and subplot identity as a random 268 factor on the intercept. We expect that CWMs of certain traits in Invaded plots will differ from 269 270 CWMs in Removal plots and Non-Invaded plots, with values of traits in Invaded plots reflecting viable strategies in invaded sites dominated by *H. japonicus*. Finally, in order to assess to what 271 extent the dominance of *H. japonicus* shift the mean traits of the communities, we repeated the 272 same analysis including *H. japonicus* in the calculation of the CWMs. 273

274

275 **Results** 

#### 276 Impact on species and functional richness

A total of 179 species were recorded during the two years of the study. Species accumulation curves showed the presence of an asymptote indicating that the sampling was sufficient to capture the majority of the species pool in the three treatments (Appendix C). Estimates of maximum species richness showed that Non-Invaded plots had the greatest richness (154-160), followed by Removal plots (146-154) and Invaded plots (87-94). The functional richness of the cumulated species pool showed less differences between Non-Invaded plots (0.156), Removal plots (0.155) and Invaded plots (0.151).

In March 2014, at the beginning of the experiment (before removal), species richness and functional richness of Invaded and Removal paired plots were strongly correlated (r=0.641, P<0.001, and r=0.698, P<0.001, respectively), suggesting that there was no bias due to a potential early effect of *H. japonicus* seedlings (see Appendix D). For all 6 subsequent sampling dates there were no more significant correlations between pairs.

For the full model (over all the censuses), the marginal  $r^2$  of the GLMM for species 289 richness was 0.773 (while the conditional  $r^2$  was 0.783) indicating that most of the variation of 290 291 species richness was explained by the fixed factors. Overall, the number of species per plot was significantly different across treatments, across sites, between the two sampling years and there 292 was also a strong effect of season (Table 1). There was no significant interactions between 293 294 treatment and sites indicating no differences in the effects of invasion in different sites (Table 1). There were, however, significant interactions between treatments and season, revealing a 295 different trend across treatments throughout the growing season, and significant interactions 296 between treatments and year reflecting different trends in the two years (Table 1). Similar trends 297 were found with functional richness (Table 1). 298

Species richness first increased in plots of all treatments at the beginning of the season
(from March 2014 to April 2014) before a maximum value of species richness was reached in

April for both years with a lower level reached in Invaded plots (Table 2, Fig. 2). Then a continuous decline was observed in all plots until the end of the summer with lowest values reached in August 2015 and a sharper decline in Invaded plots (Table 2, Fig. 2). In parallel, the total cover of *H. japonicus* increased throughout the growing season reaching 100% cover in all Invaded plots in August 2015 (Table 2).

At the beginning of the experiment (March 2014), species richness varied according to sites ( $\chi^2$ =33.05 *P*<0.001) and to treatments ( $\chi^2$ =8.55, *P*=0.014). Species richness was higher in Non-Invaded plots compared to Removal (post-hoc tests, z=2.80, *P*=0.014) and Invaded (z=2.35, *P*=0.049) plots, while there were no differences between Removal and Invaded plots (z=0.46, *P*=0.890, Appendix B). Functional richness differed according to sites (LMM,  $\chi^2$ =14.58, *P*<0.001) but not according to treatments (LMM,  $\chi^2$ =2.81, *P*=0.246) (Appendix B).

At the end of the experiment (August 2015), species richness varied according to 312 treatments (GLMM,  $\chi^2$ =13.49, P<0.001) but not anymore according to sites (GLMM,  $\chi^2$ =3.73, 313 P=0.154). There were less species in Invaded plots compared to both Removal plots (Tukey 314 315 Post-hoc test, z=-6.67, P<0.001) and Non-invaded plots (z=-7.18, P<0.001) while there were 316 no more differences between Removal plots and Non-invaded plots (z=2.04, P=0.104, Appendix B). Similarly, functional richness differed among treatments (LMM,  $\chi^2$ =58.60, 317 P<0.001) but not across sites anymore (LMM,  $\chi^2$ =2.02, P=0.364). Functional richness was 318 lower in Invaded plots compared to both Removal plots (Tukey Post-hoc test, z = -7.45, 319  $P \le 0.001$ ) and Non-invaded plots (z=-9.96,  $P \le 0.001$ ) while there were no more differences 320 between Removal plots and Non-invaded plots (z= 2.56, P= 0.102, Appendix B). When 321 accounting only for native species in the resident communities, similar results were found for 322 species richness (S<sub>native</sub>), however native functional richness (FRic<sub>native</sub>) remained lower in 323 Removal plots compared to Non-Invaded plots (pots hoc test, z=3.67, P=0.028). 324

325

#### 326 *Magnitude of species decrease related to trait distances with the invader*

327 H. japonicus reduced average species frequency of occurrence from 8.06% to 3.66% (Wilcoxon paired sign rank test, V = 9262.5, P<0.001) and species mean cover from 2.26% to 1.12% 328 (Wilcoxon paired sign rank test, V = 6677.5, P < 0.001). However the relative ranking of species 329 remained the same for species frequency (Fig. 3a, Pearson's product-moment correlation, 330 t=30.40, r=0.916, P<0.001) and abundance (Fig. 3b, t=11.55, r=0.706, P<0.001). Among the 331 native species occurring in both Removal and Invaded-Plots, Persicaria lapathifolia showed 332 the strongest decline in frequency (-42%) while Ficaria verna or Alliaria petiolata were 333 unaffected (species positioned on the 1:1 line on Fig. 3a). Lythrum salicaria (-5.4%), Agrostis 334 335 stolonifera (-5.1%) and Galium aparine (-4.5%) were the native with the strongest decline in cover abundance while *Phalaris arundinacea* was not affected (species positioned on the 1:1 336 line on Fig. 3b). 337

338 When we considered the *absolute* distance of traits between each species and *H*. japonicus (niche differentiation hypothesis), linear regressions showed that relative impact of 339 340 H. japonicus on frequency of resident species was negatively correlated with the functional distance of flowering onset and positively correlated with the functional distance of flowering 341 duration (Table 3, Fig. 4a), i.e. resident species displaying the same flowering onset as H. 342 japonicus were more impacted as well as resident species with different flowering duration. 343 The functional distances of all other traits between resident species and Humulus japonicus 344 were not significantly related to the degree of impact (Table 3, Appendix E). When we 345 considered the *relative* distance of traits between each species and *H. japonicus* (*trait hierarchy* 346 hypothesis), the results were the same with a positive correlation between the magnitude of 347 impact of *H. japonicus* and the relative distance to flowering onset and flowering duration 348 (Table 3, Fig. 4b) meaning that early flowering species and species with short flowering 349

duration were less impacted than late flowering species and species with long floweringduration.

At the end of the season, the magnitude of impact of *H. japonicus* on native species frequency was negatively correlated with their *relative* distance in seed mass (i.e. species with larger seeds than *H. japonicus* were less impacted, Fig. 4c) while no relationships was found with absolute distance of traits (Table 3, Appendix E). There were no significant relationships between the impact of *H. japonicus* on abundance of resident species and the absolute or relative functional distances (Appendix F).

358

#### 359 Impact on functional structure

Beside the strong shrinkage in trait range revealed by the decrease in FRic, Humulus japonicus 360 also shifted the CWMs of invaded communities. At the end of the season of each year (July 361 362 2014 and August 2015), the persisting species in invaded communities differed from both Removal and Non-Invaded communities, in particular by having a higher CWM for seed mass 363  $(\chi^2=17.4, P < 0.001, Fig. 5)$ . They also differed from Removal plots by a later flowering onset 364 (post-hoc test, t=2.52, P=0.041), a shorter flowering duration (post-hoc test, t=-3.36, P=0.006), 365 a higher proportion of perennials with rhizomes (post-hoc test, t=2.68, P=0.029), a higher 366 proportion of vines (post-hoc test, t=-2.80, P=0.021) and a lower proportion of annuals (post-367 hoc test, t=2.61, P=0.034, Fig. 5). 368

In contrast, the overall community CWMs (i.e. including trait values of *H. japonicus*) in invaded plots differed from Removal plots by having higher values for plant height (posthoc test, t=5.23, *P*<0.001), LDMC (post-hoc test, t=2.96, *P*=0.016), and lower values for SLA (post-hoc test, t=-2.97, *P*=0.013) and flowering duration (post-hoc test, t=-6.34, *P*<0.001, Fig 6). In addition, invaded communities displayed a lower proportion of perennials with rhizomes or tubers ( $\chi^2$ =13.2, *P*=0.001), annuals ( $\chi^2$ =8.9, *P*=0.011), and a higher proportion of annual vines ( $\chi^2$ =192.2, *P*<0.001) compared to Non-Invaded and Removal plots. The proportion of biennials was also lower compared to Removal plots (post-hoc test, t=-3.28, *P*=0.006) while the proportion of stoloniferous perennials was lower than in Non-Invaded plots (post-hoc test, t=-3.88, *P*=0.023). Finally, Removal and Invaded plots had a lower proportion of tree seedlings compared to Non-Invaded plots ( $\chi^2$ =11.0, *P*<0.004, Fig. 6).

380

#### 381 Discussion

The aim of this study was to improve our understanding of alien species impacts on resident 382 plant communities through a functional lens. Using paired plots (removal versus invaded) as a 383 basis of comparison, we showed a strong impact of Humulus japonicus on riparian vegetation 384 communities both taxonomically and functionally. At the landscape scale ( $\gamma$ -diversity) and 385 across all the seven censuses, species richness was reduced by 60% while functional richness 386 387 only decreased by 3% meaning that species remaining in invaded plots covered most of the functional space of removal plot communities. However, at the plot scale ( $\alpha$ -diversity), a 388 389 stronger decrease, between 77% (July 2014) and 97% (August 2015), was observed for species richness, as well as for functional richness, between 69 % (July 2014) and 100% (August 2015). 390 This is a drastic impact, which can be explained by the high competitive exclusion ability of 391 Humulus japonicus (Balogh and Dancza, 2008). 392

The trait values of species able to persist in invaded sites differed from the trait values of species that decrease in presence of the invader. This is remarkable for the traits: flowering onset, flowering duration, seed mass and life form. Perennial species with underground storage organs (rhizoms, tubers) were impacted less than species with an annual life cycle. Using a contrasting life strategy to the annual target invader appears to be an advantage for persisting in invaded sites. A similar result was described by Hejda (2013) who observed that annuals were proportionally more abundant in vegetation invaded by clonal, perennial polycarpic alien 400 plants. Contrary to this, annual vine, i.e. the same life form than the invader, was the second 401 most represented life form strategy in the invaded communities. In this case, it is possible that 402 the resident species using the same strategy than the invader have similar or higher fitness and 403 competitive effects. Besides life forms, the comparison of trait values between persistent and 404 declining species provides arguments in favour of both our hypotheses: niche differentiation-405 and competitive hierarchies-hypotheses.

#### 406 *Niche differentiation*

The decrease in species occurrences in invaded communities was not random, with a strong 407 signal according to the timing of flowering onset of resident species and its overlap with 408 flowering onset of Humulus japonicus. Species with a similar flowering onset as Humulus 409 japonicus were much more impacted compared to species with an earlier life cycle. This 410 411 suggests that some species can coexist with Humulus japonicus in invaded sites if they are able to use resources before the development of the invader, as is the case for early flowering species 412 413 (e.g. Alliaria petiolata, Cardamine hirsuta, Cerastium glomeratum). These species ended their 414 life cycle before *H. japonicus* reached its full cover. In contrast, species whose flowering onset is similar to that of *H. japonicus* and that share a similar life cycle (spring germination, summer 415 flowering and autumn fruiting) were the most heavily impacted (e.g. Chenopodium album, 416 417 Persicaria lapathifolia). This result is in line with the hypothesis that native species need to have a certain degree of niche differentiation to be able to coexist with a strong invader and 418 419 persist in invaded communities (Shea and Chesson, 2002). It also stresses the importance of traits related to plant phenology: it seems that flowering onset captured well the timing of 420 421 species occupation of space and the timing of resources use, thus defining species temporal 422 niches (Craine et al., 2012). Apart from competition for space, another hypothesis would be that a similar flowering phenology to the invader exposes resident species to increased 423 competition for pollinator visitation and may lead to reduced seed output and population size 424

425 (Wolkovich and Cleland, 2011). This hypothesis is however unlikely in the case of *H. japonicus*426 that is largely pollinated by wind.

#### 427 *Competitive hierarchy*

Our study provided evidence that the magnitude of impact on resident species is also associated 428 to trait hierarchies, with less competitive species being more vulnerable. In particular, species 429 that likely had more competitive seedlings than *H. japonicus* because of heavier seed mass, 430 431 such as Sicyos angulatus or Sambucus ebulus, were also less impacted by dense stands of H. japonicus. Heavier seeds may also allow for longer distance dispersal for some species that 432 would be able to co-occur with the invader each year if seeds are replaced in the seed bank from 433 nearby non-invaded populations. However, three other traits known to be related to 434 competitiveness (SLA, growth form and plant height) were also associated with the ability to 435 436 co-exist with the invader. Although non-significant, we found a similar trend for specific leaf area (SLA), showing that species with faster acquisition ability (higher SLA), such as Artemisia 437 438 verlotiorum, Galium aparine or Helianthus tuberosus, were less impacted by H. japonicus. The 439 second approach based on community weighted means showed results consistent with these patterns, with species able to coexist with high cover of *H. japonicus* at the end of the season 440 being mostly tall perennial species, with heavier seeds and late and short flowering times and 441 442 able to reproduce vegetatively through rhizomes (e.g., Artemisia verlotiorum) or tubers (e.g., Helianthus tuberosus). This combination of trait values represents a different strategy than that 443 of *H. japonicus* but resulted in almost similar fitness. In addition, the fact that only species that 444 were taller, capable of lateral spread or that completed their life cycle early in the season (all of 445 which can be considered strategies to avoid competitive shading) were able to persist in invaded 446 447 communities, supports the idea that competition for light is one of the main mechanisms through which *H. japonicus* reduces germination and establishment of other species beneath its 448 449 canopy.

The non-random impact of H. japonicus based on resident species traits, combined with its 451 452 tendency to become dominant, resulted in a modification of the overall dominant traits of the 453 invaded communities. When including H. japonicus in community weighted means 454 calculations, we showed that invaded communities became taller, which suggests potential repercussions on productivity (Lavorel and Garnier, 2002). Flowering duration was overall 455 456 shorter which can have repercussions on pollinators' communities (Blaauw and Isaacs, 2014). Last but not least, the invasion by H. japonicus strongly modified the life-form spectrum of the 457 communities with an annual vine becoming dominant at the expense of a diversity of life forms 458 459 including annuals, biennials, and different types of perennial species as well as tree seedlings. Displacement of life forms that maintain leaves during the period of floods (e.g., biennials, 460 stoloniferous perennials) can enhance river banks erosion (Tickner et al., 2001). And finally, 461 absence of tree seedlings can also indicate a potential impact on tree recruitment and 462 successional changes in riparian habitats (Flory and Clay, 2010). 463

#### 464 *Resilience of restored communities*

By allowing recruitment from the seedbank or from adjacent sites, Removal plots recovered 465 rapidly the level of species richness observed in Non-Invaded plots. This is consistent with a 466 previous study conducted on riparian habitats in Scotland where, after the invasive Mumulus 467 guttatus was removed, vegetation recovered rapidly (Truscott et al., 2008). More generally, 468 469 recover of species richness has also been highlighted in a meta-analysis comparing removal and non-invaded plots using data from restoration studies (Andreu and Vilà, 2011). However, 470 during the same period, removal plots did not reach the same level of native functional richness 471 472 as non-invaded plots. These results suggest higher functional redundancy (i.e. more species sharing similar functions) in restored communities compared to Non-Invaded communities. 473 Moreover, based on the community weighted means, we observed no full convergence of 474

Removal plots towards Non-Invaded plots. The higher proportion of annual species and the 475 476 lower LDMC observed in Removal compared to Non-invaded sites exemplifies that plots in Removal sites are dominated by fast growing weedy ruderal species including other invasive 477 alien species (e.g., Ambrosia artemisiifolia, Artemisia annua). This management-mediated 478 secondary invasion is expected when the removal of an invasive plant species leaves place to 479 bare soils (Gooden et al., 2009) which are typically colonized by species with a ruderal strategy, 480 at least during the first years. Using species number only when assessing the resilience of 481 communities may lead to unreasonably optimistic conclusions while the comparison of trait 482 distribution between removal and non-invaded communities as done here provide a more 483 484 complete assessment (Hejda et al., 2017).

485

#### 486 Conclusions

Some previous studies have already highlighted the interest of using a functional approach to 487 understand better the impact of invasive alien plants. However, most of these analyses (e.g., 488 Hejda, 2013, Hejda et al., 2017) relied solely on multi-site comparative studies that cannot 489 disentangle the invader as a passenger or driver of change in trait distribution of resident 490 communities. Our study is novel as it integrates a functional approach coupled with 491 observational and experimental field approaches, thereby offering greater power in ascertaining 492 the causes and effects of invasion and community change. We opt for contrasting the traits of 493 494 species able to persist versus species declining in presence of the invader, based on the regular comparison of their frequency of occurrence in removal and invaded plots over time as a more 495 informative approach for measuring the impacts of invasion. Moreover, using functional traits 496 497 and measuring absolute and relative differences between the invader and resident species allows for testing different hypotheses related to coexistence theory. On the one hand, we found that 498 species that are able to use resources at a different period (mostly before) than the dominant 499

invasive species, can coexist and persist in the same site. On the other hand, we also highlighted 500 that species that display a competitive advantage (high seed mass, perennial with rhizomes or 501 tubers) are also less impacted. Combining these results suggests that 1) whatever their other 502 traits, species that use a different temporal niche can coexist with the invader (temporal niche 503 *differentiation*) while 2) the persistence of species that have the same phenology as the invader 504 is contingent on trait values that confer a high competitive ability. The approach developed in 505 this case study can be used more generally to improve the predictions of impact of invasive 506 507 species on invaded communities and to follow the trajectory of restored communities.

508

509 Acknowledgments: The authors thank the Smage des Gardons and Jean-Philippe

510 Reygrobellet for sites access facilities and for funding LM MSc work in 2014. This work was

supported by Smage des Gardons and Anses. CV was supported by the European Research

512 Council (ERC) Starting Grant Project "Ecophysiological and biophysical constraints on

513 domestication in crop plants" (Grant ERC-StG-2014-639706- CONSTRAINTS).

514

515 **Authors' contributions:** GF and LM designed the study and performed the field work in 2014 516 (GF, LM) and 2015 (GF). GF analyzed the data and lead the writing of the manuscript with 517 significant inputs and ideas from MC and CV. All the authors reviewed substantially the 518 manuscript.

519

#### 520 **References**

- Andreu, J., Vilà, M., 2011. Native plant community response to alien plant invasion and
  removal. Management of Biological Invasions 2, 81-94.
- 523 Balogh, L., Dancza, I., 2008. Humulus japonicus, an emerging invader in Hungary, in:
- 524 Tokarska-Guzi, B., Brock, J.H., Brundu, G., Child, C.C., Daehler, C., Pysek, P. (Eds.),
- 525 Plant Invasions: Human perception, ecological impacts and management. Backhuys
- 526 Publishers, Leiden, The Netherlands, pp. 73-91.
- 527 Blaauw, B.R., Isaacs, R., 2014. Flower plantings increase wild bee abundance and the
- 528 pollination services provided to a pollination-dependent crop. Journal of Applied Ecology
- 529 51, 890-898.
- 530 Castro-Díez, P., Pauchard, A., Traveset, A., Vilà, M., 2016. Linking the impacts of plant
- 531 invasion on community functional structure and ecosystem properties. Journal of
- 532 Vegetation Science 27, 1233-1242.
- 533 Chesson, P., 2000. Mechanisms of maintenance of species diversity. Annual Review of
  534 Ecology and Systematics 31, 343-366.
- 535 Chytrý, M., Maskell, L.C., Pino, J., Pysek, P., Vila, M., Font, X., Smart, S.M., 2008. Habitat
- 536 invasions by alien plants: a quantitative comparison among Mediterranean, subcontinental
- and oceanic regions of Europe. Journal of Applied Ecology 45, 448-458.
- 538 Colwell, R.K., Coddington, J.A., 1994. Estimating terrestrial biodiversity through
- extrapolation. Philosophical Transactions of the Royal Society of London. Series B:
- 540 Biological Sciences 345, 101.
- 541 Craine, J.M., Wolkovich, E.M., Towne, E.G., Kembel, S.W., 2012. Flowering phenology as a
  542 functional trait in a tallgrass prairie. New Phytologist 193, 673-682.
- 543 Dezileau, L., Terrier, B., Berger, J.F., Blanchemanche, P., Latapie, A., Freydier, R., Paquier,
- A., Lang, M., Delgado, J.L., 2014. Reconstitution des cruesextrêmes du Gardon à partir

- 545 d'une analyse paléohydrologique. La Houille Blanche Revue internationale de l'eau, 44546 52.
- 547 Flory, S.L., Clay, K., 2010. Non-native grass invasion suppresses forest succession.
- 548 Oecologia 164, 1029-1038.
- 549 Fried, G., Laitung, B., Pierre, C., Chagué, N., Panetta, F.D., 2014. Impact of invasive plants in
- 550 Mediterranean habitats: disentangling the effects of characteristics of invaders and

recipient communities. Biological Invasions 16 1639-1658

- 552 Fried, G., Mahaut, L., Pinston, A., Carboni, M., 2018. Abiotic constraints and biotic
- resistance control the establishment success and abundance of invasive Humulus japonicus
- in riparian habitats. Biological Invasions 20, 315-331.
- Gallien, L., Carboni, M., 2017. The community ecology of invasive species: where are we and
  what's next? Ecography 40, 335-352.
- 557 Gallien, L., Mazel, F., Lavergne, S., Renaud, J., Douzet, R., Thuiller, W., 2015. Contrasting
- the effects of environment, dispersal and biotic interactions to explain the distribution of

invasive plants in alpine communities. Biological invasions 17, 1407-1423.

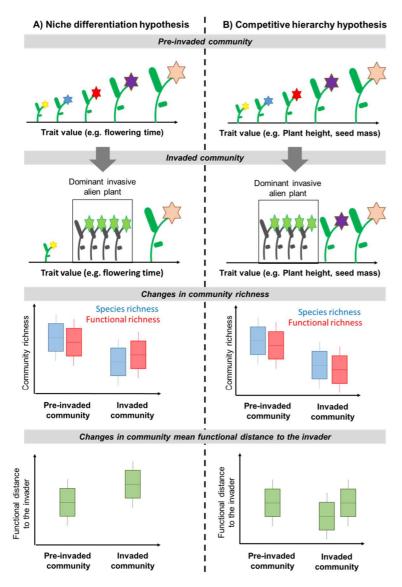
- 560 Garnier, E., Cortez, J., Billès, G., Navas, M.-L., Roumet, C., Debussche, M., Laurent, G.,
- 561 Blanchard, A., Aubry, D., Bellmann, A., Neill, C., Toussaint, J.-P., 2004. Plant functional
- 562 markers capture ecosystem properties during secondary succession. Ecology 85, 2630-
- **563 2637**.
- 564 Garnier, E., Navas, M.-L., Grigulis, K., 2016. Plant functional diversity: Organism traits,
- 565 community structure, and ecosystem properties. Oxford University Press.
- 566 Gooden, B., French, K., Turner, P.J., Downey, P.O., 2009. Impact threshold for an alien plant
- 567 invader, Lantana camara L., on native plant communities. Biological Conservation 142,
- 568 2631-2641.

- Hejda, M., 2012. What is the impact of impatiens parviflora on diversity and composition of
  herbal layer communities of temperate forests? Plos One 7.
- 571 Hejda, M., 2013. Do species of invaded communities differ in their vulnerability to being
- eliminated by the dominant alien plants? Biological Invasions 15, 1989-1999.
- 573 Hejda, M., Bello, F., 2013. Impact of plant invasions on functional diversity in the vegetation
- of Central Europe. Journal of Vegetation Science 24, 890-897.
- 575 Hejda, M., Hanzelka, J., Kadlec, T., Štrobl, M., Pyšek, P., Reif, J., 2017. Impacts of an
- 576 invasive tree across trophic levels: Species richness, community composition and resident
- 577 species' traits. Diversity and Distributions 23, 997-1007.
- 578 Hejda, M., Pyšek, P., Jarošik, V., 2009. Impact of invasive plants on the species richness,
- diversity and composition of invaded communities. Journal of Ecology 97, 393-403.
- Hulme, P.E., Bremner, E.T., 2006. Assessing the impact of Impatiens glandulifera on riparian
  habitats: partitioning diversity components following species removal. Journal of Applied
  Ecology 43, 43-50.
- Jucker, T., Carboni, M., Acosta, A.T.R., 2013. Going beyond taxonomic diversity:
- deconstructing biodiversity patterns reveals the true cost of iceplant invasion. Diversity andDistributions 19, 1566-1577.
- Julve, P., 1998. Baseflor. Index botanique, écologique et chorologique de la flore de France.
- 587 Kleyer, M., Bekker, R.M., Knevel, I.C., Bakker, J.P., Thompson, K., Sonnenschein, M.,
- 588 Poschlod, P., Van Groenendael, J.M., Klimes, L., Klimesová, J., Klotz, S., Rusch, G.M.,
- Hermy, M., Adriaens, D., Boedeltje, G., Bossuyt, B., Dannemann, A., Endels, P.,
- 590 Götzenberger, L., Hodgson, J.G., Jackel, A.-K., Kühn, I., Kunzmann, D., Ozinga, W.A.,
- 591 Römermann, C., Stadler, M., Schlegelmilch, J., Steendam, H.J., Tackenberg, O., Wilmann,
- 592 B., Cornelissen, J.H.C., Eriksson, O., Garnier, E., Peco, B., 2008. The LEDA Traitbase: a
- database of life-history traits of Northwest European flora. J. Ecol. 96, 1266–1274.

- Kraft, N.J.B., Adler, P.B., Godoy, O., James, E.C., Fuller, S., Levine, J.M., 2015. Community
  assembly, coexistence and the environmental filtering metaphor. Functional Ecology 29,
  596 592-599.
- 597 Kumschick, S., Gaertner, M., Vilà, M., Essl, F., Jeschke, J.M., Pyšek, P., Ricciardi, A.,
- Bacher, S., Blackburn, T.M., Dick, J.T.A., Evans, T., Hulme, P.E., Kühn, I., Mrugała, A.,
- 599 Pergl, J., Rabitsch, W., Richardson, D.M., Sendek, A., Winter, M., 2014. Ecological
- 600 Impacts of Alien Species: Quantification, Scope, Caveats, and Recommendations.
- 601 Bioscience 65, 55-63.
- Lavorel, S., Garnier, E., 2002. Predicting changes in community composition and ecosystem
- functioning from plant traits: Revisiting the Holy Grail. Functional Ecology 16, 545-556.
- MacDougall, A.S., Gilbert, B., Levine, J.M., 2009. Plant invasions and the niche. Journal of
  Ecology 97, 609-615.
- Mayfield, M.M., Levine, J.M., 2010. Opposing effects of competitive exclusion on the
- 607 phylogenetic structure of communities. Ecology letters 13, 1085-1093.
- Shea, K., Chesson, P., 2002. Community ecology theory as a framework for biological
- 609 invasions. Trends in Ecology and Evolution 17, 170-176.
- 610 Thomsen, M.S., Wernberg, T., South, P.M., Schiel, D.R., 2016. To include or not to include
- 611 (the invader in community analyses)? That is the question. Biological Invasions 18, 1515-612 1521.
- Tickner, D.P., Angold, P.G., Gurnell, A.M., Mountford, J.O., 2001. Riparian plant invasions:
- hydrogeomorphological control and ecological impacts. Progress in Physical Geography25, 22-52.
- Tison, J.-M., De Foucault, B., 2014. Flora Gallica, Flore de France. Biotope Éditions, Mèze
  (France).

618	Truscott, A.M., Palmer, S.C., Soulsby, C., Westaway, S., Hulme, P.E., 2008. Consequences
619	of invasion by the alien plant Mimulus guttatus on the-species composition and soil
620	properties of riparian plant communities in Scotland. Perspectives in Plant Ecology
621	Evolution and Systematics 10, 231-240.
622	Vilà, M., Espinar, J.L., Hejda, M., Hulme, P.E., Jarošík, V., Maron, J.L., Pergl, J., Schaffner,
623	U., Sun, Y., Pyšek, P., 2011. Ecological impacts of invasive alien plants: A meta-analysis
624	of their effects on species, communities and ecosystems. Ecology Letters 14, 702-708.
625	Vila, M., Tessier, M., Suehs, C.M., Brundu, G., Carta, L., Galanidis, A., Lambdon, P., Manca
626	M., Medail, F., Moragues, E., Traveset, A., Troumbis, A.Y., Hulme, P.E., 2006. Local and
627	regional assessments of the impacts of plant invaders on vegetation structure and soil
628	properties of Mediterranean islands. Journal of Biogeography 33, 853-861.
629	Villéger, S., Mason, N.W.H., Mouillot, D., 2008. New multidimensional functional diversity
630	indices for a multifaceted framework in functional ecology. Ecology 89, 2290-2301.
631	Violle, C., Garnier, E., Lecoeur, J., Roumet, C., Podeur, C., Blanchard, A., Navas, M.L.,
632	2009. Competition, traits and resource depletion in plant communities. Oecologia 160,
633	747-755.
634	Weiher, E., Freund, D., Bunton, T., Stefanski, A., Lee, T., Bentivenga, S., 2011. Advances,
635	challenges and a developing synthesis of ecological community assembly theory.
636	Philosophical Transactions of the Royal Society of London B: Biological Sciences 366,
637	2403-2413.
638	Wolkovich, E.M., Cleland, E.E., 2011. The phenology of plant invasions: a community
639	ecology perspective. Frontiers in Ecology and the Environment 9, 287-294.
640	

**Figure 1.** Expected effect of a dominant invasive plant on resident community based on A) the niche differentiation hypothesis or based on B) the competitive hierarchy hypothesis.

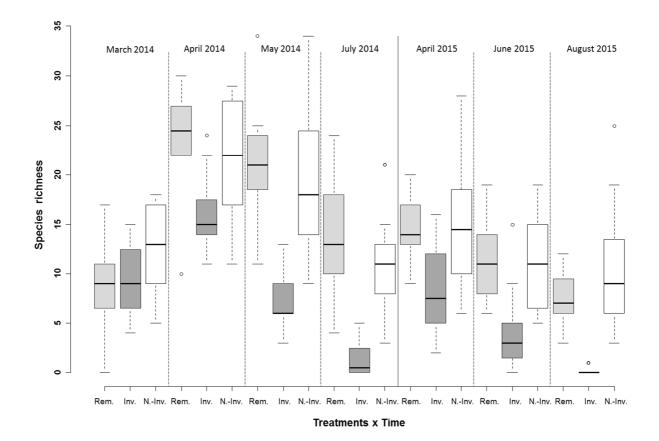


#### Legend:

A) *Niche differentiation hypothesis*: under this hypothesis, resident species that display similar traits than the invader are more impacted, while species displaying different traits can coexist with the invader. Plant invader's establishment decreases species richness and functional richness, but the coexistence of different strategies may limit functional richness decrease. The traits of the resulting invaded community are expected to shift away from the traits of the invader (increased distance).

B) *Competitive hierarchy hypothesis*: the introduction of a tall invasive plant will exclude shorter species by outshading them but species with similar or higher fitness will coexist with the invader. Plant invader's establishment decreases species richness and functional richness. If only similar competitive species (i.e., with similar plant height) coexist with the invader, the average trait values in the invaded communities will become closer to those of the invader. However, similar fitness can be achieved through different combinations of traits. A species with smaller plant height can still coexist with the invader thanks for example to strong lateral spread capacity. In such case, it would be difficult to predict how the average trait values in the invaded communities will shift compare to those of the invader.

**Figure 2**. Trends in species richness throughout the seasons and years for Removed (Rem.: light grey), Invaded (Inv.: dark grey) and Non-Invaded plots (N.-Inv.: white). For each box plot, top bar is maximum observation, lower bar is minimum observation, top of box is third quartile, bottom of box is first quartile, middle bar is median value and circles are possible outliers.



**Figure 3.** Changes in a) frequency of occurrence and b) abundance (mean cover) between paired Invaded and Removal plots. The red full line represent the 1:1 line, the black dashed line represent the regression slope of  $Fr_{Inv.}$ - $Fr_{Rem.}$  and  $A_{Inv.}$ - $A_{Rem.}$  Species names are coded with the first three letters of the genus followed by the first three letters of the species. Only the most common (Fr>5%) are shown.

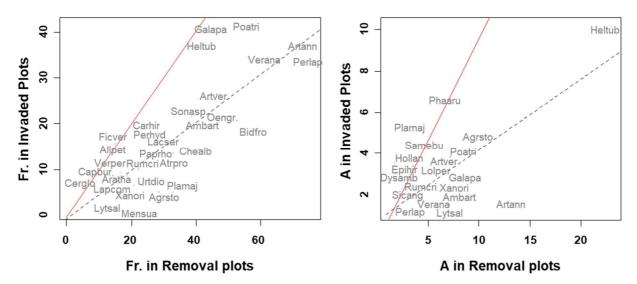
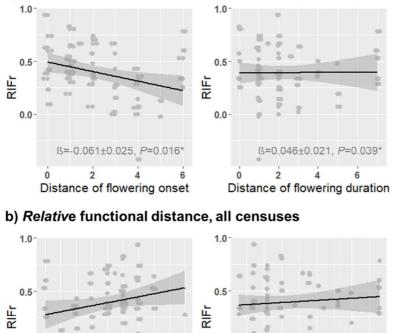
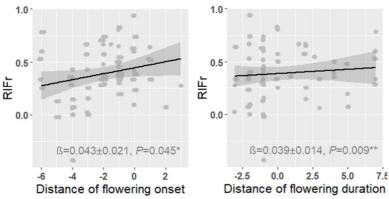


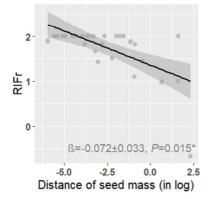
Figure 4. Relationships between the relative impact of *Humulus japonicus* on resident species frequency (RI<sub>Fr</sub>) and the distance between trait values of the resident species and Humulus japonicus. Only significant variable responses are shown (see Table 3 for the detailed results of the linear regressions and Appendix D for all the plots). Each point corresponds to a resident species common to removed and invaded plots. Distances of flowering in month, distance of seed mass in g (log).



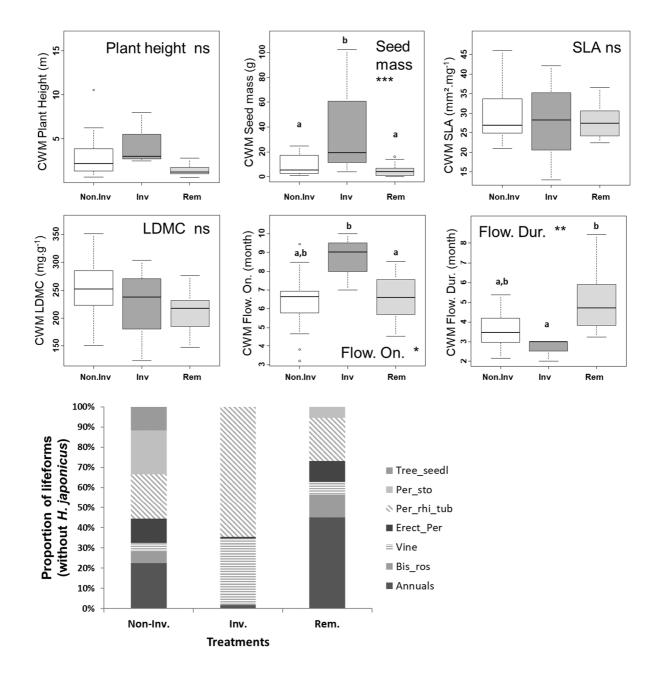
a) Absolute functional distance, all censuses



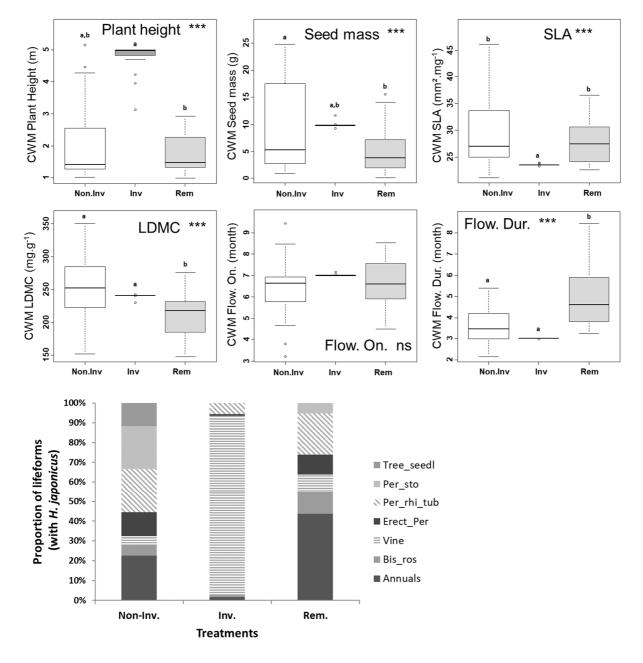
c) Relative functional distance, last censuses (July 2014 & August 2015)



**Figure 5.** Community-weighted means (CWMs) and proportion of lifeforms at the end of the season without *H. japonicus*. Different letters indicated significant differences of CWMs between treatments according to post-hoc tests. ns: non-significant, \*P<0.05, \*\*, P<0.01, \*\*\*P<0.001. Units: maximum plant height (m), seed mass (g), specific leaf area (SLA, mm2.mg–1), leaf dry matter content (LDMC, mg.g–1), flowering onset and duration (month). Abbreviations for Raunkiær's life forms: Bis\_ros: biennials with rosettes, Erect\_Per: erected perennials, Per\_Sto: perennials with stolons, Per\_rhi\_tub:perennials with rhizoms or tubers (geophytes), Tree\_seedl: tree seedlings.



**Figure 6.** Community-weighted means (CWMs) and proportion of lifeforms at the end of the season with *H. japonicus*. Different letters indicated significant differences of CWMs between treatments according to post-hoc tests. Ns: non-significant, \*P<0.05, \*\*, P<0.01, \*\*\*P<0.001. Units and abbreviations for Raunkiær's life forms: see Figure 6.



	Species richness (S)				Functional richness (FRic)				
Factors	deviance	Chisq	df	Р	deviance	Chisq	df	Р	
Treatment	76.5	76.523	2	< 0.001	85.9	85.936	2	< 0.001	
Site	20.5	20.472	2	< 0.001	21.0	21.046	2	< 0.001	
Year	185.9	185.9	1	< 0.001	23.5	23.503	1	< 0.001	
Season	154.2	154.25	1	< 0.001	90.8	90.780	1	< 0.001	
Treatment:Site	3.5	3.4537	1	0.063	0.0	0.0093	1	0.923	
Treatment:Year	25.8	25.79	2	< 0.001	11.2	11.177	2	0.004	
Treatment:Season	207.5	207.5	2	< 0.001	34.2	34.221	2	< 0.001	
Year:Season	56.9	56.899	1	< 0.001	11.1	11.141	1	0.001	
Treatment:Year:Season	22.8	22.825	2	< 0.001	11.5	11.431	2	0.003	

**Table 1.** Analysis of deviance table of generalized mixed-effect models on species richness and functional richness. For native species richness and native functional richness, see Appendix A.

		Native specie	s richness		Alien species richness			
	H. japonicus cover	Invaded plots	Removal plots	Non-invaded plots	Invaded plots	Removal plots	Non-invaded plots	
Second week of March 2014	26.65	6.15±2.60	5.55+/-2.72	8.4+/-3.32	3.15+/-1.31	3.25+/-1.89	3.95+/-1.57	
Second week of April 2014	52.40	$10.8 \pm 3.05$	16.0+/-3.20	14.74+/-4.16	5.35+/-1.60	8.5+/-1.91	6.9+/-2.47	
Second week of May 2014	93.89	$4.44{\pm}1.89$	15.28+/-3.37	13.8+/-5.43	2.65+/-1.73	4.85+/-2.01	5.35+/-2.64	
First week of July 2014	94.70	$0.6\pm0.94$	7.75+/-3.68	6.85+/-2.54	2.7+/-1.22	6.6+/-2.06	6+/-2.43	
Last week of April 2015	44.83	6.33±3.01	10.29+/-2.14	8+/-4.00	1.7+/-1.89	4.3+/-2.30	4.7+/-2.72	
Third week of June 2015	89.40	$1.95 \pm 1.82$	6.95+/-2.14	6.26+/-2.35	0.75+/-1.07	5.7+/-2.05	4.2+/-2.59	
Third week of August 2015	100.00	$0.05 \pm 0.22$	4.45+/-1.64	5.9+/-3.42	0.15+/-0.37	3.2+/-1.70	4.55+/-2.89	

**Table 2.** Mean native and alien species richness and cover of *Humulus japonicus* per treatment and time.

Functional <i>absolute</i> distance	All censuses				Last census (August 2015)					
	df	Estimate	SS	<i>F</i> -value	Р	Estimate	SS	<i>F</i> -value	Р	
Lifeforms	5	-	0.442	1.749	0.146	-	0.116	0.296	0.908	
Plant height	1	-0.060	0.063	1.246	0.271	0.129	0.043	0.547	0.471	
SLA	1	-0.001	0.001	0.012	0.913	-0.016	0.138	1.756	0.205	
Seed mass	1	0.025	0.063	1.253	0.270	0.063	0.158	2.010	0.177	
LDMC	1	-0.000	0.003	0.059	0.810	-0.002	0.079	1.001	0.333	
Flowering onset	1	-0.061	0.319	6.313	0.016*	0.083	0.184	2.340	0.147	
Flowering duration	1	0.046	0.231	4.574	0.039*	-0.030	0.057	0.725	0.408	
Residuals	40		2.023				1.176			
Functional <i>relative</i> distance	df	Estimate	SS	<i>F</i> -value	Р	Estimate	SS	<i>F</i> -value	Р	
Lifeforms	5	-	0.607	2.430	0.052 (.)	-	0.145	0.419	0.828	
Plant height	1	0.042	0.026	0.514	0.477	-0.107	0.096	1.626	0.217	
SLA	1	-0.002	0.012	0.238	0.628	-0.011	0.254	4.305	0.051 (.)	
Seed mass	1	-0.005	0.003	0.059	0.810	-0.072	0.420	7.106	0.015*	
LDMC	1	0.000	0.018	0.356	0.554	0.002	0.160	2.705	0.116	
Flowering onset	1	0.043	0.213	4.265	0.045*	-0.068	0.125	2.118	0.161	
Flowering duration	1	0.039	0.374	7.478	0.009**	-0.016	0.000	0.001	0.972	
Residuals	40		1.998				1.037			

**Table 3.** Analysis of variance table of the effect of lifeform and functional distance between resident species and *Humulus japonicus* on species changes in relative frequency (RI<sub>Fr</sub>) for all the censuses and for the last census. Bold values show significant variables.