

IDENTIFICATION OF KEY PARAMETERS IN DYNAMIC WETTING AND DEWETTING PHENOMENA WITH MOLTEN POLYMERS FOR COMPOSITE PROCESSING

M F Pucci, Benoît Duchemin, M. Gomina, J. Breard

▶ To cite this version:

M F Pucci, Benoît Duchemin, M. Gomina, J. Breard. IDENTIFICATION OF KEY PARAMETERS IN DYNAMIC WETTING AND DEWETTING PHENOMENA WITH MOLTEN POLYMERS FOR COMPOSITE PROCESSING. THE 14TH INTERNATIONAL CONFERENCE ON FLOW PROCESSING IN COMPOSITE MATERIALS, May 2019, Luleå, Kulturens Hus, Sweden. 10.1186/s40192-015-0032-1. hal-02394157

HAL Id: hal-02394157 https://hal.science/hal-02394157v1

Submitted on 4 Dec 2019

HAL is a multi-disciplinary open access archive for the deposit and dissemination of scientific research documents, whether they are published or not. The documents may come from teaching and research institutions in France or abroad, or from public or private research centers. L'archive ouverte pluridisciplinaire **HAL**, est destinée au dépôt et à la diffusion de documents scientifiques de niveau recherche, publiés ou non, émanant des établissements d'enseignement et de recherche français ou étrangers, des laboratoires publics ou privés.

IDENTIFICATION OF KEY PARAMETERS IN DYNAMIC WETTING AND DEWETTING PHENOMENA WITH MOLTEN POLYMERS FOR COMPOSITE PROCESSING

M.F. Pucci^{1*}, B. Duchemin², M. Gomina¹, J. Bréard²

Normandie Univ, ENSICAEN, UNICAEN, CNRS, CRISMAT, 14000 Caen, France
Normandie Univ, UNIHAVRE, CNRS, LOMC, 76600 Le Havre, France
* current affiliation: C2MA Mines Alès, 6 avenue de Clavières 30319Alès, France corresponding author (monica.pucci@mines-ales.fr)

Keywords: dynamic wetting, capillary effects, molten polymers.

Introduction

The main current research interest in the field of composite materials consists in minimizing the environmental impact of both materials and manufacturing. Having a good control of (bio)composite manufacturing implies a good knowledge of wetting phenomena occurring during impregnation of (natural) fibres by thermoset or thermoplastic polymers. It is known that capillary effects, and particularly capillary parameters like molten polymer surface tension and fibre surface energy, play an important role on impregnation. These effects coupled with the viscous ones are dominant during composite manufacturing [1,2]. The visco-capillary balance in dynamic wetting can be described by a hydrodynamic approach. In the literature, the de Gennes and Cox-Voinov theories [3] were used to fit experimental data (obtained mainly by optical methods) of liquid drops spreading on model substrates at standard conditions (room temperature). This procedure is not suitable in the case of fibres wetted by molten polymers for composite applications. Moreover, the influence of temperature and polymer molecular weight still remain unknown. The aim of this study was to set an experimental procedure that can be applied to fibres and polymers to investigate wetting dynamic and identify physical parameters such as a slip length, that can be inserted into numerical models to predict flow process [4].

The experimental procedure was validated on cellulosic films with different liquids. Paraffin oils are totally wetting liquids and they were used in order to evaluate the influence of temperature on wetting dynamics. Polyethylene glycols (PEGs) are partially wetting liquids; they were used to evaluate the effect of molecular weights (*Mn*) on wetting dynamics of molten polymers. An independent characterisation of the solid and of the liquids was carried out as well as solid/liquid dynamic wetting tests. Hydrodynamic models were used to fit the dynamic contact angle data. The results are meaningful for a better understanding of the influence of temperature, viscosity and liquid molecular weight on the dynamic contact angles and on capillary phenomena existing during the impregnation of fibrous reinforcements in composite processing.


Materials and experimental methods

Cellulosic films, referenced as NatureFlexTM 23 NP and gracefully provided by Innovia Films, were used in this study. Films have a thickness of 23 µm and are manufactured from biodegradable cellulose, which is derived from wood pulp. In order to consider cellulosic films as model substrates, such as ideal smooth and chemically homogeneous surfaces, morphology and surface chemistry of films were analysed by atomic force microscopy (AFM), Fourier-transform infrared spectroscopy (FTIR) and Wide-angle X-ray diffraction (WAXD).

Liquids used in this study were two paraffin oils, named (1) and (2) and three PEGs with Mn = 1450, 3350 and 10000 g/mol. Rheological tests were carried out with a Physica MCR 501 rheometer from Anton Paar to measure viscosity as a function of temperature. A Krüss DSA100 tensiometer equipped with a thermalized syringe and chamber was used to measure surface tension as a function of temperature via the pendant drop method (Figure 1-left) and density via the sessile drop method.

A Krüss K100SF tensiometer with a temperature controller was used to perform dynamic wetting tests between the cellulosic films and all the liquids (Figure 1-right). Regarding paraffin oils, three temperatures were considered for dynamic tests: 25, 50 and 75°C. Dynamic wetting tests of PEGs were carried out at T=75°C. Different velocities were imposed on the films for liquid immersion

(wetting) and withdrawal (dewetting). This protocol produced dynamic contact angles for a large range of capillary numbers Ca.






Figure 1: Left: Pendant drop capture for surface tension measurement. Right: Immersion of a cellulosic film in a molten polymer at the K100SF tensiometer.

Results and discussion

It was found that hydrodynamic models fit quite well experimental results of advancing contact angles (θ_a) for paraffin oils at different temperatures as a function of capillary number above Ca $\approx 10^{-3}$ (Figure 2). Varying the temperature modifies both surface tension and viscosity, changing the capillary number regime. This temperature variation does not remarkably affect the slip length, which is therefore a characteristic of the liquid in this hydrodynamic approach. Furthermore, the experimental data follow a same trend at various temperatures. For molten PEG at T=75°C, different trends were obtained for different Mn. This result suggests that the slip length depends on the chain length, which in turn affects the dynamic wetting. These points will be detailed in the communication.

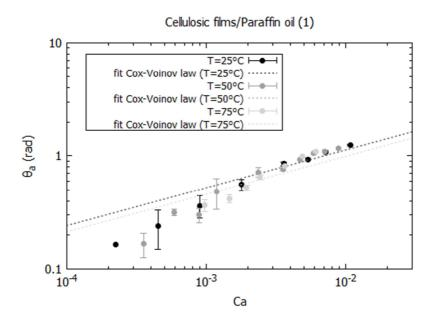


Figure 2: Advancing contact angles as a function of capillary number and fits according to the Cox-Voinov law.

References

- [1] J. Bréard, Y. Henzel, F. Trochu, R. Gauvin, Analysis of dynamic flows through porous media. Part I: Comparison between saturated and unsaturated flows in fibrous reinforcements. *Polymer Composites*, 24(3):391–408, 2003.
- [2] M.F. Pucci, P-J. Liotier, S. Drapier, Capillary effects on flax fibers—modification and characterization of the wetting dynamics. *Composites Part A: Applied Science and Manufacturing*, 77:257–265, 2015.
- [3] J. H. Snoeijer, B. Andreotti, Moving Contact Lines: Scales, Regimes, and Dynamical Transitions. *Annual Review of Fluid Mechanics*, 45:269–292, 2013.
- [4] M. Yeager, S. G. Advani, Numerical model of fiber wetting with finite resin volume. *Integrating Materials and Manufacturing Innovation*, 4:3, 2015 DOI 10.1186/s40192-015-0032-1.