

Creation of a control system for plasma delivery to increase determinism and robustness while processing using an ICP torch

Hui Zhou, Renaud Jourdain, Vincent Serantoni, Jose Endrino Armenteros,

Paul Shore

▶ To cite this version:

Hui Zhou, Renaud Jourdain, Vincent Serantoni, Jose Endrino Armenteros, Paul Shore. Creation of a control system for plasma delivery to increase determinism and robustness while processing using an ICP torch. 16th International Conference of the European Society for Precision Engineering and Nanotechnology, May 2016, Nottingham, United Kingdom. hal-02388782

HAL Id: hal-02388782 https://hal.science/hal-02388782

Submitted on 2 Dec 2019

HAL is a multi-disciplinary open access archive for the deposit and dissemination of scientific research documents, whether they are published or not. The documents may come from teaching and research institutions in France or abroad, or from public or private research centers. L'archive ouverte pluridisciplinaire **HAL**, est destinée au dépôt et à la diffusion de documents scientifiques de niveau recherche, publiés ou non, émanant des établissements d'enseignement et de recherche français ou étrangers, des laboratoires publics ou privés.

Creation of a control system for plasma delivery to increase determinism and robustness while processing using an ICP torch

Hui Zhou¹, Renaud Jourdain¹, Vincent Serantoni¹, Jose Endrino Armenteros², Paul Shore^{1, 3, 4}

¹Precision Engineering Institute, Cranfield University, UK

²Surface Engineering and Nanotechnology Institute, Cranfield University, UK

³Loxham Precision Ltd, UK

⁴Engineering Measurement Division, National Physical Laboratory, UK

Hui.Zhou@cranfield.ac.uk

Abstract

The Cranfield University Precision Engineering Institute team has created a unique plasma figuring capability to correct large optical surfaces at atmospheric pressure. In the context of ever increasing dimensions of optical components, there is a need for improving the robustness and securing the performance of our Plasma Delivery System (PDS). The current PDS is based on an inductive output L type RF circuit, Inductively Coupled Plasma (ICP) torch and computer numerically controlled (CNC) motion system. The combination of optical component surface areas and the nature of the sub-aperture plasma tool lead to significant processing duration. This atmospheric pressure processing environment is more cost-effective than vacuum chamber based ones which are often used by competitors. However it requires deep awareness and fine understanding of technologies used. Based on the knowledge acquired for the past eight years, we have created a smart control system for our unique PDS that equips a machine called Helios1200. This novel control system aims at securing the process determinism and assisting the machine operator by tuning some key electrical components of the RF network and monitoring some processing parameters. Furthermore, specific assistance is provided during the different phases of the plasma processing. This paper describes the main design aspects.

Inductively Coupled Plasma, RF generator, RF network

1. Plasma Figuring Technology

This work supports the development of the Plasma Figuring (PF) technology [1]. PF provides a unique rapid surface figuring capability for large optics. PF benefits from bespoke plasma tool and tool path algorithm. PF has been shown suitable to process silicon based materials.

At Cranfield University, there are two plasma figuring machines. They are called RAP300 [2] and Helios1200 [3] (Fig. 1). These machines combine plasma technology operating at atmospheric pressure and computer numerically controlled (CNC) motion systems. However the radio frequency (RF) plasma systems are different. RAP300 is equipped with a matching network RF network unlike Helios1200 that is equipped with a fixed match RF network [1].



Figure 1.RAP300 (left) and Helios1200 (right)

In each machine, a RF inductively coupled plasma (ICP) torch is used to atomize the reactive gas and create free radicals [1]. The combined torch, RF network, and signal generator will be named Plasma Delivery System (PDS) in this paper. The electrical designs of these two PDS are based on inductive output L type RF circuit. In Helios1200, a fixed match electrical design was chosen because this design enables to reduce the weight of the plasma torch assembly. Thus the axis of the CNC machine tool that drives the torch has better dynamic performances and consequently higher capability to correct complex surfaces. Here below the torch assembly and the electrical circuit (RF network) are displayed [5].

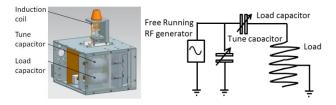


Figure 2. Torch assembly (left), inductive output L type RF circuit (right)

2. Research motivation

The aim of this project is to secure hundreds of processing hours for PF of metre scale surfaces. This aim will be reached by designing a novel control system to monitor and assist the PDS of Helios1200. Hereafter are detailed features that the control system does ensure.

2. Expected capability of the control system

The capability of the novel system is to control the impedances of the load of the PDS and monitor the reflected power of the RF signal generator.

The first capability will be secured through the modification of the torch assembly through the motorization of capacitors. Thus a certain degree of automation will be implemented in the PDS. The second capability will be secured by a micro controller, micro actuators, and sensors. This capability will enable to gather on-flight process information for diagnostic purposes.

Indeed, authors have identified the important features that are needed for the entire range of operations. Thus the novel features of the control system address plasma ignition, regular plasma delivery, and critical circumstances. These three phases are experienced during regular operations. Details and benefits of each phase are provided hereafter.

Plasma ignition phase is characterised by moderate RF signal power ~300W and tuning of the capacitors. Regular plasma delivery phase ~1.2kW is characterised by monitoring of various parameters such as reflected power, coolant temperature and gas temperature. Critical circumstance is a phase where un-expected events may occur. Shutting down of the PDS will be executed to preserve its integrity.

3. Novel approach for RF circuit design

3.1. Way to overcome the need for matching network

Matching network enables to tune the impedance of the loads. This load is typically made by coil, load capacitor, tune capacitor, and transmission line. The matching network maintains the plasma in stable condition. Thus temperature increase of the electrical components, environmental perturbations and process parameter variations cannot disturb critically the plasma created by the RF network. From a technical viewpoint, capacitors are motorized to tune the impedance of the load. However matching network systems are expensive, heavy and have moderate capability to quickly tune the load. These are the reasons for utilizing another load tuning system.

The PDS of Helios1200 does not use a matching network as described above. Helios1200 PDS was created based on fixed match RF circuit. Basically, fixed match are designed to fit tightly the type of load driven so there is only a unique frequency. Also, the frequency signal provided by free running RF generator [6] is swept across a well-defined range to reduce the reflected power (RP). This RP is known to damage critically the PDS [6].

The two RF electrical designs have got pros and cons. Fixed match PDS is faster to reduce the reflective and offer gain from weight and cost viewpoint. However, only matching network can reduce the RP down to zero when environmental conditions change strongly. Then our design combines the best features of these two RF network designs.

3.2. Proposed fixed match automation and control

Through the means of actuators, sensors, and micro controller, the impedance of the load will be adjusted by tuning the values of the capacitors (tune and load). Those capacitance values are intended to be changed using stepper motors mounted at the end of cylindrical vacuum capacitors. In addition, the free running RF signal generator will be used to determine finely and rapidly the optimum output frequency. Figure 3 illustrates the motorization of the capacitors.

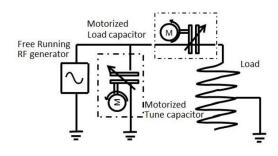


Figure 3. Motorized fixed match RF network

4. Result

Two technical aspects of the design work were completed: electrical and mechanical design (Fig. 4).

From an electrical viewpoint, the control system hardware is defined and secured. The control system will be programmed using an open-source language based on Arduino technology. That controller will manage inputs and outputs.

The mechanical design addressed capacitor motorization, shielding of the electrical components from electromagnetic fields, and securing the position of all sensors.

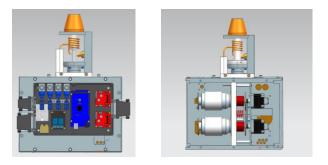


Figure 4. Electrical components (left), Mechanical components (right)

5. Conclusion

The design of the novel control system was completed. A pioneering approach is being explored to enhance the processing capability of plasma delivery systems used in CNC machine tools created for high-end optical fabrication. A highly reliable and deterministic plasma processing system is expected to satisfy the needs of ultra-precision applications. Next step will focus on the fabrication and testing of this control system.

References

- Jourdain R, Castelli M, Shore P, Sommer P and Proscia D 2013 Production Engineering 7(6) 665-673
- [2] O'Brien W 2011 PHD Internal document.
- [3] Jourdain R, Castelli M, Morantz P and Shore P 2012 SPIE,
- Photonics Europe **8430** 11-1 11-6
- [4] Jourdain R, Shore P, Proscia D and Subrahmanyan P 2009 JEOS conference Munich
- [5] Serantoni V, Jourdain R, Yu N, Shore P, Morantz P 2015 Internal document
- [6] www.comdel.com/optional-frequency-agile-tuning