

# **Optical Dark Rogue Wave**

Benoit Frisquet, Bertrand Kibler, Philippe Morin, Fabio Baronio, Matteo Conforti, Guy Millot, Stefan Wabnitz

# ▶ To cite this version:

Benoit Frisquet, Bertrand Kibler, Philippe Morin, Fabio Baronio, Matteo Conforti, et al.. Optical Dark Rogue Wave. Scientific Reports, 2016, 6 (1), 10.1038/srep20785 . hal-02387166

# HAL Id: hal-02387166 https://hal.science/hal-02387166

Submitted on 29 Nov 2019

**HAL** is a multi-disciplinary open access archive for the deposit and dissemination of scientific research documents, whether they are published or not. The documents may come from teaching and research institutions in France or abroad, or from public or private research centers. L'archive ouverte pluridisciplinaire **HAL**, est destinée au dépôt et à la diffusion de documents scientifiques de niveau recherche, publiés ou non, émanant des établissements d'enseignement et de recherche français ou étrangers, des laboratoires publics ou privés.

# **Optical Dark Rogue Wave**

Benoit Frisquet<sup>1</sup>, Bertrand Kibler<sup>1\*</sup>, Philippe Morin<sup>1</sup>, Fabio Baronio<sup>2</sup>, Matteo Conforti<sup>3</sup>, Guy Millot<sup>1</sup>, and Stefan Wabnitz<sup>2</sup>

<sup>1</sup>Laboratoire Interdisciplinaire Carnot de Bourgogne (ICB), UMR 6303 CNRS - Université de Bourgogne, F-21078 Dijon, France

<sup>2</sup>Department of Information Engineering, Università di Brescia, and INO-CNR, Brescia, Italy <sup>3</sup> PhLAM/IRCICA UMR 8523/USR 3380 CNRS - Université de Lille 1, F-59655 Villeneuve d'Ascq, France

\*bertrand.kibler@u-bourgogne.fr

# Abstract

Photonics enables to develop simple lab experiments that mimic water rogue wave generation phenomena, as well as relativistic gravitational effects such as event horizons, gravitational lensing and Hawking radiation. The basis for analog gravity experiments is light propagation through an effective moving medium obtained via the nonlinear response of the material. So far, analogue gravity kinematics was reproduced in scalar optical wave propagation test models. Multimode and spatiotemporal nonlinear interactions exhibit a rich spectrum of excitations, which may substantially expand the range of rogue wave phenomena, and lead to novel space-time analogies, for example with multi-particle interactions. By injecting two colliding and modulated waves with orthogonal states of polarization in a randomly birefringent telecommunication optical fiber, we provide the first experimental demonstration of an optical dark rogue wave. We also introduce the concept of multi-component analog gravity, whereby localized spatiotemporal horizons are associated with the dark rogue wave solution of the two-component nonlinear Schrödinger system.

During the last couple of decades, the study or rogue waves (also known as freak waves), which are high amplitude surface waves in open water, has attracted a great deal of attention since the first scientific measurement, by means of a laser beam, of an exceptionally large "Draupner wave" at an oil platform in the north sea on new year's day of 1995<sup>1</sup>. Although rogue waves are generally refereed to as giant waves of exceptional elevation, it is known to sailors that rogue waves are often accompanied by deep troughs or, as the nautical lore goes, "holes in the sea". In spite of the extensive studies, the mechanism at the origin of rogue waves remains to date largely unexplained. Yet, it is known that big waves form with greater regularity in ocean regions swept by powerful currents, e.g., the Agulhas around South Africa, the Kuroshio off Japan, the Gulf Stream off the eastern United States and in the famous Bermuda triangle. In these waters, surface waves meet currents running in the opposite direction. As a matter of fact, scientists who examined satellite images of the Agulhas current in the Indian Ocean recently revealed the formation of "eddies", or transient coherent whirlpools that remain intact for months<sup>2</sup>. These rogue waves have been renamed as oceanic black holes, since they represent the black holes of turbulence, and they are fully analog to photonic gravitational black holes<sup>2</sup>.

Quite remarkably, significant progress in our understanding of rogue wave formation has been

enabled in recent years by simple photonic test bench emulators, thanks to analog models based on laser beam propagation in optical fibers<sup>3-5</sup>. So far, optical rogue wave experiments have demonstrated different mechanisms for the generation of large amplitude transient optical waves, such as for example the Peregrine soliton<sup>6</sup>. In this work, we theoretically and experimentally consider the optical analog of crossing sea states, which is described by means of the coupled nonlinear Schrödinger equations (NLSEs)<sup>7-8</sup>. We provide what is, to our knowledge, the first experimental demonstration, by using standard telecom components and fiber, of the generation of an optical dark rogue wave (ODRW) that is a transient hole of light where the optical intensity is almost zero at its nadir.

The interest of our study extends beyond the field of rogue wave phenomena, as permits us to speculate an intriguing connection between optical rogue waves in fibers and analogue gravity models. In recent years, technological advances in the field of photonics have stimulated researchers to develop a few analogues of general relativistic gravitational phenomena within compact lab benches, thus evidencing observations of event horizons, gravitational lensing and Hawking radiation<sup>9-14</sup>. With the aim of gaining new insights into inaccessible astronomical objects, the implementation of such powerful tools remains a major challenge when studying the coupling between different gravitational features<sup>15</sup>. Previous experiments were based on the observation of light propagation through an effective moving medium or space flow, which is obtained by exploiting the intensity-dependent refractive index or Kerr effect, for example induced by a co-propagating optical pulse.

In fact, a high-power femtosecond optical pulse was previously launched in the anomalous dispersion regime of a photonic crystal fiber to form an optic soliton<sup>10</sup>. Such pulse generated, via cross-phase modulation, a time-varying refractive index shift, hence providing effective moving medium for the propagation of a frequency tunable cw probe beam that was injected at a widely different wavelength in the normal dispersion regime of the fiber. Dispersion engineering permits to match the group velocities of the soliton and the probe, so that the probe is slightly slower (or faster) than the pulse. When a collision with either the leading edge (trailing edge) of the pulse occurs, the cw probe experiences a frequency shift towards the red (blue). This leads to probe acceleration (slowing down), until a full matching of the pulse and probe group velocities is reached, which corresponds to reaching "points of no return" – probe light cannot cross the pulse and an event horizon is thus realized. Although purely classical, such effect can be interpreted as mimicking the kinematics of light at a black hole or a white hole optical event horizon, respectively<sup>10,12</sup> (see Fig. 1b-c). Moreover, the collision between optical solitons and dispersive waves at event horizons has also been recently proposed as a possible mechanism for the generation of rogue wave events<sup>16-17</sup>.

A complementary and fully equivalent description of the temporal collision between the soliton pulse and the cw seed may be provided in the frequency domain. The permanent red and blue frequency shifts of the probe wave that occur at the black and white hole horizons correspond to the frequency conversion of the probe beam into an idler wave<sup>14</sup>. Recent experiments have further demonstrated that it is not necessary to use high power femtosecond pulse sources to induce the time localized refractive index perturbations that provide the effective flowing medium for the probe<sup>14</sup>. In fact, a mode-locked short pulse laser source emits a frequency comb in the Fourier domain. An equivalent frequency comb may thus be dynamically generated along the fiber via cascaded four-wave mixing, by simply launching two intense discrete cw pumps at the fiber input<sup>14</sup>. In this way analog event horizon phenomena can be reproduced by means of fiber optics telecom equipment.

So far, analogue gravity kinematics was limited to scalar optical wave propagation test

models. On the other hand, there is currently much interest in the study of multimode nonlinear optical effects<sup>18</sup>. Complex nonlinear mode coupling interactions exhibit a much richer spectrum of excitations with respect to the scalar case, thus potentially expanding the range of space-time analogies, for example to the case of multi-particle interactions and quantum gravity<sup>19</sup>.

In this work, we introduce the concept of multi-component analog gravity, by exploiting the nonlinear polarization interaction of light beams in a randomly birefringent telecommunication optical fiber. We point out that the generation of spatiotemporal localized event horizons is associated with the sudden emergence (and disappearance) of the ODRW solution of the coupled NLSEs. Our results may provide important physical insights in the phenomenology of other implementations of analog gravity models, e.g., in condensed matter physics and hydrodynamics<sup>19-25</sup>.

To gain a simple intuition of the physical mechanism leading to multicomponent horizons in optical fibers, let us consider the following reasoning. As it is well known, if a light pulse propagates through a normally dispersive medium, its higher frequency components travel slower than its lower frequency components. Therefore the instantaneous frequency grows larger with time across the pulse profile. Moreover, if two pulses are injected in the fiber with different carrier frequencies, the high frequency pulse will travel with a slower group velocity with respect to the low frequency pulse. Suppose that the two frequency-shifted pulses are injected along orthogonal state of polarizations (SOPs). Optical fibers have the remarkable property that, if the relative frequency shift is sufficiently low, the two pulses maintain well their orthogonality along the entire propagation length, even though the local fiber birefringence varies randomly along the propagation distance and in time. In a spatially rotating frame of reference such that the fast linear evolution of the SOP along the fiber is removed, the two pulses represent linearly uncoupled propagation channels, where light moves at different speeds.

By using a reference frame travelling with the average of the velocities of the two polarization channels, the situation is completely analogous to the flow of water in two oppositely directed currents<sup>7-8</sup>. Now as the optical intensity of the pulses grows larger, the optical Kerr effect leads to a power-dependent contribution to the fiber refractive index. This induces an instantaneous frequency shift or chirp across the intensity profile of the pulses, hence, in combination with dispersion, to a temporal advance or retardation of the pulse fronts with respect to the average group velocity (which is zero in the travelling frame). Ultimately, this leads to light stopping at well-defined event horizons that surround a space-time localized ODRW as summarized in Fig. 1. In hydrodynamics, this situation corresponds to the growth of the crest or the deepening of the trough of a mass of water, as a result of a non-uniform water wave velocity profile and nonlinear wave propagation<sup>7-8</sup>. Quite remarkably, the nonlinear fiber optics situation is completely analogous to the propagation of two-component Bose-Einstein condensates and water waves, which also may lead to the formation of black or white hole horizons<sup>19-23</sup>.

Note that, in contrast with earlier fiber optics experiments on analog event horizons<sup>10,14</sup>, in our case there is no soliton-induced black hole or white hole horizon experienced by a probe pulse. On the contrary, a dark rogue wave is formed from the polarization modulation instability (PMI) of the two input orthogonally polarized and frequency shifted cws. Yet, quite strikingly, we find that the ODRW may be associated with the presence of ephemeral (or spatiotemporal localized) event horizons.

### Results

Two-component Manakov system. The growth of temporal patterns such as bright solitons<sup>26</sup> and

rogue waves<sup>3-6</sup> from a cw background is activated in optical fibers by the MI process. In the normal dispersion regime (which corresponds to the shallow water regime in hydrodynamics), there is no MI for scalar waves. However the nonlinear wave coupling among the two orthogonal polarization modes may still lead to the MI of an intense cw field. In telecommunication fibers with a random variation of the local axes of the fiber, it is possible to average out the local fast variation of the birefringence in order to describe nonlinear pulse propagation effects<sup>27</sup>. This leads to the integrable, incoherently coupled NLSEs, also known as Manakov equations<sup>28</sup>. The propagation of two orthogonally polarized optical pump waves at a relative frequency offset, say,  $\Delta = \Delta \omega/2\pi$ , is described by the two-component Manakov system

$$i\frac{\partial U}{\partial z} + i\frac{\delta}{2}\frac{\partial U}{\partial t} - \frac{\beta_2}{2}\frac{\partial^2 U}{\partial t^2} + \gamma(|U|^2 + |V|^2)U = 0$$
(1)
$$i\frac{\partial V}{\partial z} - i\frac{\delta}{2}\frac{\partial V}{\partial t} - \frac{\beta_2}{2}\frac{\partial^2 V}{\partial t^2} + \gamma(|U|^2 + |V|^2)V = 0$$

Here z and t denote the propagation distance and retarded time (in a frame travelling at the group-velocity evaluated at the central carrier frequency  $\omega_0$ ) coordinates; U and V are the complex slowly varying amplitudes of the two pump waves at frequencies  $\omega_{u,v} = \omega_0 \pm \pi \Delta$ , respectively, and  $\delta$  is associated with their group-velocity mismatch (GVM) owing to normal group-velocity dispersion. In fact, the U (V) pump is a slow (fast) wave with respect to waves at the carrier frequency  $\omega_0$ ,  $\beta_2$  and  $\gamma$  are the group-velocity dispersion and the effective Kerr nonlinear coefficient at frequency  $\omega_0$ , respectively. As discussed in the Supplementary Section, whenever two cws with different carrier frequencies and orthogonal SOPs are injected in a fiber, they are subject to polarization MI (PMI)<sup>29</sup>. As we shall demonstrate here, the evolution of PMI may lead to the creation of an ODRW (see Fig. 1a).

**Polarization rogue wave.** The variation of optical power and phase with time and space coordinates for the two orthogonally polarized, frequency-shifted waves composing a ODRW solution of the Manakov system is illustrated in Fig. 2. As can be seen, the power of both waves exhibits a sudden and isolated dip all the way down to almost zero (see panels (a-d)). Dark rogue wave solutions have a simple analytic representation as the ratio between two polynomials (see Supplementary Section), which can be obtained by the Darboux dressing method based on the inverse scattering transform formalism<sup>29</sup>. Panels (e-g) in Fig. 2 show the time dependence of power, instantaneous frequency (or chirp) and frequency spectrum in both polarizations at the point where quasi-zero intensity is reached. Panel (f) shows that short-lived, very large frequency shifts (with ~3 THz amplitude, and with opposite signs for the two polarization modes) occur at the center of the ODRW. Note that the power spectrum of the high and low frequency waves down-shifts or up-shifts its center of mass, respectively, as shown in Fig. 2(g).

Figure 3 provides the plot of the instantaneous (or local) light velocity  $\Delta v_g(z,t)$  in each axis of polarization of the ODRW, as a function of propagation distance z. The velocity  $\Delta v_g$  is obtained as the sum of the constant linear group velocity at the frequency of each pump wave, and the local phase velocity induced by the intensity-dependent phase shift. As it can be seen, in each polarization around the notch where the light intensity is close to zero, there is a localized event horizon in space-time (black curves), where indeed light is slowed down and reaches the zero

speed (or  $\Delta v_g = v_{gh} = 0$ ). Note that the zero velocity horizons encircle the minimum intensity point at the middle of the notch. For the U polarization, away from the ODRW the light speed is negative, and equal to its linear value  $\Delta v_g = -2/\delta$ . When approaching the event horizon from the outside of the notch, the high-frequency (slow) wave with amplitude U is frequency down (or red) shifted, thus experiencing a speed boost or acceleration until it stands still as the horizon is reached (in the average group velocity reference frame). A transient black hole event horizon (a region in space time that light cannot cross) is thus formed. Similarly, for the low-frequency (fast) wave V, away from the ODRW the light speed is positive, and equal to its linear value  $\Delta v_g = 2/\delta$ . As the event horizon is approached from the outside, the intensity dependent frequency up (or blue) shift leads to a light slowing down, until a white hole event horizon results, where again light stands still. Remarkably, Fig.3 also shows that inside the intensity notch in regions encircled by the horizons, the local light speed is positive for the U polarization and negative for the V polarization. Still, as the event horizons are approached from the inside of the notch, light stops and cannot exit from the hole. See Supplementary Section for more details about the analysis of emergence of event horizons as a function of the ODRW features.

Differently with the case of bright-pulse or soliton induced event horizons<sup>10</sup>, here the horizons are spatiotemporal localized curves, which surround the intensity notch of the ODRW (see Fig.3). Therefore the red and blue frequency shifts that are observed at the ODRW event horizons are of transient character, and they fully disappear after the ODRW has vanished (for better overview of the full wave kinematics, see also the spectrogram evolution for both polarization modes along propagation in the supplementary video).

**Experimental setup.** We used the experimental configuration of Fig. 4 for creating a ODRW of light in the optical fiber. The two colliding cws (red and green lines) were provided by wavelength-division-multiplexed, orthogonally polarized diode laser pumps. To induce the initial intensity perturbations, we used an electro-optic modulator (i.e., seeding stage). The orthogonal, frequency-shifted and modulated pumps were amplified and injected in a 3 km long standard telecommunication fiber with normal chromatic dispersion, and very low polarization mode dispersion. The last condition is important to guarantee the strong linear polarization mixing that is necessary to derive the Manakov system. For further details about the experimental setup, see the Methods section. To generate an optical ODRW, it is necessary that the input modulation breaks the stability of the orthogonal polarization waves. The stability analysis of Manakov system (see Supplementary Section) leads to the small-signal sideband gain shown in Fig. S1a: when the total pump power P grows larger than a certain critical value P=P<sub>0</sub>, the band of unstable sideband frequency shifts extends from the pump spacing down to zero. Correspondingly, perturbations with an arbitrarily low frequency still experience exponential gain, albeit at progressively lower rates. It turns out that it is precisely such condition that enables the growth of an isolated ODRW  $^{30}$ . In our experiments, the initial modulation frequency (35 GHz) was chosen to be half of the value which leads to peak PMI gain. This choice stems from the trade-off of imposing the slowest modulation on the one side, while still having sufficient sideband gain to observe the emergence of the ODRW within the available fiber length. The fiber length was also limited by the requirement that fiber losses have no impact on wave dynamics.

**Experimental results.** To validate the use of the Manakov system, first we carried out an extensive analysis of spontaneous (i.e., quantum-noise induced) PMI in the fiber. Experimental spectra showing the emergence of noise sidebands, which agree quantitatively well with the

predictions of the linear stability analysis, are shown in the Supplementary Section. When the modulating signal is present, the nonlinear reshaping of the counter-propagating (in a reference frame which travels with the average group velocity of the two pumps) waves leads to the generation of a time periodic train of black intensity notches, as shown in the numerical intensity plots of Fig. 5a,b. Quite remarkably, Fig. 5c,d show that each of the generated notches closely matches the shape of a single, isolated ODRW which corresponds to the exact solution (see also Fig. 5e,f). This is clearly confirmed by the experimental results of Fig. 6: here we compare input and output (after 3 km of optical fiber) intensities and power spectra from the experiments with an input periodic intensity modulation, with the corresponding analytical ODRW solutions. As can be seen, an excellent quantitative agreement (with no adjustable parameters) is obtained between theory and experiments both in the time and in the frequency domains. Only slight discrepancies appear due to the non-ideal initial conditions used for the generation of the ODRW. The observed spectral asymmetry provides a clear signature of strong nonlinear chirping which prevents light from exiting the dip of the hole.

In addition to Fig. 6 showing the comparison between experimental results and the corresponding analytical black hole solution for each of the polarization modes, Fig. 7 reports the comparison for the sum of optical intensities of both polarization modes. Panel (a) highlights the temporal symmetry during the evolution of the total intensity of the ODRW along propagation distance, which reveals a constant average group velocity. As can be seen in panels (b) and (c), both temporal and spectral profiles of the total optical intensity at the dark rogue wave center are symmetric. The observed spectral symmetry provides a clear signature of an effective event horizon, formed by coupled black-and white-hole horizons. The sum of optical intensities of both polarization modes can be considered as the global physical picture of the dark rogue wave.

# Discussion

In summary, by using standard telecom components we have been able to provide the first experimental observation of an optical dark rogue wave, that is, a spatio-temporal localized hole of light that becomes nearly black at its middle. This result opens the way to the challenging frontier of rogue wave research on multi-component wave systems. For example, consider two interacting Bose-Einstein condensates, which are described by a pair of Gross-Pitaevskii equations formally identical to the Manakov system (1). The two component coupled NLSEs (1) are also obtained in oceanography as a result of the crossing of two opposite currents, which may lead to controlled water-tank based experimental demonstration of water black holes.

The dark rogue wave suggests us to the possibility to introduce a multi-component analog model for describing the light kinematics around gravitation-induced black or white holes. The two polarization components of the ODRW could provide the optical analogs of gravitational black or white holes, originating from fiber nonlinearity-induced horizons experienced by colliding and orthogonally polarized modulated wavefronts. The light wave kinematics of the ODRW exhibits a fundamental difference with respect to the soliton induced horizons which have been investigated before. Indeed, black and white hole horizons are localized both in time and in space, as they are inherently linked with the transient appearance and disappearance of the ODRW, and not with a space stationary object such as an optical (bright or dark) soliton. Hence, in stark contrast with soliton-induced horizons that lead to permanent frequency conversions of probe beams, the red and blue frequency shifts that are associated with the ODRW event horizons are of purely ephemeral

character: they appear from nowhere and disappear without leaving a trace, just as the rogue wave does. Finally, note that the spontaneous creation of photon pairs induced by PMI amplification of quantum noise (as discussed in details in part 1 of the Supplementary section), which unavoidably accompanies the process of ODRW generation induced by the input signal seed, could lead to the study of the optical analog of Hawking radiation. Although the ODRW is an ephemeral wave structure, the amplification of quantum noise is not, hence Hawking radiation will persist even after the disappearance of the ODRW. The rigorous investigation of the analogy between ODRWs and gravitational black or white holes, as well as the generation of optical Hawking radiation, is beyond the scope of the present paper and is left for further work.

## Methods

**Experiments.** The two pump waves were superposed with a polarization maintaining fiber optical coupler with a 50:50 coupling ratio. An intensity modulator (EOM1) driven by a 35-GHz RF clock is used to generate sidebands on either side of both pumps. An erbium-doped fiber amplifier (EDFA1) is used to compensate the insertion loss introduced by the electro-optic modulator. The sinusoidal perturbation on each pump with adjustable frequency and amplitude then seeds the PMI process. Here the perturbation frequency was chosen to be half the peak PMI gain for the following two-pump system: 100 GHz-frequency spacing and 2.5W total input power. The perturbation amplitude of the continuous-wave field was set to  $\varepsilon = 0.16$  in order to observe the optical black hole breather at precisely 3-km in our fiber with the available pump power. In order to reach the required peak power in our experiments, we temporally carved both pump waves thanks to an electro-optic modulator (EOM2) driven by a pseudo-random binary sequence generator. More precisely, 100-ns square pulse trains were generated with a duty cycle of 1:10 and then amplified (EOM2). Such pulses provide a quasi-cw background condition since the pulse duration is about four orders of magnitude larger than both the spontaneous and the induced modulation period. Moreover, to suppress stimulated Brillouin scattering (SBS) that may occur in the optical fiber, a phase modulator (EOM3) was inserted into the setup so as to increase the spectral linewidth of the two pump waves. The phase modulator was driven by a 67-MHz RF signal, thus enabling us to work at relatively high pump powers, still being far below the SBS threshold. The two pump waves were spectrally separated by means of a programmable optical filter (DEMUX). A pair of polarization controllers (PCs) allowed us to obtain two pumps with orthogonal linear states of polarization. The pumps were finally recombined after their independent amplification by high power erbium-doped fiber amplifiers (EDFA3&4) and before injection into the optical fiber. The optical fiber used in our experiment was a reverse-TrueWave fiber with a chromatic dispersion of -14 ps/nm/km, a nonlinear coefficient  $\gamma$ =2.4W<sup>-1</sup>.km<sup>-1</sup> and an attenuation of 0.25 dB/km at  $\lambda_0 = 1554.7$  nm. This fiber has a very low PMD equal to 0.017 ps.km<sup>-</sup> <sup>1/2</sup>. Two fiber segments were used in our experiments. A 3 km-long-segment was used to generate the ODRW (main manuscript). A longer segment of 5 km was also used to validate the use of the Manakov model by analyzing the spontaneous PMI (supplementary information). At the fiber output, a polarization beam splitter (PBS) selects the output light propagating in the two orthogonal linear polarizations. The resulting waves were simultaneously analyzed both in the spectral and temporal domain by means of an optical spectrum analyzers (OSA) and an optical sampling oscilloscope (OSO). Spectral measurements (Yokogawa - AQ6370 OSA) were carried out with 0.02 nm resolution bandwidth and the optical sampling oscilloscope (Picosolve PSO-101)

had 0.8 ps resolution. The orthogonal polarization states were continuously tracked before injection into the fiber thanks to power measurements after their separation into a polarization beam splitter. We performed cut-back measurements (not shown here) to verify the kinematics of the ODRW generation and disappearance at distances before and after the point (3 km) where the black and white hole horizons are formed.

**Theoretical solution and numerical simulation.** The ODRW solution of the Manakov system which is presented in the Supplementary Section is depicted in Figs. 2 and 3 by using a total pump power P = 1.9 W, a pump spacing equal to 100 GHz, and fiber parameters given above. Figures 5-7 and S2 report a similar theoretical solution but using the pump power used in the experiments (P = 2.5 W). The Manakov equations were numerically solved by using split-step Fourier method<sup>26</sup>. The simulation shown in Fig. 5 considered the experimental input conditions, namely, a weakly modulated continuous-wave field with modulation frequency and depth corresponding to experiment. The numerical results in Fig. S1b,c also included fiber loss and a -70 dB noise background to model the effect of the EDFA.

#### Author contributions

B.F., B.K., and P.M. conceived, designed and performed the experiments. The development of analytical tools and simulations was carried out by B.F., B.K., F.B., M.C., G.M., and S.W. All authors participated in the analysis and interpretation of the results and the writing of the paper.

### **Additional Information**

Competing financial interests: The authors declare no competing financial interests.

#### Acknowledgements

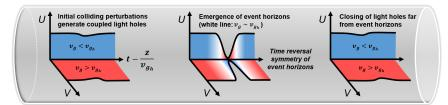
The authors thank J. Fatome for comments and advice on light polarization issues during the experimental work. The authors gratefully acknowledge support from the Italian Ministry of University and Research (MIUR, Project Nb. 2012BFNWZ2), from the French National Research Agency (Grants No. ANR-12-BS04-0011 OPTIROC and No. ANR-14-ACHN-0014 NoAWE), the Labex ACTION program (contract ANR-11-LABX-0001-01), and the iXCore Foundation.

#### References

- S. Haver, "Freak wave event at Draupner jacket January 1 1995", *Statoil, Tech. Rep.* PTT-KU-MA (2003).
- [2] G. Haller and F.J. Beron-Vera, "Coherent Lagrangian vortices: the black holes of turbulence," J. of Fluid Mechanics 731, R4 (2013).
- [3] D. R. Solli, C. Ropers, P. Koonath and B. Jalali, "Optical rogue waves," Nature 450, 1054-1057 (2007).
- [4] M. Onorato, S. Residori, U. Bortolozzo, A. Montina, and F.T. Arecchi, "Rogue waves and their generating mechanisms in different physical contexts," *Phys. Reports* 528, 47-89 (2013).
- [5] J. M. Dudley, F. Dias, M. Erkintalo, and G. Genty, "Instabilities, breathers and rogue waves in optics," *Nat. Photon.* 8, 755-764 (2014).
- [6] B. Kibler, J. Fatome, C. Finot, G. Millot, F. Dias, G. Genty, N. Akhmediev, and J. M. Dudley, "The Peregrine soliton in nonlinear fibre optics," *Nat. Phys.* 6, 790–795 (2010).

- [7] M. Onorato, A. R. Osborne, and M. Serio, "Modulational Instability in Crossing Sea States: A Possible Mechanism for the Formation of Freak Waves," *Phys. Rev. Lett.* 96, 014503 (2006).
- [8] M. Onorato, D. Proment, A. Toffoli, "Freak waves in crossing seas," *Eur. Phys. J. Special Topics* 185, pp 45-55 (2010).
- [9] The power of analogies. *Nat. Photon.* 8, 1 (2014).
- [10] T. G. Philbin, C. Kuklewicz, S. Robertson, S. Hill, F. König, and U. Leonhardt, "Fiber optic analog of the event horizon", *Science* **319**, 1367 (2008).
- [11] F. Belgiorno, S. L. Cacciatori, M. Clerici, V. Gorini, G. Ortenzi, L. Rizzi, E. Rubino, V. G. Sala, and D. Faccio, "Hawking radiation from ultrashort laser pulse filaments", *Phys. Rev. Lett.* 105, 203901 (2010).
- [12] D. Faccio, "Laser pulse analogues for gravity and analogue Hawking radiation", Contemporary Physics 53, 97-112 (2012).
- [13] C. Sheng, H. Liu, Y. Wang, S. N. Zhu, and D. A. Genov, "Trapping light by mimicking gravitational lensing," *Nat. Photon.* 7, 902–906 (2013).
- [14] K. E. Webb, M. Erkintalo, Y. Xu, N. G. R. Broderick, J. M. Dudley, G. Genty, and S. G. Murdoch, "Nonlinear optics of fibre event horizons," *Nat. Comm.* 5, 4969 (2014).
- [15] D. Faccio, T. Arane, M. Lamperti and U. Leonhardt, "Optical black hole lasers", *Class. Quantum Grav.* 29, 224009 (2012).
- [16] A. Demircan, S. Amiranashvili, C. Brée, C. Mahnke, F. Mitschke, and G. Steinmeyer, "Rogue events in the group velocity horizon" *Scient.Reports* 2, 00850 (2012).
- [17] A. Demircan, S. Amiranashvili, C. Brée, C. Mahnke, F. Mitschke, and G. Steinmeyer, "Rogue wave formation by accelerated solitons at an optical event horizon," *Appl. Phys. B* 115, 343-354 (2014).
- [18] L. G. Wright, D. N. Christodoulides, and F. W. Wise, "Controllable spatiotemporal nonlinear effects in multimode fibres," *Nat. Photon.* 9, 306 (2015)
- [19] S. Liberati, M. Visser and S. Weinfurtner, "Analogue quantum gravity phenomenology from a two-component Bose–Einstein condensate," *Class. Quantum Grav.* 23, 3129–3154 (2006).
- [20] L. J. Garay, J. R. Anglin, J. I. Cirac, and P. Zoller, "Sonic Analog of Gravitational Black Holes in Bose-Einstein Condensates," *Phys. Rev. Lett.* 85, 4643-4647 (2000)
- [21] P. G. Kevrekidis, D. J. Frantzeskakis, and R. Carretero-Gonzalez, *Emergent Nonlinear Phenomena in Bose-Einstein Condensates*, (Springer-Verlag, Berlin, 2008).
- [22] P.-E. Larré and N. Pavloff, "Hawking radiation in a two-component Bose-Einstein condensate," Europhysics Letters 103, 60001 (2013).
- [23] J. Steinhauer, "Observation of self-amplifying Hawking radiation in an analogue black-hole laser," *Nat. Phys.* 10, 864-869 (2014).
- [24] G. Rousseaux, C. Mathis, P. Maïssa, T. G. Philbin, and U. Leonhardt, "Observation of negative-frequency waves in a water tank: a classical analogue to the Hawking effect?" *New J. Phys.* 10 053015 (2008).
- [25] W. G. Unruh, "Has Hawking Radiation Been Measured?" Found. Phys. 44, 532-545 (2014).
- [26] G. P. Agrawal, Nonlinear Fiber Optics. Fifth Edition (Academic Press, 2013).
- [27] P. K. A. Wai and C. R. Menyuk, "Polarization mode dispersion, decorrelation, and diffusion in optical fibers with randomly varying birefringence," J. Lightwave Technol. 14, 148-157 (1996).
- [28] S. V. Manakov, "On the theory of two dimensional stationary self-focusing of electromagnetic waves," Sov. Phys. JETP 38, 248-253 (1974).

- [29] F. Baronio, M. Conforti, A. Degasperis, S. Lombardo, M. Onorato, and S. Wabnitz, "Vector rogue waves and baseband modulation instability in the defocusing regime," *Phys. Rev. Lett.* **113**, 034101 (2014).
- [30] F. Baronio, S. Chen, P. Grelu, S. Wabnitz, and M. Conforti "Baseband modulation instability as the origin of rogue waves," *Phys. Rev. A* **91**, 033804 (2015).



(a) Emergence of vector optical black hole rogue wave

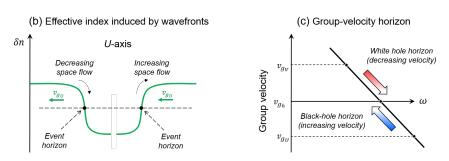


Figure 1 | Illustration of the optical ODRW solution of the vector nonlinear fiber-analog system. **a**, Evolution of the temporal wave profiles in the two propagation channels (orthogonal polarizations U and V) of the optical fiber, plotted in a reference frame moving with the group velocity at horizon. **b**, Event horizons generated in the propagation channel U in analogy to the flowing river of space in astrophysical black and white holes<sup>12</sup>. The gradient of the gravitational field across the horizons is connected to the gradient of the refractive index induced by orthogonally polarized modulated wavefronts. **c**, Corresponding laboratory-frame group velocity plotted as a function of frequency, U and V exhibit group velocities with opposite signs relative to the group velocity at horizon.

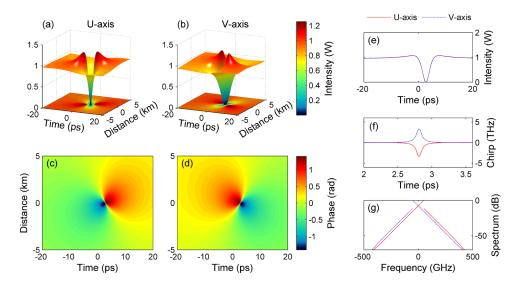


Figure 2 | ODRW solution of the vector NLSE in the normal dispersion regime. **a,b**, 3D and contour plots showing the dependence of optical power on time and propagation distance in the U and V polarization modes (note that distance of light hole center is arbitrarily shifted at origin). **c,d**, Contour plots of the phase in both polarization modes. **e**, Time dependence of power in each polarization at z=0, showing that zero intensity is reached at t near 2.8 ps. **f**, Associated instantaneous chirp or frequency shift with opposite sign in each polarization. **g**, Corresponding asymmetric power spectrum of the field in each of the two polarization modes.

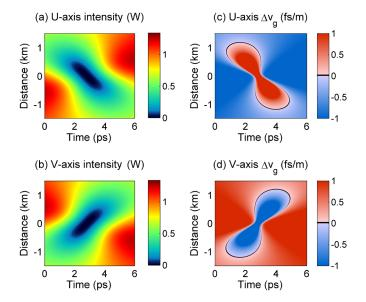


Figure 3 | Left column: intensity of orthogonal U and V components of ODRW solution of the vector NLSE in the normal dispersion regime for the pump power P = 1.9 W; Right column: corresponding plot of the instantaneous or local light velocity  $\Delta v_g$  versus propagation distance, showing that there is a localized event horizon in space time (black curve) defined by the condition  $\Delta v_g=0$ , where indeed light is slowed down and reaches the zero speed. Note that the value range of color-bars is arbitrarily restricted to the range [-1,1] to better highlight the event horizon curve.

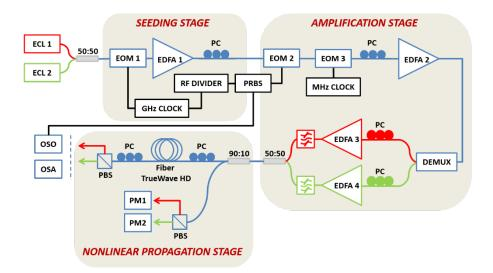


Figure 4 | Experimental setup, red and green lines depict the two wavelength-division-multiplexed and orthogonally polarized pumps. ECL: external-cavity diode laser; 50/50 & 90:10: fiber couplers; EOM: (intensity or phase) electro-optic modulator; EDFA: Erbium doped fiber amplifier; PRBS: pseudo-random binary sequence generator; PC: polarization controller; PM: power-meter; OSO: optical sampling oscilloscope; OSA: optical spectrum analyzer.

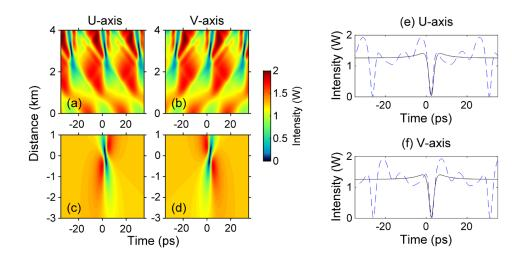


Figure 5 | Contour plots of optical intensity in orthogonal polarization modes. **a**,**b**, numerical solutions showing the generation a periodic train of optical black holes from an initially temporally modulated background (note that distance of light hole center is arbitrarily shifted at origin). **c**,**d**, Exact solution of an isolated black hole. **e**,**f**, Comparison of temporal intensity profiles obtained in the previous panels at black hole centers.

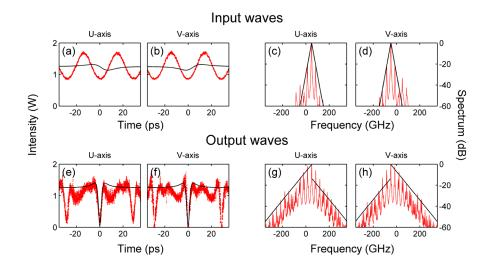


Figure 6 | Experimental observation of the optical ORRW. **a,b**, Temporal profiles of power in the U and V polarization modes at the fiber input (red solid traces). **c,d**, Power spectra at the fiber input. **e,f**, Output intensities after 3 km of optical fiber. **g,h**, Power spectra at the fiber output. Solid black lines represent the analytical black hole solution.

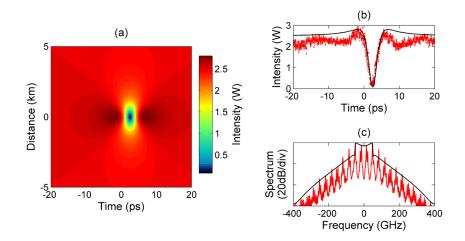


Figure 7 | **a**, Contour plot of the total intensity of the ODRW solution, note that distance of black hole center is arbitrarily shifted at origin. **b**,**c**, Comparison between analytical (black lines) and experimental results (red lines) at the optical ODRW center in both time and spectral domains, respectively.