

Metronomic Chemotherapy for Children in Low- and Middle-Income Countries: Survey of Current Practices and Opinions of Pediatric Oncologists

Gabriel Revon-Rivière, Shripad Banavali, Laila Heississen, Wendy Gomez Garcia, Babak Abdolkarimi, Manickavallie Vaithilingum, Chi-Kong Li, Ping Chung Leung, Prabhat Malik, Eddy Pasquier, et al.

▶ To cite this version:

Gabriel Revon-Rivière, Shripad Banavali, Laila Heississen, Wendy Gomez Garcia, Babak Abdolkarimi, et al.. Metronomic Chemotherapy for Children in Low- and Middle-Income Countries: Survey of Current Practices and Opinions of Pediatric Oncologists. Journal of Global Oncology, 2019, 5, pp.1-8. $10.1200/\mathrm{JGO}.18.00244$. hal-02366469

HAL Id: hal-02366469

https://hal.science/hal-02366469

Submitted on 20 Apr 2020

HAL is a multi-disciplinary open access archive for the deposit and dissemination of scientific research documents, whether they are published or not. The documents may come from teaching and research institutions in France or abroad, or from public or private research centers.

L'archive ouverte pluridisciplinaire **HAL**, est destinée au dépôt et à la diffusion de documents scientifiques de niveau recherche, publiés ou non, émanant des établissements d'enseignement et de recherche français ou étrangers, des laboratoires publics ou privés.

Metronomic Chemotherapy for Children in Lowand Middle-Income Countries: Survey of Current **Practices and Opinions of Pediatric Oncologists**

Gabriel Revon-Rivière, MD1; Shripad Banavali, MD, PhD2,3,4; Laila Heississen, MD2,5; Wendy Gomez Garcia, MD2,6; Babak Abdolkarimi, MD2,7; Manickavallie Vaithilingum, MD2,8; Chi-Kong Li, MD2,9; Ping Chung Leung, MD, PhD2,10; Prabhat Malik, MD, DM^{2,11}; Eddy Pasquier, PhD^{2,12}; Sidnei Epelman, MD^{2,13}; Guillermo Chantada, MD, PhD^{2,14}; and Nicolas André, MD, PhD1,2,12

PURPOSE Low- and middle-income countries (LMICs) experience the burden of 80% of new childhood cancer cases worldwide, with cure rates as low as 10% in some countries. Metronomics combines frequent administrations of low-dose chemotherapy with drug repurposing, which consists of using already-approved drugs for new medical applications. With wide availability, limited costs, and little infrastructure needs, metronomics can be part of constraint-adapted regimens in these resource-limited settings—with the understanding that metronomics shall not be a substitute for standard treatments when available and doable. Our study aims to describe the experience, practices, opinions, and needs in metronomics of physicians working in LMICs.

METHODS An online questionnaire was sent to more than 1,200 physicians in pediatric oncology networks in LMICs. Items included the type of center, physician's demographics, experience in pediatric oncology, and experience with current knowledge of metronomics. Opinions and perspectives were explored using multipleanswer and open questions.

RESULTS Of physicians, 17% responded. Of respondents, 54.9% declared that they had already used a metronomic regimen. The most frequently cited repositioned drugs were celecoxib (44%) followed by propranolol and valproic acid (17%). Respondents highlighted the advantages of outpatient use (20%) and expected low toxicity (24%). In considering the drawbacks of metronomics, 47% of responses highlighted the lack of scientific evidence or guidelines, 33% the availability or affordability of drugs, and 18% the problem of acceptance or compliance. Of physicians, 79% believed that use of metronomics will spread in LMICs in the near future and 98% of them were willing to participate in international metronomic protocols or registries.

CONCLUSION Metronomics is already used in LMICs and is a potential answer to unmet needs in pediatric oncology. There is room for improvement in the availability of drugs and a necessity to develop collaborative protocols and research to generate level A evidence.

J Global Oncol. © 2019 by American Society of Clinical Oncology

Licensed under the Creative Commons Attribution 4.0 License (cc)



INTRODUCTION

Despite major improvements in treatment and cure rates, childhood cancer remains a challenge for physicians worldwide. 1,2 In 2015, low- and middleincome countries (LMICs) represented 139 economic areas, more than 6 billion people,3 and 80% of new childhood cancer cases worldwide, with cure rates as low as 10% in some countries. 4,5 Thus, improvement of childhood cancer treatment in LMIC seems to be the most important challenge in terms of survival and quality of life.

In high-income countries, a cure rate of 80% is achieved through early diagnosis and prognosis stratification, along with timely multimodality treatment that consists of surgery, systemic therapy (chemotherapy and targeted therapies), and radiation therapy where indicated. These resources are sparse and unequally available in LMICs. In addition, because of overcrowding and a lack of antibiotic stewardship in LMICs, there is a higher incidence of multidrug-resistant infection that requires the use of more antibiotics and increases the costs of supportive care.6

Improving medical care for children with cancer in LMICs requires political will. Pediatric cancer plans should be created with a focus on development of registries, improvement of medical education and international cooperation, and development of tertiary care centers dedicated to childhood cancer.7 Meanwhile, physicians in LMICs need more affordable and constraint-adapted medical options.8 Aside from maximum tolerated dose (MTD) chemotherapy as practiced in high-income countries, adapted regimens have been developed to allow for treatments with

Author affiliations and support information (if applicable) appear at the end of this article.

Accepted on May 7. 2019 and published at ascopubs.org/journal/ jgo on July 1, 2019: DOI https://doi.org/10. 1200/JG0.18.00244



CONTEXT

Key Objective

To describe experience, practices, opinions, and needs with regard to metronomics of physicians working in pediatric oncology in low- and middle-income countries (LMICs) where specific constraints can limit the availability and feasibility of standard treatments.

Knowledge Generated

Both metronomic chemotherapy and drug repositioning are used by pediatric oncologists working in LMICs who have a good knowledge and understanding of associated mechanisms of action and potential advantages or drawbacks.

Relevance

Metronomics is already being used in LMICs and is a potential answer to unmet needs in pediatric oncology. There is room for improvement in the availability of drugs as well as a necessity to develop collaborative protocols and research to generate level A evidence.

a favorable risk-benefit balance in resource-limited settings. 9,10 Absolute priority should be given to achieving availability of standard chemotherapy drugs that have proven efficacy in low-resource settings following adapted protocols.

Metronomics combines metronomic chemotherapy (MC) with drug repurposing.⁸ MC relies on the administration of chemotherapy on a frequent schedule at doses that are less than the MTD, with nonprolonged drug-free breaks. Drug repurposing consists of using already-approved drugs for which anticancer properties have been unveiled, leading to new medical applications. These treatments are widely available—and can be on the WHO essential drug list—have limited costs, need little care infrastructure, and may also have lower dropout rates.⁸ Metronomics could be considered as a constraint-adapted alternative treatment when evidence for the standard adapted regimen is lacking and/or not feasible.

The effectiveness of MC has been investigated in adults in large, phase III clinical trials with promising results. ¹¹⁻¹³ In children, most studies are phase I and II trials for refractory disease ¹⁴⁻¹⁸ or, less frequently, as neoadjuvant therapy. ^{19,20} Recently, phase III studies of metronomics as palliative treatment in LMICs have been published ^{21,22} which have confirmed a growing interest in this therapeutic option.

The metronomics approach may fit LMIC constraints in different settings. This approach may work as maintenance treatment in patients with high-risk neoplasms—when intensification or local treatment is not available—or more rarely as a bridge to additional treatment—that is, hematopoietic stem-cell transplantation or immunotherapy—if available in a tertiary twinned center. This approach may also be a part of first-line therapy for patients with poor general condition or when poor compliance to treatment is anticipated, or as palliative treatment of high-risk, refractory, and relapsing diseases.

Considering the incidence of pediatric cancer and the lack of resources in some countries, it seems that evidence of

feasibility, efficacy, and tolerance of metronomics would mostly come from LMICs. In this context, our study aims to describe the experience, practices, opinions, and needs of physicians working in LMICs with regard to metronomics.

METHODS

This study was conducted from May 2016 to December 2016 using an online questionnaire that was sent to more than 1,200 physicians. Practitioners were invited to participate by the intermediate of a national reference from the Metronomic Global Health Initiative or pediatric oncology networks, such as Cure4Kids, Asociación de Hemato-Oncología Pediátrica de Centro America, Société Marocaine d'Hématologie et d'Oncologie Pédiatrique, Groupe Franco-Africain d'Oncologie Pédiatrique, China Children Cancer Group, South African Children's Cancer Study Group, and the Pediatric Hematology Oncology Chapter of Indian Academy of Pediatrics.

The questionnaire was generated using the Qualtrics platform and was anonymous. It contained multiple answer questions (MAQs) and open questions. Items included the type of center and physician demographics and experience in pediatric oncology. Current knowledge of metronomics was assessed by asking participants to rank the mechanisms of action from important (1) to secondary (3) and by an open question about repositioned drugs—that is, "Quote up to four repositioned drugs".

Experience was evaluated by the number of patients who were treated with metronomics per year and MAQs about pathologies, clinical situations, and protocols that apply to the use of metronomics. Clinical situations in which metronomics could be indicated had to be rated from likely (1) to not likely (3).

Opinions and perspectives were explored by MAQs and open questions that evaluated the physician's judgment about the main advantages, drawbacks, and local obstacles of the use of metronomics. Finally, we asked binary questions about the future development of metronomics

and willingness to develop its prescription and to participate in international protocols or registries.

Statistical Analysis

Results were analyzed as a single sample and no comparisons between countries, demographics, experience, or type of center were conducted. Results were presented as the percentage of items over the total of responses in MAQs, as the mean score or rank for each variable, and as the number of occurrences of drug citation or concept for open questions.

RESULTS

Of respondents, 211 submitted a complete or incomplete survey. The mean questionnaire response rate was 17%. Characteristics of the respondents are detailed in Table 1. Most responses came from South America (29.1%; 18.6% from Brazil alone), India (21.4%), Central America (12.5%), and sub-Saharan Africa (11.4%). Geographic distribution is detailed in Figure 1.

Current Knowledge About Metronomics

Of respondents, 39.3% had first heard about metronomics in scientific and medical meetings, 30.9% from colleagues, and, to a lesser extent, through publications (11%) or clinical trials (11%). Mechanisms of action of MC were rated with a minimum score of 1 for (important) and a maximum score of 3 (secondary). Mean scores were 1.67 for antiangiogenic effect, 1.90 for activation of antitumor immunity, 2.07 for effect on cancer stem-like cells, and 2.14 for direct toxicity on cancer cells.

More than 50% of respondents declared that they were familiar with drug repurposing. When asked to quote up to four repositioned drugs, 56% of the 73 respondents cited a repositioned drug, whereas others cited cytotoxic drugs used in standard MC regimens. Citations of repositioned drugs or chemotherapy are shown in Figure 2. Celecoxib was the most frequently cited, with close to 44% of

TABLE 1 Characteristics of Respondents

Characteristic	Percentage
Sex	
Male	38
Female	62
Experience in pediatric oncology, years	
< 5	34
5-10	31
> 10	35
Tertiary care center	93
No. of patients treated per year by center	
< 50	25
50-100	27
100-200	24
> 200	24

participants quoting, followed by propranolol and valproic acid (17%) and metformin, thalidomide, keto/itraconazole, and ibuprofen (approximately 10%).

Experience in Prescribing Metronomics

Of 211 physicians, 116 (54.9%) declared that they had used a metronomic regimen at least once. Of those who had used metronomic therapy, 67.5% treated fewer than 10 patients per year with metronomics. One fifth of respondents (21%) reported treating more than 20 patients a year with this approach. The majority of clinicians (73.3%) used a preexisting metronomic protocol rather than a personalized one. Diseases for which a metronomic therapy was initiated and the frequency of different types of protocols are described in Figures 3A and 3B, respectively.

Indications for metronomics are presented by mean scores (from a minimum score of 1 [very likely] to 3 [not likely]): 2.54 for first line treatment, 1.86 for maintenance therapy, 1.53 for relapse or refractory disease, and 1.35 for palliative purposes.

Physicians' Opinions on Metronomics

Different opinions about the advantages and drawbacks of metronomics are presented in Figure 4. The most frequent statements on the advantages of metronomics were the possibility of being used at home and the expected low toxicity. Control of symptoms and the possibility of overcoming of drug resistance were less frequently cited.

Responses to the open question about obstacles to the use of metronomics by physicians in their own settings have been summarized in Figure 4. Responses highlighted the lack of scientific evidence or guidelines (47% of responses) to support and guide the use of metronomics. Of interest, the availability or affordability of drugs was a frequent concern (almost 33% of responses) and 18% of responses mentioned the problem of acceptance or compliance.

Perspectives

A majority of respondents (79%) reported that they believe that the frequencies of metronomics use would increase in LMICs and in their practices in the future. In addition, almost all respondents (98%) were willing to participate in international metronomic protocols or registries.

DISCUSSION

Our survey addresses the relevance of metronomics in pediatric oncology as a potential constraint-adapted therapy for pediatric cancer in LMICs. Data show that pediatric oncologists in LMICs are familiar with the concepts of both MC and drug repurposing, although specific knowledge about drug combinations and indications must be improved. Lack of preclinical evidence for dosing and combinations as well as an insufficient number of phase III trials were the most important concerns to physicians.

MC is widely used as maintenance therapy after achieving complete remission in leukemia for which it has been

Journal of Global Oncology 3

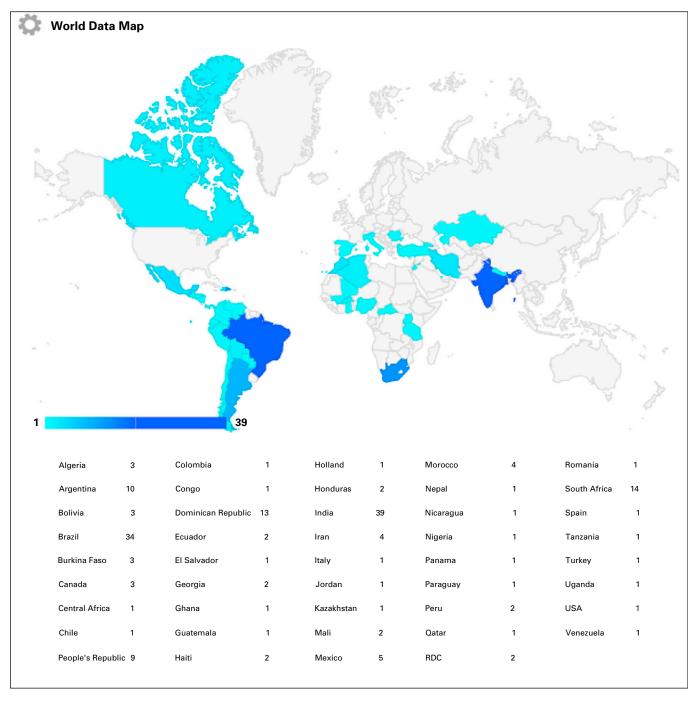


FIG 1. Number of respondents by country. CAR, Central African Republic; DRC, Democratic Republic of Congo.

demonstrated to put the endothelium to rest in children with acute lymphoblastic leukemia.²³

In patients with high-risk solid tumors, several studies have documented a potential interest. In high-risk neuroblastoma, the German Society for Pediatric Oncology and Hematology reported in a randomized controlled trial that megatherapy or MC maintenance demonstrated similar overall survival at 3 years, whereas megatherapy led to better event-free survival.²⁴ Therefore, in LMIC centers in which high-dose chemotherapy is not available, MC

maintenance could represent a genuine alternative. In patients with metastatic Ewing sarcoma, adding metronomics maintenance with daily celecoxib, weekly vinblastine, and daily oral cyclophosphamide after standard chemotherapy led to better 3-year overall survival (0.6 ν 0.2) and 3-year event-free survival (0.5 ν 0.2). Therefore recently, Bisogno et al²⁶ reported improved overall survival with 87% (ν 77%; P= .011) in a randomized controlled trial of maintenance MC of six 28-day cycles of intravenous vinorelbine and continuous daily oral cyclophosphamide

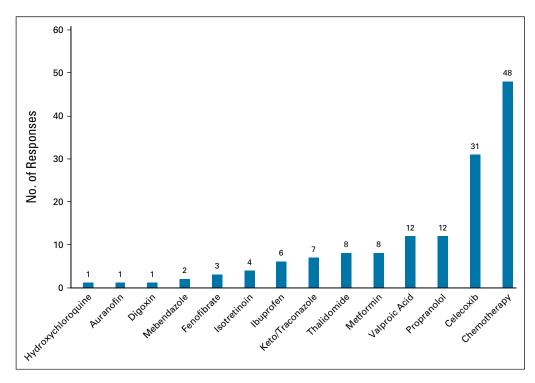


FIG 2. Occurrence of repositioned drugs and chemotherapy citation.

among 371 patients with high-risk nonmetastatic rhabdomyosarcoma. Last, in patients with desmoplastic small round-cell tumors, MC was associated with more frequent complete remission and longer event-free survival.²⁷

Metronomics as an upfront therapy is likely limited by the lack of supporting evidence. Data are scarce, but there are studies that support this approach in specific indications. In India, Lakshmaiah et al²⁰ reported 66.7% event-free

survival with an upfront vinblastine metronomic regimen for anaplastic large-cell lymphoma. In Canada, Lassaletta et al²⁸ reported 53.2% progression-free survival in children with low-grade glioma that was treated with weekly vinblastine. This result is similar to that obtained with MTD carboplatin-vincristine standard chemotherapy with improved toxicity profile. These results suggest that metronomic regimens can benefit patients receiving first-line treatment regardless of the economic context. In addition,

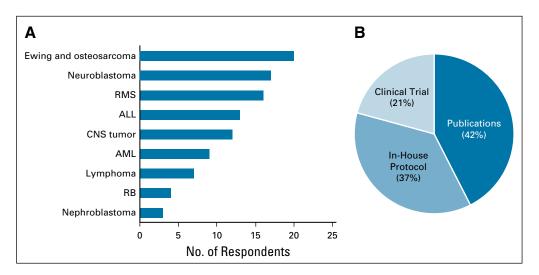


FIG 3. Current use of metronomics. (A) Indication, percent of responses (n = 116 respondents). (B) Type of protocol, percentage of responses (n = 106 respondents). AML, acute myeloid leukemia; RB, retinoblastoma; RMS, rhabdomyosarcoma.

Journal of Global Oncology 5

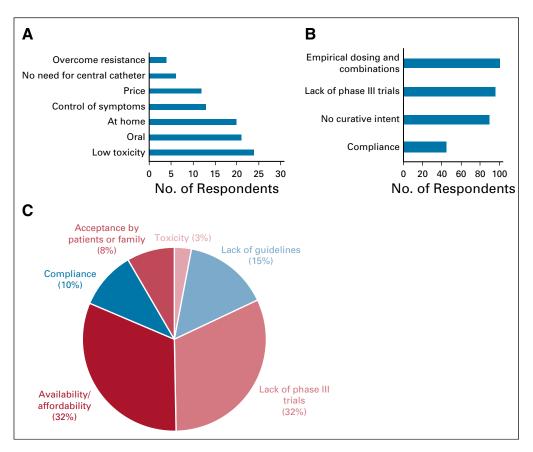


FIG 4. Advantages and drawbacks of metronomics and obstacles to its use. (A) Main advantages of metronomics, percentage of responses (n = 149 respondents). (B) Main drawbacks, number of responses (n = 93 respondents). (C) Obstacles to using Metronomics in respondents' settings, percentage of citations (n = 107 citations).

the recent availability of oral vinca-alkaloids may extend the scope of indications.

Considering palliative indications, bone tumors were cited as the most frequent indication for metronomics. This may be explained by frequent metastatic presentation at diagnosis, nonoptimal access to extensive surgery, and a lack of sufficient supportive care to allow for MTD chemotherapy regimens that contain high-dose methotrexate, cisplatin, or doxorubicin. However, recent evidence suggests that the efficacy of metronomics in osteosarcoma is limited compared with other neoplasms. 21,22 Thus, Pramanik et al,21 in a recent randomized controlled trial, intended to demonstrate that a four-drug oral regimen—that is, daily celecoxib and thalidomide and alternating oral etoposide and oral cyclophosphamide—was beneficial in extra-CNS pediatric solid tumors. Although global progression-free survival did not seem to be modified compared with best supportive care, subpopulation analysis that excluded bone sarcoma demonstrated improved progression-free survival for the group that received MC.²¹ Unawareness of this emerging limit to metronomic regimens may lead to the perception of a lack of efficacy and therefore weaken the efforts at implementation of metronomic protocols with a palliative purpose.

Metronomics seems to be a potential answer to some unmet need in pediatric oncology²⁹ and seems to be chosen mostly for palliative purposes or uncontrolled situations. Furthermore, advantages of metronomics endorsed by pediatric oncologists were mostly low toxicity (24%), at-home treatment (20%), and oral administration (21%) compared with other aspects, like possibly overcoming drug resistance (4%) or better control of symptoms (13%). These data suggest that the main expectations for metronomics focus on low constraints for patients rather than the expected efficiency of symptom or disease control.

Despite potential interest in metronomics, empirical dosing and combination were identified as major drawbacks by all respondents to MAQs. Likewise, 47% of responses to the open question identified the lack of phase III trials or guidelines as obstacles to prescription.

Preclinical and clinical research must be pursued to build a stronger rationale for combinatorial treatment. Such work has recently been described in new therapeutic research for angiosarcoma with compelling results.³⁰

Despite its simple design, our study is exposed to selection and participation bias by different means. Physicians who were contacted by local referents and who completed the survey were likely already familiar with metronomics and trained by these metronomics network referents. Second, our physician sample is influenced by the diverse origins of participants. Physicians in LMICs experience different economic and sanitary constraints between countries and between different settings in the same country—as for example, from rural to urban areas or in tertiary care centers compared with others. Last, some physicians were contacted by their origin country's network but work in high-

income settings. These respondents might have reported opinions and practices that may not fit with constraints in LMICs.

Our study shows that general knowledge about metronomics is accurate and indicates that there is a willingness of pediatric oncologists to develop this strategy in LMICs. It seems that there is room for improvement in the availability of drugs and a necessity to develop collaborative protocols and research to generate level A evidence. There is an opportunity for dramatic improvement of the health status of numerous children and adolescents with cancer in LMICs through a constraint-adapted approach. Developing metronomic registries and protocols is a mandatory intermediate step.

AFFILIATIONS

¹Assistance Publique—Hôpitaux de Marseille, La Timone Hospital, Marseille, France

²Metronomics Global Health Initiative, Marseille, France

³Tata Memorial Hospital, Mumbai, India

⁴Homi Bhabha National Institute, Mumbai, India

⁵Rabat Children Hospital, University Mohamed V, Rabat, Morocco

⁶Dr Robert Reid Cabral Children's Hospital, Santo Domingo, Dominican Republic

⁷Lorestan University of Medical Science, Khorramabad, Iran

⁸Netcare Parklands Hospital, Durban, South Africa

⁹Prince of Wales Hospital, Chines University of Hong Kong, Sha Tin, People's Republic of China

¹⁰The Chinese University of Hong Kong, Sha Tin, People's Republic of China

¹¹All India Institute of Medical Sciences, New Delhi, India

¹²Centre de Recherche en Cancérologie de Marseille, Centre National de la Recherche Scientifique, Institut National de la Santé et de la Recherche Médicale, Aix-Marseille Université, Institut Paoli-Calmettes, Marseille, France

¹³Santa Marcelina Hospital, São Paulo, Brazil

CORRESPONDING AUTHOR

Nicolas André, MD, PhD, Department of Pediatric Hematology-Oncology, La Timone Hospital, 264 rue Saint Pierre, AP-HM, 13005, Marseille, France; e-mail: nicolas.andre@ap-hm.fr.

AUTHOR CONTRIBUTIONS

Conception and design: Gabriel Revon-Rivière, Laila Hessissen, Ping Chung Leung, Sidnei Epelman, Guillermo Chantada, Nicolas André Administrative support: Ping Chung Leung

Provision of study materials or patients: Shripad Banavali, Laila Hessissen, Wendy Gomez-Garcia, Babak Abdolkarimi, Manickavallie Vaithilingum, Chi-Kong Li, Prabhat Malik, Guillermo Chantada, Nicolas André Collection and assembly of data: Gabriel Revon-Rivière, Shripad Banavali, Laila Hessissen, Wendy Gomez-Garcia, Babak Abdolkarimi,

Manickavallie Vaithilingum, Chi-Kong Li, Prabhat Malik, Sidnei Epelman, Nicolas André

Data analysis and interpretation: Gabriel Revon-Rivière, Shripad Banavali,

Eddy Pasquier, Nicolas André **Manuscript writing:** All authors

Final approval of manuscript: All authors

Accountable for all aspects of the work: All authors

AUTHORS' DISCLOSURES OF POTENTIAL CONFLICTS OF INTEREST

The following represents disclosure information provided by authors of this manuscript. All relationships are considered compensated. Relationships are self-held unless noted. I = Immediate Family Member, Inst = My Institution. Relationships may not relate to the subject matter of this manuscript. For more information about ASCO's conflict of interest policy, please refer to www.asco.org/rwc or ascopubs.org/jco/site/ifc.

Manickavallie Vaithilingum

Speakers' Bureau: Novonordisk

Travel, Accommodations, Expenses: Takeda

Chi-Kong Li

Consulting or Advisory Role: Amgen

Prabhat Malik

Research Funding: Bristol-Myers Squibb

Guillermo Chantada

Consulting or Advisory Role: Laboratorio Elea Phoenix Research Funding: Laboratorio Elea Phoenix

Nicolas André

Honoraria: Bristol-Myers Squibb

Research Funding: Bristol-Myers Squibb (Inst)

 $\textbf{Travel, Accommodations, Expenses:} \ \, \textbf{Bristol-Myers Squibb}$

No other potential conflicts of interest were reported.

REFERENCES

- 1. Steliarova-Foucher E, Colombet M, Ries LAG, et al: International incidence of childhood cancer, 2001-10: A population-based registry study. Lancet Oncol 18:719-731, 2017
- 2. Allemani C, Weir HK, Carreira H, et al: Global surveillance of cancer survival 1995-2009: analysis of individual data for 25,676,887 patients from 279 population-based registries in 67 countries (CONCORD-2). Lancet 385:977-1010, 2015

Journal of Global Oncology 7

¹⁴Hospital JP Garrahan, Buenos Aires, Argentina

- 3. World Bank: World Bank Open Data. https://data.worldbank.org
- Ribeiro RC, Steliarova-Foucher E, Magrath I, et al: Baseline status of paediatric oncology care in ten low-income or mid-income countries receiving My Child Matters support: A descriptive study. Lancet Oncol 9:721-729, 2008
- 5. Magrath I, Steliarova-Foucher E, Epelman S, et al: Paediatric cancer in low-income and middle-income countries. Lancet Oncol 14:e104-e116, 2013
- Subburaj D, Uppuluri R, Jayaraman D, et al: Combating blood stream infections during induction chemotherapy in children with acute myeloid leukemia: Single center results in India. Pediatr Blood Cancer 64:e26517, 2017
- 7. Sullivan R, Kowalczyk JR, Agarwal B, et al: New policies to address the global burden of childhood cancers. Lancet Oncol 14:e125-e135, 2013
- 8. André N, Banavali S, Snihur Y, et al: Has the time come for metronomics in low-income and middle-income countries? Lancet Oncol 14:e239-e248, 2013
- 9. Traoré F, Coze C, Atteby J-J, et al: Cyclophosphamide monotherapy in children with Burkitt lymphoma: A study from the French-African Pediatric Oncology Group (GFAOP). Pediatr Blood Cancer 56:70-76, 2011
- Arora RS, Challinor JM, Howard SC, et al: Improving care for children with cancer in low- and middle-income countries: A SIOP PODC initiative. Pediatr Blood Cancer 63:387-391, 2016
- 11. Nasr KE, Osman MA, Elkady MS, et al: Metronomic methotrexate and cyclophosphamide after carboplatin included adjuvant chemotherapy in triple negative breast cancer: A phase III study. Ann Transl Med 3:284, 2015
- 12. Simkens LHJ, van Tinteren H, May A, et al: Maintenance treatment with capecitabine and bevacizumab in metastatic colorectal cancer (CAIRO3): A phase 3 randomised controlled trial of the Dutch Colorectal Cancer Group. Lancet 385:1843-1852, 2015
- 13. Uesaka K, Boku N, Fukutomi A, et al: Adjuvant chemotherapy of S-1 versus gemcitabine for resected pancreatic cancer: A phase 3, open-label, randomised, non-inferiority trial (JASPAC 01). Lancet 388:248-257, 2016
- 14. Robison NJ, Campigotto F, Chi SN, et al: A phase II trial of a multi-agent oral antiangiogenic (metronomic) regimen in children with recurrent or progressive cancer. Pediatr Blood Cancer 61:636-642, 2014
- 15. Ali AM, El-Sayed MI: Metronomic chemotherapy and radiotherapy as salvage treatment in refractory or relapsed pediatric solid tumours. Curr Oncol 23:e253-e259, 2016
- 16. Fousseyni T, Diawara M, Pasquier E, et al: Children treated with metronomic chemotherapy in a low-income country: METRO-MALI-01. J Pediatr Hematol Oncol 33:31-34, 2011
- 17. André N, Abed S, Orbach D, et al: Pilot study of a pediatric metronomic 4-drug regimen. Oncotarget 2:960-965, 2011
- 18. Minard-Colin V, Ichante JL, Nguyen L, et al: Phase II study of vinorelbine and continuous low doses cyclophosphamide in children and young adults with a relapsed or refractory malignant solid tumour: Good tolerance profile and efficacy in rhabdomyosarcoma--A report from the Société Française des Cancers et leucémies de l'Enfant et de l'adolescent (SFCE). Eur J Cancer 48:2409-2416, 2012.
- Felgenhauer JL, Nieder ML, Krailo MD, et al: A pilot study of low-dose anti-angiogenic chemotherapy in combination with standard multiagent chemotherapy for
 patients with newly diagnosed metastatic Ewing sarcoma family of tumors: A Children's Oncology Group (COG) phase II study NCT00061893. Pediatr Blood
 Cancer 60:409-414. 2013
- 20. Lakshmaiah KC, Guruprasad B, Shah A, et al: Anaplastic large cell lymphoma: A single institution experience from India. J Cancer Res Ther 9:649-652, 2013
- 21. Pramanik R, Agarwala S, Gupta YK, et al: Metronomic chemotherapy vs best supportive care in progressive pediatric solid malignant tumors: A randomized clinical trial. JAMA Oncol 3:1222-1227, 2017
- Senerchia AA, Macedo CR, Ferman S, et al: Results of a randomized, prospective clinical trial evaluating metronomic chemotherapy in nonmetastatic patients
 with high-grade, operable osteosarcomas of the extremities: A report from the Latin American Group of Osteosarcoma Treatment. Cancer 123:1003-1010,
 2017
- 23. André N, Cointe S, Barlogis V, et al: Maintenance chemotherapy in children with ALL exerts metronomic-like thrombospondin-1 associated anti-endothelial effect. Oncotarget 6:23008-23014, 2015
- 24. Berthold F, Boos J, Burdach S, et al: Myeloablative megatherapy with autologous stem-cell rescue versus oral maintenance chemotherapy as consolidation treatment in patients with high-risk neuroblastoma: A randomised controlled trial. Lancet Oncol 6:649-658, 2005
- 25. Rosé A, André N, Rozados VR, et al: Highlights from the 1st Latin American meeting on metronomic chemotherapy and drug repositioning in oncology, 27-28 May, 2016, Rosario, Argentina. Ecancermedicalscience 10:672, 2016
- 26. Bisogno G, De Salvo GL, Bergeron C, et al: Maintenance low-dose chemotherapy in patients with high-risk (HR) rhabdomyosarcoma (RMS): A report from the European Paediatric Soft Tissue Sarcoma Study Group (EpSSG). J Clin Oncol 36, 2018 (suppl; abster LBA2)
- 27. Scheer M, Vokuhl C, Blank B, et al: Desmoplastic small round cell tumors: Multimodality treatment and new risk factors. Cancer Med 8:527-542, 2019
- 28. Lassaletta A, Scheinemann K, Zelcer SM, et al: Phase II weekly vinblastine for chemotherapy-naïve children with progressive low-grade glioma: A Canadian Pediatric Brain Tumor Consortium study. J Clin Oncol 34:3537-3543, 2016
- 29. André N, Banavali S, Pasquier E: Paediatrics: Metronomics—Fulfilling unmet needs beyond level A evidence. Nat Rev Clin Oncol 13:469-470, 2016
- 30. Pasquier E, André N, Street J, et al: Effective management of advanced angiosarcoma by the synergistic combination of propranolol and vinblastine-based metronomic chemotherapy: A bench to bedside study. EBioMedicine 6:87-95, 2016
