

## About the tensile mechanical behaviour of carbon fibers fabrics reinforced thermoplastic composites under very high temperature conditions

Y. Carpier, Benoît Vieille, A. Coppalle, Fabrice Barbe

### ▶ To cite this version:

Y. Carpier, Benoît Vieille, A. Coppalle, Fabrice Barbe. About the tensile mechanical behaviour of carbon fibers fabrics reinforced thermoplastic composites under very high temperature conditions. Composites Part B: Engineering, 2020, 181, pp.107586. 10.1016/j.compositesb.2019.107586 . hal-02357075

### HAL Id: hal-02357075 https://hal.science/hal-02357075

Submitted on 21 Jul 2022

**HAL** is a multi-disciplinary open access archive for the deposit and dissemination of scientific research documents, whether they are published or not. The documents may come from teaching and research institutions in France or abroad, or from public or private research centers. L'archive ouverte pluridisciplinaire **HAL**, est destinée au dépôt et à la diffusion de documents scientifiques de niveau recherche, publiés ou non, émanant des établissements d'enseignement et de recherche français ou étrangers, des laboratoires publics ou privés.



Distributed under a Creative Commons Attribution - NonCommercial 4.0 International License

1	About the tensile mechanical behaviour of carbon fibers fabrics reinforced thermoplastic composites
2	under very high temperature conditions
3	Y. Carpier <sup>1</sup> , B. Vieille <sup>1</sup> , A. Coppalle <sup>2</sup> , F. Barbe <sup>1</sup>
4	<sup>1</sup> Normandie Univ, UNIROUEN, INSA Rouen, CNRS, Groupe de Physique des Matériaux, 76000 Rouen,
5	France
6	<sup>2</sup> Normandie Univ, UNIROUEN, INSA Rouen, CNRS, CORIA, 76000 Rouen, France
7	*Correspondence to: benoit.vieille@insa-rouen.fr
8	

9 Abstract

10 The present work focuses on the thermomechanical behaviour of thermoplastic-based composite materials 11 subjected to the combined action of a mechanical loading in tension and homogeneous temperature 12 conditions. The investigations on the relationship between local temperature resulting from the local atmosphere and the mass losses are essential in understanding the influence of fire on the thermo-13 14 mechanical behaviours of polymers and polymer matrix composites. Regardless the testing atmosphere, the 15 decomposition onset temperature is about 500°C. From isothermal tensile tests conducted at temperatures 16 ranging from ambient to 520°C, it appears that the retention of the axial stiffness of quasi-isotropic carbon 17 fibers reinforced polyphenylene sulfide (PPS) laminates is relatively high (about 70% of its initial value) 18 beyond the decomposition temperature. At the same time, the ultimate strength dramatically decreases 19 (about 25% of its initial value). The obtained results also show that melting is instrumental to rule the 20 tensile behavior of quasi-isotropic C/PPS laminates. Conversely, matrix melting significantly influences the 21 damage mechanisms within the laminate. Finally, for testing temperatures close to the onset decomposition 22 temperature, porosities appear and grow within the laminates, ultimately contributing to the degradation of 23 the mechanical properties.

24

25 Keywords: thermoplastic; thermal decomposition; high temperature; mechanical behavior, damage

26

#### 27 **1. Introduction**

28 The study of fire resistance aims at understanding and characterizing how and for how long the composite 29 material can bear a mechanical loading when it is subjected to heat fluxes resulting in temperature 30 differences through-the-thickness. Most Polymer Matrix Composite (PMC) materials usually cannot bear significant mechanical loading at temperature higher than 200-250°C. High-performance thermoplastic-31 32 based (TP) composites (e.g. PEEK, PPS, PEI...) are promising materials for structural applications in 33 aeronautics as they are resistant to impact. They have a good damage tolerance as well as they have a very 34 good retention of their mechanical properties under fire conditions. Among the most common PMCs used 35 in load-bearing aircraft structures, Carbon/epoxy (thermosetting) composites are flammable and readily 36 decompose when exposed to heat and fire. The literature dealing with the fire behavior of composite 37 materials focuses mainly on thermosetting-based composites [1] and rarely on thermoplastic-based 38 composites [2][3].

39

#### 40 **1.1 Thermal decomposition of PMCs**

41 To better understand the changes in the thermal and mechanical behaviors of polymer-based composites 42 under fire exposure the first step usually is to investigate the influence of thermal heat fluxes, hence 43 temperature, resulting from a fire. Such heat fluxes lead to significant temperature gradients within 44 composite structures. From thermal analyses it is therefore possible to study the decomposition 45 mechanisms as well as their kinetics under different testing conditions (heating rate, isothermal and 46 anisothermal, inert or oxidizing atmosphere). The decomposition mechanisms are closely associated with 47 the chemical nature of the polymer [4]. These analyses are extremely useful for determining the primary 48 steps of the decomposition:  $T_d=T_{5\%}$  refers to pyrolysis or decomposition onset and corresponds to the 49 temperature at which 5% of the polymer mass has decomposed; T<sub>max</sub> refers to the maximum peak of 50 decomposition rate. Such analyses can also be considered for studying the thermal decomposition kinetics. 51 From a general standpoint, the influence of temperature on PMCs properties can be investigated 52 considering two temperature ranges: (i)  $T < T_d$  and (ii)  $T > T_d$ .

53 When  $T < T_d$ , the first consequence of a temperature increase is the thermal expansion of the specimen [1]. 54 High temperature gradients and the difference in thermal expansion coefficients of the fiber and of the 55 matrix may result in incompatibilities of deformations, leading to the appearance of matrix cracks that contribute to slowing down thermal conduction. The changes in matrix state (glass transition, melting) 56 57 require energy input which can result in a slowing of the temperature increase by surface or within the 58 sample [5]. These transformations lead to matrix softening and can promote material damage such as 59 porosities which will induce matrix cracks, inter and intra-laminar, leading to delamination. Ancillary 60 mechanisms, such as the formation of water vapour in matrices with high water recovery, can also damage 61 the material via the formation and growth of porosities. 62 When  $T > T_d$ , temperature is high enough to induce thermal decomposition and damage within the 63 material is then the most important [1]. Different chemical transformations of the material occur according

to the mechanisms described in [6]. The issue of fire resistance of polymer matrices with poor temperature
resistance is not widely addressed in the literature: most studies primarily focus on matrices with medium
(epoxy, polyester, vinylester) or high (phenolic, PPS, PEEK) char yield [4].

67

#### 68 **1.2 Thermomechanical coupling at high temperature in PMCs**

69 The influence of high temperatures on both the mechanical properties and the thermomechanical behaviour 70 of PMCs can be considered up to  $T_d$ . In thermally stable PMCs, changes in mechanical properties with 71 temperature can be considered reversible up to matrix decomposition [1]. In the case of a fire scenario it is 72 necessary to consider the changes within the laminates occurring at  $T_d$  (see section 1.1). In addition, the 73 study of the thermomechanical coupling in PMCs requires specific technical means. Such an issue has been 74 widely addressed in the literature. As for most of the studies dealing with high temperature exposure [7], a 75 weak coupling between thermal transfers and mechanics is postulated for our analyses. It means that the 76 thermal state of a given point influences its mechanical behavior but a variation in its mechanical state 77 leaves its temperature unchanged. Weak coupling refers to the influence of temperature on mechanical 78 behaviour but not the influence of mechanical behaviour on thermal one. This section is focused on the

79 tensile behaviour under homogeneous and isothermal temperature conditions. Figure 1 shows the typical 80 influence of temperature on the mechanical properties of PMCs under isothermal conditions (i.e. constant 81 and uniform temperature within the material). Among the classical mechanical properties which are 82 significantly degraded by a temperature increase, the Young's modulus, shear modulus and compressive 83 strength are the most common ones.  $T_{cr}$  represents the critical temperature from which the properties start decreasing,  $T_g$  the glass transition temperature and  $T_m$  the melting temperature. To understand the 84 behaviour of PMCs under critical service conditions, e.g. fire, it is necessary to determine the residual 85 86 properties at temperatures higher than  $T_d$ .

87 For temperature testing conditions higher than  $T_d$ , polymer matrix decomposition may lead to a high 88 activity of porosity formation and growth in the laminates, which severely degrades their mechanical 89 properties and behaviour [8]. From monotonic tensile tests conducted on different types of orthotropic 90 woven fabric laminates (glass/vinyl ester, glass/polyester and glass/polypropylene) up to 400°C (e.g. lower than  $T_d$ ), there is significant tensile strength retention at high temperatures due to the mechanical load 91 92 borne by the  $0^{\circ}$  fibers [9]. To the authors' best knowledge; there are very few studies in the literature 93 dealing with the mechanical behaviour under fire conditions [9-10]. Gibson et al. showed that the same 94 mechanism appeared to control the failure in tension and compression (associated with the matrix melting) 95 in TP-based composites (glass fibre reinforced PP laminates). In the case of creep loadings, the evolution of 96 the creep stress at failure as a function of exposure time has been studied in composite materials with TP 97 [9-10] and thermosetting (TS) [11] matrices. These studies highlight that damage mechanisms significantly 98 depend on the applied creep stress as well as the testing temperature.

99

#### 100 **1.3 Objectives of the study**

Before studying the coupling between thermal and mechanical behaviours in TP-based composites laminates, it is necessary to determine the characteristic temperatures ( $T_g$ ,  $T_m$ ,  $T_d$ ). Thus TGA tests were carried out under anisothermal conditions and different atmospheres (inert or oxidizing) to investigate the 104 influence of temperature on the thermal decomposition of C/PPS composite and its constitutive materials. 105 From the knowledge of the characteristic temperatures, it is therefore possible to conduct mechanical tests 106 (monotonic tension and tensile creep) under isothermal conditions to specifically address the issue of 107 thermomechanical coupling within carbon fibers reinforced PPS laminates for testing temperatures ranging 108 from ambient temperature to temperatures higher than  $T_d$ .

109

#### 110 **2.** Material and methods

#### 111 **2.1 Materials and specimens**

The studied composite materials are carbon fabric reinforced laminates consisting of a semi-crystalline high-performance PPS supplied by the Ticona company. The woven-ply prepreg, supplied by SOFICAR, consists of 5-harness satin weave carbon fiber fabrics (T300 3K 5HS) whose weight fraction is 58%. The prepreg plates are hot pressed according to a quasi-isotropic  $[(0,90)/(\pm 45)/(0,90)/(\pm 45)/(0,90)]$ stacking sequence. The glass transition temperature of the material is Tg=98°C and its melting temperature Tm=280°C, as measured by DSC [12]. The degree of crystallinity of PPS matrix is close to 30% and the initial porosity ratio is very small (less than 2%).

119

#### 120 2.2 Experimental set-up

#### 121 **2.2.1** Thermogravimetric Analysis (TGA)

To carry out these experiments a thermo-gravimetric analyzer TA Instruments Discovery is used. Thermal decomposition is characterized under three atmospheres: nitrogen, air and dioxygen. The gas flow rate is set at 20 mL.min<sup>-1</sup>.The extent of decomposition is characterized by a degree of progress in the reaction defined by the following expression [13]:

126  $\alpha = \frac{m_i - m_i}{m_i - m_f}$ 

127 With  $m_i$  the initial mass of the sample, m is the mass at a time t and  $m_f$  is the mass after decomposition. 128 When the analysis is carried out in an inert atmosphere,  $\alpha$  corresponds to the degree of pyrolysis and its

(1)

value reaches 1 for a fully completed pyrolysis. Under oxidizing atmosphere, it corresponds to the degreeof decomposition and its value is 1 when the entire solid residue is completely gasified.

The thermal decomposition of studied materials (Plain PPS resin and C/PPS composite) has been conducted using anisothermal heating at 10°C/min from room temperature to 700°C. These experiences are supposed to be representative of the increase in material temperature during the transient phase of its thermal response. However they are not suitable for clearly identifying the involved chemical mechanisms. These analyses were conducted on samples whose initial mass is about 8mg.

136

#### 137 2.2.2 Porosities rate via density measurements

The density of solids can be determined using the buoyancy method. The density is determined using Archimedes' Principle. The upward buoyant force exerted on a body immersed in a fluid is equal to the weight of the fluid the body displaces. Density determination using the buoyancy method is based on the following formula [14]:

$$\rho = \rho_{fl} * \frac{w_a}{(w_a - w_{fl})} \tag{2}$$

143 Where  $\rho$  is the density of sample,  $\rho_{fl}$  is the density of buoyancy liquid,  $w_a$  is the weight of sample in air and 144  $w_{fl}$  is the weight of sample in liquid. The density is determined by means of a densitometry balance 145 Sartorius Secura whose accuracy is 1mg.

146 Finally, the porosity rate or void fraction is therefore defined from the density of sample as follows:

$$P = 1 - \frac{\rho}{\rho_0} \tag{3}$$

148 Where  $\rho_0$  is the density of the sample referred to as-received.

Specimens whose dimensions are 25\*25\*2.2mm where subjected to isothermal temperature conditions (465-500-530°C) for different exposure times (5-10-20-30-40-60 min) in a primary vacuum furnace to evaluate the changes in the residual mass associated with thermal decomposition. Specimens are put into the furnace once the temperature is stabilized.

#### 153 **2.2.3** Tensile mechanical testing under isothermal conditions

154 The tensile mechanical behaviour under isothermal conditions is investigated using a uniaxial servohydraulic machine MTS, equipped with hydraulic grips and a load cell with a 100kN capacity. Stable and 155 156 homogeneous temperature conditions are applied by means of a tube furnace composed of 3 zones, which is positioned between the grips of the machine. High temperature testing conditions (e.g. temperatures 157 close to or higher than polymer matrix decomposition temperature) usually requires samples with a specific 158 159 geometry because temperatures are sometimes beyond the range of testing ovens. In the present case, the 160 dimensions of the tube furnace make it necessary to use specimens with a gage length of 20cm long (Fig. 161 2). The tensile mechanical properties were determined according to the European standards EN 6035 [15]. 162 The axial modulus  $(E_x)$  and ultimate strength  $(\sigma^u)$  were calculated from the following definitions:

163 
$$E_x = \frac{\Delta F}{S \Delta \varepsilon_x}$$
 and  $\sigma^u = \frac{F^u}{S}$  (1)

164 Where  $\Delta F$  is the difference in the tensile loads at  $(\varepsilon_x)_2 = 0.25\%$  and  $(\varepsilon_x)_1 = 0.05\%$ ,

165 S is the specimen cross section,

166  $\Delta \varepsilon_x = (\varepsilon_x)_2 - (\varepsilon_x)_1$  is the difference in the axial strains obtained from the cross machine 167 displacement,

168  $F^u$  is the maximum force borne by the specimen at failure.

169

#### 170 Estimation of the axial stiffness under different isothermal conditions

171 The evolution of the axial stiffness  $E_x$  with temperature was measured from the following experimental 172 protocol:

- Heating to a temperature T1 at 50°C/min,
- Two minutes at T1 (to ensure the temperature homogeneity through-the-thickness),
- Mechanical loading (50 MPa) then unloading at 0 MPa,
- Measurement of axial stiffness during unloading (the low viscosity of the matrix can cause the
   extensometer to slip during loading),
- 178 The testing temperatures range from ambient temperature to 520°C.

### 179 Tensile response to failure under different isothermal conditions

180	The monotonic tensile behavior at failure was investigated under different isothermal conditions. As for
181	stiffness measurements, the specimens are heated to 50°C/min and then maintained at the test temperature
182	for 2 minutes to ensure homogeneity of the temperature through-the-thickness. The tensile test is conducted
183	in cross machine displacement-controlled mode at a rate of 2 mm.min-1. The ultimate tensile strength and
184	tensile behaviour have been studied for temperatures representative of four different material states:
185	• 220°C: rubbery state of the PPS matrix between Tg (Glass transition) and Tm (Melting),
186	• 270°C: slightly melted material,
187	• 320°C: completely melted material,
188	• 470°C: slightly decomposed material.
189	
190	Tensile creep behavior under isothermal conditions
191	Finally, creep tests were performed on quasi-isotropic C/PPS specimens according to the following
192	experimental protocol:
193	• Tensile mechanical loading (loading time = 10 seconds)
194	• Temperature increase from room temperature to 320°C at a rate of 25°C.min-1. This temperature is
195	selected because the failure behaviour at this temperature has been characterized in the case of
196	monotonic tensile tests.
197	• Both mechanical loading and temperature level (320°C) are maintained.
198	It has been chosen to apply the mechanical force first and then the temperature increase because it
199	corresponds to the succession of solicitations an in-service material would have to face in the event of fire.
200	At the laboratory scale, a mechanically loaded sample is suddenly subjected to a heat flux applied by means
201	of a tube furnace. The creep levels tested vary between 8 and 31% of the ultimate strength $\sigma_u$ at ambient
202	temperature). These stress levels are chosen such as to analyze the tensile behavior for tensile loadings
203	lower and higher than the onset of necking.

#### 204 **3. Results and discussion**

205 **3.1 TGA tests** 

Before considering mechanical testing under different isothermal conditions, it is utmost important to investigate the thermal decomposition of plain PPS matrix and C/PPS laminates by means of TGA tests under anisothermal conditions and different atmospheres (inert and oxidizing), with a particular attention paid to the determination of decomposition temperature [16-17]. An inert atmosphere is representative of what specimens undergoes at core with respect to what specimens experience in an oxidizing atmosphere at the outer surface.

212 Under dioxygen, the thermal decomposition of PPS begins at 502°C, approximately the same temperature 213 as under an inert atmosphere (see Table 1). The curve representing the Mass Loss Rate (MLR) of plain PPS 214 resin as a function of temperature MLR = f(T) is characterized by 3 peaks (see Figure 3). The first peak 215 corresponds to a mass loss of about 15%. Thus it may be associated with the first pyrolysis mechanism, 216 depolymerization (Figure 4b). Following this reasoning, the second peak, which extends to  $\Delta m = 37\%$ , 217 may be associated with the second pyrolysis mechanism. Even before the pyrolysis ends a new mechanism 218 starts and may be associated with the simultaneous oxidation of PPS matrix and the pyrolysis residue as it 219 extends until the entire initial material is carbonated (Figure 4a). The maximum oxidation rate is virtually 3 220 times higher than the pyrolysis rate.

221 The decomposition of carbon fibre-reinforced composites under oxidizing atmosphere is faster than the one 222 of other fibers-reinforced composites (e.g. glass fibers), because carbon fibres are sensitive to oxidation 223 phenomena just like polymeric matrices. For practical reasons decomposition under air has been little 224 studied, as the oxidation phenomena are mainly characterized with TGA analyses under dioxygen. In 225 C/PPS, thermal decomposition under air begins at 517°C compared to 483 and 515°C under N2 and O2 226 respectively (see Table 1). Thus the mechanisms of crosslinking and improvement of thermal resistance 227 observed under  $O_2$  do not appear to occur under air. Oxidation appears to start faster under  $O_2$  simply 228 because there are more reactive species and the atmosphere is more oxidizing.

229 Similar observations have already been made by Ma et al. in the study of the decomposition of C/PPS 230 under air [18]. When heated in an oxidizing atmosphere at temperatures higher than its melting 231 temperature, PPS can crosslink like a thermosetting polymer thus having a higher thermal stability. If the 232 delay in the onset of decomposition is only observed in C/PPS composite, this suggests that these 233 phenomena are promoted by the presence of fibres. As for plain PPS resin pyrolysis and char oxidation 234 overlap in the C/PPS. Nevertheless the fact that the second peak of MLR ends with a mass loss of 43% 235 equivalent to the matrix mass in the composite, it tends to indicate that oxidation of char and fibres occurs 236 separately and not simultaneously (Figure 4).

Under air, the thermal decomposition of PPS begins at 508°C. For the same heating rate, decomposition begins at 503°C and 502°C respectively under N<sub>2</sub> and O<sub>2</sub> (see Table 1). Pyrolysis results in a mass loss of 39%, which is lower than that observed under inert atmosphere (Figure 5a), which is consistent with the observations made in the case of a PEEK resin by Patel et al [19-20]. As under dioxygen, oxidation begins before the pyrolysis ends. Nevertheless the appearance of the characteristic peak of pyrolysis on the MLR curve MLR = f(T) indicates that pyrolysis is almost completed when oxidation begins under air (Figure 5b) while it did not even reach its maximum rate when this transition occurs under O<sub>2</sub>.

244

#### 245 **3.2** Determination of porosities rate as a function of the degree of decomposition

246 C/PPS laminates specimens undergo different degrees of thermal decomposition when they are subjected to 247 isothermal conditions for different exposure times in a primary vacuum furnace (oxidizing atmosphere). 248 Three temperature levels (465-500-530°C) and 6 exposure times (5-10-20-30-40-60 min) were considered 249 to induce changes in the residual mass associated with thermal decomposition. From the evaluation of the 250 residual mass it is therefore possible to assess the changes in the degree of decomposition vs time 251 according to Eq. (1), as well as the porosity rate vs time with Eq. (2) and (3). Figure 6a represents the 252 evolution of specimens' residual mass as a function of the exposure time at given temperatures. The initial 253 decrease in the residual mass is all the more significant than the testing temperature is elevated. As a 254 consequence, the degree of decomposition ranges from 50 to 80% after a 5 minutes exposure (Fig. 6b). The

255 transient stage lasts about 10 minutes before the mass loss and the degree of decomposition reach a 256 stationary state (Fig. 6). During the transient stage, the higher the test temperature, the higher the thermal 257 decomposition rate is contrary to what is observed during the stationary stage. After a 40 minutes exposure, 258 all the curves representing the degree of decomposition vs time converge, suggesting that regardless the 259 testing temperatures, the differences in the thermal decomposition kinetics ultimately result in the same 260 degree of decomposition. Finally, figure 7 represents the porosity rate as a function of the degree of 261 decomposition for the different testing temperatures. It appears that all the experimental points virtually follow the same evolution to reach a plateau corresponding to about 35% of porosities within the 262 263 specimens. From these curves, one can assume that the porosities rate is very well correlated with the 264 degree of decomposition. The knowledge of the porosities rate is important as porosities within the 265 laminates are stress concentrators contributing to the degradation of the mechanical properties.

266

268

#### 267 **3.3** Tensile mechanical testing under isothermal conditions: monotonic loading

#### 269 **3.3.1** Evolution of axial stiffness with temperature

The evolution of the axial stiffness under different isothermal conditions is shown in Figure 8. The material initially loses 14% of its axial stiffness when testing temperature becomes higher than the glass transition temperature of the PPS matrix (about 98°C, see section 2.1). This decrease may be attributed to the decrease in the shear modulus of the  $\pm 45^{\circ}$  plies during softening of the matrix (-67% at Tg [21]). Above the glass transition temperature, the axial stiffness of the laminate decreases gradually up to 220°C. This phenomenon is associated with the decrease in shear strength of the PPS matrix and the fibre-matrix interface as the viscosity of the matrix increases.

There is a significant drop in axial stiffness for a temperature taken between 220 and 270°C. This can be linked to the melting of the matrix ( $T_m=280^\circ$ C, see section 2.1) and the significant degradation of the fibermatrix interface. Indeed, according to the results of DSC [12], the melting occurs between 220 and 295°C (even if the shape of the melting peak suggests that most of the crystalline zones are destroyed around 280 °C). After melting, the ±45° plies no longer play a mechanical role because their behaviour is driven by

282 the matrix. Beyond that temperature, the material has a residual stiffness equal to 58% which comes solely 283 from the contribution of  $0/90^{\circ}$  oriented plies. The latter initially bear 73% of the load (according to laminate theory), the decrease in their stiffness after melting can be estimated at 19%. These observations 284 285 are in agreement with the results obtained by Mahieux el al. on a C/PPS laminate [22]. Thus, the stiffness reductions of constitutive elements considered individually do not explain the decrease with temperature 286 observed in the C/PPS composite laminates. The PPS has a stiffness 100 times lower than that of the 287 288 carbon fibres, which virtually retain their initial stiffness at this temperature level. The decrease in the 289 stiffness of the  $0/90^{\circ}$  plies may result from other damage mechanisms such as the appearance of transverse 290 cracks at the interface between strands and matrix. These mechanisms are suspected to take place mainly at 291 the overlap areas of the longitudinal and transverse strands as a consequence of the stress concentration 292 induced by longitudinal strands (mechanically loaded) on the transverse strands (Fig. 9), as well as 293 metadelamination.

294 Above the melting temperature, the axial stiffness no longer changes, at least until 520°C (maximum 295 temperature studied). When the ±45° plies have lost all rigidity after PPS melting, the axial stiffness of the 296 material is mainly due to the stiffness carbon fibres parallel to the loading direction, which is virtually 297 unchanged up to 1000-1400°C (depending on the fibres) in an inert atmosphere [23]. Then the longitudinal 298 stiffness of the composite is assumed to be virtually unchanged up to these temperatures, unless fibres 299 undergo oxidation. However these assumptions cannot be confirmed here because the behaviour of C/PPS 300 could not be characterized for temperatures higher than 520°C due to the ignition of pyrolysis gases into 301 the tube furnace.

302

#### 303 **3.3.2** Tensile response to failure under different isothermal conditions

Figure 10 shows the influence of different isothermal conditions on the tensile response of quasi-isotropic C/PPS laminates whose mechanical behavior is fibre-dominated. The ultimate tensile strength dramatically decreases (about 25% of its initial value – see Table 2) between room temperature to 470°C (lower than the onset decomposition temperature). At 220°C, the material exhibits a quasi-linear behaviour with a bending at around 180 MPa (referred to as knee point in the literature [24]) characteristic of matrix cracking, which occurs most frequently in overlapping areas of strands (Figure 9a). The catastrophic failure is driven by the 0° fibres whose elongation at failure is significantly lower than the PPS matrix one. The observation of specimens surfaces show a womb type failure surface resulting from the poor adhesion of the fibre-matrix interface, which is often observed in composites with thermoplastic matrices. This poor adhesion is promoted by the high temperatures and low viscosity of the matrix (Fig. 11).

At 270°C, the behaviour remains generally elastic-fragile, with a noticeable inflection around 25 MPa. This non-linearity is associated with the localized crushing of the strands in the overlap area, which first results in: (i) deformation localization in resin-rich areas and (ii), only then, in matrix cracking. On the front and rear faces of the specimens, the surface crack densities is more important than at 220°C (Fig. 9b). The ultimate stress is between 2 and 3 times lower than at 220°C and the elongation at failure is about 20% lower, which means that damage can also be explained by the higher density of inter- and intra-laminar cracks than at 220°C (Fig. 12).

321 For temperatures higher than T<sub>m</sub>, significant changes in the mechanical response are observed. Before 322 melting, the fibres of the same strand are held by the matrix and elongate evenly within the strand. After 323 melting, the cohesion of the strand is no longer insured by the matrix, allowing significant transverse 324 contraction of the fibres and a more significant elongation. Thus, for stresses higher than 70 MPa, the elongation of the  $0^{\circ}$  strands is accompanied by the generalization of the necking along the  $0^{\circ}$  direction. 325 This necking ultimately results in a generalized necking of the 90° oriented plies, which greatly increases 326 327 the bending force at the crimp (where the warp strands undulate over the weft strands) and leads to the 328 misalignment of the strands (Fig. 13a).

Beyond a certain elongation, the generalization of necking is such that the transverse strands are strongly crushed by the longitudinal strands. Such crushing leads to significant out-of-plane displacements resulting in surface bending effects and extensive delamination (Fig. 14). In  $\pm 45^{\circ}$  plies, the fusion of the matrix is accompanied by a reorientation of the strands in the direction of solicitation. They then undergo a shear stress at the level of their overlapping areas. The space between the strands decreases until they enter the contact, causing the rotation to be blocked and their transverse contraction to begin [25]. The transition between the two phenomena (reorientation and compaction) is characterized as follows by a "shear locking" angle. When the specimen is elongated, the compaction increases and results in the stiffening of rotation of  $\pm 45^{\circ}$  plies leading to the increase in laminates axial stiffness.

338 For temperatures higher than  $T_m$ , the actual failure of the specimens could not be observed. Indeed, the 339 necking of  $0^{\circ}$  strands extends along the  $0^{\circ}$  direction until it reaches the area of the specimen taken in the 340 machine grips. Necking generalization is associated with an elongation of approximately 40% and a significant reduction (about 25%) in their initial diameter (Fig. 13b). Tensile tests suggest that both 341 342 deformation and damage mechanisms significantly change in C/PPS laminates subjected to monotonic 343 loading at temperatures higher than PPS matrix melting temperature. However, creep loadings are more 344 representative of the critical service conditions met by mechanically loaded composite parts exposed to a fire scenario. From the tensile failure behaviour of C/PPS laminates investigated in this section, significant 345 changes in the monotonic thermomechanical behaviors are observed at temperatures higher than T<sub>m</sub>. In 346 347 quasi-isotropic C/PPS laminates whose mechanical behaviour is driven by 0° plies, the rate-dependent 348 behaviour is very limited at temperatures lower than T<sub>m</sub> [26], but it is expected to be much more important 349 at temperatures higher than T<sub>m</sub>.

350

351 **3.3.3** Tensile mechanical testing under isothermal conditions: creep loading

The evolution of time to failure as a function of tensile creep stress is shown in Figure 15. The time to failure corresponds to the time elapsed since the application of mechanical loading. The time to failure significantly decreases as creep stress increases. As a result, three specific failure mechanisms have been identified in C/PPS laminates under creep loading depending on the applied creep stress:

• For a creep stress higher than  $0.25\sigma_u$ , the failure occurs even before the material reaches its melting temperature. On the one hand, the failure therefore results from the decrease in the mechanical strength of the ±45° plies (related to matrix softening and degradation of the fiber/matrix interface). On the other hand, it is associated with the appearance of transverse cracks 360

361

and meta-delamination in  $0/90^{\circ}$  oriented plies (Fig. 9a and 12a). The failure mechanism is similar to that observed in figure 11, i.e. a transverse break of the fibres at  $0^{\circ}$ .

362 For intermediate creep stresses  $(0.11\sigma_u \le \sigma_{creep} \le 0.15\sigma_u)$ , failure occurs at the beginning of the creep test or in some cases shortly before the material has reaches 320°C. Thus, the failure can be 363 364 associated with matrix melting and damage mechanisms similar to those observed during tensile 365 tests at 320°C. The creep stress is then approximately equivalent to the one for which necking starts at 320°C (Fig. 10). The creep stress being higher than the stress levels where necking occurs 366 in monotonous tensile tests, the deformation mechanisms that occur at that time (elongation of the 367 longitudinal strands and crushing of transverse strands in  $0/90^{\circ}$  plies, reorientation of  $\pm 45^{\circ}$  plies) 368 369 will be initiated and developed within a few seconds, resulting in a deformation of the specimen without reaching ultimate failure, in agreement with the mechanisms observed during monotonous 370 371 tension (Fig. 13b).

- For a stress lower than 60 MPa, there is an increase in the elongation of the specimen as temperature increases, but once 320°C is reached, the deformation no longer evolves. Indeed, despite matrix melting, the applied stress is too low to initiate necking.
- 375

377

#### 376 4. Conclusion

In the literature, there are very few studies dealing with the mechanical behaviour of thermoplastic matrix 378 379 composite materials beyond matrix melting temperature  $T_m$ . Through the results and discussion proposed in 380 the present work, melting and thermal decomposition are instrumental to rule the tensile behavior of quasi-381 isotropic C/PPS laminates. Between the ambient temperature and T<sub>m</sub>, the laminates axial stiffness decreases with increasing temperature, mainly due to the loss of stiffness of the  $\pm 45^{\circ}$  oriented plies and the 382 383 degradation of the fibre-matrix interface. Beyond T<sub>m</sub>, the axial stiffness no longer changes, as long as no 384 oxidation takes place. Conversely, matrix melting significantly influences the damage mechanisms within 385 the laminate. The bonding of carbon fibres within the strands is no longer ensured, and the  $0^{\circ}$  strands 386 experience necking resulting in a much higher elongation than the one observed before matrix melting.

This elongation comes along with other phenomena such as the reorientation of the  $\pm 45^{\circ}$  plies and the crushing of transverse strands that are not observed before melting. Finally, for testing temperatures close to the onset decomposition temperature, porosities appear and grow within the laminates. The porosities rate is very well correlated with the degree of decomposition. The knowledge of porosities rate is utmost important as they are stress concentrators contributing to the degradation of the mechanical properties.

- 392
- 393
- 394 **References**
- 395 [1] A.P. Mouritz, A.G. Gibson. Fire properties of polymer composite materials. N° 143 Solid mechanics
  396 and its applications. Springer, Dordrecht, 2006.
- 397 [2] T.N.A. Browne. A model for the structural integrity of composite laminates in fire. PhD doctoral
   398 dissertation, University of Newcastle upon Tyne, 2006.
- [3] A.G. Gibson, M.E.O. Torres, T.N.A. Browne, S. Feih, A.P. Mouritz. High temperature and fire
  behaviour of continuous glass fibre/polypropylene laminates. Composites Part A: Applied Science and
  Manufacturing, 41(9):1219–1231, 2010.
- 402 [4] B. Vieille, A. Coppalle, C. Keller, M.-R. Garda, Q. Viel, E. Dargent. Correlation between post fire
- 403 behavior and microstructure degradation of aeronautical polymer composites. Materials and Design 2015;
  404 74:76-85.
- 405 [5] A. Atreya et S. Agrawal : An experimental and theoretical investigation into burning characteristics of
- 406 PPS-glass fiber composites. In 8th AIAA/ASME joint thermophysics and heat transfer conference, 2002.
- 407 [6] D. Drysdale. An introduction to fire dynamics. John Wiley & Sons, 2011.
- 408 [7] C. Mercadé : Modélisation de la dégradation d'un matériau composite carbone-époxy soumis à une
- 409 sollicitation thermo-mécanique couplée. Application aux réservoirs d'hydrogène de type IV. Thèse de
- 410 doctorat, Ecole Nationale Supérieure de Mécanique et d'Aérotechnique Chasseneuil-du-Poitou, 2017.
- 411 [8] R.L. Coble and W.D. Kingery. Effect of porosity on the physical properties of sintered alumina. Journal
- 412 of the American Ceramic Society, 1956; 39:381.

- 413 [9] T.N.A. Browne, Fire Behaviour of Composite Laminates, Ph.D. thesis, University of Newcastle upon
  414 Tyne, 2006.
- 415 [10] A. G. Gibson, M. E. O. Torres, T. N. A. Browne, S. Feih et A. P. Mouritz : High temperature and fire
- 416 behaviour of continuous glass fibre/polypropylene laminates. Composites Part A : Applied Science and
- 417 Manufacturing, 41(9):1219–1231, 2010.
- 418 [11] S. Feih, Z. Mathys, A. G. Gibson et A. P. Mouritz : Modelling the compression strength of polymer
- 419 laminates in fire. Composites Part A : Applied Science and Manufacturing, 38(11):2354–2365, 2007.
- 420 [12] D. Blond, B. Vieille, M. Gomina, L. Taleb. Correlation between physical properties, microstructure
- 421 and thermo-mechanical behavior of PPS-based composites processed by stamping. Journal of Reinforced
- 422 Plastics and Composites 2014; 33(17): 1656-1668.
- 423 [13] J.H. Flynn. The historical development of applied nonisothermal kinetics. In Thermal Analysis,
- 424 Volume 2, pages 1111–1126. R.F. Schwenker and P.D. Garn, New York, 1969.
- 425 [14] B. Madsen, H. Lilholt. Physical and mechanical properties of unidirectional plant fibre composites an
- 426 evaluation of the influence of porosity, Composites Science and Technology 2003, 63(9): 1265-1272.
- 427 [15] Test standard EN 6035, Aerospace series Fiber-reinforced plastics Test Method. Determination of
- 428 notched and unnotched tensile strengthPublished by the European Association of Aerospace Industries
- 429 (AECMA), april 1996.
- 430 [16] S. Feih, A. P. Mouritz. Tensile properties of carbon fibres and carbon fibre-polymer composites in
- 431 fire. Composites Part A : Applied Science and Manufacturing 2012, 43(5):765–772.
- [17] P. Tadini, N. Grange, K. Chetehouna, N. Gascoin, S. Senave, I. Reynaud. Thermal degradation
  analysis of innovative PEKK-based carbon composites for high-temperature aeronautical components.
  Aerosp Sci Technol 2017; 65:106–16. doi:10.1016/j.ast.2017.02.011.
- 435 [18] C.-C.M. Ma, H.-C. Hsia, W.-L. Liu, J.-T. Hu. Studies on Thermogravimetric Properties of
- 436 Polyphenylene Sulfide and Polyetherether Ketone Resins and Composites. Journal of Thermoplastic
- 437 Composite Materials 1988; 1(1):39–49.

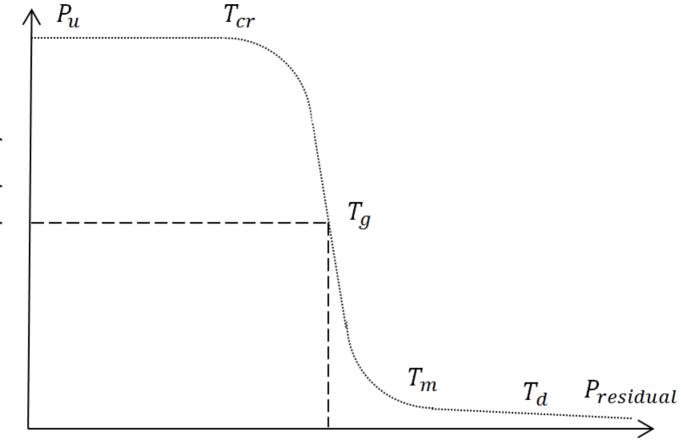
- [19] P. Patel, T.R. Hull, R.W. McCabe, D. Flath, J. Grasmeder, M. Percy. Mechanism of thermal
  decomposition of poly(ether ether ketone) (PEEK) from a review of decomposition studies. Polymer
  Degradation and Stability 2010; 95(5):709–718.
- 441 [20] P. Patel, T.R. Hull, R. E. Lyon, S.I. Stoliarov, R.N. Walters, S. Crowley, N. Safronava. Investigation
- 442 of the thermal decomposition and flammability of PEEK and its carbon and glass-fibre composites.
- 443 Polymer Degradation and Stability 2011; 96(1):12–22.
- 444 [21] B. Vieille, J. Aucher, L. Taleb. Influence of temperature on the behavior of carbon fiber fabrics
- reinforced PPS laminates. Materials Science and Engineering: A 2009; 517(1–2): 51-60,
- 446 [22] C. A. Mahieux et K. L. Reifsnider : Property modeling across transition temperatures
- 447 in polymers : application to thermoplastic systems. Journal of Materials Science, 37:911–920, 2002.
- 448 [23] C. Sauder : Relation microstructure/propriétés à haute température dans les fibres et matrices de
- 449 carbone. Thèse de doctorat, Bordeaux 1, 2001.
- 450 [24] T. Osada, M. Mizoguchi et M. Kotaki : Initial micro fracture behavior of woven fabric composites. In
- 451 Proceedings of the 13th International Conference on Composite Materials, Bejing, 2001.
- 452 [25] S.V. Lomov, Ph. Boisse, E. Deluycker, F. Morestin, K. Vanclooster, D. Vandepitte, I. Verpoest et A.
- 453 Willems : Full-field strain measurements in textile deformability studies. Composites Part A : Applied
- 454 Science and Manufacturing, 39(8):1232–1244, 2008.
- 455 [26] W. Albouy, B. Vieille, L. Taleb, Experimental and numerical investigations on the time-dependent
- 456 behavior of woven-ply PPS thermoplastic laminates at temperatures higher than glass transition
- 457 temperature. Composites Part A: Applied Science and Manufacturing 2013; 49: 165-178.
- 458

459


#### 460 List of figure

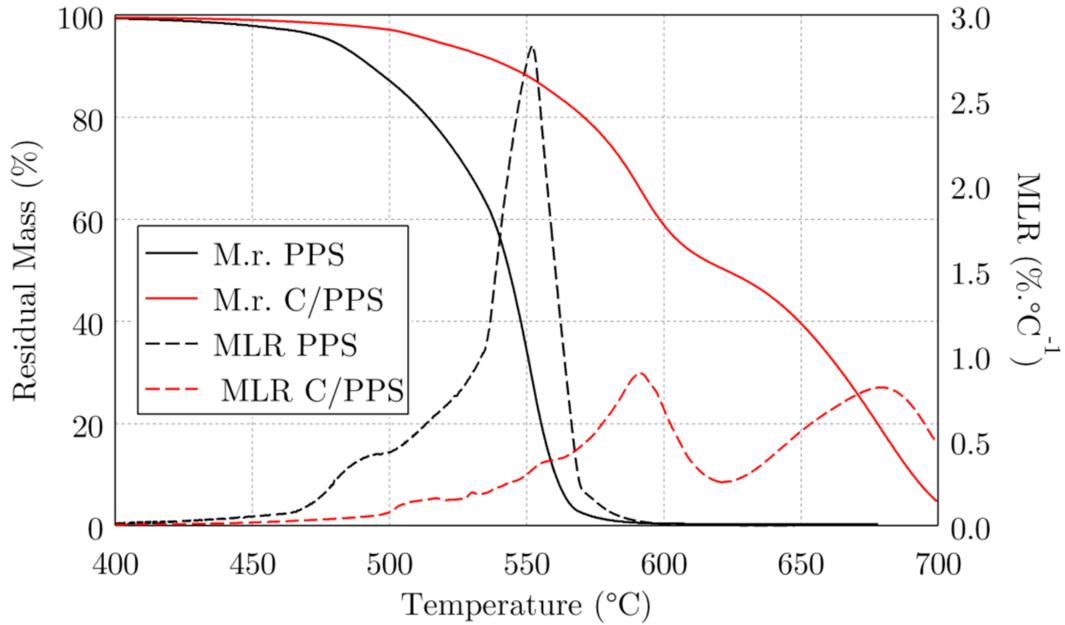
- 461 Fig. 1 Influence of isothermal heating on the mechanical property of PMC laminates (Adapted from [1])
- 462 Fig. 2 Tensile specimens used for characterizing the mechanical behaviour of C/PPS laminates under
- 463 homogeneous and isothermal temperature conditions
- 464 Fig. 3 TGA tests under O<sub>2</sub>: evolution of the residual mass and the decomposition rate (MLR) of plain PPS
- 465 resin and C/PPS as a function of temperature
- 466 Fig. 4 Evolution of the decomposition rate under  $O_2$  as a function of the mass loss
- 467 Fig. 5 Thermal decomposition of the plain PPS resin and C/PPS composites: (a) Residual mass and
- 468 decomposition rate (MLR) under air in as a function of temperature (b) Decomposition rate as a function of
- 469 degree of decomposition
- 470 Fig. 6 Study of the thermal decomposition in C/PPS laminates subjected to isothermal conditions:
- 471 Evolution of the residual mass (a) and the degree of decomposition (b) vs time
- 472 Fig. 7 Evolution of the porosities rate vs the degree of decomposition in C/PPS laminates subjected to
- 473 isothermal conditions
- 474 Fig. 8 Evolution of the axial stiffness of quasi-isotropic C/PPS laminates under isothermal conditions
- 475 Fig. 9 C/PPS laminates front view observations, before failure at: (a) 220°C (b) 270°C
- 476 Fig. 10 Influence of temperature on the tensile response of quasi-isotropic C/PPS laminates
- 477 Fig. 11 Fractographic observations of tensile failure surfaces at 220°C
- 478 Fig. 12 Quasi-isotropic C/PPS laminates edge after failure: (a) 220°C (b) 270°C
- 479 Fig. 13 (a) Disalignment of transverse strands coming along with the necking along the 0° direction (b)
- 480 Generalization of necking and crushing of transverse strands (for  $T > T_m$ )
- 481 Fig. 14 Quasi-isotropic C/PPS laminates edge after failure at 470°C
- 482 Fig. 15 Creep test at 320°C: time to failure as a function of creep stress

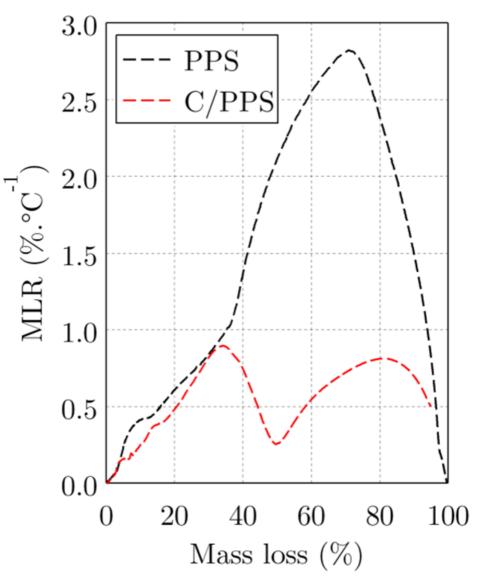
483



Temperature T

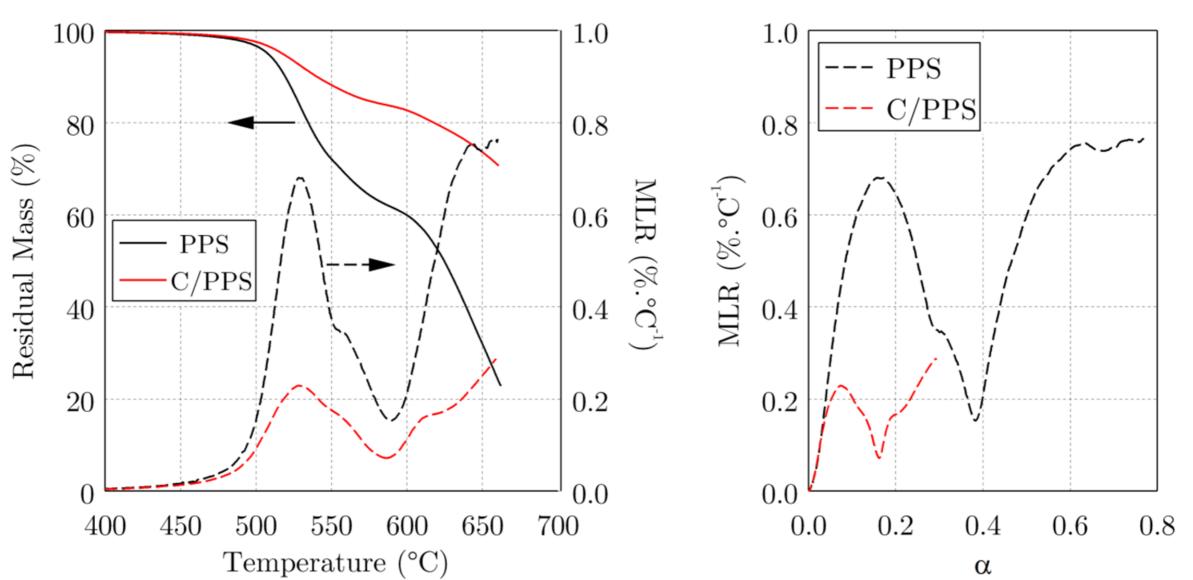


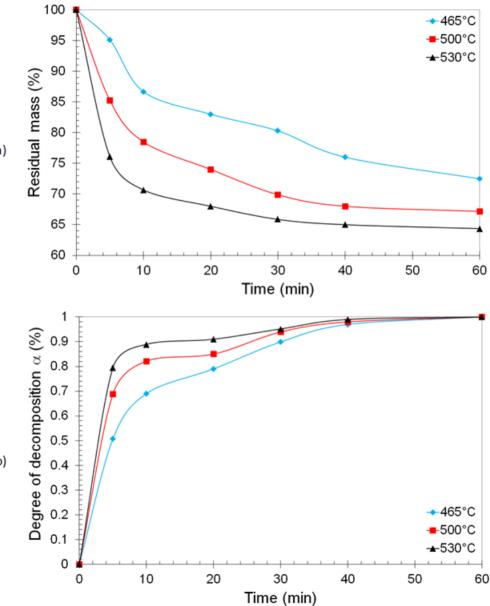




(a)

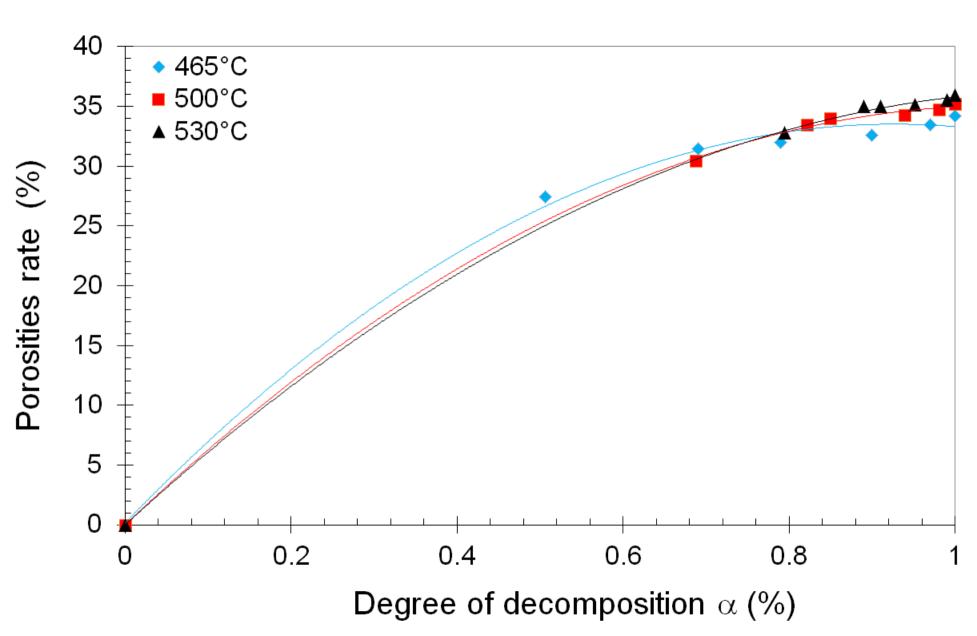
(b)

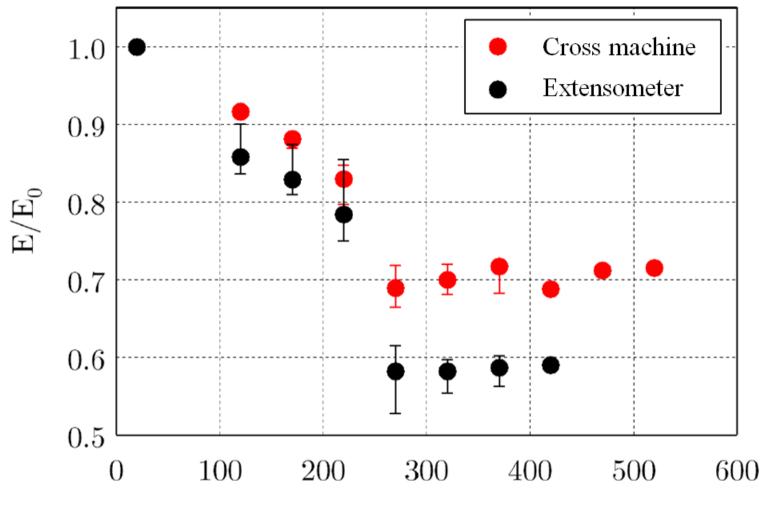




(a)


(b)






Temperature (°C)

# Loading direction

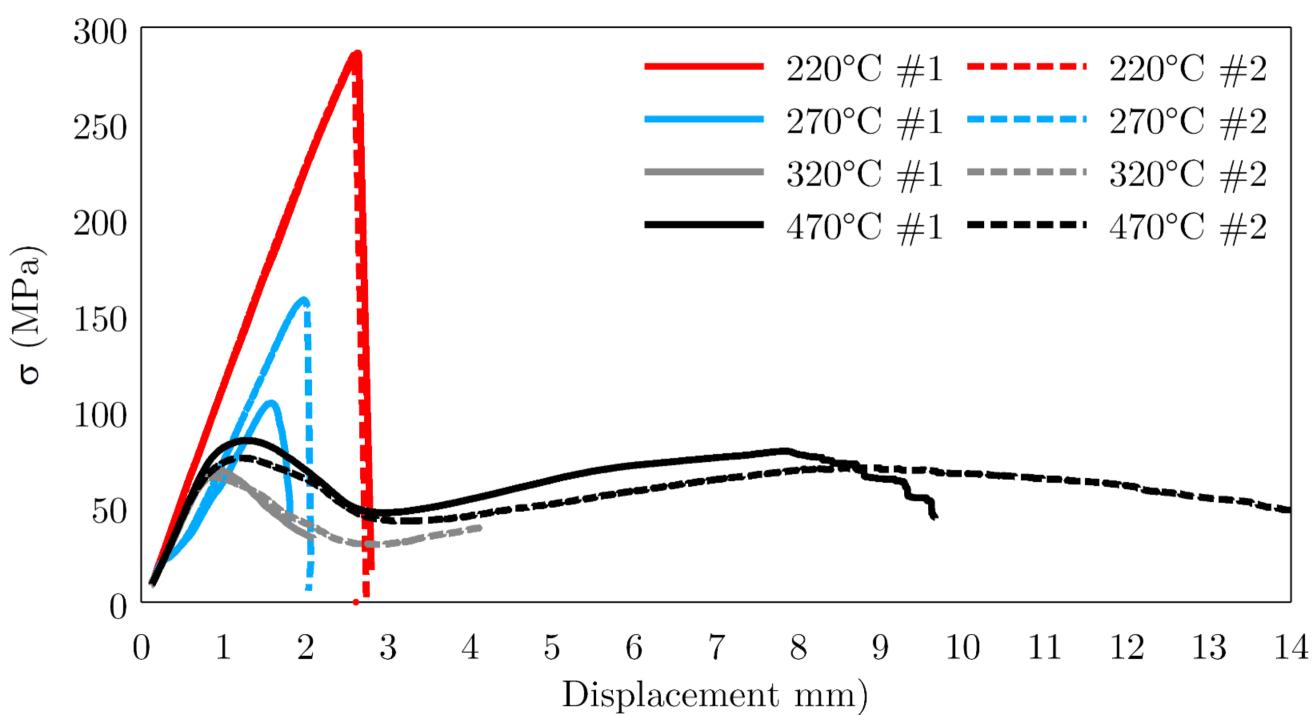


(a)


# Transverse matrix cracking




(b)




## Splitting of transverse strands



Transverse failure of longitudinal strands






Disalignment of transverse strands

(b)

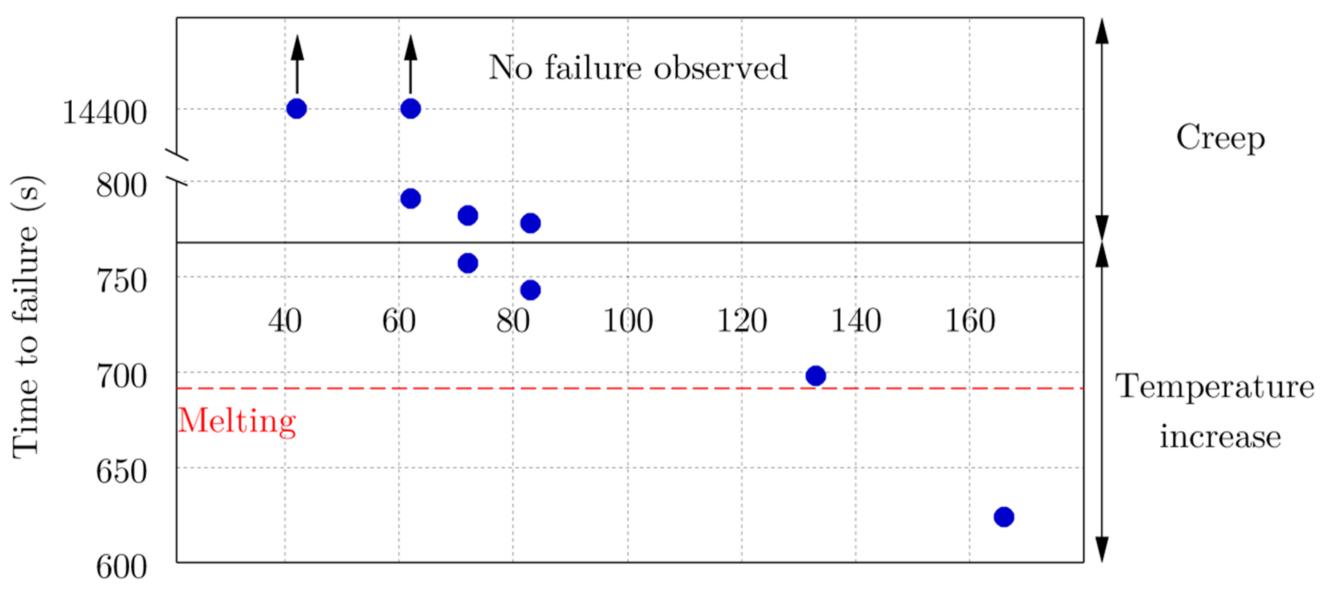


Crushing of transverse strands

Generalized necking of 0° strands



Delamination and bending of the transverse strands on the external plies



Creep stress (MPa)

Т	ab	les

	$N_2$	$O_2$	Air	
Plain PPS resin	503°C	502°C	508°C	
C/PPS composite	483°C	515°C	517°C	

Table 1 - Temperature at the onset of decomposition of plain PPS and C/PPS composites under different atmospheres

	RT	220°C	270°C	320°C	470°C
$\sigma_u (MPa)$	514±8	286±1	131±38	68±3	80±6

Table 2 – Evolution of the ultimate tensile strength with temperature