

A basin-free spherical shape as an outcome of a giant impact on asteroid Hygiea

P. Vernazza, L. Jorda, P Ševeček, M. Brož, M. Viikinkoski, J. Hanuš, B.

Carry, A. Drouard, M. Ferrais, M. Marsset, et al.

▶ To cite this version:

P. Vernazza, L. Jorda, P Ševeček, M. Brož, M. Viikinkoski, et al.. A basin-free spherical shape as an outcome of a giant impact on asteroid Hygiea. Nature Astronomy, 2019, 4, pp.136-141. 10.1038/s41550-019-0915-8 . hal-02346869

HAL Id: hal-02346869 https://hal.science/hal-02346869

Submitted on 5 Nov 2019

HAL is a multi-disciplinary open access archive for the deposit and dissemination of scientific research documents, whether they are published or not. The documents may come from teaching and research institutions in France or abroad, or from public or private research centers. L'archive ouverte pluridisciplinaire **HAL**, est destinée au dépôt et à la diffusion de documents scientifiques de niveau recherche, publiés ou non, émanant des établissements d'enseignement et de recherche français ou étrangers, des laboratoires publics ou privés.

A basin-free spherical shape as outcome of a giant impact on asteroid Hygiea

P. Vernazza¹, L. Jorda¹, P. Ševeček², M. Brož², M. Viikinkoski³, J. Hanuš², B. Carry⁴, A. Drouard¹, M. Ferrais⁵, M. Marsset⁶, F. Marchis^{1,7}, M. Birlan⁸, E. Podlewska-Gaca^{9,10}, E. Jehin⁵, P. Bartczak⁹, G. Dudzinski⁹, J. Berthier⁸, J. Castillo-Rogez¹¹, F. Cipriani¹², F. Colas⁸, F. DeMeo⁶, C. Dumas¹³, J. Durech², R. Fetick^{1,14}, T. Fusco^{1,14}, J. Grice^{4,15}, M. Kaasalainen³, A. Kryszczynska⁹, P. Lamy¹, H. Le Coroller¹, A. Marciniak⁹, T. Michalowski⁹, P. Michel⁴, N. Rambaux⁸, T. Santana-Ros¹⁶, P. Tanga⁴, F. Vachier⁸, A. Vigan¹, O. Witasse¹², B. Yang¹⁷, M. Gillon⁵, Z. Benkhaldoun¹⁸, R. Szakats¹⁹, R. Hirsch⁹, R. Duffard²⁰, A. Chapman²¹, J. L. Maestre²²

¹Aix Marseille Université, CNRS, LAM (Laboratoire d'Astrophysique de Marseille) UMR 7326, 13388, Marseille, France

² Institute of Astronomy, Charles University, Prague, V Holešovičká ch 2, 18000, Prague 8, Czech Republic

³Mathematics and statistics, Tampere University, PO Box 553, 33101, Tampere, Finland

⁴Université Côte d'Azur, Observatoire de la Côte d'Azur, CNRS, Laboratoire Lagrange, 06304, Nice Cedex 4, France

⁵Space sciences, Technologies and Astrophysics Research Institute, Université de Liège, Allée du 6 Août 17, 4000, Liège, Belgium

⁶Department of Earth, Atmospheric and Planetary Sciences, MIT, 77 Massachusetts Avenue, Cambridge, MA 02139, USA

⁷SETI Institute, Carl Sagan Center, 189 Bernado Avenue, Mountain View CA 94043, USA

⁸IMCCE, Observatoire de Paris, 77 avenue Denfert-Rochereau, 75014 Paris Cedex, France

⁹Astronomical Observatory Institute, Faculty of Physics, Adam Mickiewicz University, Słoneczna 36, 60-286 Poznań, Poland

¹⁰Institute of Physics, University of Szczecin, Wielkopolska 15, 70-453 Szczecin, Poland

¹¹Jet Propulsion Laboratory, California Institute of Technology, 4800 Oak Grove Drive, Pasadena, CA 91109, USA

¹²European Space Agency, ESTEC - Scientific Support Office, Keplerlaan 1, Noordwijk,
2200 AG, The Netherlands

¹³TMT Observatory, 100 W. Walnut Street, Suite 300, Pasadena, CA 91124, USA

¹⁴ONERA, The French Aerospace Lab BP72, 29 avenue de la Division Leclerc, 92322 Chatillon Cedex, France

¹⁵Open University, School of Physical Sciences, The Open University, MK7 6AA, UK

¹⁶Departamento de Física, Ingeniería de Sistemas y Teoría de la Señal, Universidad de Alicante, E-03080 Alicante, Spain

¹⁷European Southern Observatory (ESO), Alonso de Cordova 3107, 1900 Casilla Vitacura, Santiago, Chile

¹⁸Oukaimeden Observatory, High Energy Physics and Astrophysics Laboratory, Cadi Ayyad

University, Marrakech, Morocco

¹⁹Konkoly Observatory, Research Centre for Astronomy and Earth Sciences, Hungarian

Academy of Sciences, Konkoly Thege 15-17, H-1121 Budapest, Hungary

²⁰Instituto de Astrofísica de Andalucía (CSIC), Glorieta de la Astronomía S/N, 18008-

Granada, Spain

²¹Buenos Aires, Argentina

²²Observatorio de Albox (IAU code: Z90), Apdo. correos, 63. 04800 Albox - Almeria, Spain

Hygiea is the fourth largest main belt asteroid and the only known asteroid whose surface composition appears similar to that of the dwarf planet Ceres^{1,2}, suggesting a similar origin for these two objects. Hygiea suffered a giant impact more than 2 Gyr ago³ that is at the origin of one of the largest asteroid families. However, Hygeia has never been observed with sufficiently high resolution to resolve the details of its surface nor to constrain its size and shape. Here, we report high angular resolution imaging observations of Hygiea with the VLT/SPHERE instrument (~20 mas at 600 nm) that reveal a basin-free nearly spherical shape with a volume equivalent radius of 217 (±7) km, implying a density of 1944 (±250; 1-sigma) kg/m³. In addition, we determined a new rotation period for Hygiea, P~13.8h, that is half of the currently accepted value. Numerical simulations of the family forming event show that Hygiea's spherical shape and family can be explained by a collision with a large projectile (Diameter~75-150 km). By comparing Hygiea's sphericity with that of other solar system objects, it appears that Hygiea is nearly as spherical as Ceres, opening a possibility for this object to be reclassified as a dwarf planet.

Albeit being an easy target for ground based observations owing to its large angular diameter, Hygiea is the least studied of the four asteroids with diameters greater than 400 km (Ceres, Pallas, Vesta and Hygiea; Fig. 1), whose large sizes may have allowed them to reach hydrostatic equilibrium early in their history. It follows that a number of its basic physical properties, such as its shape and spin state have not yet been reliably constrained.

To constrain these physical properties, we performed - as part of our ESO large program⁴ - high angular resolution imaging observations of Hygiea with the SPHERE instrument on the Very Large Telescope (Paranal Observatory, Chile) at 12 different epochs in 2017 and 2018. We used the new-generation visible adaptive optics ZIMPOL⁵ in narrow

band imaging mode (N_R filter; central wavelength = 645.9 nm). In order to restore the optimal angular resolution of each reduced image, we used the MISTRAL myopic deconvolution algorithm⁶ alongwith a parametric Point Spread Function⁷. We then applied the All-Data Asteroid Modeling (ADAM⁸) algorithm to our set of deconvolved images to reconstruct the 3D shape model and the spin of Hygiea. The shape reconstruction was complicated by discernible albedo variegation apparent in the images (see Methods). To take into account such phenomenon, the relative brightness of each facet with respect to the surrounding ones was treated as a free parameter (we allowed a maximum variegation of ±30%) and we further defined a smoothing operator as a regularization term to prevent large deviations between neighboring facets. The comparison between the twelve adaptive optics epochs and the corresponding shape model projections is shown in Fig. 2.

Our best fits yielded semi-axes of 225 ± 5 km, 215 ± 5 km, and 212 ± 10 km and a volume equivalent radius of 217 ± 7 km. We found a rotational pole of right ascension $319 \pm 3^{\circ}$, declination $-46 \pm 3^{\circ}$ and a rotation period of 13.82559 ± 0.00005 h, that is half of the previously reported and widely accepted value⁹. Our rotation period is compatible both with all lightcurves acquired so far for Hygiea including the ones acquired with the TRAPPIST telescopes in parallel to our SPHERE observations (supplementary figure 1) and the SPHERE images. The axial ratios including their uncertainties appear compatible with the equilibrium MacLaurin spheroid. The specific angular momentum L_norm = L/sqrt(G M³ R) = 0.070 \pm 0.002 is lower than the bifurcation point (0.304) where the equilibrium figure becomes a triaxial Jacobi ellipsoid¹⁰.

Our shape and our best estimate of Hygiea's mass, $(8.32 \pm 0.80) \times 10^{19}$ kg (supplementary figure 2 and supplementary table 3), yield a density of 1944 ± 250 kg/m³. Such density is compatible, within errors, with Ceres' density¹¹ (2161.6 ± 2.5 kg/m³). Note that the reaccumulation process following the giant impact at the origin of the family (see

hereafter) may have trigggered some level of macroporosity and the original density of Hygiea may be even closer to that of Ceres. The high water fraction inferred in both cases alongwith their similar spectral properties^{1,2} imply a formation location beyond the snowline for these two bodies.

We observed Hygiea with sub-Earth latitudes near 50°S (first epoch) and 24°S (second epoch) so that the visible surface extended from 66°N through 90°S, leading to ~95% surface coverage. Surprisingly, none of our images and their associated contours (supplementary figure 3) revealed the large impact basin expected from the large size of the Hygiea family^{3,12} (volume-equivalent diameter (D_{eq}) of the family members ~ 100 km; see Methods). In comparison, Vesta possesses a large impact basin that is clearly observable from the ground^{13,7} (Fig. 1) although its family is smaller in volume than Hygiea's family by a factor of ~8 $(D_{eq} \sim 50 \text{ km})^{12}$. To quantify the overall absence of a large basin on Hygiea, we fit Hygiea's 3D shape model with an ellipsoid and subsequently measured the radial difference between the two shapes. We also calculated the volume fraction of excavated material as |Volume Body – Volume Ellipsoid| / Volume Body. We performed the same calculations for Ceres and Vesta. Our calculations show that the large-scale topography of Hygiea is similar to that of Ceres, implying a global lack of large impact basin across its surface. They also reveal that – similarly to Ceres - Hygiea's shape is very close to that of an ellipsoid. In the case of Vesta, the existence of a large depression is clearly observed in the histogram (supplementary figure 4).

To investigate the origin of Hygiea's nearly spherical shape as well as the absence of a large impact basin, we used a smoothed particle hydrodynamics (SPH) code¹⁴⁻¹⁶ to simulate the family-forming event. Our code is well adapted to simulate collisions of rotating and self-gravitating asteroids. We assumed monolithic basaltic material, the Tillotson equation of state¹⁷, the von Mises yield criterion¹⁸ to account for plastic deformations and the Grady-Kipp

model¹⁹ for fragmentation. The self-gravity has been implemented using the Barnes-Hut algorithm²⁰. All input parameters are listed in supplementary table 5. Prior to running the simulations, our code was tested against previous studies¹⁴, and we also carefully verified the stability of rotating objects as well as the validity of the gravity approximation by comparing it to the `brute-force' approach.

We performed a large number of simulations testing various projectile diameters (d_{imp} range: 70-150 km), impact angles (ϕ_{imp} range :15-60 deg), and initial rotation periods for the target (P_{pb} range: 3- ∞ h). Large values for the projectile diameter were required to match the large size of the Hygiea family. We further used a range of impact speeds from 5 up to 7 km/s. Both fragmentation and reaccumulation phases were computed by the SPH algorithm to resolve the shape of the largest remnant (i.e. Hygiea). Only for the final reaccumulation we switched to a more efficient N-body algorithm, using hard-sphere and perfect-merging approximations, to obtain a synthetic family and its size frequency distribution (SFD). The numerical model is described in detail in Methods.

A first outcome of our simulations is that Hygiea's final shape is highly spherical, regardless the diameter of the impactor (in the 75-150 km size range) and the impact angle (Fig. 3). In particular, all pre-existing surface features have been erased implying that the observed absence of a large impact basin on Hygiea is a natural outcome of the family forming impact. We further used the SFD of the observed family to better constrain the parameters of the giant collision. It appears that the observed SFD can be matched either by head-on (0-30 deg) $d_{imp} = 75$ km impacts, or alternatively oblique (30-60 deg) $d_{imp} = 150$ km impacts, although only the head-on impacts form one or few intermediate-sized (40 km<D<100 km) fragments; no such fragments are formed for impact angles greater than 45°. Given that the second largest body of the family [(1599) Giomus; see Methods] is indeed an intermediate-sized fragment, the head-on impact is more plausible. It follows that the

impactor had likely $d_{imp} \sim 100$ km. Our simulations imply that the impact fully damaged the parent body and resulted in substantial reaccumulation²¹. When Hygiea formed, macroscopic oscillations drove the material to behave as a fluid²², naturally resulting in the formation of a rotational equilibrium nearly spherical object (Fig. 3). Accordingly, the effective friction of the damaged material had to be negligible for Hygiea (see Methods). Some departures from a rotational equilibrium can occur only if the material regains its strength, e.g. when acoustic fluidization is stopped^{23,24}. Indeed, we detect global oscillations of the shape in our simulations (see supplementary figure 5), which logically occur on the keplerian time scale, i.e. 2.4 hours. Using a,b,c for semi-axes of a dynamically equivalent ellipsoid, we can explain the observed b/a and c/b ratios provided the fluidization stopped after approximately 4 hours. In contrast to Hygiea, the Rheasilvia basin on Vesta resulted from an impact by a D~65 km sized projectile²⁵. In this case, we suppose that, as Vesta is ~3 times more massive than Hygeia, the impact energy was not sufficient to completely shatter it and the collision ended up being an excavation event.

The nearly spherical shape of Hygiea led us to evaluate the possibility to classify this object as a dwarf planet. Any main belt asteroid satisfies right away three of the four characteristics required for an object being labelled a dwarf planet, namely a celestial body that (a) is in orbit around the Sun, (b) has not cleared the neighbourhood around its orbit, and (c) is not a satellite. The last requirement is to have sufficient mass for its self-gravity to overcome rigid body forces so that it assumes a *hydrostatic equilibrium nearly round* shape. To properly quantify this last and essentially main criterion, we measured the sphericity²⁶ of Hygiea (see Methods) for comparison with that of the terrestrial planets, the two dwarf planets Pluto and Ceres, and a few asteroids (Fig. 4). It appears that Hygiea is nearly as spherical as Ceres (ψ_{Hygiea} ~0.9975; ψ_{Ceres} ~0.9988). Hygiea could thus be classified as a dwarf planet, so far

the smallest in the solar system. We anticipate the discovery of several new dwarf planet candidates when 3D shape models become available for D>400 km trans-Neptunian objects.

Methods

Revision of Hygiea's rotation period

As part of our ESO large program⁴ (ID 199.C-0074; PI: P. Vernazza), we acquire complementary lightcurves when the pole solution of our target is not well constrained and/or when we are not able to reconstruct its 3D shape with ADAM⁸ possibly indicating a wrong estimate of its pole solution or of its rotation period. This is exactly the case for Hygiea. Since 1991 (ref 9), multiple authors have all reported a rotation period of 27.6 h for Hygiea²⁷, but there has always been a lack of densely sampled phased lightcurves for this object.

We therefore planned our observations assuming a 27.6h rotation period and we observed Hygiea with TRAPPIST-North and –South²⁸ over a ~40 nights timeframe. The phased lightcurve started to show an ordinary double-sinusoidal shape as our observations were going on. However, the lightcurve appeared to be perfectly symmetrical which is very unlikely. We then phased the data using the half period of ~13.8h, which produced a very convincing fit with a single peak lightcurve (supplementary figure 1). Assuming this new rotation period, we were able to reconstruct Hygiea's 3D shape model as well as to constrain its spin. In addition, the phasing of our VLT/SPHERE images acquired at several epochs became correct with such new rotation period which wasn't the case with the older one.

How round is Hygiea?

Contour extraction

We used a first approach, namely contour extraction⁷, in order to highlight the sphericity of Hygiea. We compare in supplementary figure 3 the contours of our Hygiea images with those of a sphere, revealing – on average - a minimal difference between the two. It is important to stress that the contours obtained with VLT/SPHERE are precise at the pixel level⁷.

Calculation of the sphericity

To constrain Hygiea's sphericity and compare it to that of other solar system bodies including planets and minor bodies (asteroids, comets), we applied a sphericity formula²⁶ to our 3D shape model. Following this formula, the sphericity is a function of the surface area and of the volume. However, the surface area is very sensitive to the surface topography and of the resolution of the 3D shape model. Therefore, performing a direct comparison of the sphericity of various objects having very different 3D shape model resolutions and/or topographies would lead to incorrect results. To overcome this problem and in order to perform a self consistent comparison, we computed the real spherical harmonic expansion coefficients (10th order) of the 3D shape model for each object^{4,29-40} (Pettengill et al. 1991, Thomas et al. 1994, Hudson et al. 2000, Ostro et al. 2000, Smith et al. 2001, Jorda et al. 2012, Preusker et al. 2012, Jaumann et al. 2012, Farnham 2013, Preusker et al. 2014, 2016, Vernazza et al. 2018, Viikinkoski et al. 2018). By doing so, we produced 3D shape models that reproduce well the overal shape of our objects ignoring the small scale topographic variations. An example of the procedure is highlighted in supplementary figure 6. As a final step, we applied the formula of the sphericity to these spherical harmonics models.

Hygiea's reflectance map

The best-quality SPHERE images were combined together into a cylindrical-projection map in order to study the main geological features of Hygiea. We call it a reflectance map because it contains both albedo and shadow information. Indeed, the limited number of observed geometries and the resolution of the images do not allow to accurately correct for illumination of local topography. As a consequence, we cannot always separate albedo information from shadowing effects.

The quality of each sequence of observations was evaluated according to three criteria: 1) the angular size of Hygiea at the time of the observation, 2) the presence, or not, of deconvolution artefacts in the images, and 3) the consistency of the location of the main albedo features on the surface of Hygiea across the full sequence of images. According to these criteria, the first two epochs of observations, 2017-06-23 and 2017-07-20 were found to provide the highest image quality. The images for these two epochs also exhibit the highest variability in reflectance seen across the surface of Hygiea, and include most of its main albedo features. We therefore chose to use only these images to maximize the resolution and reliability of our map, despite the fact that they only sample about one third of the total surface covered by our complete set of observations.

A photometric correction was applied to each image in order to correct the overall illumination gradient⁷. The asteroidocentric longitude and latitude of each pixel was measured using the ADAM shape model, and its value projected using an equidistant cylindrical projection. The individual maps built from the complete set of selected images were then combined together, using their overlapping regions to adjust their brightness level⁷. The combined map was finally normalized to the average geometric albedo of Hygiea of 7.2%.

The resulting reflectance map is shown in supplementary figure 7. It exhibits a wide range of values, with more than 20% variability with respect to the average, though shadowed regions enhance this variability. Several bright spots are clearly identifiable, the brightest one, located near λ =290°, $\phi = -30°$, showing a 10% brightness enhancement with respect to the average reflectance. The large dark region at λ =60°, $\phi = 0°$ is most likely a shadowed region, as it is located near the asteroid limb on the second sequence of images.

For comparison, we further show a reflectance map of Ceres (supplementary figure 7), built from our SPHERE observations following the same method as described above for Hygiea. Ceres was observed at one epoch as benchmark target for our observing program, the NASA Dawn mission providing us with the ground truth for that object. Similarly to Hygiea, we used only the best-quality image acquired for that object when building its map. This image contains Ceres' main albedo feature, the bright spot located in the Occator crater. Ceres is slightly brighter than Hygiea in average albedo (pv=0.09 versus pv=0.07). The range of reflectance values revealed by our observations for these two bodies is very similar, with about 20% variability. Ceres' bright spot in the Occator crater, located around λ =240°, ϕ = 20°, shows a 20% brightness enhancement with respect to Ceres' average. To conclude, alike for the density and the spectral properties, the reflectance/albedo properties of Hygiea and Ceres are highly similar.

Cratering on Hygiea

From our set of images, we could identify only two unambiguous craters, with respective diameters of 180 ± 15 km and 97 ± 10 km (supplementary figure 8). This low number of identified craters contrasts with the large number of craters recognized at the surface of Pallas

(Fig. 1) and that of (4) Vesta⁷ and (7) Iris⁴¹. Whereas this may be understood as Hygiea'surface being younger than that of the aforementioned bodies, it is unlikely to be the only explanation given that Hygiea's surface age (i.e. estimated formation time of the family) is estimated to be at least 3 Gyrs old³. Both the crater morphology and to a lesser extent the reflectance properties of the surface play an important role in the contrast between the crater rim and crater floor. Whereas bowl shaped craters will be easily identifyable from the ground leading to a clear contrast between the crater floor/walls and the crater rim, the same won't be true in the case of complex craters with a flat floor. Most likely, our observations imply a paucity of large (D>30 km which corresponds to our detection limit) bowl shaped craters in the case of Hygiea. This is an additional common feature between Hygiea and Ceres. In the case of Ceres, the Dawn mission has unambiguously revealed a heavily cratered surface⁴² where most D>10-15km craters are'nt bowl shaped but flat floored. By analogy with Ceres, this strongly supports the presence of water ice in the subsurface of Hygiea. The presence of water ice in the subsurface would also favor the relaxation of the surface topography as observed on Ceres⁴³ thus rending the remote sensing identification of craters on Hygiea more difficult.

Identifying the members of the Hygiea family

Prior to running the SPH simulations, we carefully identified the Hygiea family members using the proper elements⁴⁴ and the hierarchical clustering method⁴⁵, with the limit relative velocity $v_{cut} = 60$ m/s. We further used physical data to remove interlopers with incompatible spectra (supplementary figure 9 and supplementary table 4), color (using SDSS data⁴⁶) or albedo (using WISE⁴⁷ and AKARI⁴⁸ data). We found 6857 family members and constructed their size-frequency distribution (SFD). Besides the usual largest remnant (Hygiea), there is

one intermediate-sized asteroid, namely (1599) Giomus with D = 46 km whose near-IR spectrum is compatible with the one of Hygiea (supplementary figure 9). By summing up masses of fragments, we estimate the mass ejected during the collision is at least 1.7 % of the mass of (10) Hygiea. In comparison, the ejected mass of the Vesta family makes up only 0.5 % of (4) Vesta, suggesting the Hygiea-forming impact was substantially more energetic.

Numerical model

Impact simulations have been carried out using our SPH/N-body code OpenSPH. The code can perform both SPH and N-body simulations. It thus allows to run a whole simulation, from an initial fragmentation to a final reaccumulation. In all simulations presented here, the duration of the SPH simulation is $t_{\text{SPH}} = 24$ hours, which is sufficient for the largest remnant (as well as for the largest fragments) to gain a well-defined shape and damp any macroscopic oscillations. We then follow up with the N-body simulation for another $t_{\text{N-body}} = 10$ days in order to obtain the final SFD of the synthetic family. The hand-off between the SPH and N-body parts is done by simply changing the solver and modifying the particle radii, $R_i = [3M_i/(4\pi\rho)]^{1/3}$, in order to convert smoothed particles into hard spheres while preserving their masses and volumes.

The SPH solver computes particle accelerations due to the stress tensor and self-gravity, shock heating, material yielding and fragmentation. It further includes the artificial viscosity term for proper treatment of shocks, the artificial stress to suppress tensile instabilities and the correction tensor for consistent bulk rotation⁴⁹. The code can use either a frictionless rheology (von Mises criterion) or a more complex Drucker-Prager rheology^{15,50} which includes both internal friction for intact material and dry friction for damaged material. Motivated by the

observed round shape of (10) Hygiea, we used the simpler frictionless model, as the friction clearly did not play a major role in the Hygiea-forming impact. For comparison, we also ran simulations with various friction coefficients.

During N-body simulations, we searched for particle collisions, performing either an inelastic bounce or merging of collided particles, depending on their relative velocities and the spin rate of the merger. When particles merged, the resulting volume, velocity and spin rate of the merger was determined to conserve the total volume, momentum and angular momentum. Overlapping particles were treated the same way as collided particles; as we performed a late hand-off when relative velocities of particles inside individual fragments were already small, the respective particles underwent a quick merging and a precise handling of overlaps was not needed. Although merging erased the shape information, here we are only interested in fragment sizes and merging is thus a viable option.

Rheology in SPH simulations

In the simulations presented in the main text, we use the von Mises criterion. The yield stress is computed using $Y = (1 - D)Y_0$, were Y_0 is a material-specific, but pressure-independent constant and *D* is the scalar damage. In this model, fully damaged material experiences no friction and essentially behaves as a fluid.

To model friction of granular material (which would be especially important for asteroids and impacts much smaller than in Hygiea's case), we also implemented the Drucker-Prager rheology^{15,50} in our code. It defines the yield strength of intact material as:

$$Y_i = Y_0 + \frac{\mu_i P}{1 + \mu_i P / (Y_m - Y_0)}$$

where μ_i is the coefficient of internal friction, Y_0 the cohesion (yield strength at zero pressure) and Y_m the von Mises plasticity limit. For fully damaged rock, the yield strength is proportional to the pressure:

$$Y_d = \mu_d P$$

where μ_d is the coefficient of dry friction, which is related to the angle of repose. In the intermediate state where 0 < D < 1, the yield strength is given by a linear interpolation, $Y = (1 - D)Y_i + DY_d$.

The final shape of the largest remnant is affected by the coefficient of dry driction. However, using the model with non-negligible friction, $\mu_d > 0.1$, yields a very poor match to the observed round shape of (10) Hygiea (see Supplementary figure 10). This issue has been previously recognized by studies of cratering events^{24,25} and is commonly explained by introducing the acoustic fluidization. In the block model of acoustic fluidization, yield strength is further modified as:

$$Y_{vib} = \mu_d (P - P_{vib}) + \eta_l \varrho \dot{e}$$

where P_{vib} is the vibrational pressure, calculated from the maximum vibrational particle velocity⁵¹, η_1 the effective viscosity of fluidized material, $\dot{\epsilon}$ the strain rate. The vibrational velocity is exponentially attenuated after the impact, however, the time scale of this process is a free parameter. Instead of using the block model directly, we prefer the von Mises model, with a similar free parameter, i.e. the time scale of acoustic fluidization after which the body regains its strength. This model matches the observed shape very well (see main text Figure 3 and Supplementary Figure 10).

Parameters of the SPH simulations

We considered both the target and the impactor to be monolithic bodies with an initial density of the material ρ_0 = 2000 kg/m³, corresponding to the present-day density of Hygiea. We assumed material properties of basalt^{14,16}. The pressure and the sound speed were determined using the Tillotson's equation of state, assuming bulk modulus $A = 2.67 \times 10^{10}$ Pa, and specific energies for incipient and complete vaporization $u_{iv} = 4.72 \times 10^6$ J/kg and $u_{cv} = 1.82 \times 10^7$ J/kg, respectively. The strength model used the von Mises yield criterion with shear modulus μ = 2.27×10^{10} Pa, elasticity limit Y₀= 3.5×10^{9} Pa and specific melting energy u_{melt} = 3.4×10^{6} J/kg. To account for material fragmentation, we used the Grady-Kipp model with Weibull coefficient k= 4×10^{29} and Weibull exponent m = 9. In our simulations, the target had N ~ 4×10^5 particles, the spatial resolution being therefore around ~6 km which is sufficient to resolve hundreds of the family members. The number of particles for the impactor was chosen so as to obtain the same particle density as the target. The equations were integrated using a predictor-corrector method, time step of which has been limited by the CFL criterion with Courant number C= 0.2. A subset of our simulations and the used paraemters are diplayed in supplementary figure 5. Finally, the cumulative size-frequency distributions (SFD) of synthetic families are compared to the SFD of the observed Hygiea family in supplementary Figure 11.

Data availability

As soon as papers for our large program are accepted for publication, we make the corresponding reduced and deconvolved AO images and 3D shape models publicly available at http://observations.lam.fr/astero/.

Code availability

The code used to generate the 3D shape is freely available at <u>https://github.com/matvii/ADAM</u>. The code used to perform the SPH simulations is freely available at <u>https://gitlab.com/sevecekp/sph</u>.

References

Takir, D. & Emery, J. P. Outer Main Belt asteroids: Identification and distribution of four
 3-μm spectral groups. *Icarus* 219, 641-654 (2012).

2. Vernazza, P., Castillo-Rogez, J., Beck, P., et al. Different Origins or Different Evolutions? Decoding the Spectral Diversity Among C-type Asteroids. *Astron. J.* **153**, 10 pp. (2017).

3. Carruba, V., Domingos, R. C., Huaman, M. E., Santos, C. R. dos, Souami, D. Dynamical evolution and chronology of the Hygiea asteroid family. *Mon. Not. R. Astron. Soc.* **437**, 2279-2290 (2014).

4. Vernazza, P., Brož, M., Drouard, A., Hanuš, J., Viikinkoski, M., et al. The impact crater at the origin of the Julia family detected with VLT/SPHERE? *A&A* **618**, 16 pp. (2018).

5. Thalmann, C., Schmid, H. M., Boccaletti, A., Mouillet, D., Dohlen, K., et al. SPHERE ZIMPOL: Overview and performance simulation. Ground-based and Airborne Instrumentation for Astronomy II, *Proc. SPIE* **7014** (2008).

6. Fusco, T., Mugnier, L. M., Conan, J.-M., Marchis, F., Chauvin, G., et al. Deconvolution of astronomical images obtained from ground-based telescopes with adaptive optics. Adaptive Optical System Technologies II. Edited by Wizinowich, Peter L.; Bonaccini, Domenico. *Proc. SPIE* **4839**, 1065-1075 (2003).

7. Fetick, R. Jorda, L., Vernazza. P, et al. Closing the gap between Earth-based and interplanetary mission observations: Vesta seen by VLT/SPHERE. *A&A* 623, A6 (2019).

8. Viikinkoski, M., Kaasalainen, M., & Durech, J. ADAM: a general method for using various data types in asteroid reconstruction. *A&A* **576** (2015).

9. Michalowski, T., Velichko, F. P., Lindgren, M. et al. The spin vector of asteriod 10 Hygiea. *A&A Suppl. Series* **91**, 53-59 (1991).

10. Chandrasekhar, R. Ellipsoidal Figures of Equilibrium. Dover Publications, New York (1987).

11. Park, R. S., Vaughan, A. T., Konopliv, A. S., et al. High-resolution shape model of Ceres from stereophotoclinometry using Dawn Imaging Data. *Icarus* **319**, 812-827 (2019).

 Nesvorný, D., Brož, M., Carruba, V. Identification and Dynamical Properties of Asteroid Families. Asteroids IV, Patrick Michel, Francesca E. DeMeo, and William F. Bottke (eds.), University of Arizona Press, Tucson, 297-321 (2015). Thomas, P. C., Binzel, R. P., Gaffey, M. J., Storrs, A. D., Wells, E. N., Zellner, B. H.
 Impact excavation on asteroid 4 Vesta: Hubble Space Telescope results. *Science* 277, 1492-1495 (1997).

14. Benz, W. & Asphaug, E. Impact simulations with fracture. I - Method and tests. *Icarus*107, 98 (1994).

15. Jutzi, M., Holsapple, K., Wünneman, K., Michel, P. Modeling asteroid collisions and impact processes. Asteroids IV P. Michel, F. E. DeMeo and W. F. Bottke (eds), University of Arizona Press, Tucson, 679-699 (2015).

16. Ševeček, P.; Brož, M.; Nesvorný, D.; Enke, B.; Durda, D.; Walsh, K.; Richardson, D. C. SPH/N-Body simulations of small (D = 10km) asteroidal breakups and improved parametric relations for Monte-Carlo collisional models. *Icarus* **296**, 239-256 (2017).

17. Tillotson, J. H. Metallic equations of state for hypervelocity impact. *Gen. Atomic Rep* **GA-3216** (1962).

18. von Mises, R. Mechanik der festen körper im plastisch- deformablen zustand. Nachrichten von der Gesellschaft der Wissenschaften zu Göttingen, Mathematisch-Physikalische Klasse
 1913, 582–592 (1913).

19. Grady, D. & Kipp, M. Continuum modelling of explosive fracture in oil shale. *Int. J. of Rock Mechanics and Mining Sciences & Geomechanics Abstracts* **17**, 147 – 157 (1980).

20. Barnes, J. & Hut, P. A hierarchical O(N log N) force-calculation algorithm. *Nature* **324**, 446–449 (1986).

21. Michel, P., Benz, W., Tanga, P., Richardson, D. C. Collisions and Gravitational Reaccumulation: Forming Asteroid Families and Satellites. *Science* **294**, 1696-1700 (2001).

22. Tanga, P., Hestroffer, D., Delbo, M., Richardson, D.C., Asteroid rotation and shapes from numerical simulations of gravitational re-accumulation. *Planet. Space Sci.* **57**, 193-200 (2009).

23. Melosh, H. J. & Ivanov, B. A. Impact crater collapse. AREPS 27, 385-415 (1999).

24. Riller U., Poelchau, M. H., Rae, A.S. P., Bednarczyk, T., Collinset, G. S., et al. Rock fluidization duringpeak-ring formation of large impact structures. *Nature* **561**, 511-518 (2018).

25. Jutzi, M., Asphaug, E., Gillet, P., Barrat, J.-A., Benz, W. The structure of the asteroid 4 Vesta as revealed by models of planet-scale collisions. *Nature* **494**, 207-210 (2013).

26. Wadell, H. Volume, Shape and Roundness of Quartz Particles. *Journal of Geology* 43, 250–280 (1935).

27. Warner, B. D., Harris, A. W., Pravec, P. The asteroid lightcurve database. *Icarus* 202, 134-146 (2009).

28. Jehin, E., Gillon, M., Queloz, D., Magain, P., Manfroid, J., et al. TRAPPIST: TRAnsiting Planets and PlanetesImals Small Telescope. *The Messenger* **145**, 2-6 (2011).

29. Pettengill, G. H., Ford, Peter G., Johnson, W. T. K., Raney, R. K., Soderblom, L. A. Magellan - Radar performance and data products, *Science* **252**, 260-265 (1991).

30. Thomas, P. C., Veverka, J., Simonelli, D., Helfenstein, P., Carcich, B., et al. The shape of Gaspra, *Icarus* **107**, 23 (1994).

31. Hudson, R. S., Ostro, S. J., Jurgens, R. F., Rosema, K. D., Giorgini, J. D., et al. Asteroid radar shape models, 6489 Golevka, NASA Planetary Data System, id. EAR-A-5-DDR-RADARSHAPE-MODELS-V1.1:RSHAPES-6489GOLEVKA-200006 (2000).

32. Ostro, S. J., Rosema, K. D., Hudson, R. S., Jurgens, R. F., Giorgini, J. D., et al. Asteroid radar shape models, 1620 Geographos, NASA Planetary Data System, id. EAR-A-5-DDR-RADARSHAPE-MODELS-V1.1:RSHAPES-1620GEOGRAPHOS-200006 (2000).

33. Smith, D.E., Zuber, M.T., Frey, H.V., Garvin, J.B., Head, J.W., et al. Mars Orbiter Laser Altimeter—Experiment summary after the first year of global mapping of Mars, *J. Geophys. Res.* **106**(E10), 23,689–23, 722 (2001).

34. Jorda, L., Lamy, P. L., Gaskell, R. W., Kaasalainen, M., Groussin, O., Besse, S., Faury, G. Asteroid (2867) Steins: Shape, topography and global physical properties from OSIRIS observations, *Icarus* **221**, 1089-1100 (2012).

35. Preusker, F., Scholten, F., Matz, K., Roatsch, T., Jaumann, R., et al. Stereophotogrammetrically derived topography of asteroid (4) Vesta, American Geophysical Union, Fall Meeting 2012, abstract id.P43E-05 (2012).

36. Jaumann, R., Williams, D. A., Buczkowski, D. L., Yingst, R. A., Preusker, F., et al. Vesta's Shape and Morphology, *Science* **336**, 687-690 (2012).

37. Farnham, T.L. Shape model of asteroid 21 Lutetia, RO-A-OSINAC/OSIWAC-5-LUTETIA-SHAPE-V1.0, NASA Planetary Data System (2013).

38. Preusker, F., Stark, A., Oberst, J., Becker, K. J., Perry, M. E., Solomon, S. C. Topography of Mercury: A global model from MESSENGER orbital stereo mapping, European Planetary Science Congress (2014).

39. Preusker, F., Scholten, F., Matz, K.-D., Elgner, S., Jaumann, R., et al. Dawn at Ceres — Shape Model and Rotational State, 47th Lunar and Planetary Science Conference, held March 21-25, 2016 at The Woodlands, Texas. LPI Contribution No. 1903, p. 1954 (2016).

40. Viikinkoski, M., Vernazza, P., Hanuš, J., Le Coroller, H., Tazhenova, K., et al. (16) Psyche: A mesosiderite-like asteroid? *A&A* 619, L3 (2018).

41. Hanuš, J., Marsset, M., Vernazza, P., Viikinkoski, M., Drouard, A., et al. The shape of (7) Iris as evidence of an ancient large impact? *A&A* 624 (2019).

42. Hiesinger, H., Marchi, S., Schmedemann, N., Schenk, P., Pasckert, J. H., et al. Cratering on Ceres: Implications for its crust and evolution. *Science* **353** (2016).

43. Bland, M. T., Raymond, C. A., Schenk, P. M., Fu, R. R., Kneissl, T. et al. Composition and structure of the shallow subsurface of Ceres revealed by crater morphology. *Nat. Geosci.* 9, 538-542 (2016).

44. Knezevic, Z. & Milani, A. Proper element catalogs and asteroid families. *A&A* 403, 1165–1173 (2003).

45. Zappala, V., Cellino, A., Farinella, P. & Milani, A. Asteroid families. 2: Extension to unnum- bered multiopposition asteroids. *Astron. J.* **107**, 772–801 (1994).

46. Ivezic, Z^{*}. *et al.* Solar System Objects Observed in the Sloan Digital Sky Survey Commissioning Data. *Astron. J.* **122**, 2749–2784 (2001).

47. Nugent, C. R. *et al.* NEOWISE Reactivation Mission Year One: Preliminary Asteroid Diam-eters and Albedos. *Astrophys. J.* **814**, 117 (2015).

48. Usui, F. *et al.* Asteroid Catalog Using Akari: AKARI/IRC Mid-Infrared Asteroid Survey. *Pub. Astron. Soc. Japan* **63**, 1117–1138 (2011).

49. Schäfer, C., Riecker, S., Maindl, T. I., Speith, R., Scherrer, S., et al. A smooth particle hydrodynamics code to model collisions between solid, self-gravitating objects. *A&A* **590**, A19 (2016).

50. Collins, G. S. and Melosh, H. J. and Ivanov, B. A. Modeling damage and deformation in impact simulations. *Met. Planet. Sci.* **39** (2004).

51. Silber, E.A., Osinski, G.R., Johnson, B.C., Grieve, R.A.F. Effect of impact velocity and acoustic fluidization on the simple-to-complex transition of lunar craters. *J. Geophys. Res. (Planets)* **122**, 800 (2017).

52. Carry, B. Density of Asteroids. Planet. Space Sci. 73, 98 (2012).

53. Vasiliev, M. V. and Yagudina, E. I. Determination of masses for 26 selected minor planets from analysis of observations their mutual encounters with asteroids of lesser mass. Communications of IAA of RAS (1999).

54. Krasinsky, G. A., Pitjeva, E. V., Vasiliev, M. V., Yagudina, E. I. Estimating masses of asteroids. Communications of IAA of RAS (2001).

55. Michalak, G. Determination of asteroid masses. II. (6) Hebe, (10) Hygiea, (15) Eunomia, (52) Europa, (88) Thisbe, (444) Typtis, (511) Davida and (704) Interamnia. *A&A* 374, 703-711, (2001).

56. Chernetenko, Y. A. and Kochetova, O. M. Masses of some large minor planets. Asteroids, Comets, and Meteors, 437-440 (2002).

57. Kochetova, O. M. Determination of Large Asteroid Masses by the Dynamical Method. *Solar System Research* **38**, 66-75 (2004).

58. Chesley, S. R., Owen, Jr., W. M., Hayne, E. W., Sullivan, A. M., Dumas, R. C., et al. The Mass of Asteroid 10 Hygiea. *Bulletin of the American Astronomical Society* **524** (2005).

59. Aslan, Z., Gumerov, R., Hudkova, L., Ivantsov, A., Khamitov, I., et al. Mass Determination of Small Solar System Bodies with Ground-based Observations. *Astronomical Society of the Pacific Conference Series* **370**, 52-58 (2007). 60. Baer, J. and Chesley, S. R. Astrometric masses of 21 asteroids, and an integrated asteroid ephemeris. *CMDA* **100**, 27-42 (2008).

61. Ivantsov, A. Asteroid mass determination at Nikolaev Observatory. *Planet. Space Sci.* **56**, 1857-1861 (2008).

62. Folkner, W. M. and Williams, J. G. and Boggs, D. H. The Planetary and Lunar Ephemeris DE 421. IPN Progress Report 42, 1-34 (2009).

63. Pitjeva, E. V. EPM ephemerides and relativity. IAU Symposium 26, 170-178 (2010).

64. Baer, J. and Chesley, S. R. and Matson, R. D. Astrometric Masses of 26 Asteroids and Observations on Asteroid Porosity. *Astron. J.* **141**, 143-155 (2011).

65. Konopliv, A. S., Asmar, S. W., Folkner, W. M., Karatekin, O., Nunes, D. C., et al. Mars high resolution gravity fields from MRO, Mars seasonal gravity, and other dynamical parameters. *Icarus* **211**, 401-428 (2011).

66. Zielenbach, W. Mass Determination Studies of 104 Large Asteroids. *Astron. J.* **142**, 120-128 (2011).

67. Fienga, A., Kuchynka, P., Laskar, J., Manche, H. and Gastineau, M. Asteroid mass determinations with INPOP planetary ephemerides. EPSC-DPS Joint Meeting (2011).

68. Fienga, A., Manche, H., Laskar, J., Gastineau, M. and Verma, A. INPOP (2012).

69. Kuchynka, P. and Folkner, W. M. A new approach to determining asteroid masses from planetary range measurements. *Icarus* **222**, 243-253 (2013).

70. Fienga, A., Manche, H., Laskar, J., Gastineau, M. and Verma, A. INPOP (2014).

71. Goffin, E. Astrometric asteroid masses: a simultaneous determination. A&A 565 (2014).

72. Kochetova, O. M. and Chernetenko, Y. A. Mass determinations for 27 asteroids by the dynamic method. *Solar System Research* **48**, 295-301 (2014).

73. Viswanathan, V. and Fienga, A. and Gastineau, M. and Laskar, J. INPOP17a planetary ephemerides. *Notes Scientifiques et Techniques de l'Institut de mécanique celeste* **108** (2017).

74. Siltala, L. and Granvik, M. Asteroid mass estimation using Markov-chain Monte Carlo. *Icarus* **297**, 149-159 (2017).

75. Baer, J. and Chesley, S. R. Simultaneous Mass Determination for Gravitationally Coupled Asteroids. *Astron. J.* **154**, 76 (2017).

76. Fienga, A., et al.. INPOP (2018).

Acknowledgments:

P.V., A.D., and B.C. were supported by CNRS/INSU/PNP. M.B. was supported by the grant 18-04514J of the Czech Science Foundation. J.H. and J.D. were supported by the grant 18-09470S of the Czech Science Foundation and by the Charles University Research Programme No. UNCE/SCI/023. This project has received funding from the European Union's Horizon 2020 research and innovation programmes under grant agreement No. 730890 and 687378. This material reflects only the authors' views and the Commission is not liable for any use that may be made of the information contained herein. TRAPPIST-North is a project funded by the University of Liège, in collaboration with Cadi Ayyad University of Marrakech (Morocco). TRAPPIST-South is a project funded by the Belgian Fonds (National) de la Recherche Scientifique under FRFC (F.R.S.-FNRS) grant 2.5.594.09.F. E.J and M.G are F.R.S.-FNRS Senior Research Associates.

Author contributions

P.V. designed the research . P.V., M.M, R.F. and T.F. reduced and deconvolved the SPHERE images. M.V. and J.H. reconstructed the 3D shape of Hygiea. L.J and P.V. performed the analysis of Hygiea's shape. P.S. and M.B. ran the SPH simulations. M.F. and E.J. acquired and reduced the TRAPPIST data. M.M and L.J. produced the albedo map. P.V. and F.D. served as principal investigators to acquire the near-infrared spectral data. B.C. provided the

mass estimate. P.V., L.J., P.S. and M.B. worked jointly to write the manuscript. All authors discussed the results and commented on the manuscript.

Competing interests

The authors declare no competing interests

Additional information

Correspondence and requests for materials should be addressed to P.V.

Figures

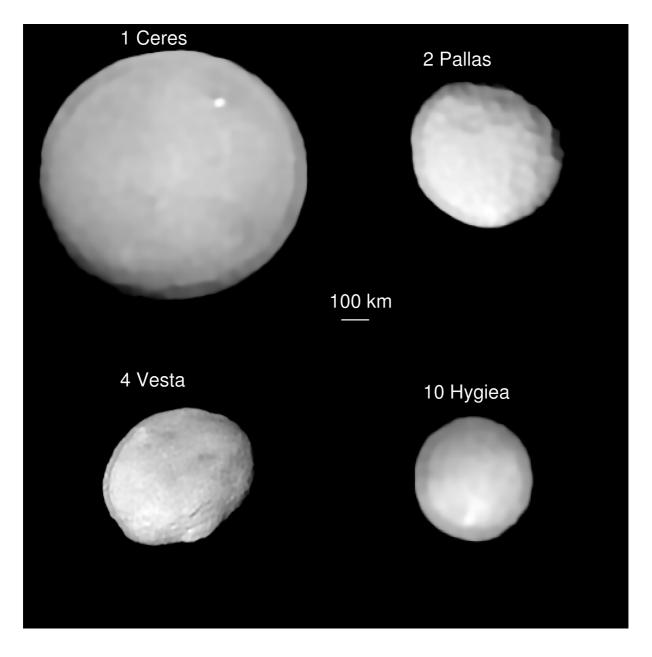


Figure 1: VLT/SPHERE deconvolved images of the four largest main belt objects. The relative sizes are respected and the scale is indicated on the plot.




Figure 2: Comparison between the deconvolved images of Hygiea (*bottom panels*) and the corresponding shape model projections (*top panels*). Hygiea's spin axis (red) is also shown.




Figure 3: SPH simulations reveal a nearly spherical shape for Hygica following postimpact reaccumulation. SPH simulations were ran to simulate the giant collision at the origin of the prominent Hygica family with a focus on the post-impact shape of the largest remnant, namely Hygica. For an accurate representation of the surface, we generated it as an isosurface of the density using the ray marching algorithm, rather than rendering individual SPH particles. At time t = 30 min, Hygica is fully fragmented and significantly deformed. Shortly after, most of the ejected material reaccumulates on Hygica. Finally, macroscopic oscillations are suppressed and Hygica reaches a nearly spherical equilibrium shape. No large crater has been preserved.

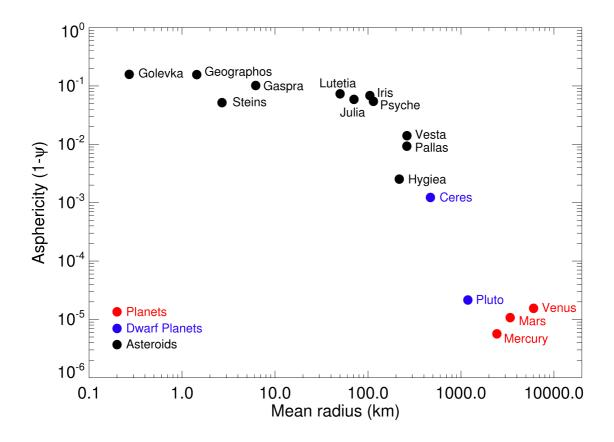


Figure 4: Asphericity of solar system objects as a function of their mean radius. The parameter ψ corresponds to the sphericity index (Wadell 1935) applied to spherical harmonics developments of the 3D shape models of each object. Hygiea appears nearly as spherical as dwarf planet Ceres.