

# Full statistics of conjugated thermodynamic ensembles in chains of bistable units

Manon Benedito, Fabio Manca, Stefano Giordano

## ▶ To cite this version:

Manon Benedito, Fabio Manca, Stefano Giordano. Full statistics of conjugated thermodynamic ensembles in chains of bistable units. Inventions, 2019, 4 (1), pp.19. 10.3390/inventions4010019. hal-02337961

# HAL Id: hal-02337961 https://hal.science/hal-02337961

Submitted on 5 Oct 2020

**HAL** is a multi-disciplinary open access archive for the deposit and dissemination of scientific research documents, whether they are published or not. The documents may come from teaching and research institutions in France or abroad, or from public or private research centers. L'archive ouverte pluridisciplinaire **HAL**, est destinée au dépôt et à la diffusion de documents scientifiques de niveau recherche, publiés ou non, émanant des établissements d'enseignement et de recherche français ou étrangers, des laboratoires publics ou privés.



# Article Full statistics of conjugated thermodynamic ensembles in chains of bistable units

## Manon Benedito <sup>1,‡</sup>, Fabio Manca <sup>2,‡</sup> and Stefano Giordano <sup>1,\*</sup> 00000-0003-4023-5384

- <sup>1</sup> Institute of Electronics, Microelectronics and Nanotechnology CNRS-UMR 8520, Univ. Lille, Centrale Lille, ISEN, Univ. Valenciennes, LIA LICS/LEMAC, F-59000 Lille, France
- <sup>2</sup> Laboratoire de Physique Statistique, Ecole Normale Supérieure, CNRS-UMR 8550, 75005 Paris, France
- \* Correspondence: stefano.giordano@univ.lille.fr
- ‡ These authors contributed equally to this work.

Version March 8, 2019 submitted to Inventions

- Abstract: The statistical mechanics and the thermodynamics of small systems are characterized by
- <sup>2</sup> the non-equivalence of the statistical ensembles. Concerning a polymer chain or an arbitrary chain
- of independent units, this concept leads to different force-extension responses for the isotensional
- 4 (Gibbs) and the isometric (Helmholtz) thermodynamic ensembles for a limited number of units
- <sup>5</sup> (far from the thermodynamic limit). While the average force-extension response has been largely
- 6 investigated in both Gibbs and Helmholtz ensembles, the full statistical characterization of this
- thermo-mechanical behavior has not been approached by evaluating the corresponding probability
- densities. Therefore, we elaborate in this paper a technique for obtaining the probability density of the
- extension when the force is applied (Gibbs ensemble) and the probability density of the force when the
- extension is prescribed (Helmholtz ensemble). This methodology, here developed at thermodynamic
- equilibrium, is applied to a specific chain composed of units characterized by a bistable potential energy, which is able to mimic the folding and unfolding of several macromolecules of biological
- 13 origin.

Keywords: small systems thermodynamics; Gibbs and Helmholtz ensembles; polymer chain;
 bistability; ensembles equivalence.

### 16 1. Introduction

The recent developments of thermodynamics and statistical mechanics concern the 17 thermodynamics of small systems, kept far from the thermodynamic limit, and the stochastic 18 thermodynamics, which is based on Langevin or stochastic differential equations. In the first theoretical 19 approach, the small size of the system is carefully taken into account in order to analyze its effects 20 on the overall behavior of the system [1,2] and, in particular, on the force-extension response in 21 the case of macromolecular chains. One interesting feature of the small systems thermodynamics 22 is the non-equivalence of the ensembles for finite sizes of the system, and the convergence to the 23 equivalence of the ensembles in the thermodynamic limit [3–6]. In the second theoretical approach, the 24 out-of-equilibrium statistical mechanics is introduced by means of the Langevin and Fokker-Planck 25 equations, which represent the stochastic evolution of the phase-space variables and of their probability 26 density, respectively [7–10]. In this context, the first and the second principles of the thermodynamics 27 can be re-demonstrated [11–14] and other important fluctuation-dissipation theorems have been 28 elaborated [15–21]. These results follow from the pioneering Sekimoto idea of the microscopic heat 29 rate along a Brownian system trajectory [22,23]. Concerning the Brownian trajectory of a particle an 30 interesting investigation concerns the generalization of the principle of the least action in a probabilistic 31 situation, which is equivalent to the principle of maximization of uncertainty associated with the 32

stochastic motion [24]. Also, the well-known quantum uncertainty relation can be proved to hold 33 for non-quantum but stochastic trajectories of a Brownian particle [25]. Furthermore, the entropy generation during the stochastic evolution of a system has been studied by means of the Gouy-Stodola 35 theorem [26] and applied to the biological context to model in original way molecular machines [27] 36 and to study the control and regulation of temperature in cells [28]. Other approaches for investigating 37 the behavior of molecular motors are based on the over-damped Langevin equation and have been 38 successfully compared to the experimental data of the  $F_1$ -ATPase motor [29,30]. 39 Nowadays, importantly, these theoretical approaches can be experimentally verified with the employment of single-molecule devices (force spectroscopy), allowing the direct quantification of 41 the elasticity and the dynamical properties of individual macromolecules [31,32]. As a matter of 42 fact, specific devices like atomic-force microscopes, laser optical tweezers, magnetic tweezers and 43 micro-electro-mechanical systems [33–38] have been employed to investigate proteins [39–41], RNA 44 [42,43], and DNA [44–50]. 45

Typically, the units or elements of polymers and of other macromolecules may exhibit a bistable 46 behavior or not, depending on their internal chemical structure. The general behavior and in particular 47 the force-extension response of chains without bistability is nowadays rather well understood [4, 48 51-54]. On the other hand, the complexity of chains with bistable units has been recently revealed 49 through force-spectroscopy experiments and is the subject of promising research efforts. Indeed, the 50 conformational transition between two states of each chain unit has been observed in polypeptides, 51 nucleic acids and other molecules. The possibility to measure the dynamic response of bistable 52 systems is very important for investigating the out-of-equilibrium statistical mechanics since the 53 coupling and/or the competition between the purely mechanical characteristic times and the chemical 54 characteristic times induced by the barrier separating the two states [55] can be directly probed and 55 compared with theoretical results (see, e.g., [18,56,57]). Interestingly enough, for relatively short bistable molecular chains, the applied boundary conditions play an important role in defining their 57 overall response [58-61]. 58 The first boundary condition corresponds to experiments conducted at constant applied force. It 59 means that, in this case, one uses soft devices (low values of the intrinsic elastic constant of the devices) 60 and the experiments are called isotensional. This configuration corresponds to the Gibbs statistical 61 ensemble of the statistical mechanics, and leads to a plateau-like force-extension curve. The threshold 62

force related to this plateau must be interpreted by the synchronized transition of all the chain units
 [46,62–67]. The second boundary condition corresponds to experiments conducted at prescribed
 displacement. This situation can be obtained by hard devices (high values of the intrinsic elastic
 constant of the devices) and experiments are called isometric. The process represents a realization of
 the Helmholtz statistical ensemble of the statistical mechanics, and the corresponding force-extension

<sup>68</sup> curve shows a sawtooth-like shape. This behavior proves that the units unfold sequentially in response

to the increasing extension [39,41,66–73]. In any case, the differences between isotensional and isometric
 force-extension curves, or equivalently between Gibbs ans Helmholtz ensembles, disappear if the

<sup>71</sup> number of units is very large since, in the thermodynamic limit, the Gibbs and Helmholtz ensembles

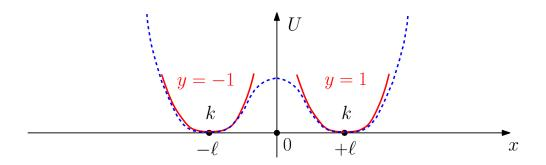
<sup>72</sup> are statistically equivalent, as largely discussed in the recent literature [3,6].

Typically in the theoretical analyses conducted to study the behavior of two-state systems under 73 isotensional or isometric conditions (see previous works), the considered quantities correspond to the 74 average values of the fluctuating variables. It means that one considers the average extension in the 75 Gibbs ensemble and the average force in the Helmholtz ensemble. However, it is important to study 76 the actual distributions of these fluctuating or stochastic variables in order to better understand the 77 random behavior of these systems and to draw more refined comparisons with experiments. Indeed, 78 it is important to underline that the experimental activities above outlined may probe not only the 79 average values of the relevant quantities but also their actual distribution. Basically, this is achieved by 80 a very large statistics of the trajectories of the system under investigation, which allows for a good 81 exploration of the phase space and, consequently, for the determination of the pertinent probability 82

densities. Therefore, in this paper we propose a methodology to determine the exact distributions or 83 probability densities of the pertinent quantities defined in both the Gibbs and the Helmholtz ensembles. 84 This methodology is developed here for systems at thermodynamic equilibrium, as discussed below. 85 In particular, for the Gibbs ensemble, we determine the distribution of the couple  $(\dot{x}_N, x_N)$  where 86  $x_N$  is the extension of a chain of N bistable elements (under applied deterministic force), and, for 87 the Helmholtz ensemble, the distribution of (f, f) where f is the measured force (under prescribed 88 deterministic extension). When the number of the units approaches infinity (thermodynamic limit), the two ensembles become equivalent as previously stated [3,6]. This means that the force-extension responses converge to the same curves. Conversely, the above defined probability densities are not the 91 same for  $N \to \infty$  since they are defined through different variables and can not be directly compared. 92 The applied method is based on the spin variables approach, recently introduced to deal with bistable 93 or multistable systems at thermodynamic equilibrium. The idea based on the spin variables approach consists in considering a discrete variable (or spin) associated to each bistable unit, able to define the state of the unit itself. It means that an arbitrary bistable potential energy function describing a chain 96 unit can be reasonably approximated by two sping-like quadratic potentials representing the two wells 97 and, therefore, the switching between them is governed by the behavior of an ad-hoc discrete or spin 98 variable [74]. Of course, when we adopt the approximation of the energy wells with two quadratic 99 functions, we lose the information about the energy barrier between the wells and therefore we can 100 not use this version of our model to deal with out-of-equilibrium regimes [55]. This approach has 1 01 been recently used to investigate the properties of several two-state systems and macromolecular 102 chains [74–78]. Both the Gibbs and the Helmholtz ensembles can be studied by the spin variables 103 methodology, permitting to draw direct comparisons between isotensional and isometric conditions, 104 provided that we work at thermodynamic equilibrium. While the application of this technique to the 105 Gibbs ensemble is more direct since the integration of the partition functions can be typically performed 106 in closed form without particular difficulties, the approach used for the Helmholtz ensemble is more 107 involved. Indeed, in this case the partition function can not be directly integrated but it can be obtained 108 as Fourier transform of the Gibbs partition function, analytically continued on the complex plane. The 1 0 9 mathematical details about this idea can be found in Refs. [74–76]. In the present analysis, this approach 110 leads to closed form expressions for the probability densities defined above, and the final results can be 111 interpreted by introducing a form of duality between the two ensembles, useful to better understand 112 the specific features of the isotensional and isometric conditions. The system considered in this work is 113 quite simple and it should be viewed as a toy-model useful to better introduce the concepts and discuss 114 the results. Of course, this model and its analysis could be generalized by taking into account more 115 refined features (energy difference between the states, heterogeneity, two- or three-dimensionality, 116 cooperativity among the units and out-of-equilibrium evolution) in order to represent more realistic 117 systems. Here, we reduced the complexity as far as possible with the aim of presenting the adopted 118 methodology as effectively as possible. 119

It is interesting to remark that models based on bistable elements with statistical transitions between the states have been also introduced to model plasticity, hysteretic behaviors and martensitic transformations in solids [79–86]. Similar mathematical approaches are also applied to study phase transforming cellular materials [87], band gap transmission in bistable systems [88], waves in bistable lattices [89–91], and energy harvesting [92].

The structure of the paper is the following. In Section 2, we introduce the investigated model and we determine the partition functions under both the Gibbs and the Helmholtz ensembles. Here, we also discuss the force-extension relation for the two ensembles. In Section 3, we introduce the complete probability density for the system in the whole phase space. This is a preliminary information exploited afterwards to deal with the specific distributions of the two ensembles. Indeed, in Section 4, we obtain the probability density of the couple  $(\dot{x}_N, x_N)$  versus f within the Gibbs ensemble, and in Section 5, we get the probability density of the couple  $(\dot{f}, f)$  versus  $x_N$  within the Helmholtz ensemble.



**Figure 1.** Bistable symmetric potential energy of a single domain (blue dashed line) and its approximation by means of four parabolic profiles (red solid lines).

A discussion concerning the duality and some conclusions on possible perspectives (Section 6) close the paper.

# 2. Configurational partition functions and force-extension relations in Gibbs and Helmholtz ensembles

The purpose of the present Section is to introduce a quite simple model which has the advantage to be analytically solvable for both the Gibbs isotensional ensemble and the Helmholtz isometric ensemble. The related mathematical analysis yields closed form expressions, which are beneficial to the thorough understanding of the physics of bistability (or, more generally, multistability) in complex systems, such as macromolecules of biological origin.

We consider a one-dimensional system composed of N elements with mechanical bistability, 141 connected in series to compose a chain. Each element of the chain is therefore represented by a 142 symmetric potential energy function U(x) showing two minima at  $x = \pm \ell$  (see Fig.1). As already 143 described in the Introduction, to perform an analysis of the system reduced to essentials, we introduce 144 a discrete variable y, which behaves as a spin, in place of considering the original bistable potential 145 function represented in Fig.1 (blue dashed line). This spin variable pertains to the phase space of the 146 system and, therefore, is a standard variable of the equilibrium statistical mechanics. The variable y 147 assumes its values in the set  $S = \{\pm 1\}$  and is used to identify the basin or well explored by the system. 148 In conclusion, the original bistable energy function is substituted with the simpler mathematical 149 expression 150

$$U(x,y) = \frac{1}{2}k(x - y\ell)^2.$$
 (1)

The potential energy in Eq.(1), by varying the value of the spin variable in S, generates the two 151 parabolic wells represented in Fig.1 (red solid lines). While without an applied stretching the units 152 are in each basin with the same probability (the average value of the end-to-end distance is zero), an 153 applied stretching induces a preferential direction in the extension of the chain. This stretching can be 154 applied by imposing a force f (positive or negative) or prescribing the position  $x_N$  of the last element 155 of the chain. Of course, in both cases, the first element is always tethered at the origin of the x-axis. 156 These two possible mechanisms of stretching generate different stochastic mechanical behaviors of the 157 system, which can be studied by calculating the corresponding configurational partition functions. 158

#### 159 2.1. The Gibbs ensemble

In this case, we apply the force f to the last unit identified by its position  $x_N$ . The total potential energy of the system under the Gibbs condition (isotensional ensemble) is therefore given by

$$U_{tot}^G(\vec{x}, \vec{y}; f) = \sum_{i=1}^N U(x_i - x_{i-1}, y_i) - f x_N,$$
(2)

where *f* is the force applied to the last element,  $\vec{x} = (x_1, x_2, ..., x_N)$  (continuous variables) and  $\vec{y} = (y_1, y_2, ..., y_N)$  (discrete variables). For this system, we can define the configurational partition function  $Z_G$ , as follows

$$Z_G(f) = \sum_{y_1 \in \mathcal{S}} \dots \sum_{y_N \in \mathcal{S}} \int_{\Re} \dots \int_{\Re} e^{-\frac{U_{ot}^G}{k_B T}} dx_1 \dots dx_N,$$
(3)

where the variable  $\vec{x}$  is integrated whereas  $\vec{y}$  is summed. We can now substitute Eq.(2) in Eq.(3). To evaluate the integral we apply the change of variables  $x_1 - x_0 = \xi_1, x_2 - x_1 = \xi_2, ..., x_N - x_{N-1} = \xi_N$ , from which we get  $x_N = \sum_{j=1}^N \xi_j$  (with  $x_0 = 0$ ). The change of variables within the multiple integral is implemented here by simply recalling that  $d\vec{x} = Jd\vec{\xi}$ . In this expression, the quantity J is the so-called Jacobian of the transformation defined as  $J = |\det[\partial \vec{x}/\partial \vec{\xi}]|$ , where  $[\partial \vec{x}/\partial \vec{\xi}]_{ij}$  is the matrix of the first order partial derivatives  $\partial x_i/\partial \xi_j$ . It can be easily proved that J = 1 for the proposed change of variables and, therefore, we finally get  $d\vec{\xi} = d\vec{x}$ , which strongly simplifies the calculation. Hence, we get

$$Z_G(f) = \sum_{\vec{y} \in \mathcal{S}^N} \int_{\Re^N} \exp\left\{\sum_{j=1}^N \left[ -\frac{U(\xi_j; y_j)}{k_B T} + \frac{f\xi_j}{k_B T} \right] \right\} d\vec{\xi} = \left\{\sum_{y \in \mathcal{S}} \mathcal{I}(y, f) \right\}^N, \tag{4}$$

where the integral  $\mathcal{I}(y, f)$  is defined as

$$\mathcal{I}(y,f) = \int_{-\infty}^{+\infty} \exp\left[-\frac{k}{2k_B T} (\xi - y\ell)^2 + \frac{f\xi}{k_B T}\right] d\xi,$$
(5)

and it can be calculated in closed form by means of the well-known expression

$$\int_{-\infty}^{+\infty} e^{-\alpha x^2} e^{\beta x} dx = \sqrt{\frac{\pi}{\alpha}} e^{\frac{\beta^2}{4\alpha}} \quad (\alpha > 0).$$
(6)

174 We eventually obtain the result

$$\mathcal{I}(y,f) = \sqrt{\frac{2\pi k_B T}{k}} \exp\left[\frac{y\ell f}{k_B T} + \frac{f^2}{2k_B T k}\right].$$
(7)

175 Coming back to the configurational partition function, we have

$$Z_G(f) = \left\{ \sum_{y \in \mathcal{S}} \sqrt{\frac{2\pi k_B T}{k}} \exp\left[\frac{y\ell f}{k_B T} + \frac{f^2}{2k_B T k}\right] \right\}^N,$$

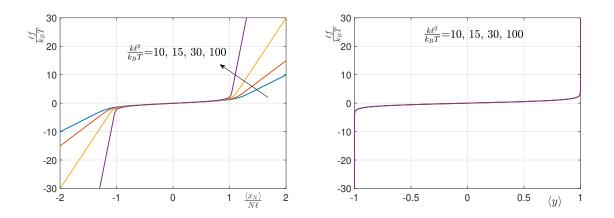
176 or, finally,

$$Z_G(f) = \left(\frac{8\pi k_B T}{k}\right)^{\frac{N}{2}} \left\{ \exp\left(\frac{f^2}{2k_B T k}\right) \cosh\frac{\ell f}{k_B T} \right\}^N.$$
(8)

It is important to remark that within the Gibbs ensemble the elements of the chain do not interact and
this point leads to a configurational partition function which is in the form of a power with exponent *N*.

The extension of the chain can be directly calculated through the expression  $x_N = -\partial U_{tot}/\partial f$ and its average value is therefore  $\langle x_N \rangle = \langle -\partial U_{tot}/\partial f \rangle$ . It can be simply evaluated by means of the configurational partition function, as  $\langle x_N \rangle = k_B T \partial/\partial f (\log Z_G)$ . The calculation eventually gives

$$\frac{\langle x_N \rangle}{N\ell} = \frac{f}{k\ell} + \tanh\left(\frac{\ell f}{k_B T}\right).$$
(9)



**Figure 2.** Average force-extension curves and average spin variables (plotted by means of dimensionless quantities) for the Gibbs ensemble with N = 5 and  $\frac{k\ell^2}{k_{\nu}T} = 10, 15, 30, 100$ .

We can also calculate the average value of the spin variable  $\langle y \rangle = \langle y_i \rangle \forall i$ , which is independent of the element considered in the chain and is given by

$$\langle y \rangle = \langle y_i \rangle = \tanh\left(\frac{\ell f}{k_B T}\right) \quad \forall i.$$
 (10)

By combining Eq.(9) with Eq.(10), we immediately obtain  $\frac{\langle x_N \rangle}{N\ell} = \frac{f}{k\ell} + \langle y \rangle$  or, equivalently,

$$f = k \left( \frac{\langle x_N \rangle}{N} - \ell \langle y \rangle \right). \tag{11}$$

This constitutive equation represents a spring-like behavior with an equilibrium length directlymodulated by the average value of the spin variables.

An application of Eqs.(9) and (10) can be found in Fig.2. The force-extension curves have been 188 plotted with dimensionless quantities and only one parameter defines the shape of the response, namely 189 the elastic constant taken here into consideration through the dimensionless ratio  $\frac{k\ell^2}{k_BT}$ . It represents 190 the ratio between the elastic (enthalpic) energy and the thermal energy. In these force-extension 1 91 curves, we note a force plateau (for f = 0) corresponding to the synchronized switching (sometimes 192 called cooperative) of the N units. This behavior is confirmed by the average spin variable (which 193 is independent of  $\frac{k\ell^2}{k_BT}$ ), showing a transition from -1 to +1, at the same threshold force f = 0 as 1 94 the previously mentioned plateau. This force plateau is the classical result of force-spectroscopy 1 95 experiments conducted with soft devices [62-67]. 196

### 197 2.2. The Helmholtz ensemble

We can now introduce the second boundary condition corresponding to the Helmholtz ensemble. For imposing the isometric conditions, we consider the chain of bistable units with the two extremities tethered at the points  $x_0 = 0$  and  $x_N = x$ , respectively. The total potential energy of the system can be therefore written as

$$U_{tot}^{H}(\vec{x}, \vec{y}; x_N) = \sum_{i=1}^{N} U(x_i - x_{i-1}, y_i),$$
(12)

where  $x_N = x$  is the fixed extremity of the chain,  $\vec{x} = (x_1, x_2, ..., x_{N-1})$  (continuous variables) and  $\vec{y} = (y_1, y_2, ..., y_N)$  (discrete variables). In Eq.(12) the potential energy U(x, y) of a single element is given in Eq.(1). The configurational partition function of this system can be written as

$$Z_H(x_N) = \sum_{y_1 \in \mathcal{S}} \dots \sum_{y_N \in \mathcal{S}} \int_{\Re} \dots \int_{\Re} e^{-\frac{U_{lot}^H}{k_B T}} dx_1 \dots dx_{N-1}.$$
(13)

It it now important to remark that the isometric condition  $x_N = x$  impedes the direct evaluation of the integral in Eq.(13), which becomes considerably difficult. The solution to this problem can be found by drawing a comparison between Eqs.(3) and (13), eventually leading to the following important property: the two configurational partition functions  $Z_G$  and  $Z_H$  are related through a bilateral Laplace transform, as follows

$$Z_G(f) = \int_{-\infty}^{+\infty} Z_H(x) \exp\left(\frac{fx}{k_B T}\right) dx.$$
 (14)

<sup>210</sup> Moreover, if we let  $f = -i\omega k_B T$ , we simply obtain

$$Z_G(-i\omega k_B T) = \int_{-\infty}^{+\infty} Z_H(x) \exp\left(-i\omega x\right) dx,$$
(15)

which can be interpreted by affirming that the Fourier transform of  $Z_H$  gives the analytical continuation of  $Z_G$  on the imaginary axis of the complex plane. Exploiting this point, we can directly invert the Fourier transform, eventually obtaining

$$Z_H(x) = \frac{1}{2\pi} \int_{-\infty}^{+\infty} Z_G(-i\omega k_B T) \exp(i\omega x) \, d\omega.$$
(16)

Interestingly enough, we proved that the response of the system under the Helmholtz isometric ensemble can be analyzed through Eq.(16), which considers as a starting point, the configurational partition function of the Gibbs isotensional ensemble. Anyway, from Eq.(8), we have

$$Z_{H}(x) = \frac{1}{2\pi} \left(\frac{8\pi k_{B}T}{k}\right)^{\frac{N}{2}} \int_{-\infty}^{+\infty} \exp\left(-\frac{Nk_{B}T\omega^{2}}{2k}\right) \cos^{N}(\ell\omega) \exp\left(i\omega x\right) d\omega.$$
(17)

217 By using the Newton's Binomial Theorem

$$\cos^{N} x = \frac{1}{2^{N}} e^{-iNx} \sum_{t=0}^{N} \binom{N}{t} e^{2itx},$$
(18)

we obtain from Eq.(17) the partial result

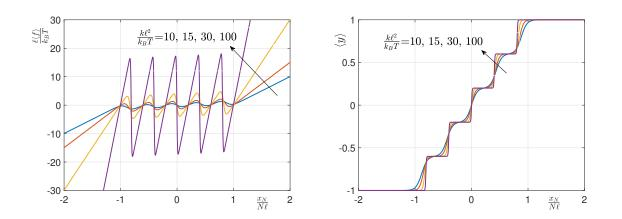
$$Z_H(x) = \frac{1}{2\pi} \left(\frac{8\pi k_B T}{k}\right)^{\frac{N}{2}} \frac{1}{2^N} \sum_{t=0}^N \binom{N}{t} \int_{-\infty}^{+\infty} \exp\left(-\frac{Nk_B T\omega^2}{2k}\right) \exp\left[i(x+2t\ell-N\ell)\omega\right] d\omega.$$
(19)

To go further, the integral in Eq.(19) can be done with the help of the standard expression

$$\int_{-\infty}^{+\infty} e^{-\alpha x^2} e^{i\beta x} dx = \sqrt{\frac{\pi}{\alpha}} e^{-\frac{\beta^2}{4\alpha}} \quad (\alpha > 0),$$
(20)

220 eventually obtaining

$$Z_{H}(x) = \frac{1}{2\pi} \left(\frac{2\pi k_{B}T}{k}\right)^{\frac{N}{2}} \sum_{t=0}^{N} \binom{N}{t} \sqrt{\frac{2k\pi}{Nk_{B}T}} \exp\left[-\frac{k}{2Nk_{B}T}(x+2t\ell-N\ell)^{2}\right].$$
 (21)



**Figure 3.** Average force-extension curves and average spin variables (plotted by means of dimensionless quantities) for the Helmholtz ensemble with N = 5 and  $\frac{k\ell^2}{k_n T} = 10, 15, 30, 100$ .

It is interesting to observe that the isometric configurational partition function here obtained can not be stated in power form (with exponent *N*). This point suggests that under the Helmholtz ensemble there is an effective interaction among the elements of the chain. The origin of this interaction is not explicitly defined in the potential energy of the system (i.e. in the bistable character of the units), but comes from the specific boundary conditions characterizing the Helmholtz ensemble. Indeed, the isometric conditions fix the end-to-end distance by generating an effective interaction among the extensions of the units.

Now, we can evaluate the average value of the overall force  $\langle f \rangle = -k_B T \partial / \partial x (\log Z_H)$  applied to the system and the average value of the spin variables  $\langle y \rangle = \left\langle \frac{1}{N} \sum_{i=1}^{N} y_i \right\rangle$  describing the transitions, as follows

$$\langle f \rangle = \frac{\sum_{t=0}^{N} {\binom{N}{t}} \frac{k}{N} (x + 2t\ell - N\ell) \exp\left[-\frac{k}{2Nk_{B}T} (x + 2t\ell - N\ell)^{2}\right]}{\sum_{t=0}^{N} {\binom{N}{t}} \exp\left[-\frac{k}{2Nk_{B}T} (x + 2t\ell - N\ell)^{2}\right]},$$
(22)

231 and

$$\langle y \rangle = \frac{\frac{1}{N} \sum_{t=0}^{N} {N \choose t} (N-2t) \exp\left[-\frac{k}{2Nk_{B}T} (x+2t\ell-N\ell)^{2}\right]}{\sum_{t=0}^{N} {N \choose t} \exp\left[-\frac{k}{2Nk_{B}T} (x+2t\ell-N\ell)^{2}\right]}.$$
(23)

An example of application of Eqs.(22) and (23) can be found in Fig.3, where we show the 232 force extension response and the average spin variable for the Helmholtz ensemble. As before, 233 the force-extension curves have been plotted with dimensionless quantities and only one parameter 2 34 defines the shape of the response, namely the elastic constant taken here into consideration through 235 the dimensionless ratio  $\frac{k\ell^2}{k_BT}$ . We observe that the force extension curve is composed of a number of 236 peaks corresponding to the non-synchronized (sequential) switching of the units. Sometimes, this 237 behavior is called non-cooperative in order to underline the independent transitions of the units. This 238 is confirmed by the step-wise curve representing the average spin variable versus the chain extension. 239 Each step corresponds to the switching of a unit induced by the increasing extension of the chain. This 240 behavior agrees with previous theoretical and experimental results obtained with hard devices [66–73]. 241

#### 242 3. Complete probability densities in the Gibbs and Helmholtz ensembles

The results found in the previous Section concerning the Gibbs and Helmholtz partition functions and mechanical-configurational responses have been discussed for different systems in the scientific

literature concerning the thermodynamics of bistability and the folding-unfolding processes. As we 245 will show below, they represent the basis for investigating the behavior of these systems in more detail. 246 In particular, we are interested not only in the average value of the fluctuating quantities, but also in 247 the comprehensive statistical behavior described by the complete probability densities. The knowledge 248 of these more refined quantities allows for the determination of expected values of higher order such as 249 variances, covariances and so on, very important to fully characterize the statistical properties of these 250 systems. We define here the probability density of the system in the whole phase space within both the 251 Gibbs and the Helmholtz statistical ensembles. These results will be used in the following Sections to 252 find the probability density of the specific quantities characterizing the Gibbs and Helmholtz statistical 253 ensembles. 254

<sup>255</sup> Concerning the Gibbs ensemble, we can define the total energy of the system as

$$E_G(\vec{v}, \vec{x}, \vec{y}; f) = \sum_{i=1}^N \frac{1}{2} m v_i^2 + U_{tot}^G(\vec{x}, \vec{y}; f) = \sum_{i=1}^N \frac{1}{2} m v_i^2 + \sum_{i=1}^N U(x_i - x_{i-1}, y_i) - f x_N,$$
(24)

where  $v_i$  is the velocity of the i-th particle of the chain and  $\vec{v}, \vec{x}, \vec{y} \in \Re^N$  while  $f \in \Re$ . The complete probability density in the phase space is therefore given by the canonical distribution

$$\rho_G(\vec{v}, \vec{x}, \vec{y}; f) = \frac{\exp\left[-\frac{1}{k_B T} E_G(\vec{v}, \vec{x}, \vec{y}; f)\right]}{\left(\sqrt{\frac{2\pi k_B T}{m}}\right)^N Z_G(f)},$$
(25)

where the term  $\left(\sqrt{\frac{2\pi k_B T}{m}}\right)^N$  has been added to normalize the kinetic part of the Boltzmann factor and the configurational partition function  $Z_G(f)$  is given in Eq.(8). Of course, we have that

$$\sum_{\vec{y}\in\{-1,+1\}^N} \int_{\vec{x}\in\Re^N} \int_{\vec{v}\in\Re^N} \rho_G(\vec{v},\vec{x},\vec{y};f) d\vec{v} d\vec{x} = 1 \forall f \in \Re.$$
(26)

<sup>260</sup> Similarly, for the Helmholtz ensemble we can define the total energy as

$$E_H(\vec{v}, \vec{x}, \vec{y}; x_N) = \sum_{i=1}^{N-1} \frac{1}{2} m v_i^2 + U_{tot}^H(\vec{x}, \vec{y}; x_N) = \sum_{i=1}^{N-1} \frac{1}{2} m v_i^2 + \sum_{i=1}^N U(x_i - x_{i-1}, y_i),$$
(27)

where, as before,  $v_i$  is the velocity of the i-th particle of the chain and  $\vec{v}, \vec{x} \in \Re^{N-1}, \vec{y} \in \Re^N$  while  $x_N \in \Re$ . In this case, the complete probability density in the phase space is given by the canonical distribution

$$\rho_{H}(\vec{v}, \vec{x}, \vec{y}; x_{N}) = \frac{\exp\left[-\frac{1}{k_{B}T}E_{H}(\vec{v}, \vec{x}, \vec{y}; x_{N})\right]}{\left(\sqrt{\frac{2\pi k_{B}T}{m}}\right)^{N-1}Z_{H}(x_{N})},$$
(28)

where the term  $\left(\sqrt{\frac{2\pi k_B T}{m}}\right)^{N-1}$  has been added to normalize the kinetic part of the Boltzmann factor and the configurational partition function  $Z_H(x_N)$  is given in Eq.(21). Of course, we have that

$$\sum_{\vec{y} \in \{-1,+1\}^N} \int_{\vec{x} \in \Re^{N-1}} \int_{\vec{v} \in \Re^{N-1}} \rho_H(\vec{v}, \vec{x}, \vec{y}; x_N) d\vec{v} d\vec{x} = 1 \forall x_N \in \Re.$$
(29)

The two probability densities here described will be used to obtain a full statistics representing thebehavior of the two isotensional and isometric ensembles.

#### **4.** Probability density of the couple $(\dot{x}_N, x_N)$ versus f within the Gibbs ensemble

Since the force f is imposed within the Gibbs ensemble, we can measure the extension of the chain which is a random variable that must be defined by its probability density in order to have a complete description of its behavior. Here, for the sake of completeness, we elaborate the probability density  $\varrho_G(\dot{x}_N, x_N; f)$  for the couple  $(\dot{x}_N, x_N)$ , where we defined  $\dot{x}_N = v_N$ . In this case, to obtain this probability density we have to sum or to integrate all the variables different from  $v_N$  and  $x_N$  in the complete density probability defined in Eq.(25). It means that we can write

$$\varrho_{G}(\dot{x}_{N}, x_{N}; f) = \sum_{\vec{y} \in \{-1, +1\}^{N}} \int_{x_{1}} \dots \int_{x_{N-1}} \int_{v_{1}} \dots \int_{v_{N-1}} \rho_{H}(\vec{v}, \vec{x}, \vec{y}; x_{N}) dv_{N-1} \dots dv_{1} dx_{N-1} \dots dx_{1} \qquad (30)$$

$$= \sum_{\vec{y} \in \{-1, +1\}^{N}} \int_{x_{1}} \dots \int_{x_{N-1}} \int_{v_{1}} \dots \int_{v_{N-1}} \frac{\exp\left[-\frac{1}{k_{B}T} E_{G}(\vec{v}, \vec{x}, \vec{y}; f)\right]}{\left(\sqrt{\frac{2\pi k_{B}T}{m}}\right)^{N} Z_{G}(f)} dv_{N-1} \dots dv_{1} dx_{N-1} \dots dx_{1}.$$

Now, it is not difficult to recognize that the integral over the positions  $x_1,...,x_{N-1}$  immediately leads to

the configurational partition function of the Helmholtz ensemble and the integral over the velocities

 $v_{1,...,v_{N-1}}$  can be directly calculated with the classical Gaussian integral. Eventually, we obtain

$$\varrho_G(\dot{x}_N, x_N; f) = \sqrt{\frac{m}{2\pi k_B T}} \exp\left(\frac{1}{2}m\dot{x}_N^2\right) \frac{\exp\left(\frac{fx_N}{k_B T}\right) Z_H(x_N)}{Z_G(f)}.$$
(31)

This is the most important result of this section and represents the probability density of the couple  $(\dot{x}_N, x_N)$  for any value of the applied force *f* within the Gibbs ensemble.

We remark that this probability density can be factorized in two terms representing the density of  $\dot{x}_N$  and the density of  $x_N$ . The first factor simply corresponds to the Maxwell distribution for the one-dimensional velocity

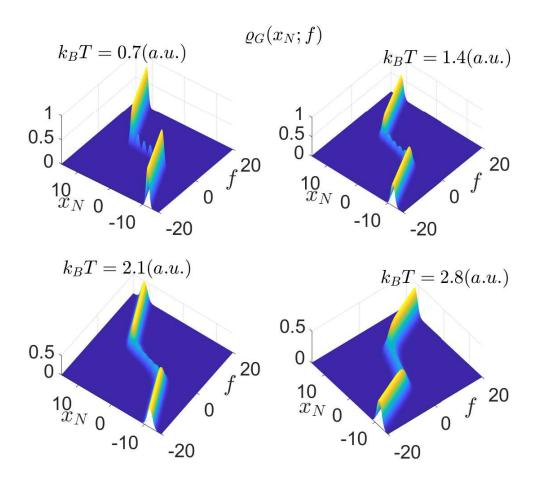
$$\varrho_G(\dot{x}_N) = \sqrt{\frac{m}{2\pi k_B T}} \exp\left(\frac{1}{2}m\dot{x}_N^2\right).$$
(32)

On the other hand, it is interesting to observe that the second configurational term depends on the ratio between the two partition functions

$$\varrho_G(x_N; f) = \exp\left(\frac{fx_N}{k_B T}\right) \frac{Z_H(x_N)}{Z_G(f)}.$$
(33)

This configurational density is correctly normalized because of the Laplace integral relationship between Gibbs and Helmholtz partition functions, reported in Eq.(14). The explicit form of  $\varrho_G(\dot{x}_N, x_N; f)$  can be found by using the results given in Eqs.(8) and (21). The substitution yields the final expression

$$\varrho_{G}(\dot{x}_{N}, x_{N}; f) = \sqrt{\frac{m}{2\pi k_{B}T}} \exp\left(\frac{1}{2}m\dot{x}_{N}^{2}\right) \frac{\frac{1}{2^{N}}\sum_{t=0}^{N}\binom{N}{t} \exp\left[-\frac{k}{2Nk_{B}T}(x_{N}+2t\ell-N\ell)^{2}+\frac{fx_{N}}{k_{B}T}\right]}{2\pi\sqrt{\frac{Nk_{B}T}{2k\pi}} \left\{\exp\left(\frac{f^{2}}{2k_{B}Tk}\right)\cosh\frac{\ell f}{k_{B}T}\right\}^{N}}.$$
 (34)



**Figure 4.** Three-dimensional representation of the Gibbs density  $\rho_G(x_N; f)$  (see Eq.(33)) obtained with N = 5,  $\ell = 1$  (a.u.), k = 15 (a.u.) and  $k_B T$ =0.7, 1.4, 2.1, 2.8 (a.u.).

By means of this expression, we can give another proof of the result giving the average value of  $x_N$ . Indeed, we can write

$$\langle x_N \rangle = \int_{-\infty}^{+\infty} \int_{-\infty}^{+\infty} x_N \varrho_G(\dot{x}_N, x_N; f) d\dot{x}_N dx_N$$

$$= \int_{-\infty}^{+\infty} \int_{-\infty}^{+\infty} x_N \sqrt{\frac{m}{2\pi k_B T}} \exp\left(\frac{1}{2}m\dot{x}_N^2\right) \frac{\exp\left(\frac{fx_N}{k_B T}\right) Z_H(x_N)}{Z_G(f)} d\dot{x}_N dx_N$$

$$= \int_{-\infty}^{+\infty} \sqrt{\frac{m}{2\pi k_B T}} \exp\left(\frac{1}{2}m\dot{x}_N^2\right) d\dot{x}_N \int_{-\infty}^{+\infty} x_N \frac{\exp\left(\frac{fx_N}{k_B T}\right) Z_H(x_N)}{Z_G(f)} dx_N.$$

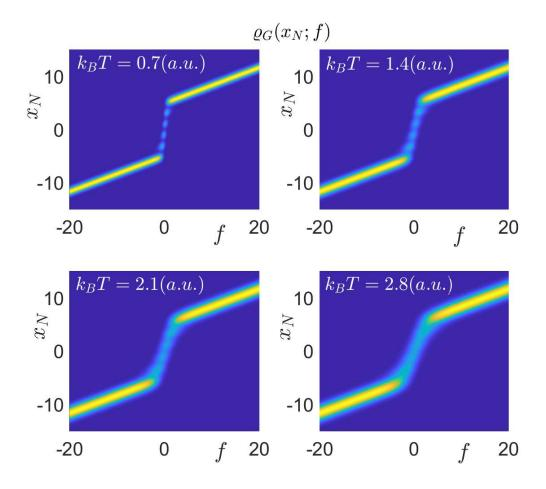
$$(35)$$

Now, the first integral is equal to 1 and the second one can be elaborated as follows

$$\langle x_N \rangle = k_B T \frac{1}{Z_G(f)} \frac{\partial}{\partial f} \int_{-\infty}^{+\infty} \exp\left(\frac{fx_N}{k_B T}\right) Z_H(x_N) dx_N.$$
(36)

By using again the Laplace integral relation between Gibbs and Helmholtz partition functions, reportedin Eq.(14), we easily get

$$\langle x_N \rangle = k_B T \frac{1}{Z_G(f)} \frac{\partial}{\partial f} Z_G(f) = k_B T \frac{\partial}{\partial f} \log Z_G(f), \tag{37}$$

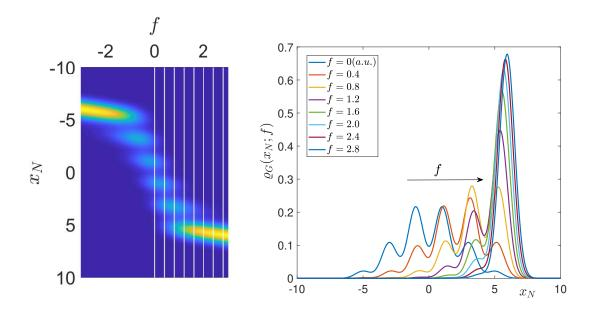


**Figure 5.** Two-dimensional representation of the Gibbs density  $\varrho_G(x_N; f)$  (see Eq.(33)) obtained with N = 5,  $\ell = 1$  (a.u.), k = 15 (a.u.) and  $k_B T$ =0.7, 1.4, 2.1, 2.8 (a.u.).

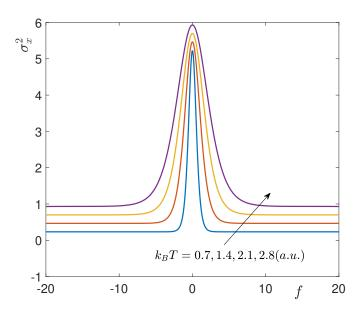
<sup>294</sup> which is the well-known thermodynamic result.

An example of application of the results obtained in the present Section is given in Figs.4, 5, 6 2 9 5 and 7. Since the kinetic component  $\varrho_G(\dot{x}_N)$  is simply given by the Maxwell distribution, we focus 296 our attention to the configurational part given by  $\rho_G(x_N; f)$ . Accordingly, in Figs.4 and 5, we show a 297 three-dimensional and a two-dimensional representation of the Gibbs density as function of  $x_N$  for 298 a given applied force f. These results are represented for four different levels of thermal agitation 299 in order to understand the effects of the disorder on the switching behavior between the states. The 300 parameters used in this study are N = 5,  $\ell = 1$  (a.u.), k = 15 (a.u.) and  $k_B T = 0.7$ , 1.4, 2.1, 2.8 (a.u.). It is 301 interesting to observe that, in spite of the simple shape of the force-extension response characterized 302 by a force plateau at f = 0 with a synchronized switching of the units, the probability density of the 303 quantity  $x_N$  is multimodal for the force range characterizing the transition region. Indeed, in order to 304 obtain the probability density of  $x_N$  for a given applied f we have to section the plots in Figs.4 and 5 305 with a plane parallel to the  $x_N$ -axis and, at the same time, perpendicular to the *f*-axis. So doing, in the 306 central transition region, we can observe the emergence of a series of peaks in the probability density 307 confirming its multimodal character. This can be observed in Fig.6, where we plotted several curves 308 309  $\varrho_G(x_N; f)$  (see Eq.(33)), for different values of the applied force f. We can observe the symmetric and multimodal profile of the probability density for f = 0 (at the center of the transition region) and 310 the asymmetric and monomodal shape of the density for a large applied force (out of the transition 311 region). We remark the multimodal character of the probability density of  $x_N$  in spite of the simple 312 force plateau observed in the force-extension response. To conclude this analysis, we underline that 313

Version March 8, 2019 submitted to Inventions



**Figure 6.** Examples of multimodal curves obtained through the Gibbs density  $\varrho_G(x_N; f)$  (see Eq.(33)). On the left panel, the two-dimensional representation of the Gibbs density is shown with the cuts corresponding to the curves plotted on the right panel. We used N = 5,  $\ell = 1$  (a.u.), k = 15 (a.u.),  $k_BT=1$  (a.u.) and different values of the applied force f, as indicated in the legend.



**Figure 7.** Variance of  $x_N$  obtained by the Gibbs density  $\varrho_G(x_N; f)$ . As before, we used N = 5,  $\ell = 1$  (a.u.), k = 15 (a.u.) and  $k_B T = 0.7$ , 1.4, 2.1, 2.8 (a.u.).

the knowledge of the full statistics for the system allows us to determine all possible expected values.

As an example, we show in Fig.7 the behavior of the variance of the position in terms of the applied

force f and the thermal energy  $k_B T$ . We note that the variance is higher in the transition region, where

the two states of each unit can coexist. Moreover, we observe a larger variance for higher temperatures,

as expected. Finally, we also note that the multimodal character of the probability density is smeared

out by the integration process applied to calculate the variances. This behavior will be shown to be

dual with respect to the Helmholtz ensemble response, which is the subject of the next Section.

### **5.** Probability density of the couple $(\dot{f}, f)$ versus $x_N$ within the Helmholtz ensemble

The problem of finding the probability density for f and  $\dot{f}$  when  $x_N$  is imposed is more 322 complicated since, in this case, the variables f and  $\dot{f}$  do not belong to the phase space and, therefore, 323 we can not integrate the superfluous variables in order to get the searched density. To cope with this 324 problem, we first introduce the standard technique to deal with a function of random variable. We 325 suppose to have two random variables x and y, linked by a function y = g(x). If  $F_x(x)$  and  $f_x(x)$ 326 are distribution function and probability density of the random variable x, we search for the same 327 quantities  $F_y(y)$  and  $f_y(y)$  for y = g(x). We use the symbol  $\xi$  for the elements of the probability space 328 and we can write 329

$$F_{x}(x) = \Pr\{\xi : x(\xi) \le x\},$$
(38)

330 and

$$f_{\mathsf{x}}(x) = \frac{d}{dx} F_{\mathsf{x}}(x). \tag{39}$$

331 Moreover, we can state that

$$F_{y}(y) = \Pr \{\xi : y(\xi) \le y\} = \Pr \{\xi : g(x(\xi)) \le y\}$$
  
=  $\int_{g(x) \le y} f_{x}(x) dx = \int_{-\infty}^{+\infty} \mathbf{1}(y - g(x)) f_{x}(x) dx,$  (40)

where  $\mathbf{1}(z)$  is the Heaviside step function. Therefore, we can obtain the probability density of y = g(x)by differentiation

$$f_{y}(y) = \frac{d}{dy}F_{y}(y)$$

$$= \frac{d}{dy}\int_{-\infty}^{+\infty}\mathbf{1}(y-g(x))f_{x}(x)dx$$

$$= \int_{-\infty}^{+\infty}\delta(y-g(x))f_{x}(x)dx,$$
(41)

where we have introduced the Dirac delta function  $\delta(z)$ . This method based on the delta functions can be used to approach the problem of finding the Helmholtz probability density. To apply this technique, we need to write the variables f and  $\dot{f}$  in terms of the variables of the phase space of the system. Given the total potential energy  $U_{tot}^{H}(\vec{x}, \vec{y}; x_N) = \sum_{i=1}^{N} U(x_i - x_{i-1}, y_i)$ , we can simply write

$$f = \frac{\partial U_{tot}^H}{\partial x_N} = k(x_N - x_{N-1} - y_N \ell)$$
(42)

338 and

$$\dot{f} = \frac{d}{dt} \frac{\partial U_{tot}^H}{\partial x_N} = \sum_{i=1}^{N-1} \frac{\partial^2 U_{tot}^H}{\partial x_i \partial x_N} \frac{dx_i}{dt}$$
$$= \sum_{i=1}^{N-1} \frac{\partial^2 U_{tot}^H}{\partial x_i \partial x_N} v_i = \frac{\partial^2 U_{tot}^H}{\partial x_{N-1} \partial x_N} v_{N-1} = -kv_{N-1}$$
(43)

Now, given the complete probability density  $\rho_H(\vec{v}, \vec{x}, \vec{y}; x_N)$ , we can obtain the density for the desired variables f and  $\dot{f}$  as follows

$$\varrho_H(\dot{f}, f; x_N) = \sum_{\vec{y}} \int_{\vec{x} \in \Re^{N-1}} \int_{\vec{v} \in \Re^{N-1}} \delta\left(f - \frac{\partial U_{tot}^H}{\partial x_N}\right) \delta\left(\dot{f} - \frac{\partial^2 U_{tot}^H}{\partial x_{N-1} \partial x_N} v_{N-1}\right) \rho_H(\vec{v}, \vec{x}, \vec{y}; x_N) d\vec{x} d\vec{v}.$$
(44)

#### <sup>341</sup> This expression can be simplified delivering

$$\varrho_{H}(\dot{f}, f; x_{N}) = \sum_{\vec{y}} \int_{\vec{x} \in \Re^{N-1}} \int_{\vec{v} \in \Re^{N-1}} \delta\left(f - kx_{N} + kx_{N-1} + ky_{N}\ell\right) \delta\left(\dot{f} + kv_{N-1}\right) \\
\times \frac{\exp\left[-\frac{1}{k_{B}T}E_{H}(\vec{v}, \vec{x}, \vec{y}; x_{N})\right]}{\left(\sqrt{\frac{2\pi k_{B}T}{m}}\right)^{N-1}Z_{H}^{N}(x_{N})} d\vec{x}d\vec{v},$$
(45)

where we used the notation  $Z_H(x_N) = Z_H^N(x_N)$  in order to specify that the Helmholtz partition

function corresponds to a system with *N* units. Indeed, in the following calculations, we will also need the same function calculated for a system with N - 1 units. The elaboration of  $\varrho_H(f, f; x_N)$  can be continued as follows

$$\varrho_{H}(\dot{f}, f; x_{N}) = \frac{1}{\left(\sqrt{\frac{2\pi k_{B}T}{m}}\right)^{N-1} Z_{H}^{N}(x_{N})} \\
\times \sum_{\vec{y}} \int_{\vec{x} \in \Re^{N-1}} \int_{\vec{v} \in \Re^{N-1}} \delta\left(f - kx_{N} + kx_{N-1} + ky_{N}\ell\right) \delta\left(\dot{f} + kv_{N-1}\right) \\
\times \exp\left(-\frac{m}{2k_{B}T} \sum_{i=1}^{N-1} v_{i}^{2}\right) \exp\left(-\frac{k}{2k_{B}T} \sum_{i=1}^{N} (x_{i} - x_{i-1} - y_{i}\ell)^{2}\right) d\vec{x}d\vec{v}, \quad (46)$$

$$= \frac{1}{\left(\sqrt{\frac{2\pi k_{B}T}{m}}\right)^{N-1} Z_{H}^{N}(x_{N})} \int_{\Re^{N-2}} \exp\left(-\frac{m}{2k_{B}T} \sum_{i=1}^{N-2} v_{i}^{2}\right) dv_{1}...dv_{N-2} \\
\times \int_{\Re} \frac{1}{k} \delta\left(\frac{1}{k}\dot{f} + v_{N-1}\right) \exp\left(-\frac{m}{2k_{B}T} v_{N-1}^{2}\right) dv_{N-1} \\
\times \sum_{\vec{y}} \int_{\vec{x} \in \Re^{N-1}} \frac{1}{k} \delta\left(\frac{f}{k} - x_{N} + x_{N-1} + y_{N}\ell\right) \exp\left(-\frac{k}{2k_{B}T} \sum_{i=1}^{N-2} (x_{i} - x_{i-1} - y_{i}\ell)^{2}\right) \\
\times \exp\left(-\frac{k}{2k_{B}T} (x_{N-1} - x_{N-2} - y_{N-1}\ell)^{2}\right) \exp\left(-\frac{k}{2k_{B}T} (x_{N} - x_{N-1} - y_{N}\ell)^{2}\right) d\vec{x}, \quad (47)$$

where we used the property  $\delta(ax) = \frac{1}{|a|}\delta(x)$ . We remember now that  $\int_{-\infty}^{+\infty} \exp(-\alpha x^2) = \sqrt{\frac{\pi}{\alpha}}$  for  $\alpha > 0$ , we perform the integrals of the delta functions over  $v_{N-1}$  and  $x_{N-1}$ , and we get

$$\varrho_{H}(\dot{f}, f; x_{N}) = \frac{1}{\sqrt{\frac{2\pi k_{B}T}{m}} Z_{H}^{N}(x_{N})} \frac{1}{k} \exp\left(-\frac{m}{2k^{2}k_{B}T}\dot{f}^{2}\right) \exp\left(-\frac{1}{2kk_{B}T}f^{2}\right) \\
\times \sum_{\vec{y}} \int_{\vec{x}\in\Re^{N-2}} \frac{1}{k} \exp\left(-\frac{k}{2k_{B}T} \sum_{i=1}^{N-2} (x_{i} - x_{i-1} - y_{i}\ell)^{2}\right) \\
\times \exp\left(-\frac{k}{2k_{B}T} (x_{N} - \frac{1}{k}f - y_{N}\ell - x_{N-2} - y_{N-1}\ell)^{2}\right) dx_{1}...dx_{N-2}. \quad (48)$$

We can now recall the explicit definition of  $Z_H^N(x_N)$  (see Eq.(13)), and we also introduce the exact expression for  $Z_H^{N-1}(x_{N-1})$ 

$$Z_{H}^{N}(x_{N}) = \sum_{y_{1} \in \mathcal{S}} \dots \sum_{y_{N} \in \mathcal{S}} \int_{\Re} \dots \int_{\Re} \exp\left(-\frac{k}{2k_{B}T} \sum_{i=1}^{N} (x_{i} - x_{i-1} - y_{i}\ell)^{2}\right) dx_{1} \dots dx_{N-1}, \quad (49)$$

$$Z_{H}^{N-1}(x_{N-1}) = \sum_{y_{1}\in\mathcal{S}} \dots \sum_{y_{N-1}\in\mathcal{S}} \int_{\Re} \dots \int_{\Re} \exp\left(-\frac{k}{2k_{B}T} \sum_{i=1}^{N-1} (x_{i} - x_{i-1} - y_{i}\ell)^{2}\right) dx_{1} \dots dx_{N-2}.$$
 (50)

So, in Eq.(48), we can identify the partition function  $Z_H^{N-1}(x_{N-1})$  calculated for  $x_{N-1} = x_N - \frac{1}{k}f - y_N\ell$ , by obtaining

$$\varrho_{H}(\dot{f}, f; x_{N}) = \frac{1}{k^{2} \sqrt{\frac{2\pi k_{B}T}{m}}} \exp\left(-\frac{m}{2k^{2} k_{B}T} \dot{f}^{2}\right) \exp\left(-\frac{1}{2k k_{B}T} f^{2}\right) \\
\times \frac{\sum_{y_{N}} Z_{H}^{N-1} \left(x_{N} - \frac{1}{k} f - y_{N} \ell\right)}{Z_{H}^{N}(x_{N})},$$
(51)

or, equivalently,

$$\varrho_{H}(\dot{f}, f; x_{N}) = \frac{1}{k^{2} \sqrt{\frac{2\pi k_{B}T}{m}}} \exp\left(-\frac{m}{2k^{2} k_{B}T} \dot{f}^{2}\right) \exp\left(-\frac{1}{2k k_{B}T} f^{2}\right) \\
\times \frac{Z_{H}^{N-1}\left(x_{N} - \frac{1}{k}f - \ell\right) + Z_{H}^{N-1}\left(x_{N} - \frac{1}{k}f + \ell\right)}{Z_{H}^{N}(x_{N})}.$$
(52)

This is the final result for the probability density within the Helmholtz ensemble. It is interesting to observe that it can be written in terms of the two partition functions  $Z_H^N(x_N)$  and  $Z_H^{N-1}(x_{N-1})$ , corresponding to systems of size N and N - 1, respectively.

We can split this probability density in two independent components describing separately  $\dot{f}$  and f, as follows

$$\varrho_H(\dot{f}) = \frac{1}{k\sqrt{\frac{2\pi k_B T}{m}}} \exp\left(-\frac{m}{2k^2 k_B T} \dot{f}^2\right),\tag{53}$$

357

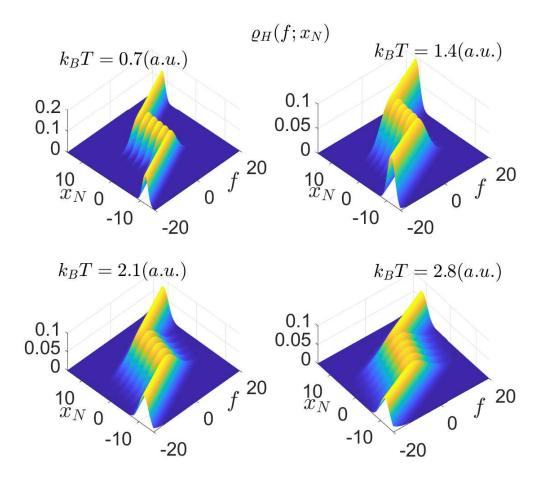
$$\varrho_H(f;x_N) = \frac{1}{k} \exp\left(-\frac{1}{2kk_BT}f^2\right) \frac{Z_H^{N-1}\left(x_N - \frac{1}{k}f - \ell\right) + Z_H^{N-1}\left(x_N - \frac{1}{k}f + \ell\right)}{Z_H^N(x_N)},\tag{54}$$

and we can prove the normalization of the two results. For the first density function  $\varrho_H(\dot{f})$ , the normalization directly comes from the classical integral  $\int_{-\infty}^{+\infty} \exp(-\alpha x^2) = \sqrt{\frac{\pi}{\alpha}}$  for  $\alpha > 0$ . For proving the normalization of the second density function  $\varrho_H(f; x_N)$ , we have to study the integral

$$\int_{-\infty}^{+\infty} \exp\left(-\frac{1}{2kk_BT}f^2\right) \left[Z_H^{N-1}\left(x_N - \frac{1}{k}f - \ell\right) + Z_H^{N-1}\left(x_N - \frac{1}{k}f + \ell\right)\right] df.$$
(55)

<sup>361</sup> To do this, we observe that from Eqs.(49) and (50) we easily get the relation

$$Z_{H}^{N}(x) = \sum_{y} \int_{-\infty}^{+\infty} Z_{H}^{N-1}(\eta) \exp\left(-\frac{k}{2k_{B}T} \sum_{i=1}^{N} (x-\eta-y\ell)^{2}\right) d\eta,$$
(56)



**Figure 8.** Three-dimensional representation of the Helmholtz density  $\varrho_H(f; x_N)$  (see Eq.(54)) obtained with N = 5,  $\ell = 1$  (a.u.), k = 15 (a.u.) and  $k_B T$ =0.7, 1.4, 2.1, 2.8 (a.u.).

<sup>362</sup> which can be also written as

$$Z_{H}^{N}(x) = \int_{-\infty}^{+\infty} Z_{H}^{N-1}(\eta_{a}) \exp\left(-\frac{k}{2k_{B}T} \sum_{i=1}^{N} (x - \eta_{a} - \ell)^{2}\right) d\eta_{a}$$
(57)

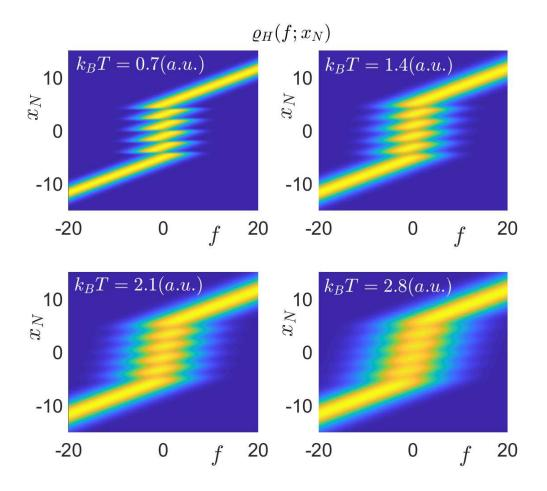
$$+\int_{-\infty}^{+\infty} Z_H^{N-1}(\eta_b) \exp\left(-\frac{k}{2k_B T} \sum_{i=1}^N (x-\eta_b+\ell)^2\right) d\eta_b.$$
(58)

<sup>363</sup> We can then make the changes of variables  $\eta_a + \ell = \xi$  and  $\eta_b - \ell = \xi$ , leading to

$$Z_{H}^{N}(x) = \int_{-\infty}^{+\infty} \exp\left[-\frac{k}{2k_{B}T}(x-\xi)^{2}\right] \left[Z_{H}^{N-1}\left(\xi-\ell\right) + Z_{H}^{N-1}\left(\xi+\ell\right)\right] d\xi.$$
(59)

Now, by letting  $x - \xi = f/k$  we eventually obtain that

$$Z_{H}^{N}(x) = \frac{1}{k} \int_{-\infty}^{+\infty} \exp\left(-\frac{1}{2kk_{B}T}f^{2}\right) \left[Z_{H}^{N-1}\left(x_{N} - \frac{1}{k}f - \ell\right) + Z_{H}^{N-1}\left(x_{N} - \frac{1}{k}f + \ell\right)\right] df.$$
(60)



**Figure 9.** Two-dimensional representation of the Helmholtz density  $\rho_H(f; x_N)$  (see Eq.(54)) obtained with N = 5,  $\ell = 1$  (a.u.), k = 15 (a.u.) and  $k_B T$ =0.7, 1.4, 2.1, 2.8 (a.u.).

- Finally, this result proves that  $\varrho_H(f;x_N)$  is correctly normalized, being true that  $\int_{-\infty}^{+\infty} \varrho_H(f;x_N) df = 1$ .
- We also prove that we can re-obtain the well known expression for the average value of the force in the
- 367 Helmholtz ensemble. To do this we consider the expression

$$\langle f \rangle = \int_{-\infty}^{+\infty} f \varrho_H(f; x_N) df \tag{61}$$

$$= \frac{1}{k} \int_{-\infty}^{+\infty} f \exp\left(-\frac{1}{2kk_BT}f^2\right) \frac{Z_H^{N-1}\left(x_N - \frac{1}{k}f - \ell\right) + Z_H^{N-1}\left(x_N - \frac{1}{k}f + \ell\right)}{Z_H^N(x_N)} df, \quad (62)$$

and we apply the change of variable  $x_N - f/k = \xi$  leading to

$$\langle f \rangle = k \int_{-\infty}^{+\infty} (x_N - \xi) \exp\left(-\frac{k}{2k_B T} (x_N - \xi)^2\right) \frac{Z_H^{N-1} (\xi - \ell) + Z_H^{N-1} (\xi + \ell)}{Z_H^N (x_N)} d\xi$$

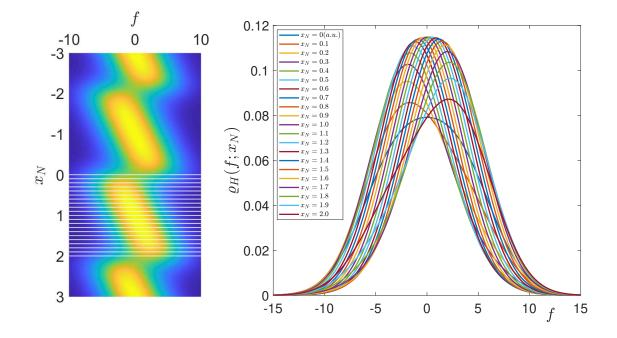
$$= -k_B T \frac{1}{Z_H^N (x_N)} \frac{\partial}{\partial x_N} \int_{-\infty}^{+\infty} \exp\left(-\frac{k}{2k_B T} (x_N - \xi)^2\right) \left[Z_H^{N-1} (\xi - \ell) + Z_H^{N-1} (\xi + \ell)\right] d\xi$$

$$= -k_B T \frac{1}{Z_H^N (x_N)} \frac{\partial}{\partial x_N} Z_H^N (x_N)$$

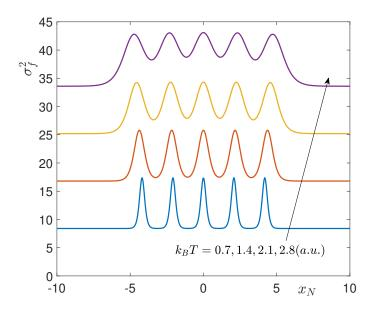
$$= -k_B T \frac{\partial}{\partial x_N} \log Z_H^N (x_N)$$

$$(63)$$





**Figure 10.** Examples of monomodal curves obtained through the Helmholtz density  $\varrho_H(f; x_N)$  (see Eq.(54)). On the left panel, the two-dimensional representation of the Helmholtz density is shown with the cuts corresponding to the curves plotted on the right panel. We used N = 5,  $\ell = 1$  (a.u.), k = 15 (a.u.),  $k_B T = 1$  (a.u.) and different values of the prescribed position  $x_N$ , as indicated in the legend.



**Figure 11.** Variance of *f* obtained by the Helmholtz density  $\varrho_H(f; x_N)$ . As before, we used N = 5,  $\ell = 1$  (a.u.), k = 15 (a.u.) and  $k_B T$ =0.7, 1.4, 2.1, 2.8 (a.u.).

where we used Eq.(59). As a conclusion, we proved that the classical thermodynamic relation for the average value of the force is consistent with our development.

A numerical application of the results proved in this Section can be found in Figs.8, 9, 10 and 11.

<sup>372</sup> Similarly to the Gibbs analysis, also in this case, we observe that the kinetic part of the probability

density  $\rho_H(\dot{f})$  is a simple Gaussian function and therefore we study in more detail the configurational

density  $\rho_H(f; x_N)$ . Coherently with this planning, in Figs.8 and 9, we show the three-dimensional and 374 the two-dimensional representation of the Helmholtz density as function of f and for a prescribed 375 extension  $x_N$ . As before, the results have been obtained for four different temperatures to observe the effects of the thermal agitation on the transition processes. The parameters used in this study are the 377 same already adopted for the Gibbs analysis, namely N = 5,  $\ell = 1$  (a.u.), k = 15 (a.u.) and  $k_BT$ =0.7, 1.4, 378 2.1, 2.8 (a.u.). We give here a description of the behavior of the system within the Helmholtz ensemble 379 which is exactly dual with respect to the response of the Gibbs ensemble. Indeed, we observe that 380 in spite of the saw-tooth shape of the force-extension response, the probability density of f is quite always monomodal. More precisely, it can be bimodal only with some sets of parameters and only for 382 forces being in the transition region between two peaks of the force-extension curve. Anyway, we can 383 affirm that this density is monomodal in the most cases of practical interest. To better explain this point, 384 we observe that in order to obtain the probability density of f for a prescribed  $x_N$ , we have to section 385 the plots in Figs.8 and 9 with a plane parallel to the f-axis and, at the same time, perpendicular to the 386  $x_N$ -axis. By performing this operation, in spite of the complex shape of  $\rho_H(f; x_N)$ , we get monomodal 387 functions (with the exceptions discussed above). This can be observed in Fig.10, where we plotted 388 several curves  $\varrho_H(f; x_N)$  for different values of the prescribed extension  $x_N$ . As before, we remark 389 that the knowledge of the full probability density for the Helmholtz case can be used to determine 390 the expected values of higher order. As an example, in Fig.11 we plotted the variance of the force f, 391 necessary to impose the extension  $x_N$ . Interestingly enough, the variance is an increasing function of 392 the temperature, as expected, and shows some peaks in correspondence to the switching of state of 393 each unit. This is coherent with the general idea that the variance of the physical quantities is larger in 394 proximity to a phase transition. Again, we underline the dual behavior of the Gibbs and Helmholtz 395 ensembles. Indeed, while the variance for the Gibbs case is given by a single peak corresponding to the 396 synchronized transition of the units, for the Helmholtz ensemble we have a peak for each transition, 397 underlying the sequential behavior of this process. 398

#### 399 6. Discussion and conclusions

In this work we considered the comparison of Gibbs (isotensional) and Helmholtz (isometric) 4 00 ensembles of the (equilibrium) statistical mechanics in the context of the stretching of chains of bistable 4 01 units. The thermodynamics of the force-extension relations leads to different responses of the two 4 0 2 ensembles for small systems, i.e. far from the thermodynamic limit. In particular, the Gibbs response 403 is characterized by a force plateau corresponding to the synchronized transitions of the units, whereas 4 04 the Helmholtz response can be viewed as a saw-tooth curve representing the sequential transitions 4 05 of the units. We remark that, when the number of units approaches infinity, the two ensembles become equivalent from the statistical point of view and, therefore, the two Gibbs and Helmholtz 407 force-extension responses become coincident. This general picture, well known in the context of the 4.08 thermodynamics of small systems, has been widely confirmed experimentally by means of the force 4 0 9 spectroscopy methodologies (see Introduction). 410

From the theoretical point of view, this scenario has been complemented here by introducing a method to elaborate the full statistics of these processes at thermodynamic equilibrium, i.e. by 412 the calculation of the probability density of the fluctuating quantities and not only of their average 413 values. The added information is useful to draw full comparisons with experiments and to extract 414 more statistical features valuable from the theoretical point of view. As an example, the knowledge 415 of the complete probability density can be used to evaluate expected values of higher order such as 416 variances, covariances and so forth. Concerning the comparison with experiments, the devices today 417 available to observe the mechanical response of macromolecules (force spectroscopy tweezers) are 418 very refined and allow not only for the measurement of the average values of the main quantities but 419 also to probe the distributions of the same quantities. This can be done by collecting the information 420 of many trajectories of the system and to extract from those data the statistical picture of the system 421

evolution. It means that it is important to update the theoretical devices in order to be able to calculatethe probability density of the fluctuating quantities in terms of the deterministic applied ones.

Within the Gibbs ensemble, we apply a deterministic force and we measure a stochastic extension. So, we developed here a method to give the probability density of this extension and its rate with 425 respect to the time. On the other hand, within the Helmholtz ensemble, we prescribe a deterministic 426 extension and we measure a stochastic force. Therefore, we obtained in this work the probability 427 density of the force and its time derivative. It is interesting to observe that in both cases these 428 probability densities can be always written in terms of a combination of the two Gibbs and Helmholtz partition functions. This is a typical outcome in statistical mechanics, where all relevant quantities 4 30 are typically written by means of the partition functions. We remark that, in the case of the number 4 31 of units approaching infinity, we have the ensemble equivalence as above said. It means that the 432 force-extension curves are the same for both ensembles but the probability densities are not the same 433 because are simply defined on different variables. 434

The results obtained for the specific case of a chain of bistable elements show the emergence of 4 35 an intriguing duality between the two ensembles. For the isotensional condition, the force-extension 4 36 curve is monotone with a characteristic force plateau and the density  $\rho(x_N; f)$  is multimodal in the 437 transition region (near  $x_N = 0$  and f = 0). Conversely, for the isometric condition, the force-extension 438 curve is composed of a series of peaks while the density  $\rho(f; x_N)$  is simply monomodal. This duality 4 3 9 is also reflected in the behavior of the variances of these processes. In the Gibbs ensemble we obtained a monomodal variance  $\sigma_x^2$  with the symmetric peak at f = 0, whereas in the Helmholtz ensemble we 441 obtained a multimodal variance  $\sigma_f^2$  with a peak for each transition value of  $x_N$ . Of course, the peaks of 442 variance must be explained through large fluctuations characterizing the switching of the units states 443 (classically, it is typical for the phase transitions). 444

To go further with this analysis, in the next future we will take into consideration the case of bistable elements with two potential wells at different equilibrium length (as considered in this paper) 446 and different equilibrium energy (here we supposed the same energetic level for the two basins). The 447 introduction of the energy difference  $\Delta E$  between the states will be useful to describe more realistic 448 systems, such as protein domains and other macromolecules of biological origin. Another perspective 449 concerns the consideration of the out-of-equilibrium thermodynamics useful to evaluate the dynamics 450 (the time evolution) of the introduced probability densities, with application to the interpretation of 4 5 1 force spectroscopy experiments. To do this, we plan to use our spin variables coupled with a first order 452 dynamics governed by the Kramers rates, which depend on the energy barrier between the wells. 453

To conclude, it is important to underline that the thermodynamics of small systems and bistable-multistable systems is relevant not only for the studies concerning macromolecules and biophysics but only for several applications to nanoscience and nanotechnology, namely for the better understanding of plasticity, hysteretic behaviors and martensitic transformations in solids, micro- and nano-magnetism, ferromagnetic alloys, nano-indented substrates, bistable nanosystems for energy harvesting and transport phenomena in bistable nano-systems such as, e.g., tunnel effect transistors.

Author Contributions: conceptualization, S. G; methodology, M. B., F. M., S. G.; software, M. B., F. M.; formal
analysis, M. B., F. M., S. G.; writing—original draft preparation, M. B., F. M., S. G.; writing—review and editing, M.
B., F. M., S. G.; project administration, S. G.; funding acquisition, S. G.

**Funding:** This research was funded by region *Hauts de France* through the project MEPOFIB.

Conflicts of Interest: The authors declare no conflict of interest. The funders had no role in the design of thestudy, in the analyses of the problem, in the writing of the manuscript, or in the decision to publish the results.

#### 466 References

- Bustamante, C.; Liphardt, J.; Ritort, F. The Nonequilibrium Thermodynamics of Small Systems. *Physics Today* 2005, 58, 43, doi: 10.1063/1.2012462.
- 409 2. Dieterich, E.; Camunas-Soler, J.; Ribezzi-Crivellari, M.; Seifert, U.; Ritort, F. Control of force through feedback
- in small driven systems. *Phys. Rev. E* 2016, *94*, 012107, doi: 10.1103/PhysRevE.94.012107.

- Winkler, R. G. Equivalence of statistical ensembles in stretching single flexible polymers. *Soft Matter* 2010, *6*, 6183, doi: 10.1039/C0SM00488J.
- 473 4. Manca, F.; Giordano, S.; Palla, P. L.; Zucca, R.; Cleri, F.; Colombo L. Elasticity of flexible and semiflexible
  474 polymers with extensible bonds in the Gibbs and Helmholtz ensembles. *J. Chem. Phys.* 2012, 136, 154906, doi:
  475 10.1063/1.4704607.
- Manca, F.; Giordano, S.; Palla, P. L.; Cleri, F.; Colombo, L. Response to "Comment on 'Elasticity of flexible and semiflexible polymers with extensible bonds in the Gibbs and Helmholtz ensembles" [J. Chem. Phys. 138, 157101 (2013)]. J. Chem. Phys. 2013, 138, 157102, doi: 10.1063/1.4801656.
- Manca, F.; Giordano, S.; Palla, P. L.; Cleri, F. On the equivalence of thermodynamics ensembles for flexible
  polymer chains. *Phys. A Stat. Mech. its Appl.* 2014, 395, 154-170, doi: 10.1016/j.physa.2013.10.042.
- <sup>481</sup> 7. Van Kampen, N. G. Stochastic Processes in Physics and Chemistry. Elsevier, Amsterdam, 1981.
- 482 8. Risken, H. The Fokker-Planck equation. Springer Verlag, Berlin, 1989.
- 483 9. Coffey, W. T.; Kalmykov, Yu. P.; Waldron, J. P. The Langevin equation. World Scientific, Singapore, 2004.
- Manca, F.; Déjardin, P.-M.; Giordano, S. Statistical mechanics of holonomic systems as a Brownian motion on
   smooth manifolds, *Annalen der Physik (Berlin)* 2016, 528, 381-393, doi: 10.1002/andp.201500221.
- Esposito, M.; Van den Broeck, C. Three faces of the second law. I. Master equation formulation. *Phys. Rev. E* 2010, *82*, 011143, doi: 10.1103/PhysRevE.82.011143.
- Van den Broeck, C.; Esposito, M. Three faces of the second law. II. Fokker-Planck formulation. *Phys. Rev. E* 2010, *82*, 011144, doi: 10.1103/PhysRevE.82.011144.
- Tomé, T.; de Oliveira, M. J. Entropy production in irreversible systems described by a Fokker-Planck equation.
   *Phys. Rev. E* 2010, *82*, 021120, doi: 10.1103/PhysRevE.82.021120.
- Tomé, T.; de Oliveira, M. J. Stochastic approach to equilibrium and nonequilibrium thermodynamics. *Phys. Rev. E* 2015, *91*, 042140, doi: 10.1103/PhysRevE.91.042140.
- In Jarzynski, C. Nonequilibrium Equality for Free Energy Differences. *Phys. Rev. Lett.* 1997, *78*, 2690, doi:
   10.1103/PhysRevLett.78.2690.
- If. Jarzynski, C. Equilibrium free-energy differences from nonequilibrium measurements: A master-equation
   approach. *Phys. Rev. E* 1997, *56*, 5018, doi: 10.1103/PhysRevE.56.5018.
- 498 17. Crooks, G. Entropy production fluctuation theorem and the nonequilibrium work relation for free energy
   differences. *Phys. Rev. E* 1999, *60*, 2721, doi: 10.1103/PhysRevE.60.2721.
- 18. Collin, D.; Ritort, F.; Jarzynski, C.; Smith, S. B.; Tinoco, I.; Bustamante, C. Verification of the Crooks fluctuation
   theorem and recovery of RNA folding free energies. *Nature* 2005, 437, 231-234, doi:10.1038/nature04061.
- Jarzynski, C. Comparison of far-from-equilibrium work relations. *Comptes Rendus Physique* 2007, *8*, 495-506,
   doi: 10.1016/j.crhy.2007.04.010.
- Seifert, U. Stochastic thermodynamics, fluctuation theorems and molecular machines. *Rep. Prog. Phys.* 2012, 75, 126001/1-58, doi:10.1088/0034-4885/75/12/126001.
- Esposito, M.; Harbola, U.; Mukamel S. Nonequilibrium fluctuations, fluctuation theorems, and counting
   statistics in quantum systems. *Rev. Mod. Phys.* 2009, *81*, 1665, doi: 10.1103/RevModPhys.81.1665.
- Sekimoto, K. Kinetic Characterization of Heat Bath and the Energetics of Thermal Ratchet Models. *J. Phys. Soc. Jpn.* 1997, *66*, 1234, doi:10.1143/JPSJ.66.1234.
- <sup>510</sup> 23. Sekimoto, K. Stochastic Energetics. Springer, Berlin 2010.
- Wang, Q. A. Maximum path information and the principle of least action for chaotic system, *Chaos, Solitons and Fractals* 2004, 23, 1253, doi:10.1016/j.chaos.2004.06.046.
- <sup>513</sup> 25. Wang, Q. A. Non-quantum uncertainty relations of stochastic dynamics, *Chaos, Solitons and Fractals* 2005, 26, 1045, doi:10.1016/j.chaos.2005.03.012.
- <sup>515</sup> 26. Lucia U. Entropy generation and the Fokker–Planck equation. *Physica A* **2014**, 393, 256, doi: 10.1016/j.physa.2013.09.028.
- Lucia, U.; Gervino, G. Fokker-Planck Equation and Thermodynamic System Analysis. *Entropy* 2015, *17*, 763, doi:10.3390/e17020763.
- 28. Lucia, U.; Grazzini, G.; Montrucchio, B.; Grisolia, G.; Borchiellini, R.; Gervino, G.; Castagnoli, C.; Ponzetto,
- A.; Silvagno, F. Constructal thermodynamics combined with infrared experiments to evaluate temperature
   differences in cells. *Scientific Report* 2015, *5*, 11587, doi:10.1038/srep11587.
- <sup>522</sup> 29. Perez-Carrasco, R.; Sancho, J. M. Fokker-Planck approach to molecular motors. *EPL* **2010**, *91*, 60001, doi:
- <sup>523</sup> 10.1209/0295-5075/91/60001.

- <sup>524</sup> 30. Perez-Carrasco, R.; Sancho, J. M. Molecular motors in conservative and dissipative regimes. *Phys. Rev E* <sup>525</sup> 2011, *84*, 041915, doi: 10.1103/PhysRevE.84.041915.
- Linke, W. A.; Granzier, H.; Kellermayer, M. S. Z.; Eds. Mechanics of Elastic Biomolecules. Springer Science,
   Dordrecht, 2003.
- 32. Noy, A.; Ed. Handbook of Molecular Force Spectroscopy. Springer Science, New York, 2008.
- <sup>529</sup> 33. Strick, T. R. ; Dessinges, M.-N.; Charvin, G.; Dekker, N. H.; Allemand, J.-F.; Bensimon, D.; <sup>530</sup> Croquette, V. Stretching of macromolecules and proteins. *Rep. Progr. Phys.* **2003**, *66*, 1-45, doi:
- <sup>531</sup> 10.1088/0034-4885/66/1/201.
- <sup>532</sup> 34. Ritort, F. Single-molecule experiments in biological physics: methods and applications. J. Phys.: Condens.
   Matter 2006, 18, R531-R583, doi:10.1088/0953-8984/18/32/R01.
- <sup>534</sup> 35. Neuman, K. C.; Nagy, A. Single-molecule force spectroscopy: optical tweezers, magnetic tweezers and
   <sup>535</sup> atomic force microscopy. *Nature Meth.* 2008, *5*, 491-505, doi: 10.1038/NMETH.1218.
- <sup>536</sup> 36. Kumar, S.; Li, M. S. Biomolecules under mechanical force. *Physics Reports* **2010**, *486*, 1-74, doi: 10.1016/j.physrep.2009.11.001.
- Miller, H.; Zhou, Z.; Shepherd, J.; Wollman A. J. M.; Leake, M. C. Single-molecule techniques in biophysics: a review of the progress in methods and applications. *Rep. Prog. Phys.* 2018, *81*, 024601, doi: 10.1088/1361-6633/aa8a02.
- 38. Yamahata, C.; Collard, D.; Legrand, B.; Takekawa, T.; Kumemura, M.; Hashiguchi, G.; Fujita, H.
   Silicon Nanotweezers With Subnanometer Resolution for the Micromanipulation of Biomolecules. *J. Microelectromech. Syst.* 2008, 17, 623-631, doi: 10.1109/JMEMS.2008.922080.
- <sup>544</sup> 39. Fisher, T. E.; Oberhauser, A. F.; Carrion-Vazquez, M.; Marszalek, P. E.; Fernandez, J. M. The study
  <sup>545</sup> of protein mechanics with the atomic force microscope. *Trends Biochem. Sci.* 1999, 24, 379-384, doi:
  <sup>546</sup> 10.1016/S0968-0004(99)01453-X.
- 40. Li, H.; Oberhauser, A. F.; Fowler, S. B.; Clarke, J. ; Fernandez, J. M. Atomic force microscopy reveals the mechanical design of a modular protein. *Proc. Nat. Acad. Sci.* **2000**, *97*, 6527, doi: 10.1073/pnas.120048697.
- Imparato, A.; Sbrana, F.; Vassalli, M. Reconstructing the free-energy landscape of a polyprotein by
   single-molecule experiments. *Europhys Lett.* 2008, *82*, 58006, doi: 10.1209/0295-5075/82/58006.
- Bonin, M.; Zhu, R.; Klaue, Y.; Oberstrass, J.; Oesterschulze, E.; Nellen, W. Analysis of RNA flexibility by
   scanning force spectroscopy. *Nucleic Acids Res.* 2002, 30, e81,doi: 10.1093/nar/gnf080.
- 43. Lipfert, J.; Skinner, G. M.; Keegstra, J. M.; Hensgens, T.; Jager, T.; Dulin, D.; Köber, M.; Yu, Z.; Donkers, S. P.;
   <sup>554</sup> Chou, F.-C.; Das, R.; Dekker, N. H. Double-stranded RNA under force and torque: Similarities to and striking
- differences from double-stranded DNA. Proc. Nat. Acad. Sci. 2014, 111, 15408, doi: 10.1073/pnas.1407197111.
- 44. Smith, S. B.; Finzi, L.; Bustamante, C. Direct mechanical measurements of the elasticity of single DNA
- molecules by using magnetic beads. *Science* 1992, 258, 1122, doi: 10.1126/science.1439819.
   Marko, J. E.: Siggia, E. D. Stretching DNA. *Macromolecules* 1995, 28, 8759-8770, doi: 10.1021/ma00130/
- 45. Marko, J. F.; Siggia, E. D. Stretching DNA. *Macromolecules* **1995**, *28*, 8759-8770, doi: 10.1021/ma00130a008. 46. Smith, S. M.; Cui, Y.; Bustamante, C. Overstretching B-DNA: The Elastic Response of
- 46. Smith, S. M.; Cui, Y.; Bustamante, C. Overstretching B-DNA: The Elastic Response of Individual Double-Stranded and Single-Stranded DNA Molecules. *Science* 1996, 271, 795, doi: 10.1126/science.271.5250.795.
- 47. Chaurasiya, K. R.; Paramanathan, T.; McCauley, M. J.; Williams, M. C. Biophysical characterization
   of DNA binding from single molecule force measurements. *Phys. Life Rev.* 2010, 7, 299-341, doi:
   10.1016/j.plrev.2010.06.001.
- 48. Manca, F.; Giordano, S.; Palla, P. L.; Cleri, F. Scaling Shift in Multicracked Fiber Bundles. *Phys. Rev. Lett.* 2014, 113, 255501, doi: 10.1103/PhysRevLett.113.255501.
- 49. Manca, F.; Giordano, S.; Palla P. L.; Cleri F. Stochastic mechanical degradation of multi-cracked fiber bundles
  with elastic and viscous interactions. *Euro. Phys. J. E (EPJE)* 2015, *38*, 44, doi: 10.1140/epje/i2015-15044-1.
- 500 50. Perret, G. ; Lacornerie, T.; Manca, F.; Giordano, S.; Kumemura, M.; Lafitte, N.; Jalabert, L.; Tarhan, M. C.; 570 Lartigau, E. F.; Cleri, F.; Fujita, H.; Collard, D. Real-time mechanical characterization of DNA degradation
- under therapeutic X-rays and its theoretical modeling. *Microsystems & Nanoengineering (Nature)* 2016, 2, 16062, doi: 10.1038/micronano.2016.62.
- 573 51. Winkler, R. G. Deformation of semiflexible chains. J. Chem. Phys. 2003, 118, 2919, doi: 10.1063/1.1537247.
- 574 52. Manca, F.; Giordano, S.; Palla, P. L.; Cleri, F.; Colombo, L. Theory and Monte Carlo simulations for the
- stretching of flexible and semiflexible single polymer chains under external fields. J. Chem. Phys. 2012, 137,
  244907, doi: 10.1063/1.4772656.

- 53. Su, T.; Purohit, P. K. Thermomechanics of a heterogeneous fluctuating chain. J. Mech. Phys. Solids 2010, 58, 164, doi: 10.1016/j.jmps.2009.10.007.
- 579 54. Kierfeld, J.; Niamploy, O.; Sa-Yakanit, V.; Lipowsky, R. Stretching of semiflexible polymers with elastic bonds.
   *Eur. Phys. J. E* 2004, 14, 17, doi: 10.1140/epje/i2003-10089-3.
- 55. Kramers, H. A. Brownian motion in a field of force and the diffusion model of chemical reactions. *Physica* (*The Hague*) 1940, 7, 284-304, doi: 10.1016/S0031-8914(40)90098-2.
- <sup>583</sup> 56. Dudko, O. K. Decoding the mechanical fingerprints of biomolecules. *Quarterly Reviews of Biophysics* 2016 49,
   <sup>584</sup> 1-14, doi:10.1017/S0033583515000220.
- 585 57. Manca, F.; Pincet, F.; Truskinovsky, L.; Rothman, J. E.; Foret, L.; Caruel M. SNARE machinery is optimized
   for ultrafast fusion. *PNAS* 2019, doi:10.1073/pnas.1820394116.
- 587 58. Rief, M.; Fernandez, J. M.; Gaub, H. E. Elastically Coupled Two-Level Systems as a Model for Biopolymer
   Extensibility. *Phys. Rev. Lett.* 1998, *81*, 4764, doi: 10.1103/PhysRevLett.81.4764.
- 599 59. Kreuzer, H. J.; Payne, S. H. Stretching a macromolecule in an atomic force microscope: Statistical mechanical
   analysis. *Phys. Rev. E* 2001, *63*, 021906, doi: 10.1103/PhysRevE.63.021906.
- Manca, F.; Giordano, S.; Palla, P. L.; Cleri, F.; Colombo, L. Two-state theory of single-molecule stretching
   experiments. *Phys. Rev. E*, 2013 *87*, 032705, doi: 10.1103/PhysRevE.87.032705.
- 61. Giordano, S. Helmholtz and Gibbs ensembles, thermodynamic limit and bistability in polymer lattice models.
   *Continuum Mech. Thermodyn.* 2018, 30, 459, doi: 10.1007/s00161-017-0615-5.
- Bosaeus, N.; El-Sagheer, A. H.; Brown, T.; Smith, S. B.; Akerman, B.; Bustamante, C.; Nordén, B. Tension
  induces a base-paired overstretched DNA conformation. *Proc. Natl. Acad. Sci. USA* 2012, 109, 15179, doi:
  10.1073/pnas.1213172109.
- 63. Wang, J.; Kouznetsova, T. B.; Boulatov, R.; Craig, S. L. Mechanical gating of a mechanochemical reaction
   cascade. *Nature Comm.* 2016, 7, 13433, doi: 10.1038/ncomms13433.
- 64. Cocco, S.; Yan, J.; Léger, J. F.; Chatenay, D.; Marko, J. F. Overstretching and force-driven strand separation of
   double-helix DNA. *Phys. Rev. E* 2004, *70*, 011910, doi: 10.1103/PhysRevE.70.011910.
- 65. Cocco, S.; Marko, J. F.; Monasson, R.; Sarkar, A.; Yan, J. Slow nucleic acid unzipping kinetics from
   sequence-defined barriers. *Eur. Phys. J. E* 2003, *10*, 249, doi: 10.1140/epje/e2003-00019-8.
- 66. Rief, M.; Oesterhelt, F.; Heymann, B.; Gaub, H. E. Single Molecule Force Spectroscopy on Polysaccharides by
   Atomic Force Microscopy. *Science* 1997, 275, 1295, doi: 10.1126/science.275.5304.1295.
- 606 67. Hanke, F.; Kreuzer, H. J. Conformational transitions in single polymer molecules modeled with a complete 607 energy landscape: continuous two-state model. *Eur. Phys. J. E* **2007**, *22*, 163, doi: 10.1140/epje/e2007-00027-8.
- 68. Rief, M.; Gautel, M.; Oesterhelt, F.; Fernandez, J. M.; Gaub, H. E. Reversible unfolding of individual titin
   immunoglobulin domains by AFM. *Science* 1997, 276, 1109, doi: 10.1126/science.276.5315.1109.
- 610 69. Staple, D. B.; Payne, S. H.; Reddin, A. L. C.; Kreuzer, H. J. Stretching and unfolding of
  multidomain biopolymers: a statistical mechanics theory of titin. *Phys. Biol.* 2009, *6*, 025005, doi:
  10.1088/1478-3975/6/2/025005.
- 70. Prados, A.; Carpio, A.; Bonilla, L. L. Sawtooth patterns in force-extension curves of biomolecules: An
   equilibrium-statistical-mechanics theory. *Phys. Rev. E* 2013, *88*, 012704, doi: 10.1103/PhysRevE.88.012704.
- <sup>615</sup> 71. Bonilla, L. L.; Carpio, A.; Prados, A. Theory of force-extension curves for modular proteins and DNA
  <sup>616</sup> hairpins. *Phys. Rev. E* 2015, *91*, 052712, doi: 10.1103/PhysRevE.91.052712.
- 72. De Tommasi, D.; Millardi, N.; Puglisi, G.; Saccomandi, G. An energetic model for macromolecules unfolding
  in stretching experiments. J. R. Soc. Interface 2013, 10, 20130651, doi: 10.1098/rsif.2013.0651.
- 73. Makarov, D. E. A Theoretical Model for the Mechanical Unfolding of Repeat Proteins. *Biophys. J.* 2009, *96*,
   2160, doi: 10.1016/j.bpj.2008.12.3899.
- 74. Giordano, S. Spin variable approach for the statistical mechanics of folding and unfolding chains. *Soft Matter*2017, 13, 6877-6893, doi: 10.1039/c7sm00882a.
- <sup>623</sup> 75. Benedito, M.; Giordano, S. Thermodynamics of small systems with conformational transitions: the case of
- two-state freely jointed chains with extensible units. J. Chem. Phys. 2018, 149, 054901, doi: 10.1063/1.5026386.
   Benedito, M.; Giordano, S. Isotensional and isometric force-extension response of chains with bistable units
- Benedito, M.; Giordano, S. Isotensional and isometric force-extension response of chains with bistable units
   and Ising interactions. *Phys. Rev. E (Editors' Suggestion)* 2018, *98*, 052146, doi: 10.1103/PhysRevE.98.052146.
- <sup>627</sup> 77. Caruel, M.; Allain, J. M.; Truskinovsky, L. Muscle as a Metamaterial Operating Near a Critical Point. *Phys.*
- *Rev. Lett.* **2013**, *110*, 248103, doi: 10.1103/PhysRevLett.110.248103.

- <sup>629</sup> 78. Caruel, M.; Truskinovsky, L. Statistical mechanics of the Huxley-Simmons model. *Phys. Rev. E* 2016, 93, 062407, doi: 10.1103/PhysRevE.93.062407.
- 631 79. Ericksen, J. L. Equilibrium of bars. J. Elasticity 1975, 5, 191, doi: 10.1007/BF00126984.
- 80. Müller, I.; Villaggio, P. A model for an elastic-plastic body. *Arch. Rational Mech. Anal.* 1977, 65, 25, doi: 10.1007/BF00289355.
- Fedelich, B.; Zanzotto, G. Hysteresis in discrete systems of possibly interacting elements with a double-well
   energy. J. Nonlinear Sci. 1992, 2, 319-342, doi: 10.1007/BF01208928.
- 82. Puglisi, G.; Truskinovsky, L. Thermodynamics of rate-independent plasticity. J. Mech. Phys. Sol. 2005, 53, 655, doi: 10.1016/j.jmps.2004.08.004.
- 638 83. Caruel, M.; Allain, J.-M.; Truskinovsky, L. Mechanics of collective unfolding. J. Mech. Phys. Sol. 2015, 76, 237, doi: 10.1016/j.jmps.2014.11.010.
- Efendiev, Y. R.; Truskinovsky, L. Thermalization of a driven bi-stable FPU chain. *Continuum Mech. Thermodyn.* 2010, 22, 679, doi: 10.1007/s00161-010-0166-5.
- Mielke, A.; Truskinovsky, L. From Discrete Visco-Elasticity to Continuum Rate-Independent Plasticity:
   Rigorous Results. *Arch. Rational Mech. Anal.* 2012, 203, 577-619, doi: 10.1007/s00205-011-0460-9.
- 86. Benichou, I.; Givli, S. Structures undergoing discrete phase transformation. J. Mech. Phys. Sol. 2013, 61, 94,
   doi: 10.1016/j.jmps.2012.08.009.
- 87. Restrepo, D.; Mankame, N. D.; Zavattieri, P. D. Phase transforming cellular materials. *Extr. Mech. Lett.* 2015, 4, 52-60, doi: 10.1016/j.eml.2015.08.001.
- Frazier, M. J.; Kochmann, D. M. Band gap transmission in periodic bistable mechanical systems. J. Sound.
   *and Vib.* 2017, 388, 315-326, doi: 10.1016/j.jsv.2016.10.041.
- Katz, S.; Givli, S. Solitary waves in a bistable lattice. *Extr. Mech. Lett.* 2018, 22, 106-111, doi: 10.1016/j.eml.2018.06.003.
- <sup>652</sup> 90. Hwang, M.; Arrieta, A. F. Nonlinear dynamics of bistable lattices with defects. Proc. SPIE, Health Monitoring
   <sup>653</sup> of Structural and Biological Systems 2017, 101701A, doi: 10.1117/12.2263609.
- <sup>654</sup> 91. Hwang, M.; Arrieta, A. F. Response invariance in a lattice of bistable elements with elastic interactions.
   <sup>655</sup> Proc. SPIE 10595, Active and Passive Smart Structures and Integrated Systems XII 2018, 105950X, doi:
- 656 10.1117/12.2303422.
- Harne, R. L.; Schoemaker, M. E.; Wang, K. W. Multistable chain for ocean wave vibration energy
   harvesting. Proc. SPIE 9057, Active and Passive Smart Structures and Integrated Systems 2014, 90570B, doi:
   10.1117/12.2044267.
- © 2019 by the authors. Submitted to *Inventions* for possible open access publication
   under the terms and conditions of the Creative Commons Attribution (CC BY) license
   (http://creativecommons.org/licenses/by/4.0/).