

Dipolar Collisions of Ultracold Ground-State Bosonic Molecules

Mingyang Guo, Xin Ye, Junyu He, Maykel L González-Martínez, Romain Véxiau, Goulven Quéméner, Dajun Wang

▶ To cite this version:

Mingyang Guo, Xin Ye, Junyu He, Maykel L González-Martínez, Romain Véxiau, et al.. Dipolar Collisions of Ultracold Ground-State Bosonic Molecules. Physical Review X, 2018, 8 (4), pp.041044. 10.1103/PhysRevX.8.041044. hal-02322536

HAL Id: hal-02322536

https://hal.science/hal-02322536

Submitted on 21 Oct 2019

HAL is a multi-disciplinary open access archive for the deposit and dissemination of scientific research documents, whether they are published or not. The documents may come from teaching and research institutions in France or abroad, or from public or private research centers.

L'archive ouverte pluridisciplinaire **HAL**, est destinée au dépôt et à la diffusion de documents scientifiques de niveau recherche, publiés ou non, émanant des établissements d'enseignement et de recherche français ou étrangers, des laboratoires publics ou privés.

Dipolar Collisions of Ultracold Ground-state Bosonic Molecules

Mingyang Guo,^{1,*} Xin Ye,¹ Junyu He,¹ Maykel L. González-Martínez,² Romain Vexiau,² Goulven Quéméner,² and Dajun Wang^{1,3,†}

¹Department of Physics, The Chinese University of Hong Kong, Hong Kong, China ²Laboratoire Aimé Cotton, CNRS, Université Paris-Sud, ENS Paris-Saclay, Université Paris-Saclay, 91405 Orsay Cedex, France ³The Chinese University of Hong Kong Shenzhen Research Institute, Shenzhen, China (Dated: October 21, 2019)

The dipolar collision between ultracold polar molecules is an important topic both by its own right from the fundamental point of view and for the successful exploration of many-body physics with strong and long-range dipolar interactions. Here, we report the investigation of collisions between ultracold ground-state sodium-rubidium molecules in electric fields with induced electric dipole moments as large as 0.7 D. We observe a step-wise enhancement of losses due to the coupling between different partial waves induced by the increasingly stronger anisotropic dipolar interactions. Varying the temperature of our sample, we find good agreement with theoretical loss rates assuming complex formation as the main loss process. Our results shed new light on the understanding of complex molecular collisions in the presence of strong dipolar interactions and also demonstrate the versatility of modifying molecular interactions with electric fields.

I. INTRODUCTION

Recent years have witnessed many breakthroughs in quantum simulation of strongly correlated many-body problems with dilute gases of ultracold particles [1, 2]. While the majority of the current investigations are still carried out with atoms interacting via the short-range contact potential, there is a great interest in extending them to ultracold particles with long-range dipolar interactions. Popular systems for realizing dipolar interactions include special atomic species with large magnetic moments which can interact via magnetic dipole-dipole interactions [3–5], highly excited Rydberg atoms with gigantic electric dipole moments which can interact via strong electric dipole-dipole interactions [6–8], and ultracold polar molecules (UPMs) which have permanent electric dipole moments (pEDMs) μ_0 typically on the order of one atomic unit [9, 10].

While the dipole-dipole interaction between polar molecules is not as strong as that between Rydberg atoms, it is still much stronger than that between magnetic atoms. On the other hand, the lifetime of ground-state polar molecules is much longer than that of Rydberg atoms. Thus, UPMs hold great promises of broad applications in quantum simulation and quantum information [11–13] and great experimental efforts have been devoted to bringing them into the quantum degenerate regime [14–18]. However, collisions between UPMs have proven to be much more complicated than those between ultracold atoms. In 2010, investigations carried out with fermionic ⁴⁰K⁸⁷Rb molecules already observed rapid loss of molecules due to ultracold chemical reactions [19].

Very recently, by controlling the chemical reactivity of bosonic ²³Na⁸⁷Rb molecules via vibrational excitation, a direct comparison has shown that the loss is similar with and without the two-body chemical reactions [20].

The presence of the pEDM, the most important asset of UPMs, is also one of the main causes of the complicated collisions between them. This is already the case without the external electric fields when the induced electric dipole moment μ in the laboratory frame is zero, since the pEDM determines dominantly the long-range dispersion coefficient C_6 via the purely rotational transition contribution which is proportional to μ_0^4/B_v (with B_v the rotational constant) [21–23]. A substantial pEDM μ_0 will lead to a rather large C_6 . Together with the heavy mass of typical alkali dimers, this results in a very dense four-atom density of states (DOS) near the two-body collision threshold which favors a near unity probability of the two-molecule complex formation manifesting as loss of molecules, even in the absence of chemical reaction channels [20, 24].

In electric fields, a non-zero μ in the laboratory frame allows two UPMs to interact via the direct dipole-dipole interaction $\mu^2(1-3\cos^2\theta)/(4\pi\epsilon_0R^3)$, with θ the relative orientation between the molecules and R the intermolecular distance. The anisotropic nature of the dipole-dipole interaction can induce couplings between the relative motional angular momenta (partial waves L) and bring significant modifications to the long-range interaction potential and thus the collisions. Such dipolar effects between collisions of UPMs were first and so far only observed with relatively small μ in $^{40}\mathrm{K}^{87}\mathrm{Rb}$ molecules which are identical fermions and chemically reactive [25].

In this work, we report our investigation of dipolar collisions in an ultracold sample of bosonic, chemically stable [26] ground-state ²³Na⁸⁷Rb molecules with μ up to 0.7 D. For the largest μ , the characteristic length of the dipolar interaction $l_D = m\mu^2/4\pi\varepsilon_0\hbar^2$ reaches 0.75 μ m, which is already comparable to the inter-molecular dis-

^{*} Present address: 5. Physikalisches Institut and Center for Integrated Quantum Science and Technology, Universität Stuttgart, Pfaffenwaldring 57, 70569 Stuttgart, Germany.

[†] djwang@cuhk.edu.hk

tance of 1.2 μ m in our highest density samples. The characteristic energy scale $\varepsilon_D = \mu^2/4\pi\varepsilon_0 l_D^3 \propto 1/m\mu^4$ [27] decreases to 7 nK, which is much smaller than our sample temperature T. Here, m is the molecular mass and \hbar is Planck constant divided by 2π . Thus with μ increasing from 0 to 0.7 D, the collisions enter gradually the strongly dipolar regime in which the collisions are significantly different from the universal Wigner threshold regime, even though T is only 100's nK. Experimentally, following the increase of the dipolar interaction, we observed this transition as pronounced enhancement of molecular losses with step-wise features as the result of the increasingly stronger modification to the effective interaction potentials of higher and higher partial waves.

II. EXPERIMENT

A. Ground-state molecule preparation and polarization

The optically trapped ²³Na⁸⁷Rb samples were created by transferring weakly-bound Feshbach molecules [28] to the absolute ground state (the $|v=0, J=0, M_F=3\rangle$ level of the $X^1\Sigma^+$ electronic state, with v, J and M_F the vibrational, rotational, and total hyperfine quantum numbers) via the stimulated Raman adiabatic passage [18]. The Feshbach molecules were created by magnetoassociation of Na and Rb atoms both in their $|F=1,m_F=1\rangle$ hyperfine Zeeman level with the Feshbach resonance at 347.64 G[28, 29]. Here F and m_F are the quantum numbers of the atomic hyperfine level and its projection, respectively. For the population transfer, the $|v=55, J=1\rangle$ level of the $A^1\Sigma^+/b^3\Pi$ mixed state was used as the intermediate level [18, 30]. With a typical transfer efficiency of 93%, up to 1.5×10^4 optically trapped ground-state molecules could be created with near 100% quantum state purity [18]. We note that our transfer efficiency is already among the highest for similar experiments [14-18] and we have also verified previously that the small amount of imperfection has negligible effects on the collisions [20]. The cigar shaped optical trap was formed by crossing two 1064.4 nm laser beams at an angle of 20°. The measured trap oscillation frequencies of the ground-state molecules were $(\omega_x, \omega_y, \omega_z) = 2\pi \times (217(3), 208(3), 38(2))$ Hz. With the largest sample, the calculated initial peak densities could reach $6 \times 10^{11} \text{ cm}^{-3}$.

Since the pEDM is along the molecular axis, it has to be oriented in the laboratory frame to induce the direct dipole-dipole interaction. To this end, we applied a DC electric field along the vertical direction and parallel to the external magnetic field of 335.2 G with two parallel Indium-Tin-Oxide glass electrodes placed outside the glass vacuum chamber [18]. To prevent the problem of residual electric field from charge accumulation [31], we limited the electric field to below 1 kV/cm. Thanks to the large pEDM for 23 Na 87 Rb and the relatively small

rotational constant B_v , μ up to 0.7 D can already be induced with this moderate electric field.

B. Loss rate constant measurement

To investigate the dipolar effect in collisions, we measured the remaining number and the temperature of the ground-state molecule as a function of holding time for different μ . As illustrated in the inset of Fig. 1, following the increase of μ , the loss of molecules accelerates substantially. Accompanying the number loss, the sample temperatures also increase rapidly. In our previous work with samples of the same temperature range but without the electric field [20], we have observed that the collision is outside the Wigner regime and the loss rate constant β is temperature dependent. For the current work, to avoid this complication in the data analysis, we limited the measurement time to less than 20 ms so that the temperature increase is less than 30% thus β can be treated approximately as a constant during the course of a single measurement.

We extracted β for each μ by fitting the evolution of the molecule number N and temperature T simultaneously

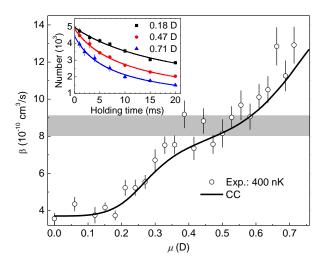


FIG. 1. Two-body loss rate constant β vs. the induced dipole moment μ . The open circles are β obtained from fitting the number loss and heating data simultaneously to Eq. 1 with average sample temperatures of T=400 nK. The error bars are from the fitting. The solid curve comes from a theoretical close-coupling calculation without adjustable parameters for the same sample temperature. The horizontal bar marks the inelastic s-wave unitarity limits of $T=400\pm50$ nK. Inset: example number loss measurements at different μ with error bars representing one standard deviation of typically three experimental runs.

with the two-body loss model [20, 32]

$$\frac{\mathrm{d}N}{\mathrm{d}t} = -\beta A \frac{N^2}{T^{3/2}}$$

$$\frac{\mathrm{d}T}{\mathrm{d}t} = \left(\frac{1}{4} + h_0\right) \beta A \frac{N}{T^{1/2}}.$$
(1)

Here, $A = (m\bar{\omega}^2/4\pi k_B)^{3/2}$ is a constant, with $\bar{\omega} =$ $(\omega_x \omega_y \omega_z)^{1/3}$ the mean trap frequency. In the temperature evolution, the 1/4 term is due to the potential energy. This can be understood from the fact that inelastic collision rates are faster near the center of the sample where the density is the highest but the potential energy is the lowest [32]. As a result, molecules removed from the trap have lower energies than the average. In addition, since the collision is outside the Wigner regime and β depends on the collision energy [20], following Ref. [32], we also added the h_0 term to account for the kinetic energy contribution. For instance, the s-wave inelastic collision is faster at lower collision energies; thus, the collision prefers to remove molecules with smaller kinetic energies. We emphasize that in the Wigner regime, when β is a constant, the h_0 term is not needed. As can be seen from the results in Fig. 1, within the accessible μ , β increases in a step-wise manner. While β changes little for μ from 0 D to ≈ 0.2 D, it rises rapidly as μ increases further. This is followed by a plateau from $\mu \approx 0.4$ D to 0.55 D. For $\mu > 0.55$ D, β starts to increase again.

III. ANALYSIS

A. Qualitative understanding with the effective molecule-molecule interaction potentials

To understand our observations, we look at the effective potential [33, 34]

$$\langle LM_L | V(R) | L'M_L' \rangle = \left\{ \frac{\hbar^2 L(L+1)}{mR^2} - \frac{C_6}{R^6} \right\} \delta_{L,L'} \delta_{M_L,M_L'} - \frac{C_3(L,L';M_L)}{R^3} \delta_{M_L,M_L'},$$
(2)

in which the dipole-dipole interaction coefficient C_3 in Eq. 2 can be written in the partial wave basis as

$$C_3(L, L'; M_L) = \frac{\mu^2}{4\pi\varepsilon_0} 2 (-1)^{M_L} \sqrt{2L+1} \sqrt{2L'+1} \times \begin{pmatrix} L & 2 & L' \\ 0 & 0 & 0 \end{pmatrix} \begin{pmatrix} L & 2 & L' \\ -M_L & 0 & M_L \end{pmatrix} .$$
 (3)

Here the brackets represent the 3j-symbol which for identical bosons are non-zero only between the same M_L components of even partial waves. This non-diagonal, dipolar interaction term in the effective potential mixes the same M_L components of different even partial waves [33, 34], e.g. between the $M_L = 0$ components of the s- (L = 0)

and d-waves (L=2), etc. In addition, there are also the diagonal, centrifugal term which vanishes for s-wave and the diagonal, isotropic van der Waals term characterized by the C_6 coefficient. Here, the C_6 coefficient includes a van der Waals term coming from the electronic structure, $C_6^{el} = 9018$ a.u. [23] and another one coming from the rotational structure, $C_6^{rot} = \mu_0^4/(192\pi^3\epsilon_0^2\hbar B_v) = 1.3184 \times 10^6$ a.u., calculated from the experimental values of $\mu_0 = 3.2(1)$ D [18] and the rotational constant $B_v = 2.0896628(4)$ GHz [35]. The total C_6 , which is apparently dominated by the very large C_6^{rot} , amounts to 1.327×10^6 a.u. Since our molecules are identical bosons prepared in a single internal state, the scattering between them can only proceed via even partial waves.

At zero electric fields, the dipolar C_3 term vanishes and the effective potentials for s- and d-waves are depicted by the dashed curves in Fig. 2(a) and (b), respectively. Due to the large total C_6 , the barrierless s-wave effective potential has a large characteristic length $r_6 = (mC_6/\hbar^2)^{1/4}$ of $720a_0$ and a rather small characteristic energy $E_6 = (\hbar^2/mr_6^2)$ of 3.0 μ K [36], while the d-wave components ($|M_L| = 0, 1, 2$) coincide with each other with a barrier of 17.2 μ K located at $R \approx 600a_0$. Since our average sample temperature is $T \approx 400$ nK during the measurement, the scattering is dominated by s-wave.

In electric fields, when μ and thus the C_3 term in Eq. 2 are not zero, the effective potentials can be changed dramatically. As an example, Fig. 2 also shows the effective potentials for $\mu = 0.5$ D (solid curves) obtained by diagonalizing Eq. 2 for each R. Strictly speaking, with the coupling between different partial waves induced by the non-zero C_3 term, only M_L remains a good quantum number but L is not. However, for convenience, we will still distinguish the potentials with L and keep the s-wave and d-wave notations. Comparing the two s-wave effective potentials in Fig. 2(a), the $\mu = 0.5$ D potential gets more attractive due to the increasing strength of the dipolar interaction. In Fig. 2(b), the d-wave components for $\mu=0.5$ D are split into three curves corresponding to $|M_L| = 0, 1$, and 2. Both the locations and the heights of the barriers for these three potentials are significantly modified from the $\mu = 0$ D case. Especially, due to the coupling with the g-wave (L = 4), the potential barrier for the $|M_L| = 1$ component of the d-wave is vanishingly small which makes the d-wave scattering along this component favorable.

The modified s-wave potential can be represented by a generalized power law function $-C_{\alpha}/R^{\alpha}$ with the power index α varying from 6 to smaller values with increasing μ [37]. Accordingly, the definitions of the characteristic length scale and energy can also be generalized to $r_{\alpha} = (mC_{\alpha}/\hbar^2)^{1/(\alpha-2)}$ and $E_{\alpha} = (\hbar^2/mr_{\alpha}^2)$ [37]. We have calculated the s-wave potentials for μ from 0 to 0.72 D. The $R=400a_0$ to $2000a_0$ range of each potential is then modeled with the power law function with α and C_{α} as free parameters. Here, we chose a lower bound smaller than r_6 so that the van der Waals interaction can

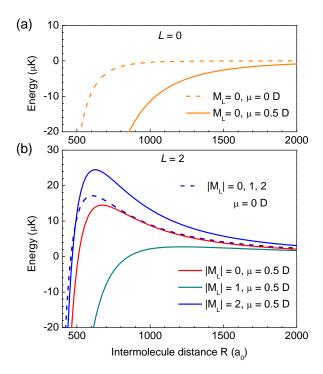


FIG. 2. Dipolar modification to the inter-molecular interaction. (a) The s-wave adiabatic potentials for $\mu=0$ D (dashed orange curve) and 0.5 D (solid orange curve). (b) The d-wave adiabatic potentials. For $\mu=0$ D (blue dashed curve), the different M_L components overlap with each other. The d-wave barrier with a height of 17.2 μ K is located at $600a_0$, with a_0 the Bohr radius. For 0.5 D, the anisotropic dipolar interaction breaks the degeneracy which results in three different sets of potentials with $|M_L|=0$ (solid red curve), 1 (solid cyan curve), and 2 (solid blue curve). The heights and the locations of the barriers are both modified substantially.

be fully taken into account.

With α and C_{α} obtained from the fit, r_{α} and E_{α} can then be calculated for each μ . The E_{α} vs. μ curve is shown in Fig. 3(a). For a direct comparison, we replot in Fig. 3(b) the measured loss rate constants for $\mu < 0.5$ D, which we call β_{s-wave} since they can be attributed mainly to s-wave scattering. In the van der Waals dominated region ($\mu < 0.2$ D), E_{α} is nearly a constant and β_{s-wave} also changes little. Near 0.2 D, when the dipolar interaction becomes comparable to the van der Waals interaction and E_{α} starts to drop, β_{s-wave} shows an apparent increase. For $\mu \approx 0.44$ D, when E_{α} is lowered to be comparable to the sample temperature T, β_{s-wave} reaches its maximum value bound by the unitarity limit $4\pi\hbar/mk$, with k the scattering wave number determined by the sample temperature.

Similarly, as plotted in Fig. 3(d), the d-wave contribution β_{d-wave} for large μ can also be treated separately by subtracting out the unitarity limited s-wave rate constant. In this case, the characteristic energies are the barrier heights E_{d-wave} of the $|M_L|$ channels which we extract from the calculated effective potential of d-wave for each μ (Fig. 3(c)). Noticeably, the barrier height of

the $|M_L|=1$ channel decreases with μ most rapidly and thus this channel contributes the most to the scattering. When the barrier height is still above the sample temperature, the loss rate is determined by the tunneling rate and thus small. However, when it finally lowered to a value comparable to the sample temperature at about 0.55 D, β_{d-wave} starts to be significant and increases rapidly.

B. Quantum close-coupled modeling

Based on this understanding, we performed a quantum close-coupled (CC) calculation with L up to 10. Following the highly-resonant scattering picture as a result of the very high four-atom DOS, at the short-range, a unit probability of collision complex formation is used in our model [20, 24]. Same as ultracold chemical reactions, the loss rate constant is then determined by the long-range interaction [19]. For zero electric field, we have verified previously [20] that the loss of non-reactive samples of 23 Na⁸⁷Rb molecules is consistent with this model.

The CC calculation was performed using a time-independent quantum formalism, including the internal rotational structure of the NaRb molecule, an external electric field, and a partial wave expansion between them [38]. Following the complex formation model, at short-range, a boundary condition is introduced so that when the two molecules meet, they are considered lost with a unit probability (see Ref. [38] or [39] for more details). Asymptotic boundary conditions at long-range lead to the loss rate constant as a function of the applied electric field, and hence the corresponding induced dipole moment, for a given temperature. We imposed a short-range boundary condition at $R_{min} = 5a_0$ and a long-range boundary condition at $R_{max} = 10000a_0$. The loss rate constants are converged within 0.1%.

Since our CC calculation includes the rotational structure, we input only the electronic coefficient $C_6^{el}=9018$ a.u. [23], while the rotational coefficient C_6^{rot} follows directly from the dipole-dipole interaction in the second order. We also used the aforementioned experimental μ_0 [18] and B_v [30] values in the calculation. The C_6^{rot} has a $\pm 12\%$ uncertainty mainly from the uncertainty of the μ_0 measurement. The uncertainty of C_6^{el} can be safely ignored since it is more than 2 orders of magnitude smaller than C_6^{rot} [21–23].

The theoretical CC result without any adjustable parameters is shown as a solid black curve in Fig. 1 and agrees nicely with the measurement. Contributions from all M_L components for L up to 10 are included in order to obtain this curve. In addition, the calculated individual contributions from s-wave and d-wave, as shown by the solid black curves in Fig. 3(b) and Fig. 3(d), also agree well with the measured loss rate constants β_{s-wave} and β_{d-wave} , respectively. We note that for the β_{d-wave} calculation, $|M_L|=0$, 1 and 2 channels are all included, although the contribution from $|M_L|=1$ is typically sev-

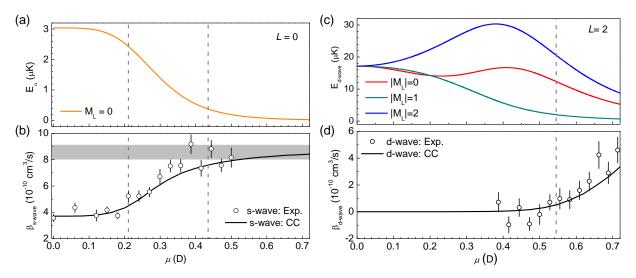


FIG. 3. Dipolar collisions for individual partial waves. (a) and (b) are the generalized characteristic energy E_{α} and loss rate constant β_{s-wave} vs. μ for s-wave. The vertical line near 0.22 D marks the position when the dipolar interaction starts to be comparable with the van der Waals interaction, while the vertical line near 0.44 D represents the point when E_{α} is lowered to $\approx T$. The gray horizontal bar in (b) is the inelastic s-wave unitarity limit for $T=400\pm50$ nK. (c) illustrates the d-wave barrier heights E_{d-wave} for different $|M_L|$ channels, and (d) shows β_{d-wave} including contributions from all three $|M_L|$ channels with the $|M_L|=1$ channel playing a dominant role. The losses from $|M_L|=0$ and 2 are typically several hundred times slower than that from $|M_L|=1$. The vertical bar near 0.55 D marks the position $E_{d-wave}\approx 5T$ for $|M_L|=1$.

eral hundred times more than those from the other two channels.

the three solid curves in Fig. 4 capture influences of the temperature very well.

C. Temperature dependence

For dipolar collisions in the Wigner regime, an approximately universal relation $\beta \propto \mu^{4(L+\frac{1}{2})}$ [33, 34] has been verified experimentally for p-wave scattering in the $^{40}\mathrm{K}^{87}\mathrm{Rb}$ system [25]. This relation, however, is not expected to hold outside the Wigner regime. Indeed, power-law fittings to our data at T=400 nK give $\beta \propto \mu^{1.3(0.6)}$ for the s-wave collision (Fig. 3(a)) and $\beta \propto \mu^{5.4(2.1)}$ for the d-wave collision (Fig. 3(b)). Compared with the predicted relations $\beta \propto \mu^2$ and $\beta \propto \mu^{10}$, the d-wave collision with larger μ shows a much larger deviation. In addition, as can be seen in Fig. 4 which shows β vs. μ for three different temperatures, T=400,700, and 1400 nK, the dependence of β on μ changes obviously with T and thus cannot be universal.

Several other important features can also be revealed from the measurements at different temperatures shown in Fig. 4. Although near 0 D β are different for different T, they all start to rise at nearly the same induced dipole moment of $\mu \simeq 0.2$ D since E_{α} is T independent. However, for higher sample temperatures, the s-wave unitarity limit becomes lower and thus can be reached with smaller μ . Meanwhile, with higher collision energy the d-wave barrier can also be overcome by the colliding molecules at smaller μ . As a result, the boundary between the s-wave and the d-wave regimes becomes harder to distinguish. The CC calculations depicted by

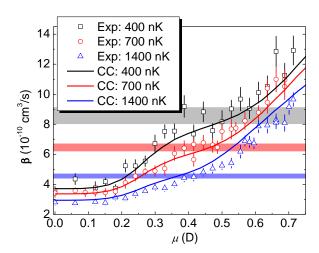


FIG. 4. Dipolar collisions at different temperatures. The data points in black squares, red circles, and blue triangles are measured loss rates with sample temperatures of about 400 nK (same as in Fig. 1), 700 nK and 1400 nK, respectively. The same color-coded solid curves are CC calculations with corresponding sample temperatures. The horizontal bars indicate the unitarity s-wave loss rates with temperature ranges of 400 ± 50 nK, 700 ± 50 nK and 1400 ± 100 nK from top to bottom.

D. Discussion

The good agreement between the CC calculation and the measurement indicates strongly that the short-range loss probability should be close to unity as we assumed in the model. This is also consistent with the lack of observable resonances for all three temperatures with the current steps of μ . Both our present study with dipolar interactions and our previous one without dipolar interactions [20] are consistent with the model that complex formation with near unity probability is responsible for the loss of non-reactive ultracold ²³Na⁸⁷Rb molecules. We further argue that this most probably is general for all other available non-reactive alkali polar molecules due to the similar four-atom DOS [24].

The above analysis comes with a caveat. Limited by the detection method, we cannot observe the complex directly. Furthermore, there must be some loss mechanism for the complex after its formation. Otherwise, it should either collide with another molecule or eventually dissociate back into two separated molecules [24]. However, we have not observed any signatures of these possible post-complex-formation dynamics experimentally with or without the dipolar interactions [20]. Unfortunately, loss measurement in bulk samples is a rather cumbersome way to distinguish these possible contributions. It is thus very hard to claim whether it is these post-complex-formation dynamics or other unidentified mechanism are responsible for the loss of complexes. A much better method is to study molecular collisions in the single molecule level. Recently, the capability of forming single molecules in optical tweezers has been demonstrated [40].

IV. CONCLUSION

In this work, we investigated the ultra-low energy dipolar collisions in a previously unexplored regime. We demonstrated how dipolar interactions modify profoundly the scattering between bosonic UPMs. While a strong dipolar interaction is often desirable for many

applications, it also leads to collisions with significant contributions from multiple partial waves, typically L = $0, 2, 4 \dots$ for indistinguishable bosons and L = 1, 3, 5 ... for indistinguishable fermions. This results in strongly anisotropic interactions between molecules. We note that for strong enough dipolar interactions, e.g., as we have reached here, this kind of behavior should persist even in the zero-temperature limit. This is in stark contrast to the conventional ultracold collisions dictated by short-range van der Waals interactions which proceed via a unique single partial waves at low enough temperatures, typically L=0 for indistinguishable bosons and L=1 for indistinguishable fermions. This strongly dipolar regime achievable with UPMs is also beyond the scope of currently available dipolar quantum degenerate gases with magnetic dipolar interactions [3–5] in which ε_D is still much larger than the collision energy and thus universal threshold behavior can still be observed [41].

For future investigation on many-body dipolar physics, suppression of the undesired loss is necessary. This may be achieved by dipolar interaction mediated long-range shielding with J=1 molecules in a specially chosen electric field [39, 42, 43] which for 23 Na 87 Rb is ~ 4 kV/cm. Although this field is out of reach for our current setup, it should be experimentally accessible with electrodes inside the vacuum chamber [31]. Alternatively, we can also prepare molecules in deep 3D optical lattice potentials to isolate them from each other [44, 45]. For a typical lattice constant of 532 nm, the currently achieved dipolar length l_D is already enough to explore the strongly-correlated physics with significant non-local interaction effects.

V. ACKNOWLEDGMENTS

We thank Bo Gao and Olivier Dulieu for insightful discussions. This work was supported by the COPOMOL project which is jointly funded by Hong Kong RGC (grant NO. A-CUHK403/13) and French Agence Nationale de la Recherche (grant NO. ANR-13-IS04-0004-01). The Hong Kong team was also supported by the RGC General Research Fund (grant NO. CUHK14301815) and the National Basic Research Program of China (grant NO. 2014CB921403).

Immanuel Bloch, Jean Dalibard, and Wilhelm Zwerger, "Many-body physics with ultracold gases," Rev. Mod. Phys. 80, 885–964 (2008).

^[2] Christian Gross and Immanuel Bloch, "Quantum simulations with ultracold atoms in optical lattices," Science 357, 995–1001 (2017).

^[3] Axel Griesmaier, Jörg Werner, Sven Hensler, Jürgen Stuhler, and Tilman Pfau, "Bose-einstein condensation of chromium," Phys. Rev. Lett. 94, 160401 (2005).

^[4] Mingwu Lu, Nathaniel Q. Burdick, Seo Ho Youn, and Benjamin L. Lev, "Strongly dipolar bose-einstein con-

densate of dysprosium," Phys. Rev. Lett. $\mathbf{107}$, 190401 (2011).

^[5] K. Aikawa, A. Frisch, M. Mark, S. Baier, A. Rietzler, R. Grimm, and F. Ferlaino, "Bose-einstein condensation of erbium," Phys. Rev. Lett. 108, 210401 (2012).

^[6] M. D. Lukin, M. Fleischhauer, R. Cote, L. M. Duan, D. Jaksch, J. I. Cirac, and P. Zoller, "Dipole blockade and quantum information processing in mesoscopic atomic ensembles," Phys. Rev. Lett. 87, 037901 (2001).

^[7] M. Saffman, T. G. Walker, and K. Mølmer, "Quantum information with rydberg atoms," Rev. Mod. Phys. 82,

- 2313-2363 (2010).
- [8] Robert Löw, Hendrik Weimer, Johannes Nipper, Jonathan B Balewski, Björn Butscher, Hans Peter Bchler, and Tilman Pfau, "An experimental and theoretical guide to strongly interacting rydberg gases," J. Phys. B 45, 113001 (2012).
- [9] Lincoln D Carr, David DeMille, Roman V Krems, and Jun Ye, "Cold and ultracold molecules: science, technology and applications," New J. of Physics 11, 055049 (2009).
- [10] John L Bohn, Ana Maria Rey, and Jun Ye, "Cold molecules: Progress in quantum engineering of chemistry and quantum matter," Science 357, 1002–1010 (2017).
- [11] Lincoln D Carr, David DeMille, Roman V Krems, and Jun Ye, "Cold and ultracold molecules: science, technology and applications," New J. Phys. 11, 055049 (2009).
- [12] Christian Trefzger, C Menotti, B Capogrosso-Sansone, and M Lewenstein, "Ultracold dipolar gases in optical lattices," J. Phys. B 44, 193001 (2011).
- [13] MA Baranov, M Dalmonte, G Pupillo, and P Zoller, "Condensed matter theory of dipolar quantum gases," Chem. Rev. 112, 5012–5061 (2012).
- [14] K-K Ni, S Ospelkaus, MHG De Miranda, A Pe'er, B Neyenhuis, JJ Zirbel, S Kotochigova, PS Julienne, DS Jin, and J Ye, "A high phase-space-density gas of polar molecules," Science 322, 231–235 (2008).
- [15] Tetsu Takekoshi, Lukas Reichsöllner, Andreas Schindewolf, Jeremy M Hutson, C Ruth Le Sueur, Olivier Dulieu, Francesca Ferlaino, Rudolf Grimm, and Hanns-Christoph Nägerl, "Ultracold dense samples of dipolar rbcs molecules in the rovibrational and hyperfine ground state," Phys. Rev. Lett. 113, 205301 (2014).
- [16] Peter K Molony, Philip D Gregory, Zhonghua Ji, Bo Lu, Michael P Köppinger, C Ruth Le Sueur, Caroline L Blackley, Jeremy M Hutson, and Simon L Cornish, "Creation of ultracold ⁸⁷rb¹³³cs molecules in the rovibrational ground state," Phys. Rev. Lett. 113, 255301 (2014).
- [17] Jee Woo Park, Sebastian A Will, and Martin W Zwierlein, "Ultracold dipolar gas of fermionic na 23 k 40 molecules in their absolute ground state," Phys. Rev. Lett. 114, 205302 (2015).
- [18] Mingyang Guo, Bing Zhu, Bo Lu, Xin Ye, Fudong Wang, Romain Vexiau, Nadia Bouloufa-Maafa, Goulven Quéméner, Olivier Dulieu, and Dajun Wang, "Creation of an ultracold gas of ground-state dipolar na 23 rb 87 molecules," Phys. Rev. Lett. 116, 205303 (2016).
- [19] S Ospelkaus, K-K Ni, D Wang, MHG De Miranda, B Neyenhuis, G Quéméner, PS Julienne, JL Bohn, DS Jin, and J Ye, "Quantum-state controlled chemical reactions of ultracold potassium-rubidium molecules," Science 327, 853–857 (2010).
- [20] Xin Ye, Mingyang Guo, Maykel L. González-Martínez, Goulven Quéméner, and Dajun Wang, "Collisions of ultracold 23na87rb molecules with controlled chemical reactivities," Sci. Adv. 4, eaaq0083 (2018).
- [21] PS Żuchowski, M Kosicki, M Kodrycka, and P Soldán, "van der waals coefficients for systems with ultracold polar alkali-metal molecules," Phys. Rev. A 87, 022706 (2013).
- [22] Maxence Lepers, Romain Vexiau, Mireille Aymar, Nadia Bouloufa-Maafa, and Olivier Dulieu, "Long-range interactions between polar alkali-metal diatoms in external electric fields," Phys. Rev. A 88, 032709 (2013).

- [23] R. Vexiau, M. Lepers, M. Aymar, N. Bouloufa-Maafa, and O. Dulieu, "Long-range interactions between polar bialkali ground-state molecules in arbitrary vibrational levels," J. Chem. Phys. 142, 214303 (2015).
- [24] Michael Mayle, Goulven Quéméner, Brandon P Ruzic, and John L Bohn, "Scattering of ultracold molecules in the highly resonant regime," Phys. Rev. A 87, 012709 (2013).
- [25] K-K Ni, S Ospelkaus, D Wang, G Quéméner, B Neyenhuis, MHG De Miranda, JL Bohn, J Ye, and DS Jin, "Dipolar collisions of polar molecules in the quantum regime," Nature 464, 1324–1328 (2010).
- [26] Piotr S Żuchowski and Jeremy M Hutson, "Reactions of ultracold alkali-metal dimers," Phys. Rev. A 81, 060703 (2010).
- [27] J. L. Bohn, M. Cavagnero, and C. Ticknor, "Quasiuniversal dipolar scattering in cold and ultracold gases," New J. Phys. 11, 055039 (2009).
- [28] Fudong Wang, Xiaodong He, Xiaoke Li, Bing Zhu, Jun Chen, and Dajun Wang, "Formation of ultracold narb feshbach molecules," New J. Phys. 17, 035003 (2015).
- [29] Fudong Wang, Dezhi Xiong, Xiaoke Li, Dajun Wang, and Eberhard Tiemann, "Observation of feshbach resonances between ultracold na and rb atoms," Phys. Rev. A 87, 050702 (2013).
- [30] Mingyang Guo, Romain Vexiau, Bing Zhu, Bo Lu, Nadia Bouloufa-Maafa, Olivier Dulieu, and Dajun Wang, "High-resolution molecular spectroscopy for producing ultracold absolute-ground-state ²³Na⁸⁷Rb molecules," Phys. Rev. A 96, 052505 (2017).
- [31] Steven A Moses, Jacob P Covey, Matthew T Miecnikowski, Deborah S Jin, and Jun Ye, "New frontiers for quantum gases of polar molecules," Nat. Phys. 13, 13–20 (2017).
- [32] J. Söding, D. Guéry-Odelin, P. Desbiolles, G. Ferrari, and J. Dalibard, "Giant spin relaxation of an ultracold cesium gas," Phys. Rev. Lett. 80, 1869–1872 (1998).
- [33] Goulven Quéméner, John L Bohn, Alexander Petrov, and Svetlana Kotochigova, "Universalities in ultracold reactions of alkali-metal polar molecules," Phys. Rev. A 84, 062703 (2011).
- [34] Goulven Quéméner and John L Bohn, "Strong dependence of ultracold chemical rates on electric dipole moments," Phys. Rev. A 81, 022702 (2010).
- [35] Mingyang Guo, Xin Ye, Junyu He, Goulven Quéméner, and Dajun Wang, "High-resolution internal state control of ultracold ²³Na⁸⁷Rb molecules," Phys. Rev. A 97, 020501 (2018).
- [36] Bo Gao, "Universal model for exoergic bimolecular reactions and inelastic processes," Phys. Rev. Lett. 105, 263203 (2010).
- [37] Bo Gao, "General form of the quantum-defect theory for $1/r^{\alpha}$ type of potentials with $\alpha > 2$," Phys. Rev. A 78, 012702 (2008).
- [38] Goulven Quéméner, in Cold Chemistry: Molecular Scattering and Reactivity Near Absolute Zero, edited by Olivier Dulieu and Andreas Osterwalder (Royal Society of Chemistry, London, 2018), Chap. 12.
- [39] Gaoren Wang and Goulven Quéméner, "Tuning ultracold collisions of excited rotational dipolar molecules," New J. Phys. 17, 035015 (2015).
- [40] LR Liu, JD Hood, Yichao Yu, JT Zhang, NR Hutzler, Till Rosenband, and K-K Ni, "Building one molecule

- from a reservoir of two atoms," Science, aar7797 (2018).
- [41] K. Aikawa, A. Frisch, M. Mark, S. Baier, R. Grimm, and F. Ferlaino, "Reaching fermi degeneracy via universal dipolar scattering," Phys. Rev. Lett. 112, 010404 (2014).
- [42] Alexander V Avdeenkov, Masatoshi Kajita, and John L Bohn, "Suppression of inelastic collisions of polar σ 1 state molecules in an electrostatic field," Phys. Rev. A **73**, 022707 (2006).
- [43] Maykel L. González-Martínez, John L. Bohn, and Goulven Quéméner, "Adimensional theory of shielding in ultracold collisions of dipolar rotors," Phys. Rev. A 96, 032718 (2017).
- [44] Johann G Danzl, Manfred J Mark, Elmar Haller, Mattias Gustavsson, Russell Hart, Jesus Aldegunde, Jeremy M Hutson, and Hanns-Christoph Nägerl, "An ultracold high-density sample of rovibronic ground-state molecules in an optical lattice," Nat. Phys. 6, 265–270 (2010).
- [45] Amodsen Chotia, Brian Neyenhuis, Steven A Moses, Bo Yan, Jacob P Covey, Michael Foss-Feig, Ana Maria Rey, Deborah S Jin, and Jun Ye, "Long-lived dipolar molecules and feshbach molecules in a 3d optical lattice," Phys. Rev. Lett. 108, 080405 (2012).