

Evidence for risk-taking behavioural types and potential effects on resource acquisition in a parasitoid wasp

Elisa Gomes, Emmanuel Desouhant, Isabelle Amat

▶ To cite this version:

Elisa Gomes, Emmanuel Desouhant, Isabelle Amat. Evidence for risk-taking behavioural types and potential effects on resource acquisition in a parasitoid wasp. Animal Behaviour, 2019, 154, pp.17-28. 10.1016/j.anbehav.2019.06.002 . hal-02309449

HAL Id: hal-02309449 https://hal.science/hal-02309449

Submitted on 25 Oct 2021

HAL is a multi-disciplinary open access archive for the deposit and dissemination of scientific research documents, whether they are published or not. The documents may come from teaching and research institutions in France or abroad, or from public or private research centers. L'archive ouverte pluridisciplinaire **HAL**, est destinée au dépôt et à la diffusion de documents scientifiques de niveau recherche, publiés ou non, émanant des établissements d'enseignement et de recherche français ou étrangers, des laboratoires publics ou privés.



Distributed under a Creative Commons Attribution - NonCommercial 4.0 International License

Title: Evidence for risk-taking behavioural types and potential effects on resource acquisition in a parasitoid wasp

Authors : Gomes Elisa¹, Desouhant Emmanuel¹, Amat Isabelle¹

¹ Univ. Lyon, Université Lyon 1, CNRS, UMR 5558, Laboratoire de Biométrie et Biologie

Evolutive (LBBE), Villeurbanne, France

Corresponding author: Elisa Gomes, Biométrie et Biologie Evolutive, UMR CNRS 5558,

Université Claude Bernard Lyon1, Bât. Gregor Mendel, 43 bd du 11 novembre 1918, F-69622

Villeurbanne cedex, France

E-mail address : elisa.gomes@univ-lyon1.fr

Phone: +33(0) 4 72 43 12 86

Declarations of interest: none

Word count: 5, 537

In many animal populations, individuals show consistent behavioural differences 1 2 through time and/or across situations (*i.e.* given sets of conditions at one point in time such as levels of resources) (Sih, Bell, & Johnson, 2004). Moreover, these differences occur in 3 4 different contexts, which are functional behavioural categories such as foraging (Sih, Bell, & Johnson, 2004). When a behavioural trait combines these two characteristics, it is defined as a 5 personality trait (Réale, Reader, Sol, McDougall, & Dingemanse, 2007). A well-studied 6 7 species is the great tit *Parus major*, where some individuals have consistently stronger exploratory behaviour than others in a novel environment (Dingemanse, Both, Drent, van 8 Oers, & van Noordwijk, 2002). The individuals thus display behavioural types, meaning that 9 10 both strong explorers and superficial explorers can be observed in this species (Sih, Bell, & Johnson, 2004).. At the population level, suites of behavioural types are sometimes correlated 11 12 across situations, forming behavioural syndromes (Sih et al., 2004). In the spider *Philodromus* 13 albidus, boldest individuals were also the most aggressive ones in a foraging context (Michalko, Košulič, & Řežucha, 2017). Among the personality traits described, risk-taking 14 15 behaviours (i.e. exploration, activity, aggressiveness and boldness) and their correlations are particularly well studied because they have major evolutionary and ecological consequences. 16 They are often heritable (Dingemanse et al., 2002) and linked with fitness components. A 17 18 meta-analysis on 37 studies has shown that exploration has a positive effect on survival and aggressiveness a positive effect on reproductive success, whereas boldness has a positive 19 effect on reproductive success and a negative effect on survival (Smith & Blumstein, 2008). 20 Because of their impacts on fitness and on several ecological processes such as dispersal or 21 22 population dynamics (Wolf & Weissing, 2012), risk-taking behaviours can thus have broad implications in major fields of ecology like eco-epidemiology, predator-prey/species 23 interactions or ecosystem services (Modlmeier, Keiser, Wright, Lichtenstein, & Pruitt, 2015; 24 Sih, Cote, Evans, Fogarty, & Pruitt, 2012). 25

The correlations observed between risk-taking behaviours and life history traits can be 26 27 explained by the Pace-Of-Life Syndrome (hereafter "POLS") hypothesis (Réale et al., 2010). Within populations, individuals differ in their life-history strategies along a slow-fast 28 29 continuum. "Slow" individuals favour survival to the cost of reproduction, which is thus delayed, and "fast" ones favour precocious reproduction at a high rate to the cost of survival, 30 leading to shorter lifespan (Bielby et al., 2007). These differences, maintained because 31 yielding equal fitness over lifetime, arise from life-history trade-offs in which risk-related 32 behavioural types can be involved (Biro & Stamps, 2008). Boldness can increase an 33 individual's resource acquisition (i.e. growth rate) and simultaneously increase its mortality 34 35 risk, if foraging in presence of predators for instance (Stamps, 2007). Bold individuals are thus on the fast side of the continuum. The POLS hypothesis therefore predicts the 36 coevolution of behavioural and life history traits along a pace-of-life gradient, explaining the 37 38 long-term maintenance of consistent between-individual behavioural differences and behavioural syndromes (Réale et al., 2010). 39

40 However, there is no clear consensus yet in the literature on the existence of a POLS integrating behaviour, as shown by a meta-analysis of 179 estimates that found an overall 41 weak effect size of 0.06 for correlations between behaviours, life-history and physiological 42 43 traits (Royauté, Berdal, Garrison, & Dochtermann, 2018). Indeed, some studies have found no evidence for this hypothesis, with no correlation between behaviours and life history traits in 44 the house cricket Acheta domesticus for instance (Royauté, Greenlee, Baldwin, & 45 Dochtermann, 2015), and others have showed correlations in contradiction with the POLS. 46 For instance, in a population of bighorn sheep (Ovis canadensis), the boldest males survived 47 48 longer than shy ones (Réale, Martin, Coltman, Poissant, & Festa-Bianchet, 2009), and in a brown trout (Salmo trutta) population, low-explorative behavioural type was associated with a 49 50 fast growth rate (Adriaenssens & Johnsson, 2011). The relationship between life-history and

behavioural traits may rest on ecological conditions, such as resource distribution or predation
risks, and natural histories of the species (Montiglio et al, 2018). Elucidating the importance
of these factors requires studying a greater number of species in various taxa, both vertebrates
and invertebrates.

Since Kralj-Fišer & Schuett (2014) emphasized the relevance for considering 55 invertebrate species in the field of animal personality, the initial disequilibrium toward 56 vertebrates in the number of studies on the POLS hypothesis, and more generally on 57 personality, has been reduced (Amat, Desouhant, Gomes, Moreau, & Monceau, 2018). The 58 existence of personality seems widespread in insect species. For instance, the mealworm 59 60 beetle *Tenebrio molitor*, a common pest feeding on stored resources, displays a behavioural 61 syndrome for risk-related behaviours both at the adult and larval stages (Monceau et al., 2017). In this species, activity, exploration and boldness formed a syndrome along a 62 continuum from low risk-taking, or "slow", individuals to high risk-taking, or "fast", 63 individuals. These latter are bold, highly active, exploratory and produced more offspring 64 65 (Monceau et al., 2017). Variation in behavioural types can have consequences on species interaction and population dynamics (Sih, Cote, Evans, Fogarty, & Pruitt, 2012), it is 66 therefore essential to describe the behavioural types in pest species but also in species 67 68 regulating their populations, namely biocontrol agents such as parasitoids – arthropods that kill their hosts during their development. While their capacity to find and parasitize their hosts 69 or to survive in their environment might depend on behavioural types for traits such as 70 exploration, activity or boldness, little is known about behavioural syndromes in parasitoid 71 species, and their potential effects on parasitism efficiency (Modlmeier et al., 2015). 72 73 However, when the aim is to select and release successful biocontrol agents, behavioural types and their relationships with life history traits need and should be considered (Sih et al., 74 75 2012).

The aim of this study was to determine, in a parasitoid species, if the two behavioural 77 traits that are exploration and activity were repeatable, and therefore if the insects exhibit 78 79 behavioural types. These two traits are crucial for resource acquisition, since the search for 80 hosts or food in the environment should depend on the insect exploration behaviour, and activity is likely linked to the exploitation of a host patch. Then, in the framework of the 81 82 POLS hypothesis, we aimed to investigate the links between these behavioural types and several life history traits related to survival and reproduction, also estimating the parasitism 83 84 efficiency of the insects. We thus tackled the three following questions: (1) Do consistent 85 between-individual differences in exploration and activity exist? (2) Do these behavioural traits correlate to form a behavioural syndrome? (3) Do the two behavioural traits correlate 86 with life history traits related to fitness such as longevity, egg load and offspring production 87 rate? We expected consistent between-individual differences in both exploration and activity, 88 and we predicted a positive correlation between these two traits, namely a behavioural 89 90 syndrome. Finally, we expected behavioural types to covary with longevity and fecundity due to their involvement in resource acquisition. 91

92 MATERIALS AND METHODS

93 Biological Model and Rearing Conditions

94 Venturia canescens Gravenhorst is a solitary endoparasitoid hymenopteran (Ichneumonidae). 95 It attacks lepidopteran larvae, mainly Pyralidae (Salt, 1975), in their second to fifth instar (Harvey & Thompson, 1995). Parasitoid females use a mandibular gland secretion, called 96 97 kairomone, released by host larvae when feeding to locate them (Castelo, Corley, & Desouhant, 2003). During host patch exploitation, V. canescens exhibits 98 several specific behaviours: antennating (i.e. tapping of the substrate with the antennae), 99

probing (i.e. searching for hosts in the substrate with the ovipositor), *resting, cleaning* and *cocking (i.e.* egg positioning in the ovipositor by an abdomen movement) (Rogers, 1972).
When exploiting a host patch, *V. canescens* moves in a nonlinear way by turning back when
encountering edges of the patch, despite short excursions outside the patch, which increases
the individual angular velocity.

We studied Venturia canescens arrhenotokous females that live in heterogeneous habitat 105 106 (Pelosse, Bernstein, & Desouhant, 2007) and show great genetic variation with high degree of heterozygosity and allelic richness (Leach, Ferber, Zande, & Beukeboom, 2012), and thereby 107 108 are likely to exhibit inter-individual behavioural variation. We used individuals from a strain 109 established from around 70 wild females trapped near Valence (south of France) during the summer of 2016. The wasps were kept in the laboratory under controlled conditions (25°C, 110 60% RH,12:12 L:D), and maintained in boxes containing organic wheat semolina (i.e. food 111 for host larvae) and Ephestia kuehniella Zeller (Lepidoptera: Pyralidae) larvae as hosts. Adult 112 wasps were fed ad libitum with water-diluted honey (50%), because in natural conditions V. 113 114 canescens use nectar or honeydew as food sources (Desouhant, Lucchetta, Giron, & Bernstein, 2010). 115

116 Experimental Design Overview

We conducted multiple measurements on *V. canescens* females to estimate the repeatability, that is the consistency of between-individual differences (Bell, Hankison, & Laskowski, 2009), of exploration and activity, and their possible correlation into a behavioural syndrome. Furthermore, we aimed to appraise the POLS hypothesis by testing the correlation between these behavioural traits and several life history traits (offspring production rate, egg load and longevity).

Data collection was organised in five-day sessions. On day 1, in the morning, seven females 123 were isolated at emergence from rearing boxes, as well as every emerging male. Then the 124 newly emerged females and males were put together in cages (two males per female; 125 126 Van Santen & Schneider, 2002) and left for 180 minutes to allow mating. Each female was then identified and put individually in a plastic tube (7x3 cm). They were kept in tubes 127 between experimental trials, and isolated from each other throughout the 5-day session. 128 129 Individual storage and experiments were realized under controlled conditions ($25 \pm 1^{\circ}C$, 60%) RH, 12: 12 L: D) free of host odours. 130

131 To quantify between-individual variance in behaviour, thus determining whether consistent 132 inter-individual differences exist, repeated measures of behavioural traits were performed. From day 1 to day 5, each wasp was tested four times: (i) exploration in the morning and (ii) 133 activity in the afternoon (Figure 1). The order of turn of females was randomly chosen each 134 day in each behavioural test. Every evening, the wasps had access to a droplet of honey for 1 135 hour, and 20 µL of demineralised water throughout the night. This procedure standardised 136 137 their physiological state and enhanced their survival throughout the experiments (Desouhant, Driessen, Amat, & Bernstein, 2005). On day five, once the behavioural tests were over, we 138 quantified the egg-laying rate of each female (experiment described below). Finally, we 139 140 randomly split the females in two groups in order to measure their egg load and longevity (see description below; Figure 1). 141

142

143 Assessing the Repeatability of Two Behavioural Traits in Venturia canescens

144 Consistent individual differences in exploration

Exploration is defined as an individual's reaction to a new situation (Réale et al., 2007). We
thus put the insects in a new and non-risky environment containing several obstacles to
measure their exploratory behaviour when confronted with novel objects.

The experimental setup consisted of a closed transparent Plexiglas[®] tube with an entrance at 148 one end (see Figure A1 in the Appendix). V. canescens exhibit a positive phototaxis, so a 149 lamp for binocular magnifier was placed at the other end of the tube, facing the entrance, to 150 151 elicit the insect movement (see Figure A1 in the Appendix). Two obstacles were put in the tube, in a standardised way, to test how exploration behaviour was affected by new objects: a 152 plasticised yellow funnel and a plasticised orange disc punched by six 1-cm square holes (see 153 154 Figure A1 in the Appendix). Their colours were attractive for the insects but not the dark passages or holes that the insects had to cross through the obstacles (Lucchetta, Bernstein, 155 Théry, Lazzari, & Desouhant, 2008). Their position was alternated each day to prevent 156 habituation in the insects. The tube was thus composed of three areas (in front of the first 157 obstacle, between the two obstacles, behind the second obstacle) and two obstacles (see 158 159 Figure A1 in the Appendix) which define five steps to cross for the females.

We assessed the insect exploration behaviour by recording the total number of steps (over 5) a wasp passed in the tube. The test ended after 15 minutes of observation or when the insect reached the end of the tube. The setup was thoroughly cleaned every four insects.

163 Consistent individual differences in activity

Activity is defined as the general level of activity of an individual in a non-risky and nonnovel situation (Réale et al., 2007). It was assessed by tracking the insect movements on a host-mimicking patch during five-minute trials. A solution of kairomones was used as a host odour cue (Castelo et al., 2003). It was obtained by mixing 250 g of 1-month-old host contaminated semolina with 500 ml of a 50% acetone-50% ethanol solution, then filtering the 169 mix after a 2h30 rest. Every morning, thin veils were soaked with 6 ml of this solution and 170 dried until solvent evaporation. A host-mimicking patch was built by first covering a Petri[®] 171 dish (\emptyset 55 mm) filled with clean wheat semolina by one of these veils, then putting it in a 172 larger Petri dish (\emptyset 90 mm) and filling the surrounding space with clean semolina. A patch 173 was thus composed of a central area called "kairomone arena" surrounded by an area free of 174 host odour.

Before each behavioural test, a new patch was placed in a Plexiglas[®] box (34x18x12 cm) 175 under a camera connected to a computer. The five-minute trial began just after the wasp was 176 carefully placed in the middle of the patch. We recorded manually five behaviours 177 178 (antennating, probing, cocking, resting, cleaning) through an event recorder (Ethovision, Noldus[®]) when the insect was on the "kairomone arena". The software also calculated 179 classical variables used to characterize activity (see below Statistical Analyses section): mean 180 speed, mean angular velocity, total distance moved and total movement duration, while the 181 focal insect was on the patch. The room was ventilated between every female. 182

183 Appraising the POLS Hypothesis in Venturia canescens: Measures of Life History Traits

184 To appraise the existence of a POLS in *Venturia canescens*, we measured three life history 185 traits on the female wasps to evaluate their correlation with the individual behavioural types.

186 *Offspring production rate*

187 The offspring production rate of each female was quantified in a complex environment, where 188 access to the resources that are host and food patches should depend on her behavioural type, 189 that is the degree of exploratory and activity behaviours expressed by the insect through the 190 whole duration of the experiment. The context of this experiment (food and patch searching 191 plus host handling) was different from the contexts of the exploration and activity tests (light and kairomone stimuli, respectively), ensuring that no artificial correlation betweenbehavioural and life history traits would be due to the experimental procedure.

The experimental setup was a Lego[®]-made labyrinth (25.5 x 25.5 cm) containing three host 194 195 patches where the females could lay eggs and a food patch, placed in a standardised way (see Figure A2 in the Appendix). Five gaps were created in the inside walls to allow the 196 197 insects to move through the labyrinth; there were also four more gaps which, associated with 198 a fan, allowed host kairomone and food odours to spread throughout the setup (see Figure A2 in the Appendix). The host patches consisted of three third-instar larvae in a Petri[®] dish (Ø 35 199 200 mm) filled with semolina and covered by a veil; patches were prepared 8 days before the test 201 to make sure their kairomone concentration was high enough. A food patch was prepared by putting 1 ml of diluted honey (50%) in a Petri[®] dish (Ø 35 mm). The honey was dyed blue so 202 we could easily determine if the focal insect ate or not by looking at the colour of its abdomen 203 at the end of the test (see also Desouhant et al., 2005). 204

Each female was left in the labyrinth setup for 40 minutes. After 40 minutes, the host patches were identified by the female identity, kept in the rearing room until emergence to count the offspring. We also checked whether a female ate by looking at the colour of its abdomen.

208 Quantification of egg load and longevity

At the end of the experiment measuring their offspring production rate, the females were randomly split in two groups (Figure 1). The wasps assigned to group 1 were frozen (-20°C) and dissected to estimate their egg load. Their ovaries were removed and the number of eggs counted under a microscope. The females assigned to group 2 were kept in their tubes with 20 μ L of diluted honey (50%), maintained under controlled conditions in the rearing room and checked daily in the morning and in the evening until death to determine their longevity in days. Finally, we also conducted size measurements on the females of both groups. The left hind tibia of each female was removed, placed under a binocular magnifier coupled with a
camera and a picture was taken. The tibia length, index of adult body size (Harvey & Vet,
1997), was then measured using the software Motic Images Plus 2.0.

219 *Ethical Note*

The authors declare that the experiments comply with the current laws of the country (France) in which they were performed, and were carried out in accordance with University Lyon 1 procedures for ethical animal experimentation.

223 Statistical Analyses

Statistical analyses were realized with R 3.3.2 (R Core Team, 2016). Individuals that died before performing at least three trials for a behavioural trait were discarded from the analysis (N = 9 for exploration and N = 7 for activity). The numbers of individuals for each test are given in the Results section.

228 Consistent individual differences in exploration and activity

To investigate consistent individual differences (*i.e.* repeatabilities) in exploration and activity
behaviours, we used mixed models that estimate both within and among individual variances
for Gaussian or non-Gaussian data (Nakagawa & Schielzeth, 2010).

The total number of steps passed in the tube followed a bimodal distribution (see Figure A3 in the Appendix), we thus defined the exploration score as a binary variable. Each day, individuals that passed two steps or less were given the score of "0", and individuals that passed three steps or more were given the score of "1". We then built a binomial generalised linear mixed model (GLMM) with logit link using the *lme4* package (Bates, Mächler, Bolker, & Walker, 2014), including female identity as a random effect (Female) and the day of measure as a fixed effect (Day). We thus assessed the variance explained by the random factor, and calculated the repeatability (*R*) of the exploration score on the logit-link scale(Nakagawa & Schielzeth, 2010).

241 To get an integrative measure of activity, we first ran a Principal Component Analysis (PCA) 242 (package *ade4*; Dray & Dufour, 2007) on the five variables recorded during the activity experiments: mean speed, mean angular velocity, total distance moved, total movement 243 duration, and the cumulated duration of *probing* and *antennating* weighted by the time spent 244 245 on the "kairomone arena". We handled these two behaviours together because they are both directly involved in host searching in V. canescens (Rogers, 1972). We then used the 246 individual coordinates on the first and second principal components (PC1 and PC2 247 248 representing 33.8% and 26.7% of total variance respectively) of this PCA to assign two activity scores to each individual. The total distance moved, mean speed and, to a lesser 249 250 extent, total movement duration contributed mainly to PC1 (see Figure A4 and Table A1 in the Appendix), so the matching activity score 1, hereafter "movement activity", represented 251 the general level of insect movement during trial. The mean angular velocity and the total 252 253 duration of *probing* plus antennating contributed mostly to PC2 (see Figure A4 and Table A1 in the Appendix), so the matching activity score 2, hereafter "exploitation activity", 254 represented the exploitation intensity of a host-mimicking patch, a high score corresponding 255 256 to a high level of patch exploitation activity. The two activity scores followed a Gaussian distribution, so we fitted a linear mixed model (LMM) for each score with the female identity 257 as a random effect (Female), the day of measure and the kairomone solution used to mimic a 258 host patch (because we had to prepare some additional solution during experiments; factor S1 259 vs. S2) as fixed effects (Day and Solution) and their interaction (Day:Solution) in the models. 260

We estimated the repeatabilities of exploration, movement activity and patch exploitation activity with the package rptR (Stoffel, Nakagawa, & Schielzeth, 2017). We tested the statistical significance of repeatability estimates using likelihood ratio tests (LRTs) over one degree of freedom, and obtained their 95% confidence intervals with parametric bootstrapping
(Nakagawa & Schielzeth, 2010). For the exploration score model (non-Gaussian data),
statistical significance of the fixed effect was tested with a LRT combined to parametric
bootstrapping to obtain a more accurate p-value (Bolker et al., 2009; Faraway, 2006, p. 175).
For movement activity and patch exploitation activity models, statistical significance of fixed
effects was based on F-statistic.

270 Correlations between behavioural traits: testing the presence of a behavioural syndrome

When two behavioural traits hold significant between-individual variation, we decomposed 271 their phenotypic correlation into between- and within-individual correlations in order to test 272 for a behavioural syndrome, defined as a nonzero between-individual correlation 273 (Dingemanse & Dochtermann, 2013). We built two bivariate GLMMs (package MCMCglmm; 274 275 Hadfield, 2010) to partition the phenotypic correlation and estimate the between-individual correlation between exploration and movement activity, and between exploration and patch 276 277 exploitation activity. These models had Gaussian and binomial error structures, and we fitted 278 the female identity (Female) as random effect and the day of measure (Day) as fixed effect. The between-individual correlation was considered significant if its 95% credibility interval 279 (equivalent to confidence interval) did not overlap zero. 280

281 Correlations between behavioural traits and life history traits

We considered three life history traits: offspring production rate, which is the total number of offspring emerging from the hosts provided in the 40-minute trial in the "labyrinth" setup, egg load and longevity. As exploration and both movement and patch exploitation activities were not structured in a behavioural syndrome (see Results), we subsequently calculated the individual mean score for each of the three behavioural traits, using all the repeats available for each individual. The mean behavioural scores were fitted in generalised linear models (GLM) to assess their correlation with life history traits. We built Poisson models with log link for count data, correcting for over-dispersion if needed, that had offspring production rate and egg load as responses, and the mean behavioural scores of exploration, movement activity and patch exploitation activity, as well as tibia length, as explanatory variables. To test the relationship between longevity and mean behavioural scores, we built two Cox proportional hazards models with the mean behavioural scores and tibia length as explanatory variables, using the package *survival* (Therneau, 2015).

295 RESULTS

296 Consistent Individual Differences Exploration and Activity

Venturia canescens exhibit consistent between individual differences in exploration (Table 1),
with between individual variation explaining 10% of the behavioural variance after
controlling for the effects of the day of measure and type of solution (Table 1).

300

Females thus expressed different behavioural types. Some individuals, like female 87 that obtained four exploration scores of "1" on the four days of measure (Figure 2), were consistently more exploratory, whereas some individuals, like females 15 and 96 that obtained four exploration scores of "0" on the four days of measure (Figure 2), were consistently less exploratory. We also observed that the day of measure had an influence on the exploration score (Table 1). But despite this day-to-day variation, the individual rank differences remained constant.

Female wasps also differed consistently in activity, both in movement activity and patch exploitation activity, given that the repeatabilities of the two scores were significantly different from zero (Table 1; Figure 3). These consistent individual differences in movement

activity and patch exploitation activity explained 34% and 32% of the total behavioural 311 variance, respectively (Table 1). We detected a significant interaction between the predictors 312 Day and Solution for the movement activity, as well as a significant effect of each predictor 313 314 separately (Table 1). The movement activity was lower with the solution S1 than with the solution S2, and it decreased with time with both solutions, yet decreasing faster for solution 315 S1 (Figure 4). We also observed that patch exploitation activity decreased with time, but there 316 was only a tendency for an effect of the kairomone solution used, and no significant 317 interaction between the two predictors (Table 1). 318

319

320 Existence of a Behavioural Syndrome Involving Exploration and Activity in V. canescens

We did not find evidence for the existence of a behavioural syndrome in *V. canescens*. The between-individual correlations between exploration and movement activity, and between exploration and patch exploitation activity were both non-significant (Table 2). If we adopt a more restrictive method, using only the behavioural traits measured at the same time and not all the repeats for each trait (Dingemanse & Dochtermann, 2013), the result was qualitatively unchanged.

327

328

Appraisal of a POLS in V. canescens: Correlations between Behavioural and Life History
Traits

We found no significant relationships between the three life history traits studied and the individual behavioural types (Table 3). We did not test the feeding activity of the insects because it showed little variability. 334 335

336 DISCUSSION

Our results showed consistent individual differences, thus behavioural types, in 337 exploration and both movement activity and patch exploitation activity in V. canescens. 338 Assuming that these traits increase resource acquisition at the expense of survival, the POLS 339 hypothesis predicted on one hand positive correlations between individual's exploration and 340 341 activity types and their egg load and offspring production rate, and on the other hand a negative correlation between these behavioural traits and longevity. However, in our 342 laboratory experiment, behavioural types in Venturia canescens neither correlated to each 343 other to form a syndrome, nor correlated to the life history traits tested. 344

The repeatability (R) value of exploration is low in V. canescens (about 0.10) and goes 345 346 along with a p-value close to the significance threshold of 0.05. This might be due to the binary variable used as the exploration score, which was required by the bimodal distribution 347 348 of data (see Figure A3 in the Appendix). It may have masked some of the between-individual 349 variability, leading to a decrease in statistical power. However, similar R values have been found in other species such as the field cricket Gryllus campestris (two behavioural traits 350 measuring boldness with R = 0.114 and R = 0.160; Niemelä, Lattenkamp, & Dingemanse, 351 352 2015) or the fairy-wren *Malurus cyaneus* (activity: R = 0.14; boldness: R = 0.10; Hall et al., 2015). Moreover, low R values between 0.08 and 0.15 represent 10.7% of the repeatability 353 estimates reported in 114 personality studies on 13 different behavioural traits (Bell et al., 354 2009). Concerning activity, consistent between-individual differences have been described in 355 other insect species as well (firebug Pyrrhocoris apterus Gyuris, Feró, & Barta, 2012; 356 mealworm beetle Tenebrio molitor Monceau et al., 2017). The repeatability values of both 357 movement activity and patch exploitation activity in *V. canescens* (respectively 0.34 and 0.32) 358

match the average repeatability of behaviour reported in a meta-analysis on 114 studies 359 360 representing 98 animal species (0.37; Bell et al., 2009). However, one can expect some behaviours to be less repeatable than others because they are more sensitive to environmental 361 362 conditions for instance (Bell et al., 2009). Finding host resources in the field is challenging due to the heterogeneity of the environment and the complexity of cues animals have to deal 363 with. To locate hosts, parasitoids do rely on various stimuli from the environment, chemical, 364 visual or vibrational. This may lead to a high flexibility of exploration, explaining its low 365 value of repeatability. 366

Determining the evolutionary and ecological consequences of behavioural types 367 requires investigating their link with life history traits and their impacts on organism fitness. 368 In Venturia canescens, exploration and activity are involved in food, mate and especially host 369 searching. In the field host are scattered and concealed inside dried fruits (Driessen & 370 371 Bernstein, 1999), we hence expect that the more the female is explorative, the higher its ability to find host aggregates, leading to a positive correlation between exploration and 372 373 fecundity. While on the host patches, activity of females' likely influence their patch 374 residence time which is positively correlated with fitness in parasitoids (van Alphen, Bernstein, & Driessen, 2003). However, both exploration in search for host patches and 375 exploitation of host on the patch are physiologically costly, thereby reducing survival. We 376 377 hence expected a correlation between these behavioural traits and the three life history traits tested. More precisely, we expected a positive correlation between risk-taking behaviours and 378 fecundity investment represented by egg load and offspring production rate, but a negative 379 correlation between risk-taking behaviour and longevity. However, under laboratory 380 conditions, our data did not show such relationship. However, absence of correlation at 381 phenotypic level does not mean that correlations cannot occur at genetic level. In the 382 Mediterranean field cricket (Gryllus bimaculeatus), correlation patterns of behavioural and 383

life history traits at phenotypic and genetic levels differed, which is probably due to a
masking effect of the environment (Santostefano, Wilson, Niemelä, & Dingemanse, 2017).
The authors found genetic relationships between exploration and aggression with lifespan but
these behaviours did not mediate the life-history trade-off between development time and
lifespan (Santostefano et al., 2017).

Our experimental design and metric choice may have prevented us to detect an 389 existing POLS in V. canescens. In fact, the POLS hypothesis predicts equal lifetime fitness 390 between slow and fast strategies, which explains their coexistence. However, in our 391 experiment, we measured the offspring production rate of individuals on a short time scale 392 393 relative to their lifetime. V. canescens can indeed live more than two weeks in the laboratory if well-fed (Desouhant et al., 2005). A repeated measure of offspring production rate across 394 the lifespan of the insects would have been relevant to test the correlation of lifetime 395 396 reproductive success with behaviours in the POLS framework (Dammhahn, Dingemanse, Niemelä, & Réale, 2018; Niemelä & Dingemanse, 2018). Moreover, the POLS hypothesis is 397 398 based on trade-offs between growth, reproduction and survival (Biro & Stamps, 2008), or more broadly on the trade-off between current and future reproduction (Dammhahn et al., 399 2018). Ecological conditions, and especially the variation in resource acquisition, can thereby 400 influence the detection of this trade-off hence the existence of a slow-fast continuum in a 401 population (Montiglio, Dammhahn, Dubuc Messier, & Réale, 2018). Our laboratory 402 experiment, with ad libitum food and no predation, may thus have weakened the strength of 403 correlations between life history traits and behavioural types. This was observed in the spider 404 405 Latrodectus hesperus, where the resources available during development influenced lifehistory strategies and the individual consistency of associated behaviours such as foraging and 406 407 web building (DiRienzo & Montiglio, 2016). Nevertheless, in our study the favourable conditions were necessary for the insects to survive long enough and thus perform all the 408

behavioural tests, and to avoid state-dependent behavioural responses in terms of foraging
(Castelo et al., 2003) and patch exploitation (Lucchetta, Desouhant, Wajnberg, & Bernstein,
2007).

Even though no relationship was found between exploratory behaviour and offspring 412 production rate in our experiment, the existence of behavioural types likely influences female 413 capacities to find and exploit host aggregates, thus their fitness, due to the concealment of 414 415 hosts in the wild. These host patches are relatively rare and homogeneously distributed in natural habitats (Pelosse et al., 2007). Dispersal has been shown to be positively correlated to 416 exploration in numerous species such as in great tit (Dingemanse, Both, van Noordwijk, 417 Rutten, & Drent, 2003), we can thus suppose that the most explorative and active V. 418 canescens females may have a higher probability of finding hosts and food in a natural 419 420 context than less explorative ones, leading to a selection for the more explorative individuals. 421 However, we observed behavioural type variability in our population of arrhenotokous V. canescens. In natural habitats like orchards, the wasps experience fluctuating environmental 422 423 conditions, hence varying selection pressures. This variability of behavioural types might 424 therefore be selected for. Indeed, populations displaying various behavioural types seem less vulnerable to environmental changes (Wolf & Weissing, 2012). 425

426 Behavioural types have been found in various insect species, and our study shows that these also exist in parasitoids such as Venturia canescens. Because insects might be pests or 427 provide ecosystem services, such as pollination or pest management (e.g. with parasitoid 428 species), and because behavioural types might be involved in species interactions, population 429 430 dynamics or response to novel environment (Sih et al., 2012), studying parasitoid personality may influence ecosystem management policies in biocontrol of pest species. Some studies 431 have already shown the effect of different behavioural types on biocontrol agent efficacy, for 432 instance the impact of the activity level of the spider *Trochosa ruricola* on herbivorous insect 433

communities (Keiser, Slyder, Carson, & Pruitt, 2015). However, further experiments would 434 be needed to measure parasitism efficiency in relation to behavioural types at larger spatial 435 and temporal scales, for instance through measurements of the life time reproductive success. 436 These experiments would allow choosing efficient biocontrol agents and optimizing their 437 438 impact on pest control. Simultaneously, field experiments comparing the parasitism efficiency of populations displaying a single behavioural type versus populations with a mixture of 439 behavioural types would be needed to determine the importance of intraspecific behavioural 440 441 variation to pest management (Royauté & Pruitt, 2015).

443 REFERENCES

- Adriaenssens, B., & Johnsson, J. I. (2011). Shy trout grow faster: exploring links between
 personality and fitness-related traits in the wild. *Behavioral Ecology*, 22(1), 135–143.
- 446 https://doi.org/10.1093/beheco/arq185
- 447 Amat, I., Desouhant, E., Gomes, E., Moreau, J., & Monceau, K. (2018). Insect personality:
- 448 what can we learn from metamorphosis? Current Opinion in Insect Science, 27, 46–
- 449 51. https://doi.org/10.1016/j.cois.2018.02.014
- 450 Bates, D., Mächler, M., Bolker, B., & Walker, S. (2014). Fitting Linear Mixed-Effects

451 Models using lme4. *ArXiv:1406.5823 [Stat]*. Retrieved from

- 452 http://arxiv.org/abs/1406.5823
- Bell, A. M., Hankison, S. J., & Laskowski, K. L. (2009). The repeatability of behaviour: a
 meta-analysis. *Animal Behaviour*, 77(4), 771–783.
- 455 https://doi.org/10.1016/j.anbehav.2008.12.022
- 456 Bielby, J., Mace, G. M., Bininda-Emonds, O. R. P., Cardillo, M., Gittleman, J. L., Jones, K.
- 457 E., ... Purvis, A. (2007). The Fast-Slow Continuum in Mammalian Life History: An
- 458 Empirical Reevaluation. *The American Naturalist*, *169*(6), 748–757.
- 459 https://doi.org/10.1086/516847
- 460 Biro, P. A., & Stamps, J. A. (2008). Are animal personality traits linked to life-history
- 461 productivity? *Trends in Ecology & Evolution*, *23*(7), 361–368.
- 462 https://doi.org/10.1016/j.tree.2008.04.003
- 463 Bolker, B. M., Brooks, M. E., Clark, C. J., Geange, S. W., Poulsen, J. R., Stevens, M. H. H.,
- 464 & White, J.-S. S. (2009). Generalized linear mixed models: a practical guide for
- 465 ecology and evolution. *Trends in Ecology & Evolution*, 24(3), 127–135.
- 466 https://doi.org/10.1016/j.tree.2008.10.008

467	Castelo, M. J	K., Corley, J.	C &	Desouhant, E.	(2003)). Cons	pecific A	Avoidance	During

- 468 Foraging in Venturia canescens (Hymenoptera: Ichneumonidae): The Roles of Host
- 469 Presence and Conspecific Densities. *Journal of Insect Behavior*, *16*(2), 307–318.
- 470 https://doi.org/10.1023/A:1023928204793
- 471 Dammhahn, M., Dingemanse, N. J., Niemelä, P. T., & Réale, D. (2018). Pace-of-life
- 472 syndromes: a framework for the adaptive integration of behaviour, physiology and life
- 473 history. *Behavioral Ecology and Sociobiology*, 72(3), 62.
- 474 https://doi.org/10.1007/s00265-018-2473-y
- 475 Desouhant, E., Driessen, G., Amat, I., & Bernstein, C. (2005). Host and food searching in a
- 476 parasitic wasp Venturia canescens: A trade-off between current and future
- 477 reproduction? *Animal Behaviour*, 70(1), 145–152.
- 478 https://doi.org/10.1016/j.anbehav.2004.10.015
- 479 Desouhant, E., Lucchetta, P., Giron, D., & Bernstein, C. (2010). Feeding activity pattern in a
- 480 parasitic wasp when foraging in the field. *Ecological Research*, 25(2), 419–428.
- 481 https://doi.org/10.1007/s11284-009-0671-9
- 482 Dingemanse, N. J., Both, C., Drent, P. J., van Oers, K., & van Noordwijk, A. J. (2002).
- 483 Repeatability and heritability of exploratory behaviour in great tits from the wild.
- 484 *Animal Behaviour*, 64(6), 929–938. https://doi.org/10.1006/anbe.2002.2006
- 485 Dingemanse, N. J., Both, C., van Noordwijk, A. J., Rutten, A. L., & Drent, P. J. (2003). Natal
- 486 dispersal and personalities in great tits (Parus major). *Proceedings of the Royal Society*
- 487 *B: Biological Sciences*, 270(1516), 741–747. https://doi.org/10.1098/rspb.2002.2300
- 488 Dingemanse, N. J., & Dochtermann, N. A. (2013). Quantifying individual variation in
- 489 behaviour: mixed-effect modelling approaches. *Journal of Animal Ecology*, 82(1), 39–
- 490 54. https://doi.org/10.1111/1365-2656.12013

- 491 DiRienzo, N., & Montiglio, P.-O. (2016). The contribution of developmental experience vs.
- 492 condition to life history, trait variation and individual differences. *Journal of Animal*493 *Ecology*, 85(4), 915–926. https://doi.org/10.1111/1365-2656.12512
- 494 Dray, S., & Dufour, A.-B. (2007). The ade4 package: implementing the duality diagram for
 495 ecologists. *Journal of Statistical Software*, 22(4), 1–20.
- 496 Driessen, G., & Bernstein, C. (1999). Patch departure mechanisms and optimal host
- 497 exploitation in an insect parasitoid. *Journal of Animal Ecology*, 68(3), 445–459.
 498 https://doi.org/10.1046/j.1365-2656.1999.00296.x
- Faraway, J. J. (2006). *Extending the linear model with R: generalized linear, mixed effects and nonparametric regression models* (Vol. 124). CRC press.
- 501 Gyuris, E., Feró, O., & Barta, Z. (2012). Personality traits across ontogeny in firebugs,
- 502 Pyrrhocoris apterus. *Animal Behaviour*, 84(1), 103–109.
- 503 https://doi.org/10.1016/j.anbehav.2012.04.014
- Hadfield, J. D. (2010). MCMC Methods for Multi-Response Generalized Linear Mixed
 Models: The MCMCglmm R Package. *Journal of Statistical Software*, *33*(2), 1–22.
- Hall, M. L., van Asten, T., Katsis, A. C., Dingemanse, N. J., Magrath, M. J. L., & Mulder, R.
- 507 A. (2015). Animal personality and pace-of-life syndromes: do fast-exploring fairy-

508 wrens die young? *Frontiers in Ecology and Evolution*, *3*.

- 509 https://doi.org/10.3389/fevo.2015.00028
- 510 Harvey, J. A., & Thompson, D. J. (1995). Developmental interactions between the solitary
- 511 endoparasitoid Venturia canescens (Hymenoptera: Ichneumonidae), and two of its
- 512 hosts, Plodia interpunctella and Corcyra cephalonica (Lepidoptera: Pyralidae).
- 513 *European Journal of Entomology*, 92(2), 427–435.
- Harvey, J. A., & Vet, L. E. M. (1997). Venturia canescens parasitizing Galleria mellonella
- and Anagasta kuehniella: differing suitability of two hosts with highly variable growth

- 516 potential. *Entomologia Experimentalis et Applicata*, 84(1), 93–100.
- 517 https://doi.org/10.1046/j.1570-7458.1997.00202.x
- Keiser, C. N., Slyder, J. B., Carson, W. P., & Pruitt, J. N. (2015). Individual differences in
 predators but not producers mediate the magnitude of a trophic cascade. *Arthropod- Plant Interactions*, 9(3), 225–232. https://doi.org/10.1007/s11829-015-9377-9
- 521 Kralj-Fišer, S., & Schuett, W. (2014). Studying personality variation in invertebrates: why
 522 bother? *Animal Behaviour*, *91*, 41–52. https://doi.org/10.1016/j.anbehav.2014.02.016
- Leach, I. M., Ferber, S., Zande, L. van de, & Beukeboom, L. W. (2012). Genetic variability of
- 524 arrhenotokous and thelytokous Venturiacanescens (Hymenoptera). *Genetica*, 140(1–
- 525 3), 53–63. https://doi.org/10.1007/s10709-012-9657-6
- 526 Lucchetta, P., Bernstein, C., Théry, M., Lazzari, C., & Desouhant, E. (2008). Foraging and
- 527 associative learning of visual signals in a parasitic wasp. *Animal Cognition*, 11(3),

528 525–533. https://doi.org/10.1007/s10071-008-0144-5

- Lucchetta, P., Desouhant, E., Wajnberg, E., & Bernstein, C. (2007). Small but smart: the
- 530 interaction between environmental cues and internal state modulates host-patch
- exploitation in a parasitic wasp. *Behavioral Ecology and Sociobiology*, 61(9), 1409–

532 1418. https://doi.org/10.1007/s00265-007-0372-8

- Michalko, R., Košulič, O., & Řežucha, R. (2017). Link between Aggressiveness and Shyness
 in the Spider Philodromus albidus (Araneae, Philodromidae): State Dependency over
 Stability. *Journal of Insect Behavior*, *30*(1), 48–59. https://doi.org/10.1007/s10905-
- 536 017-9596-2
- 537 Modlmeier, A. P., Keiser, C. N., Wright, C. M., Lichtenstein, J. L., & Pruitt, J. N. (2015).
- 538 Integrating animal personality into insect population and community ecology. *Current*
- 539 *Opinion in Insect Science*, 9(Supplement C), 77–85.
- 540 https://doi.org/10.1016/j.cois.2015.03.008

- 541 Monceau, K., Dechaume-Moncharmont, F.-X., Moreau, J., Lucas, C., Capoduro, R., Motreuil,
- 542 S., & Moret, Y. (2017). Personality, immune response and reproductive success: An
- 543 appraisal of the pace-of-life syndrome hypothesis. *The Journal of Animal Ecology*.
- 544 https://doi.org/10.1111/1365-2656.12684
- 545 Montiglio, P.-O., Dammhahn, M., Dubuc Messier, G., & Réale, D. (2018). The pace-of-life
- 546 syndrome revisited: the role of ecological conditions and natural history on the slow-
- 547 fast continuum. *Behavioral Ecology and Sociobiology*, 72(7), 116.
- 548 https://doi.org/10.1007/s00265-018-2526-2
- Nakagawa, S., & Schielzeth, H. (2010). Repeatability for Gaussian and non-Gaussian data: a
 practical guide for biologists. *Biological Reviews*, 85(4), 935–956.
- 551 https://doi.org/10.1111/j.1469-185X.2010.00141.x
- Niemelä, P. T., & Dingemanse, N., J. (2018). On the usage of single measurements in
 behavioural ecology research on individual differences. *Animal behaviour*, *145*, 99-
- 554 105. https://doi.org/ 10.1016/j.anbehav.2018.09.012
- 555 Niemelä, P. T., Lattenkamp, E. Z., & Dingemanse, N. J. (2015). Personality-related survival
- and sampling bias in wild cricket nymphs. *Behavioral Ecology*, *26*(3), 936–946.
- 557 https://doi.org/10.1093/beheco/arv036
- 558 Pelosse, P., Bernstein, C., & Desouhant, E. (2007). Differential energy allocation as an
- adaptation to different habitats in the parasitic wasp Venturia canescens. *Evolutionary Ecology*, 21(5), 669–685. https://doi.org/10.1007/s10682-006-9145-5
- 561 R Core Team. (2016). R: A language and environment for statistical computing. R
- 562 Foundation for Statistical Computing, Vienna, Austria. Retrieved from
- 563 https://www.R-project.org/
- 564 Réale, D., Martin, J., Coltman, D. W., Poissant, J., & Festa-Bianchet, M. (2009). Male
- 565 personality, life-history strategies and reproductive success in a promiscuous mammal.

- Journal of Evolutionary Biology, 22(8), 1599–1607. https://doi.org/10.1111/j.1420 9101.2009.01781.x
- 568 Réale, D., Garant, D., Humphries, M. M., Bergeron, P., Careau, V., & Montiglio, P.-O.
- 569 (2010). Personality and the emergence of the pace-of-life syndrome concept at the
 570 population level. *Philosophical Transactions of the Royal Society B: Biological*
- 571 *Sciences*, *365*(1560), 4051–4063. https://doi.org/10.1098/rstb.2010.0208
- 572 Réale, D., Reader, S. M., Sol, D., McDougall, P. T., & Dingemanse, N. J. (2007). Integrating
 573 animal temperament within ecology and evolution. *Biological Reviews*, 82(2), 291–
- 574 318. https://doi.org/10.1111/j.1469-185X.2007.00010.x
- 575Rogers, D. (1972). The Ichneumon Wasp Venturia Canescens: Oviposition and Avoidance of
- 576 Superparasitism. *Entomologia Experimentalis et Applicata*, *15*(2), 190–194.
- 577 https://doi.org/10.1111/j.1570-7458.1972.tb00195.x
- 578 Royauté, R., Berdal, M. A., Garrison, C. R., & Dochtermann, N. A. (2018). Paceless life? A
- 579 meta-analysis of the pace-of-life syndrome hypothesis. *Behavioral Ecology and*580 *Sociobiology*, 72(3), 64. https://doi.org/10.1007/s00265-018-2472-z
- 581 Royauté, R., Greenlee, K., Baldwin, M., & Dochtermann, N. A. (2015). Behaviour,
- 582 metabolism and size: phenotypic modularity or integration in Acheta domesticus?
- 583 Animal Behaviour, 110, 163–169. https://doi.org/10.1016/j.anbehav.2015.09.027
- Royauté, R., & Pruitt, J. N. (2015). Varying predator personalities generates contrasting prey
- communities in an agroecosystem. *Ecology*, *96*(11), 2902–2911.
- 586 https://doi.org/10.1890/14-2424.1
- 587 Salt, G. (1975). The fate of an internal parasitoid, Nemeritis canescens, in a variety of insects.
- 588 *Transactions of the Royal Entomological Society of London*, *127*(2), 141–161.
- 589 https://doi.org/10.1111/j.1365-2311.1975.tb00562.x

- Santostefano, F., Wilson, A. J., Niemelä, P. T., & Dingemanse, N. J. (2017). Behavioural 590
- 591 mediators of genetic life-history trade-offs: a test of the pace-of-life syndrome
- hypothesis in field crickets. Proc. R. Soc. B, 284(1864), 20171567. 592
- https://doi.org/10.1098/rspb.2017.1567 593
- Sih, A., Bell, A., & Johnson, J. C. (2004). Behavioral syndromes: an ecological and 594 evolutionary overview. Trends in Ecology & Evolution, 19(7), 372–378. 595
- 596 https://doi.org/10.1016/j.tree.2004.04.009
- Sih, A., Cote, J., Evans, M., Fogarty, S., & Pruitt, J. (2012). Ecological implications of 597 behavioural syndromes. *Ecology Letters*, 15(3), 278–289. 598
- 599 https://doi.org/10.1111/j.1461-0248.2011.01731.x
- Smith, B. R., & Blumstein, D. T. (2008). Fitness consequences of personality: a meta-600
- analysis. Behavioral Ecology, 19(2), 448-455. https://doi.org/10.1093/beheco/arm144 601
- 602 Stamps, J. A. (2007). Growth-mortality tradeoffs and 'personality traits' in animals. *Ecology*
- Letters, 10(5), 355-363. https://doi.org/10.1111/j.1461-0248.2007.01034.x 603
- 604 Stoffel, M. A., Nakagawa, S., & Schielzeth, H. (2017). rptR: Repeatability estimation and
- variance decomposition by generalized linear mixed-effects models. Methods in 605
- Ecology and Evolution. https://doi.org/10.1111/2041-210X.12797 606
- Therneau, T. (2015). A Package for Survival Analysis in S. R package version 2.37-7. 2014. 607 URL Http://CRAN. R-Project. Org/Package= Survival. 608
- van Alphen, J. J. M., Bernstein, C., & Driessen, G. (2003). Information acquisition and time 609 allocation in insect parasitoids. Trends in Ecology & Evolution, 18(2), 81–87.
- 610
- https://doi.org/10.1016/S0169-5347(02)00035-6 611
- Van Santen, M. C. P., & Schneider, M. V. (2002). Courtship description in the solitary 612
- parasitoid wasp Venturia canescens (Hymenoptera). In Proceedings of Experimental 613
- and Applied Entomology, NEV Amsterdam (Vol. 13, pp. 87–92). 614

- 615 Wolf, M., & Weissing, F. J. (2012). Animal personalities: consequences for ecology and
- evolution. *Trends in Ecology & Evolution*, 27(8), 452–461.
- 617 https://doi.org/10.1016/j.tree.2012.05.001

618

620 Table 1. Repeatability *R* of the three behavioural traits tested (exploration, movement activity, patch exploitation 621 activity) with its standard error (SE), 95% confidence interval (*CI*) and P-value (*P*).

Trait	Ν		Random effect			Fixed effects		
		R (SE)	CI (95%)	Р	χ^2_3		Р	
Exploration	55	0.103 (0.069)	[0, 0.259]	0.049				
Day					11.502		0.009	
					F	NUMdf, DENdf	Р	
Movement activity	57	0.342 (0.075)	[0.197, 0.486]	<0.001				
Day					11.530	3, 159.20	< 0.001	
Solution					14.304	1, 54.85	< 0.001	
Day:Solution					5.065	3, 159.20	0.002	
Patch Exploitation activity	57	0.321 (0.075)	[0.164 , 0.458]	<0.001				
Day		(0.0.0)			23.202	3, 159.29	<0.001	
Solution					3.427	1, 54.84	0.07	
Day:Solution					1.186	3, 159.26	0.317	

The table also shows the effects of two fixed predictors: the day of measure (Day; for exploration, movementand patch exploitation) and the kairomone solution used (Solution) along with their interaction (Day:Solution)

for movement and patch exploitation activities only. *NUMdf* and *DENdf* stand for numerator degrees of freedom

and denominator degrees of freedom respectively. These results were obtained from GLMMs (for exploration)

and LMMs (for movement and patch exploitation).

628 Table 2. Between-individual correlations between exploration, movement activity and patch exploitation629 activity.

Trait 1	Trait 2	Between-individual correlation [HPD 95%]
Exploration	Movement activity	0.119 [-0.422 , 0.694]
Exploration	Patch exploitation activity	-0.123 [-0.651 , 0.414]

630 These correlations were obtained with bivariate mixed models (N = 53 individuals for each model) and the table 631 shows, for each correlation, its 95% credibility interval (HPD). A correlation is non-significant when its HPD 632 overlaps zero.

633

Table 3. Relationships between life history and behavioural traits.

	N	F	NUMdf, DENdf	Р
Egg load ~ Exploration	25	0.026	1,24	0.873
Egg load ~ Movement activity+	27	0.13	1,26	0.722
Patch exploitation activity	21	0.064	1,26	0.803
Offspring production rate ~ Exploration	52	0.917	1, 51	0.410
Offspring production rate ~ Movement activity +	50	2.286	1, 49	0.137
Patch Exploitation activity	50	0.057	1, 49	0.813
		Hazard ratio	z	
Longevity ~ Exploration	27	1.51	0.567	0.571
Longevity ~ Movement activity +	28	1.471	1.382	0.167
Patch exploitation activity	20	1.008	0.023	0.982

The results for the response variables "Egg load" and "Offspring production rate" were obtained from Poisson

GLMs (with log link), and the results for the response variable "Longevity" were obtained from Cox proportional hazards models. *NUMdf* and *DENdf* stand for numerator degrees of freedom and denominator

640 degrees of freedom respectively.

APPENDIX

- Table A1. Contributions (in percentage) on the two principal components of the PCA (PCA1 & PCA2) for the five activity variables.
- 644

PC1	PC2
46.55	1.00
28.37	6.79
0.004	38.97
14.83	12.72
10.24	40.51
	46.55 28.37 0.004 14.83

- Figure 1. Organisation of a five-day session of data collection. From day 1 (D1) to day 5
 (D5), the figure shows the tasks and experiments performed each day (AM: morning, PM: afternoon). After the quantification of offspring production rate, the insects were split in two
 groups (see arrows) to measure egg load and longevity.
- Figure 2. Exploration score ("0" black circles or "1" grey triangles) obtained by each
- 652 individual (N = 55) on the four days of measure (excepting for individuals 21, 53 and 83 that
- have only been tested three times). We ordered the individuals according to the number of
- scores of "1" they obtained.
- Figure 3. Individual variation in movement activity (a) and patch exploitation activity (b) (N =
- 656 57 each). The individual boxplots are classified by ascending order, based on their median
- 657 score (boxplot black lines).
- Figure 4. Representation of the interaction between the day of measure and the kairomone
- solution used to mimic a host patch, for the movement activity. Vertical bars representstandard errors.
- 661

663 APPENDIX


Figure A1. Schema of the experimental setup used to assess the consistency of individual differences in exploration in *Venturia canescens* females. Two obstacles are placed in the tube: (a) a plasticised disc with six 1-cm square holes, represented by the white squares on the figure; (b) a plasticised funnel with an exit diameter of 1.5 cm. The obstacles define three zones in the tube: Zone 1 (between the entrance and the obstacle 1), Zone 2 (between the obstacles) and Zone 3 (between the obstacle 2 and the end of the tube). The three zones and the two obstacles define five steps to cross for the insects.


671 Figure A2. Schemas of the experimental setup used to assess the egg-laying rate of V. canescens females. Left panel: image of the labyrinth seen from the top containing three host 672 patches (H) and a food patch (F). A fan, located outside the labyrinth (top), blows air in the 673 674 setup (symbolised by the little dark arrows). The labyrinth entrance is located in the bottom left-hand corner; the crosses associated with the letter a represent the five gaps in the labyrinth 675 walls and the crosses associated with the letter b represent the gaps allowing the air blown by 676 677 the fan to circulate throughout the setup. Right panel: detailed drawings of (a) a gap located on an inside wall of the labyrinth and (b) a ventilation gap located on the edges of the 678 labyrinth 679

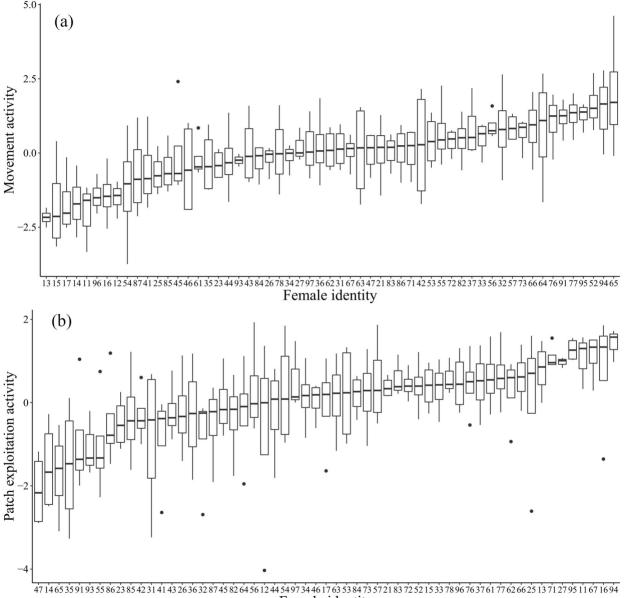
Figure A3. Distribution of the variable corresponding to the total number of steps passed in
the tube by the insects, in the experiment testing for the presence of consistent individual
differences in exploration behaviour.

Figure A4: Circle representing the correlation between the five variables and the two principal components (PC1 & PC2) of the PCA on activity data. These variables are the mean speed "Mean.Speed", the total distance moved "Dist.Moved", the total movement duration "Mov.Duration", the mean angular velocity "Ang.Velocity" and the duration of *probing* and *antennating* weighted by the patch residence time "ProbAnt".

688







Female identity

