

# New Ionic Liquid Based on the CMPO Pattern for the Sequential Extraction of U(VI), Am(III) and Eu(III)

Dariia Ternova, Ali Ouadi, Valérie Mazan, Sylvia Georg, Maria Yu Boltoeva, Vitaly Kalchenko, Stanislas Miroshnichenko, Isabelle Billard, Clotilde Gaillard

## ▶ To cite this version:

Dariia Ternova, Ali Ouadi, Valérie Mazan, Sylvia Georg, Maria Yu Boltoeva, et al.. New Ionic Liquid Based on the CMPO Pattern for the Sequential Extraction of U(VI), Am(III) and Eu(III). Journal of Solution Chemistry, 2018, 47 (8), pp.1309-1325. 10.1007/s10953-018-0730-3 . hal-02271283

# HAL Id: hal-02271283 https://hal.science/hal-02271283

Submitted on 26 Aug 2019

**HAL** is a multi-disciplinary open access archive for the deposit and dissemination of scientific research documents, whether they are published or not. The documents may come from teaching and research institutions in France or abroad, or from public or private research centers. L'archive ouverte pluridisciplinaire **HAL**, est destinée au dépôt et à la diffusion de documents scientifiques de niveau recherche, publiés ou non, émanant des établissements d'enseignement et de recherche français ou étrangers, des laboratoires publics ou privés.



# New Ionic Liquid Based on the CMPO Pattern for the Sequential Extraction of U(VI), Am(III) and Eu(III)

Dariia Ternova, Ali Ouadi, Valérie Mazan, Sylvia Georg, Maria Boltoeva,

Vitaly Kalchenko, • Stanislas, Isabelle Billard, Clotilde Gaillard

## ▶ To cite this version:

Dariia Ternova, Ali Ouadi, Valérie Mazan, Sylvia Georg, Maria Boltoeva, et al.. New Ionic Liquid Based on the CMPO Pattern for the Sequential Extraction of U(VI), Am(III) and Eu(III). Journal of Solution Chemistry, Springer Verlag (Germany), 2018. hal-02271283

## HAL Id: hal-02271283 https://hal.archives-ouvertes.fr/hal-02271283

Submitted on 26 Aug 2019

**HAL** is a multi-disciplinary open access archive for the deposit and dissemination of scientific research documents, whether they are published or not. The documents may come from teaching and research institutions in France or abroad, or from public or private research centers. L'archive ouverte pluridisciplinaire **HAL**, est destinée au dépôt et à la diffusion de documents scientifiques de niveau recherche, publiés ou non, émanant des établissements d'enseignement et de recherche français ou étrangers, des laboratoires publics ou privés.



### New Ionic Liquid Based on the CMPO Pattern for the Sequential Extraction of U(VI), Am(III) and Eu(III)

Dariia Ternova<sup>1,2,3</sup> · Ali Ouadi<sup>1,2</sup> · Valérie Mazan<sup>1,2</sup> · Sylvia Georg<sup>1,2</sup> · Maria Boltoeva<sup>1,2</sup> · Vitaly Kalchenko<sup>3</sup> · Stanislas Miroshnichenko<sup>3</sup> · Isabelle Billard<sup>4,5</sup> · Clotilde Gaillard<sup>6</sup>

Received: 9 August 2017 / Accepted: 26 December 2017

**Abstract** Extraction of U(VI), Eu(III) and Am(III) has been performed from acidic aqueous solutions (HNO<sub>3</sub>, HClO<sub>4</sub>) into the ionic liquid [C<sub>4</sub>mim][Tf<sub>2</sub>N] in which a new extracting task-specific ionic liquid, based on the CMPO unit {namely 1-[3-[2-(octylphenylphosphoryl) acetamido]propyl]-3-methyl-1H-imidazol-3-ium bis(trifluoromethane)sulfonamide, hereafter noted OctPh-CMPO-IL}, was dissolved at low concentration (0.01 mol·L<sup>-1</sup>). EXAFS and UV–Vis spectroscopy measurements were performed to characterize the extracted species. The extraction of U(VI) is more efficient than the extraction of trivalent Am and Eu using this TSIL, for both acids and their concentration range. We obtained evidence that the metal ions are extracted as a solvate (UO<sub>2</sub>(OctPh-CMPO-IL)<sub>3</sub>) by a cation exchange mechanism. Nitrate or perchlorate ions do not play a direct role in the extraction by being part of the extracted complexes, but the replacement of nitric acid for perchloric acid entails a drop in the selectivity between U and Eu. However, our TSIL allows a sequential separation of U(VI) and Eu/Am(III) using the same HNO<sub>3</sub> concentration and same nature of the organic phase, just by changing the ligand concentration.

**Electronic supplementary material** The online version of this article (https://doi.org/10.1007/s10953-018-0730-3) contains supplementary material, which is available to authorized users.

Clotilde Gaillard gaillard@ipnl.in2p3.fr

- <sup>1</sup> Université de Strasbourg, IPHC, 23 rue du Loess, 67037 Strasbourg, France
- <sup>2</sup> CNRS, UMR7178, 67037 Strasbourg, France
- <sup>3</sup> Institute of Organic Chemistry, NASU, Kiev, Ukraine
- <sup>4</sup> CNRS, LEPMI, 1130 rue de la Piscine, 38402 Saint Martin d'Hères, France
- <sup>5</sup> Université Grenoble Alpes, LEPMI, 38000 Grenoble, France
- <sup>6</sup> IPNL, CNRS, Université de Lyon, UMR 5822, 69622 Villeurbanne, France

Keywords Ionic liquids  $\cdot$  Solvent extraction  $\cdot$  Uranyl  $\cdot$  Europium(III)  $\cdot$  Americium(III)  $\cdot$  Carbamoylmethylphosphine oxide

#### **1** Introduction

One of the first steps of spent nuclear fuel reprocessing is the extraction of U and Pu from the fission products and from the transuranic actinides and lanthanides through the PUREX flow-sheet. To this purpose, TBP (tributyl phosphate) is the extractant used, diluted in a hydrocarbon phase (kerosene, dodecane) at  $1.1 \text{ mol}\cdot\text{L}^{-1}$ . Then, the TRUEX process aims at an extraction of the transuranium elements (TRU) and lanthanide fission products remaining in the aqueous solution, using a mixture of 0.2 mol·L<sup>-1</sup> CMPO + 1.2 mol·L<sup>-1</sup> TBP [1]. In this part of the waste treatment, TBP is added as a diluent modifier in order to minimize third phase formation but it has no direct role in the TRU extraction. Consequently, the PUREX–TRUEX waste treatment is based on two different extractant mixtures, although one chemical, namely TBP, is common to both PUREX and TRUEX.

Ionic liquids (ILs) [2] have enabled many achievements in various areas such as carbon dioxide capture [3], lubricants [4], enzymatic reactions [5], polymerization [6] and pharmaceutical research [7]. In the specific case of metal extraction and separation [8-10], most of the time IL-based extraction systems (i.e., systems where the volatile organic solvent is replaced entirely by an IL, all other compounds being identical) exhibit superior extraction efficiency in comparison to traditional solvent extraction systems, as exemplified in the famous paper of Dai and co-workers [11]. It is now commonly accepted that extraction into such IL phases occurs, in most cases, through ion exchange, while some systems have also shown that extraction through ion-pairing may occur [12, 13]. The extraction of U(VI) by TBP diluted in ILs was thus examined and a different extraction mechanism was evidenced, as compared to the dodecane case [14]. However, the use of ILs instead of dodecane cannot be considered as a drastic improvement of U(VI) extraction, because there is no significant enhancement of the maximum U(VI) distribution ratio as compared to dodecane, excepting at very low acid concentration. Actually, in 1.1 mol·L<sup>-1</sup> TBP/dodecane, the maximum U(VI) distribution ratio equals ca. 20 for HNO3 ~ 4 mol·L<sup>-1</sup>, while for 1.1 mol·L<sup>-1</sup> TBP/[C<sub>4</sub>mim][Tf<sub>2</sub>N] the maximum distribution ratio reaches ca. 20 at HNO<sub>3</sub> = 6.5 mol·L<sup>-1</sup> [15]. Similarly, keeping 1.1 mol·L<sup>-1</sup> TBP and changing to ammonium-based ILs does not give higher U(VI) distribution ratios, except in one case, while the nitric acid concentration for the maximum extraction can be significantly decreased from ca. 4 mol·L<sup>-1</sup> down to 0.01 mol·L<sup>-1</sup>, depending on the IL under study [16].

Turning to IL-based systems mimicking the TRUEX process, only two papers, from the same group [17, 18], have examined the extraction of Am(III) and Eu(III) using 0.2 mol·L<sup>-1</sup> CMPO + 1.2 mol·L<sup>-1</sup> TBP in [C<sub>4</sub>mim][Tf<sub>2</sub>N]. This limited set of data evidences a significant increase in  $D_{Am}$  and  $D_{Eu}$  as compared to dodecane, but the most important point is that in [C<sub>4</sub>mim][Tf<sub>2</sub>N] adding TBP to CMPO leads to a decrease in the  $D_{Eu}$  values. Actually, it appears that replacing molecular solvents by this IL eliminates the third phase formation problem and that addition of TBP to the extraction mixture reduces the distribution ratio [17]. Therefore, other extraction experiments have been performed for U, Am and Eu using CMPO in [C<sub>4</sub>mim][Tf<sub>2</sub>N] in the absence of TBP [19]. As compared to the traditional TRUEX performances, higher extraction distribution ratios for U, Am and Eu have been obtained even with CMPO concentrations lower than 0.2 mol·L<sup>-1</sup>. This is

very different from the IL homologue of the PUREX process and implies that the benefits that ILs can bring in terms of distribution ratio depend on the choice of the extractant.

The so called task-specific ionic liquids (TSILs) incorporate in their cations [20] and/or anions [21] a metallocomplexing fragment and may be used as a replacement of the usual molecular extracting agents. This application is considered to be a further development in the evolution of IL-based metal extraction and separation strategy [22] and several papers have highlighted the benefits that TSILs bring to that field [23-25]. In particular, the extraction properties of trialkylphosphate derivatives of tetraalkylammonium cations bearing  $Tf_2N^-$  as a counter ion were reported. Such TSILs achieved distribution ratios for U(VI) two orders of magnitude higher than TBP in [Me<sub>3</sub>BuN][Tf<sub>2</sub>N] IL under the conditions of the PUREX process [26]. In the particular case of a TRUEX surrogate, to the best of our knowledge, only one study has appeared with a specific TSIL bearing the CMPO pattern, dissolved in [C<sub>4</sub>mim][Tf<sub>2</sub>N] and in the absence of TBP [27]. However, comparisons with the traditional TRUEX extraction values are difficult because the TSIL-CMPO concentration is different  $(0.1 \text{ mol} \cdot L^{-1})$ . Another functionalized CMPO ionic liquid (based on a [C14mim][PF6] pattern) was used by Turanov et al. [28] to extract uranium(VI) and Ln(III) in dichloroethane. In this case, the TSIL-CMPO was more efficient than CMPO, but to the detriment of the U/Eu selectivity.

As a conclusion of this brief literature review (see Table 1 for references and distribution ratios, chemical conditions and other information of relevance), it appears that the IL choice is also an important parameter. Beneficial aspects of the use of ILs (either as solvent or extractants) include higher distribution ratios, possibly at lower extractant concentration, changes in the acid concentration for maximizing the distribution ratio and reducting the number of additives.

In order to bring further insights into this question, we have been searching for an IL-based system capable of valuable U, Eu and Am extraction performances depending on acidic conditions. To this aim, and on the basis of the literature review discussed above, we focused on the CMPO related ILs and have synthesized a new CMPO based task-specific IL {1-[3-[2-(octylphenylphosphoryl)acetamido]propyl]-3-methyl-1H-imidazol-3-ium bis(trifluoromethane) sulfonimide, hereafter denoted OctPh-CMPO-IL} and tested its extraction ability towards U(VI), Am(III) and Eu(III) in [C<sub>4</sub>mim][Tf<sub>2</sub>N]. The change in the nature of the metal and hence in ionic charge is expected to have important effects on their complexation in the IL phase [29] and on the extraction efficiency of the OctPh-CMPO-IL moiety. To gain more insights into the role of acid in the separation, we have also investigated a change in the aqueous phase composition, by use of either nitric or perchloric acid. Such a change is not trivial as it induces dramatic variations of the complexation constants between the metallic ion and the counter-anion of the acid in the aqueous phase [30], differences in the mutual solubilities of water, IL and acid [31], and finally possible changes of the complexation ability in the IL phase [32, 33].

#### 2 Experimental

#### 2.1 Chemicals

The ionic liquids 1-methyl-3-butylimidazolium bis(trifluoromethylsulfonyl)imide,  $[C_4mim][Tf_2N]$  (99.5% purity), and 1-methyl-3-butylimidazolium chloride,  $[C_4mim][Cl]$ 

Ligand	Extracting system	$D_{\mathrm{U}}$	$D_{\rm Am}$	$D_{\rm Eu}$	SF U/Eu	References
СМРО	$0.2 \text{ mol} \cdot \text{L}^{-1} \text{ CMPO} + 1.2 \text{ mol} \cdot \text{L}^{-1}$ TBP/dodecane	150	15			Mathur et al. [46]
			22.6	15		Rout et al. [17, 18]
				100		Sengupta et al. [51]
	HCl 3 mol·L <sup>-1</sup> //0.2 mol·L <sup>-1</sup> CMPO + 1.2 mol·L <sup>-1</sup> TBP/dodecane		0			Sengupta et al. [52]
	$0.2 \text{ mol} \cdot \text{L}^{-1} \text{ CMPO} + 10\%$ isodecanol/dodecane	20	6		3.3	Sengupta et al. [53]
	$0.05 \text{ mol} \cdot \text{L}^{-1}$ CMPO/dichloroethane	72		0.44	164	Turanov et al. [28]
	0.05 mol·L <sup>-1</sup> CMPO/[C <sub>4</sub> mim][Tf <sub>2</sub> N]		643			Rout et al. [17]
	$0.1 \text{ mol} \cdot L^{-1} \text{ CMPO/}[C_4 \text{mim}][Tf_2 N]$		364	172	0.3	Mohapatra et al. [27]
	0.2 mol·L <sup>-1</sup> CMPO/[C <sub>4</sub> mim][Tf <sub>2</sub> N]			1142		Rout et al. [18]
	$0.005 \text{ mol} \cdot \text{L}^{-1} \text{ CMPO/}[C_4 \text{mim}][\text{Tf}_2 \text{N}]$	0.3				Sun et al. [19]
	0.03 mol·L <sup>-1</sup> CMPO/[C <sub>4</sub> mim][Tf <sub>2</sub> N]	30				Sun et al. [19]
	$0.2 \text{ mol} \cdot \text{L}^{-1} \text{ CMPO} + 1.2 \text{ mol} \cdot \text{L}^{-1} \text{ TBP/} [C_4 \text{mim}][\text{Tf}_2 \text{N}]$		905	352		Rout et al. [17, 18]
	$\begin{array}{l} 0.05 \hspace{0.1cm} \text{mol} \cdot \text{L}^{-1} \hspace{0.1cm} \text{CMPO} \hspace{0.1cm} + \hspace{0.1cm} 1.2 \hspace{0.1cm} \text{mol} \cdot \text{L}^{-1} \hspace{0.1cm} \text{TBP/} \\ [\text{C}_4 \text{mim}][\text{Tf}_2 \text{N}] \end{array}$		27			Rout et al. [17]
	$0.02 \text{ mol}\cdot\text{L}^{-1} \text{ CMPO} + 1.2 \text{ mol}\cdot\text{L}^{-1} \text{ TBP/} [C_4 \text{mim}][\text{Tf}_2\text{N}]$		2.2			Rout et al. [17]
FIL- CMPO	$0.1 \text{ mol} \cdot \text{L}^{-1} \text{ TSIL-CMPO/[C_4 mim][Tf_2N]}$	26.5	42	30	0.9	Mohapatra et al. [27]
	$0.05 \text{ mol} \cdot \text{L}^{-1}$ TSIL-CMPO/dichloroethane	33		1.4	23.4	Turanov et al. [28]
	0.01 mol·L <sup>-1</sup> OctPh-CMPO-IL/[C <sub>4</sub> mim][Tf <sub>2</sub> N]	70	0.18	0.18	390	This work
	$\begin{array}{l} HClO_4 \ 3 \ mol \cdot L^{-1} / 0.01 \ mol \cdot L^{-1} \ OctPh-\\ CMPO-IL/[C_4mim][Tf_2N] \end{array}$	120		0.7	171	This work

Table 1 Literature data on the extraction of U(VI), Am(III) and Eu(III) using CMPO or FIL-CMPO extractants

Data are given for 3 mol·L<sup>-1</sup> HNO<sub>3</sub> aqueous phase, unless specified (SF = separation factor)

(98% mass purity), were purchased from Solvionic (France). Nitric and perchloric acids were from Merck and Prolabo, respectively, and are of analytical grade.

CMPO (octyl(phenyl)-*N*,*N*-diisobutylcarbamoylmethyl phosphine oxide) (98% purity) was purchased from Chemos GmbH (Germany). Dihydrated sodium citrate (99%) was purchased from Merck, and sodium trifuoroacetate (98%) was obtained from Alfa Aesar.

Uranium was introduced as either its  $UO_2(NO_3)_2 \cdot 6H_2O$  or  $UO_2(Tf_2N)_2$  salt,  $(Tf_2N^-$  stands for  $(CF_3SO_2)_2N^-$ ), with initial aqueous concentration  $1.2 \times 10^{-5} \text{ mol} \cdot L^{-1}$  (HNO<sub>3</sub>) or  $1.9 \times 10^{-5} \text{ mol} \cdot L^{-1}$  (HClO<sub>4</sub>). Similarly, europium was introduced as its Eu(III) nitrate/ $Tf_2N^-$  salt, at an initial concentration of  $5.4 \times 10^{-5} \text{ mol} \cdot L^{-1}$  (HNO<sub>3</sub>) or  $3.5 \times 10^{-5} \text{ mol} \cdot L^{-1}$  (HClO<sub>4</sub>). The <sup>241</sup>Am(III) solution was prepared from an acidic aqueous solution [HNO<sub>3</sub>] = 1 mol \cdot L^{-1}, the final Am(III) concentration was about  $10^{-7} \text{ mol} \cdot L^{-1}$ . Owing to

the very high nitrate concentration in the Am(III) stock solution, it is not possible to prepare any Am(III) aqueous phase without a large  $NO_3^-/Am(III)$  ratio, therefore no study could be made in perchloric acid solution free of nitrate ions.

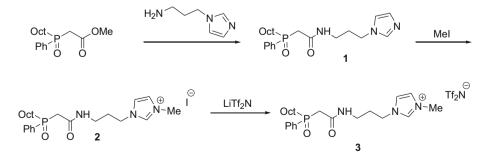
#### 2.2 Synthesis of OctPh-CMPO Ionic Liquid

The procedure for the synthesis of the OctPh-CMPO ionic liquid, further denoted as OctPh-CMPO-IL, and the structure of the precursors are summarized in Scheme 1. Briefly, the key substance 2-(octylphenylphosphinyl)-*N*-[3-(1H-imidazol-1-yl)propyl]-acetamide 1 was obtained through acylation of 1H-imidazol-1-propylamine with the methyl ester of (octylphenylphosphinyl) acetic acid (ratio of reagents 1:2, 105 °C, 72 h, vacuum sealed ampoule). Then imidazole **1** was methylated with iodomethane (reagents ratio 1:1.5 in dichloromethane solution, room temperature, 12 h). Thus, iodide of octylphenyl-*N*-[(3-1H-methylimidazoliumpropyl)]carbamoylmethylphosphine oxide **2** was obtained in quantitative yield. The corresponding OctPh-CMPO-IL **3** (yield 70%) was synthesized by reacting **2** with LiTf<sub>2</sub>N in aqueous solution followed by extraction with chloroform.

<sup>1</sup>H NMR spectra were recorded using a Bruker AC-300 spectrometer, <sup>31</sup>P NMR was recorded using a Bruker Avance series 400 MHz spectrometer.

#### 2.2.1 2-(Octylphenylphosphinyl)-N-[3-(1H-imidazol-1-yl)propyl]-acetamide 1

A mixture of 2-(octylphenylphosphinyl)-acetic acid methyl ester (10 g, 0.0322 mol) and 1H-imidazol-1-propylamine (7.7 mL, 0.0644 mol) was heated in a closed Pyrex ampule at 105 °C for 72 h. The ampule was opened and the solvent was removed under vacuum. The viscous yellow residue was recrystallized from hexane to give the amide as a white solid, m.p. 47–49 °C (yield 10 g, 77.5%). <sup>31</sup>P NMR (400.131 MHz, CDCl<sub>3</sub>):  $\delta$  38.19; <sup>1</sup>H NMR (300.130 MHz, CDCl<sub>3</sub>):  $\delta$  0.84 (t, 3H, <sup>3</sup>J<sub>H-H</sub> = 7.0 Hz, CH<sub>3</sub>), 1.21–1.61 (m, 12H, CH<sub>2</sub>), 1.83 (q, 2H, <sup>3</sup>J<sub>H-H</sub> = 6.6 Hz CH<sub>2</sub>–CH<sub>2</sub>–NHC(O)), 1.87–2.18 (m, 2H, P–CH<sub>2</sub>–CH<sub>2</sub>), 3.11 (d, 2H, PCH<sub>2</sub>, <sup>2</sup>J<sub>P-H</sub> = 12.1 Hz); 3.29 (qv, 2H, <sup>3</sup>J<sub>H-H</sub> = 6.4 Hz, CH<sub>2</sub>–NH–C(O)), 3.84 (t, 2H, J 7.15 Hz, CH<sub>2</sub>–CH<sub>2</sub>–CH<sub>2</sub>–NHC(O)), 6.87 (s, 1H, C<sup>5</sup>H in Im); 6.91 (s, 1H, C<sup>4</sup>H in Im); 7.03 (s, 1H, NH); 7.45 (s, 1H, N=CH–N); 7.47–7.77 (m, 5H, C<sub>6</sub>H<sub>5</sub>P).



Scheme 1 Synthesis of OctPh-CMPO-IL

#### 2.2.2 1-[3-[2-(Octylphenylphosphoryl)acetamido]propyl]-3-methyl-1H-imidazol-3ium bis(trifluoromethane)sulfonimide 3

To a solution of 2-(octylphenylphosphinyl)-N-[3-(1H-imidazol-1-yl)propyl]-acetamide **1** (3.5 g, 8.67 mmol) in dichloromethane (20 mL) the iodomethane (1.85 g, 0.013 mol) was added at room temperature. The mixture was stirred at room temperature for 12 h. Then the volatile compounds were evaporated under vacuum and the resulting oil was washed with dry Et<sub>2</sub>O (twice, 15 mL). The residual ether was removed under reduced pressure. The viscous compound **2** (yield 4.73 g, 100%) was used for the next stage without purification.

To a solution of imidazolium iodide **2** (4.73 g, 8.67 mmol) in water (50 mL) at room temperature was added the lithium bis(trifluoromethane)sulfonamide salt (3.75 g, 13 mmol). The mixture was stirred at room temperature for 12 h. The product was extracted with dichloromethane (twice, 100 mL), the extract was washed with water (7 times, 50 mL), dried with sodium sulfate and evaporated under vacuum. The resulting ionic liquid **3** (oil) was dried in high vacuum to give 4.36 g (yield 72%). <sup>31</sup>P NMR (400.1316 MHz, CDCl3):  $\delta$  39.23; <sup>1</sup>H NMR (300.130 MHz, CDCl<sub>3</sub>); <sup>1</sup>H NMR (300.130 MHz, CDCl<sub>3</sub>):  $\delta$  0.79 (t, 3H, <sup>3</sup>J<sub>H-H</sub> = 7.0 Hz, CH<sub>3</sub>), 1.07–1.40 (m, 12H, CH<sub>2</sub>), 1.40–1.51 (m, 2H, P–CH<sub>2</sub>–CH<sub>2</sub>), 1.91 (m, 2H, CH<sub>2</sub>–CH<sub>2</sub>–NHC(O), <sup>3</sup>J<sub>H-H</sub> = 6.6 Hz), 3.06 (m, 2H, <sup>3</sup>J<sub>H-H</sub> = 6.4 Hz, CH<sub>2</sub>–CH<sub>2</sub>–NH–C(O)), 3.11 (d, 2H, PCH2, <sup>2</sup>J<sub>P–H</sub> = 12.1 Hz) 3.78 (s, 3H, CH<sub>3</sub>-N), 4.04 (m, 2H, CH<sub>2</sub>–CH<sub>2</sub>–CH2–NHC(O)), 7.21 (s, 1H, C<sub>5</sub>H in Im); 7.35 (s, 1H, C<sub>4</sub>H in Im); 7.42 (s, 1H, NH); 7.33–7.53 (m, 3H, *m* and *p*-C<sub>6</sub>H<sub>5</sub>P); 7.56–7.68 (m, 2H, *o*-C<sub>6</sub>H<sub>5</sub>P), 8.92 (s, 1H, N=CH–N).

#### 2.3 Sample Preparation for Extraction Experiments

All aqueous solutions were prepared with ultra-pure water ( $\omega = 18 \text{ M}\Omega \cdot \text{cm}$ ). The IL was carefully dried under reduced pressure before sample preparation following a previously published procedure [34]. The OctPh-CMPO ionic liquid was introduced by weight, at a concentration of 0.013 mol·L<sup>-1</sup> (extraction curves) or 0.00614 mol·L<sup>-1</sup> (addition of [C<sub>4</sub>mim][Cl]). Samples were stirred overnight to insure complete dissolution of the compound.

#### 2.4 Extraction as a Function of Initial Acid Concentration

All extraction experiments have been performed at  $t = (22 \pm 2)$  °C. Equal volumes of IL and aqueous phases were first pre-equilibrated by mechanical shaking for 3 h. Then an aliquot of the metal stock solution was added. Mechanical shaking was then applied for an additional 3 h, and finally samples were centrifuged before phase separation. Kinetics experiments were made at three different acidities in HNO<sub>3</sub> that showed that the equilibrium was reached for a 3-h contact time (see Supplementary Material Fig. S1).

The uranium and europium distribution ratio,  $D_U$  and  $D_{Eu}$ , were measured by ICP-MS determination of the metal amount in the aqueous phase prior and after the extraction protocol. Then,  $D_M$  was calculated on the basis of:

$$D_{\rm M} = \frac{\left[\mathrm{M}\right]_{\rm aq,init} - \left[\mathrm{M}\right]_{\rm aq,eq}}{\left[\mathrm{M}\right]_{\rm aq,eq}} \tag{1}$$

In this case, the experimental uncertainty on D values amounts to ca. 5%.

For the determination of the americium distribution ratio,  $D_{Am}$ ,  $\gamma$ -counting was performed using a Eurisis high purity germanium detector equipped with the ITech Instruments InterWinner 6.0 software. The  $\gamma$ -line at 59.5 keV was examined for <sup>241</sup>Am. Both aqueous and IL phases were measured. The peak surface ratio readily gives the distribution ratio. Owing to auto-absorption of photons below 100 keV, especially in the IL phases, the uncertainty on  $D_{\rm Am}$  is equal to ca. 15%.

#### 2.5 Extraction at Fixed Initial Acidity and as a Function of [C<sub>4</sub>mim][Cl]

 $D_{\rm U}$  was measured as a function of the aqueous initial concentration of [C<sub>4</sub>mim][Cl] at two nitric acid concentrations, 0.3 and 2.24 mol·L<sup>-1</sup>. The initial uranium concentrations were respectively  $5.9 \times 10^{-5}$  and  $4.6 \times 10^{-5}$  mol·L<sup>-1</sup>, while the OctPh-CMPO-IL concentration was held to 0.006 mol·L<sup>-1</sup>.

#### 2.6 EXAFS and UV–Visible Spectroscopy Measurements

Spectroscopic measurements were made on the ionic liquid phases obtained by liquid– liquid extraction of uranium(VI) following the previous protocol. Due to the technical detection limit, the initial uranium concentration was held at  $0.006 \text{ mol} \cdot \text{L}^{-1}$ . As a consequence, the OctPh-CMPO-IL concentration was held at  $0.26 \text{ mol} \cdot \text{L}^{-1}$ . The acidity of the aqueous phases was chosen as representative from the extraction curve, 1 and 6 mol $\cdot \text{L}^{-1}$ HClO<sub>4</sub> or 6 mol $\cdot \text{L}^{-1}$  HNO<sub>3</sub>.

EXAFS measurements were carried out at the ROBL beamline, ESRF (Grenoble, France) at ambient temperature (19 °C), using a double crystal Si(111) monochromator. Analysis were made at the uranium  $L_{III}$  (17,166 eV) edge in the fluorescence mode using a 13-element germanium detector. The monochromator energy was calibrated with an yttrium metal foil (17,038 eV). Data were extracted using ATHENA software [35] and their analysis was carried out with the FEFFIT code [36], using phase and backscattering amplitude functions generated with the FEFF 8.1 code [37]. Fits of the Fourier transform (FT)  $k^3$ -weighted EXAFS data to the EXAFS equation were performed in the *R*-space between 1 and 4 Å. The *k*-range used was 3.0–15 Å<sup>-1</sup>. The amplitude reduction factor ( $S_0^2$ ) was held constant at 1 for all fits. The shift in the threshold energy ( $E_0$ ) was allowed to vary as a global parameter for all atoms. In all fits, the coordination number of the uranyl axial oxygen atoms ( $O_{ax}$ ) was held constant at two. The multiple scattering paths of the axial oxygens were included in the fit by constraining its effective path-length to twice the values of the corresponding U –  $O_{ax}$  distance.

After EXAFS, the three samples were analyzed by UV–Vis spectroscopy at room temperature (19 °C), with a Varian Cary 100 spectrophotometer using a quartz cell (optical path length 1 cm) and pure  $[C_4mim][Tf_2N]$  as reference.

#### 2.7 Other Measurements

Acid concentration was determined in the aqueous phase by classical titration procedures (Schott, Titroline). Uncertainty is equal to 1%.

The  $Tf_2N^-$  and  $C_4mim^+$  concentrations in the aqueous phase (no metallic ion added) as a function of [HNO<sub>3</sub>] and [HClO<sub>4</sub>] was determined by <sup>1</sup>H and <sup>19</sup>F NMR, according to an experimental protocol developed by our group [38]. Uncertainties are in the range of 5% for [Tf<sub>2</sub>N] anions and 10% for imidazolium cations.

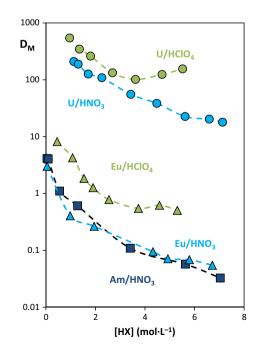
#### **3 Experimental Results**

#### 3.1 Extraction

Figure 1 displays the metal distribution ratios (U, Eu and Am) as a function of the acid (HNO<sub>3</sub> and HClO<sub>4</sub>) concentration in the aqueous phase, for an IL phase composed of 0.01 mol·L<sup>-1</sup> OctPh-CMPO-IL dissolved in [C<sub>4</sub>mim][Tf<sub>2</sub>N] (Table 2). In the absence of extractant, it has been already observed that uranium is not extracted into the [C<sub>4</sub>mim][Tf<sub>2</sub>N] phase, even at the highest HNO<sub>3</sub> concentration [39, 40]. Similarly, we have checked this without extractant: Am(III) and Eu(III) are not extracted in the presence of HNO<sub>3</sub> nor is U(VI) significantly extracted in the presence of HClO<sub>4</sub> (see Fig. S2). Also, one of our previous works showed that Am(III) is not extracted into [C<sub>4</sub>mim][Tf<sub>2</sub>N] from highly acidic HClO<sub>4</sub> aqueous solutions [41]. We assume an identical behavior on that point for Eu(III) and Am(III) and, therefore, we consider the extraction data presented hereafter to be solely due to the presence of the OctPh-CMPO-IL.

All the distribution ratios (U, Eu and Am) display a continuous decrease with concentration of HNO<sub>3</sub>. In contrast, using perchloric acid,  $D_U$  decreases until [HCIO<sub>4</sub>]  $\approx$  3 mol·L<sup>-1</sup> and then increases as a function of acid concentration (boomerang shape) while the  $D_{Eu}$  values level off at high acidity. Similar features of the distribution ratio have already been observed by several groups in many systems: the decrease has been obtained for U(VI)/HNO<sub>3</sub>//Cyanex-272/[C<sub>1</sub>C<sub>10</sub>im][Tf<sub>2</sub>N] [42]; leveling off is found for U(VI)/ HNO<sub>3</sub>//malonamide/[C<sub>4</sub>mim][Tf<sub>2</sub>N] [39] while numerous examples of a boomerang-like behavior can be found in the literature, for example Pu(IV)/HNO<sub>3</sub>//malonamide// [C<sub>4</sub>mim][Tf<sub>2</sub>N] [17] (see [10] for a review of such experimental data). However, the replacement of nitric acid by perchloric acid entails an increase of the distribution ratios for

Fig. 1 Variation of the distribution ratio for the five extraction systems studied in this work. Symbols correspond to experimental data, while dotted lines are guides for the eye:  $[U(VI)] = 1.2 \times 10^{-5} \text{ mol}\cdot\text{L}^{-1}$  (HNO<sub>3</sub>) or  $1.9 \times 10^{-5} \text{ mol}\cdot\text{L}^{-1}$  (HCO<sub>4</sub>), [Eu(III)] =  $5.4 \times 10^{-5}$  mol·L<sup>-1</sup> (HNO<sub>3</sub>) or  $3.5 \times 10^{-5}$  mol·L<sup>-1</sup> (HNO<sub>3</sub>) or  $3.5 \times 10^{-5}$  mol·L<sup>-1</sup> (HCO<sub>4</sub>), [Am(III)] =  $10^{-7} \text{ mol}\cdot\text{L}^{-1}$ , and [OctPh-CMPO-IL] = 0.013 mol·L<sup>-1</sup>



both metallic ions but a degradation of the extraction selectivity between U(VI) and Eu(III) (given in Table 1).

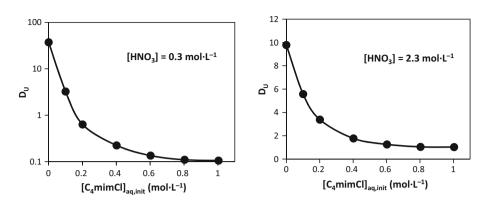
Figure 2 shows the variation of  $D_U$  as a function of the concentration of the [C<sub>4</sub>mim][Cl] salt added initially to the aqueous HNO<sub>3</sub> phase, at two acid concentrations 0.3 and 2.3 mol·L<sup>-1</sup> (Table 3). The presence of IL cations has a dramatic effect on U(VI) extraction which turns out to be negligible for [C<sub>4</sub>mimCl]<sub>aq</sub> > 0.5 mol·L<sup>-1</sup> at both HNO<sub>3</sub> concentrations. These results show that the IL cations play a role in the extraction mechanism and one can expect that uranium extraction is performed in the OctPh-CMPO-IL/[C<sub>4</sub>mim][Tf<sub>2</sub>N] phase via a cation exchange mechanism over the whole HNO<sub>3</sub> concentration range.

#### **3.2 EXAFS and UV–Visible Spectroscopy Characterization of the U(VI)** Extracted Species

In the case of uranium, the shape of the extraction curve (Fig. 1) depends on the nature of the mineral acid comprising the aqueous phase. We would therefore expect different extraction mechanisms in HNO3 and in HClO4, and maybe, different kinds of extracted species. Thus, we have investigated, by EXAFS and UV-Vis spectroscopy, the structure of the uranium complexes extracted by OctPh-CMPO-IL in an IL phase from each acidic aqueous phase. The UV–Vis spectra of the IL phase after extraction from 1 mol  $L^{-1}$  $HClO_4$ , 6 mol·L<sup>-1</sup> HClO<sub>4</sub> or 6 mol·L<sup>-1</sup> HNO<sub>3</sub> are displayed in Fig. 3. All the spectra have the same shape, which indicates that the uranium speciation is identical in the 3 samples. EXAFS spectra of the same samples are shown in Fig. 4 and the fit results are given in Table 4. They are in agreement with the UV-Vis results, as they show that the uranium(VI) coordination sphere is identical in all cases. The three P atoms observed in the U(VI) coordination sphere are ascribed to the presence of the cation OctPh-CMPO-IL, which is the only entity in our systems bearing a P atom. It results in the formation of a cluster [UO2(OctPh-CMPO-IL)3]. Note that EXAFS measurements do not allow detection of moieties (like acid or IL anions) that would be present in the U(VI) outer sphere, so that the overall charge and stoichiometry of the final extracted species cannot be determined.

$[HNO_3] (mol \cdot L^{-1})$	$D_{\mathrm{U}}$	$[HNO_3] \\ (mol \cdot L^{-1})$	$D_{\mathrm{Eu}}$	$[HNO_3] \\ (mol \cdot L^{-1})$	$D_{\mathrm{Am}}$	$\begin{matrix} [HClO_4] \\ (mol \cdot L^{-1}) \end{matrix}$	$D_{\mathrm{U}}$	$\begin{array}{c} [\text{HClO}_4] \\ (\text{mol}{\cdot}\text{L}^{-1}) \end{array}$	$D_{\mathrm{Eu}}$
1.13	209	0.05	2.99	0.05	4.1	0.96	542	0.45	8.1
1.30	188	0.98	0.40	0.10	4.0	1.35	345	1.08	4.2
1.71	126	1.94	0.26	0.55	1.1	1.80	260	1.54	1.8
2.26	108	4.32	0.09	1.28	0.60	2.69	132	1.90	1.2
3.43	55	4.92	0.07	3.41	0.11	3.61	101	2.54	0.7
4.48	38	5.79	0.07	5.64	0.06	4.68	123	3.73	0.5
5.62	22	6.72	0.05	7.04	0.03	5.52	155	4.58	0.6
6.60	20							5.30	0.5
7.13	18								

 Table 2
 Variation of the distribution ratio for the five extraction systems studied in this work; data are displayed in Fig. 1



**Fig. 2** Variation of the uranium distribution ratio as a function of the aqueous  $C_4$ mimCl concentration, for  $[HNO_3] = 0.3 \text{ mol}\cdot\text{L}^{-1}$  and  $[HNO_3] = 2.3 \text{ mol}\cdot\text{L}^{-1}$ . Left hand figure:  $[U(VI)] = 5.9 \times 10^{-5} \text{ mol}\cdot\text{L}^{-1}$ ,  $[HNO_3] = 0.3 \text{ mol}\cdot\text{L}^{-1}$ , and  $[OctPh-CMPO-IL] = 6.14 \text{ mmol}\cdot\text{L}^{-1}$ ; right hand figure:  $[U(VI)] = 4.567 \times 10^{-5} \text{ mol}\cdot\text{L}^{-1}$ ,  $[HNO_3] = 2.245 \text{ mol}\cdot\text{L}^{-1}$ , and  $[OctPh-CMPO-IL] = 6.14 \text{ mmol}\cdot\text{L}^{-1}$ 

**Table 3** Variation of the uranium distribution ratio as a function of the  $C_4$ mimCl aqueous concentration, for [HNO<sub>3</sub>] = 0.3 mol·L<sup>-1</sup> and [HNO<sub>3</sub>] = 2.3 mol·L<sup>-1</sup>

$[\text{HNO}_3] = 0.3 \text{ mol} \cdot \text{L}^{-1}$	$\begin{array}{c} [C_1C_4mimCl] \\ (mol\cdot L^{-1}) \end{array}$	D	$[HNO_3] = 2.3 \text{ mol} \cdot \text{L}^{-1}$	$\begin{array}{c} [C_1 C_4 mimCl] \\ (mol \cdot L^{-1}) \end{array}$	D
	1.0040	0.10		1.0040	1.03
	0.8032	0.11		0.8032	1.05
	0.6024	0.131		0.6024	1.26
	0.4016	0.221		0.4016	1.77
	0.2008	0.631		0.2008	3.38
	0.1004	3.23		0.1004	5.57
	0	37.20		0	9.78

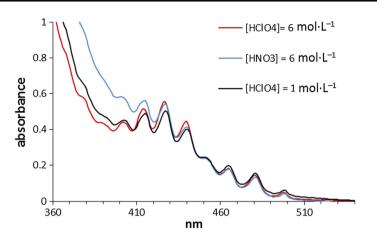
Data are displayed in Fig. 2

#### 3.3 Final Acid and IL Ions Concentrations

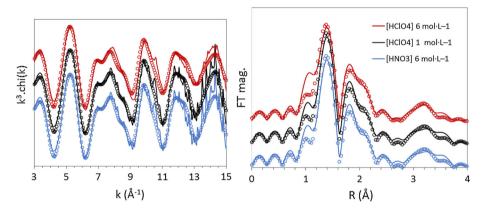
We have checked the equilibrium IL ion concentrations in the aqueous phase and the proton concentration in the IL phase, as a function of the acid nature and concentration.

It is known that CMPO extracts nitric acid in molecular solvents such as CMPO·HNO<sub>3</sub> or CMPO(HNO<sub>3</sub>)<sub>2</sub> [43]. In our case, the presence of 13 mmol·L<sup>-1</sup> of CMPO or OctPh-CMPO-IL in the IL phase (Fig. 5) does not change the acid uptake as compared to that in the absence of ligand. This is most probably due to the low concentration of ligand used in this work. This also shows that the ligand protonation, if any, is not measurable under our experimental conditions. More precisely, the measurement of the proton uptake by the IL phase as a function of the ligand concentration (comparison between OctPh-CMPO-IL and CMPO), for HNO<sub>3</sub> = 0.2 mol·L<sup>-1</sup> (Fig. S3) shows that in the range of ligand concentration used in our work (< 0.03 mol·L<sup>-1</sup>), the protonation of OctPh-CMPO-IL is similar to that of CMPO and remains negligible.

Figure 6 shows the  $C_4$ mim<sup>+</sup> and  $Tf_2N^-$  ions concentrations in the aqueous phase at equilibrium as a function of the acid's nature and initial concentration, in the presence of



**Fig. 3** UV–vis spectra of IL phases of U(VI)/HX//OctPh-CMPO-IL/[ $C_4$ mim][Tf<sub>2</sub>N], HX being 6 mol·L<sup>-1</sup> HNO<sub>3</sub> or 1 mol·L<sup>-1</sup> and 6 mol·L<sup>-1</sup> HClO<sub>4</sub>. Samples were also analyzed by EXAFS



**Fig. 4** Uranium  $L_3$  edge EXAFS spectra (left) and their corresponding Fourier transforms (right) of the three samples obtained by extraction with OctPh-CMPO-IL in [C<sub>4</sub>mim][Tf<sub>2</sub>N] from HNO<sub>3</sub> or HClO<sub>4</sub> aqueous phases. Lines represent data and dots represent fits. For sake of clarity, spectra are shifted along the y-axis

13 mmol·L<sup>-1</sup> of ligand. Note that these experiments were made using CMPO, and as the cation of the OctPh-CMPO-IL is bulky and contains a rather hydrophobic part, we expect similar results for OctPh-CMPO-IL. The fact that the cation and IL anion solubilities are not equal has already been observed in different systems [38, 44] and has been discussed in detail [45].

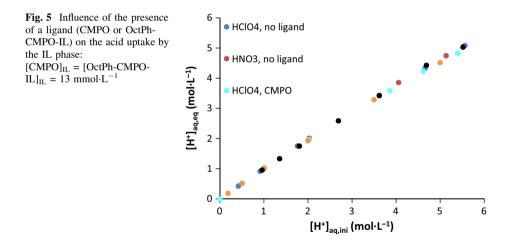
#### 4 Discussion

First, our study shows that the extraction of uranium(VI) is larger than the extraction of Am(III) and Eu(III) using OctPh-CMPO-IL in  $[C_4mim][Tf_2N]$ , no matter the acid and concentration range (see Fig. 1). This tendency is in line with observations made in the classical CMPO + TBP/dodecane system [46] (see Table 1 for values at 3 mol·L<sup>-1</sup>

Aqueous phase composition	Path	Ν	R (Å)	$\sigma^2~({\AA}^2)$	$E_0$ (eV)	$\mathbf{R}_{\mathrm{factor}}$	System
$[HNO_3] = 6 \text{ mol} \cdot L^{-1}$	O <sub>ax</sub>	2*	1.77	0.001	4.3	0.03	[UO <sub>2</sub> (OctPh-CMPO-IL) <sub>3</sub> ]
	O <sub>eq</sub>	5.8	2.39	0.009			
	С	2.9	3.52	0.002			
	Р	2.9	3.61	0.008			
$[\text{HClO}_4] = 1 \text{ mol} \cdot \text{L}^{-1}$	O <sub>ax</sub>	2*	1.77	0.002	4.4	0.03	[UO <sub>2</sub> (OctPh-CMPO-IL) <sub>3</sub> ]
	O <sub>eq</sub>	6.0	2.39	0.009			
	С	3.0	3.51	0.003			
	Р	3.0	3.60	0.008			
$[\text{HClO}_4] = 6 \text{ mol} \cdot \text{L}^{-1}$	O <sub>ax</sub>	2*	1.78	0.002	3.4	0.03	[UO <sub>2</sub> (OctPh-CMPO-IL) <sub>3</sub> ]
	O <sub>eq</sub>	6.1	2.40	0.009			
	С	3.0	3.49	0.004			
	Р	3.0	3.64	0.009			

**Table 4** EXAFS fit results, *N* being the coordination number, *R* the interatomic distance and  $\sigma^2$  the Debye–Waller factor

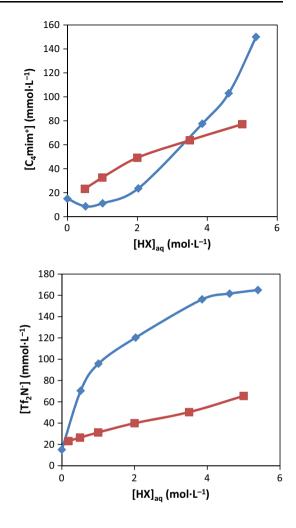
The \* indicates parameters fixed during the fit.  $E_0$  is the shift in energy and  $R_{factor}$  indicates the goodness of the fit according to [36]:  $N \pm 20\%$ ,  $R \pm 0.01$  Å,  $\sigma^2 \pm 10^{-3}$  Å<sup>2</sup>



HNO<sub>3</sub>), and this was explained on the basis of the effective charge of ions (+ 3 for Am and Eu, + 3.2 for U(VI)). Mohapatra et al. [27] observed the opposite trend in CMPO/  $[C_4mim][Tf_2N]$  and in a TSIL-CMPO/ $[C_4mim][Tf_2N]$  mixture, where the TSIL was composed of a  $C_1C_{12}mim^+$  cation functionalized with a CMPO function and a  $Tf_2N^-$  counter-anion. According to these authors, both CMPO and their TSIL-CMPO diluted in  $[C_4mim][Tf_2N]$  lead to lower  $D_U$  values as compared to  $D_{Am}$  and  $D_{Eu}$  (HNO<sub>3</sub> up to 3 mol· $L^{-1}$ ).

Second, the general trend as HNO<sub>3</sub> increases is a decrease in  $D_{\rm U}$ ,  $D_{\rm Am}$  and  $D_{\rm Eu}$  values using our extractant, while in 0.2 mol·L<sup>-1</sup> CMPO + 1.2 mol·L<sup>-1</sup> TBP/dodecane,  $D_{\rm U}$ steadily increases while  $D_{\rm Am}$  increases up to ca. 1.5 mol·L<sup>-1</sup> and slightly decreases above 1.5 mol·L<sup>-1</sup> HNO<sub>3</sub> [47].

Fig. 6 Concentrations of the IL ions  $C_4 mim^+$ , (top) and  $Tf_2N^-$ (bottom) in acidic solutions: results fpr HNO<sub>3</sub> in red and HClO<sub>4</sub> in blue. Ligand concentration: 13 mmol·L<sup>-1</sup> (CMPO)



Third, at 3 mol·L<sup>-1</sup> acid, the  $D_U$  value we obtained is two orders of magnitude lower than the  $D_U$  value of the traditional TRUEX system (0.2 mol·L<sup>-1</sup> CMPO + 1.2 mol·L<sup>-1</sup> TBP/dodecane) [47] but the extractant concentration is ca. 15 times lower in our case, and we did not use TBP. Furthermore, the U/Eu selectivity we obtain is far larger than the one reached with extraction systems using molecular solvents or IL.

The nature of the acid ( $HNO_3$  or  $HCIO_4$ ) composing the aqueous phase has a direct impact on the distribution ratios and on the extraction selectivity between U(VI) and Eu(III)/Am(III). Moreover, in our system, the shape of the U(VI) extraction curve is different between the two acids. So the acid, and more specifically the acid anion, must play a role in the ion's separation.

Obviously, the extraction features in our system are very different from that of  $(0.2 \text{ mol} \cdot \text{L}^{-1} \text{ CMPO} + 1.2 \text{ mol} \cdot \text{L}^{-1} \text{ TBP/dodecane})$  and of most of the other systems studied so far with ILs, if not for all.

We now consider the possible stoichiometries of the U(VI) extracted species in HNO<sub>3</sub> medium in order to get some insights into the extraction mechanism. On the basis of data

displayed in Figs. 3, 4 and Table 4, the extracted uranium species are identical in  $6 \text{ mol} \text{ L}^{-1} \text{ HNO}_3$  and  $\text{HClO}_4$  (1 mol  $\text{L}^{-1}$  and 6 mol  $\text{L}^{-1}$ ) and are thus ascribed to [UO<sub>2</sub>(OctPh-CMPO-IL)<sub>3</sub>]. Written as such on purpose, the charge of this entity is not specified because, as pointed above, EXAFS and UV-Vis are not sensitive to the outer coordination spheres that may contain the ions responsible for the entity's charge. Anyhow, the extracted species does not contain  $NO_3^-$  or  $ClO_4^-$  in its first coordination sphere. This has already been observed for several U(VI) extracted species in IL-based extraction systems, such as TBP/[C4mim][Tf2N] [15] and CMPO/[C4mim][Tf2N] [48]. In the case of HClO<sub>4</sub>, this is in line with the non-complexing ability of  $ClO_4^-$  towards U(VI) [49]. In the case of HNO<sub>3</sub>, in contrast, the aqueous speciation of uranium is well documented with evidence for the formation of two nitrato-complexes  $UO_2(NO_3)^+$  and  $UO_2(NO_3)_2$  [50]. Consequently, we can imagine two possibilities: either  $UO_2(NO_3)^+$  and  $UO_2(NO_3)_2$  are extracted but the OctPh-CMPO-IL ligand expels the nitrate moieties from the first coordination sphere or only  $UO_2^{2+}$  is extracted. In both cases, the TSIL-CMPO fills the first coordination sphere totally. We consider the second possibility to be more probable because extraction of nitrato complexes would involve an increase in D as a function of HNO<sub>3</sub>, which is not experimentally observed. Conversely, the hypothesis of  $UO_2^{2+}$  as the unique extracted species is in line with a decrease in *D* as HNO<sub>3</sub> increases: as the nitrato complexes are formed, extraction is diminished. Finally, the addition of the C<sub>4</sub>mim<sup>+</sup> cation in the aqueous phase through the dissolution of  $[C_4 mim][Cl]$  induces a decrease in the  $D_U$ values (see Fig. 2), at high and low nitric acid concentration, which is indicative of a cation exchange mechanism.

The trend observed for U(VI) is identical to those for Am(III) and Eu(III), that is, a decrease of extraction as the HNO<sub>3</sub> concentration increases. It seems thus reasonable to conclude that nitrate ions do not directly bind to Am(III) and Eu(III) and that these trivalent species are also extracted in a cationic form  $[M(OctPh-CMPO-IL)_4]^{3+}$  {Ln(III) and An(III) coordination sphere can be filled with 8 or 9 atoms}.

The data in HClO<sub>4</sub> medium appear to contrast with the HNO<sub>3</sub> case at first sight. Actually, neither the decrease in  $D_U$  as a function of HClO<sub>4</sub> in the range 0–3.8 mol·L<sup>-1</sup> nor the increase in  $D_U$  above HClO<sub>4</sub> = 3.8 mol·L<sup>-1</sup> can be ascribed to aqueous complexation because no perchlorate–U(VI) complexes are known in this range of acid concentration [49]. A qualitative explanation has thus to be found in another specific behavior of the perchloric acid system. According to Fig. 5, the H<sup>+</sup> equilibrium concentration is not modified as a function of the acid or the presence of ligand so this is not a clue to the origin of the boomerang shape of the  $D_U$  with variation in HClO<sub>4</sub> concentration. The data in Fig. 6 show that the IL cation and anion solubilities in water are very different between the HNO<sub>3</sub> and HClO<sub>4</sub> media. Moreover, for the HClO<sub>4</sub> medium, the Tf<sub>2</sub>N<sup>-</sup> solubility displays a plateau above ca. 3.8 mol·L<sup>-1</sup>, and thus correlates with the change in curvature of the variation of  $D_U$ . So this is probably the parameter governing the  $D_U$  variations although we are not able to give a quantitative analysis.

On a wider perspective, the ligand we developed displays quite interesting features. Used at a concentration of only 13 mmol·L<sup>-1</sup>, Eu(III) and Am(III) remain in the aqueous phase at HNO<sub>3</sub> = 4 mol·L<sup>-1</sup> while uranyl is extracted with a  $D_{\rm U} \approx 46$ . This extraction ratio compares favorably with the one obtained for the "Purex type" system 1.1 mol·L<sup>-1</sup> TBP/dodecane, showing that our TSIL may be efficient for uranyl/An(III) partitioning.

Am(III), Eu(III) and U(VI) distribution ratios depend directly on the ligand concentration, as a function of [OctPh-CMPO-IL]<sup>3</sup> for U(VI) and [OctPh-CMPO-IL]<sup>4</sup> for Am(III) and Eu(III). So, in the latter case, a slight increase of OctPh-CMPO-IL concentration

would render the extraction of Am(III) and Eu(III) noticeable. The multiplication of the ligand concentration by a factor 5 (i.e., 0.05 mol·L<sup>-1</sup>) would lead to a *D* increase proportional to [ligand]<sup>4</sup>, and thus to  $D_{Am}$  and  $D_{Eu} \sim 100$  at HNO<sub>3</sub> = 3 mol·L<sup>-1</sup>. This is a far better performance than those obtained with other TSIL-CMPOs for a smaller ligand concentration (see Table 1). This opens the road to a new strategy for the sequential separation of U(VII), Am(III) and Eu(III) by using the same organic phases: first, a separation of U(VI) using the OctPh-CMPO–IL at low concentration and second, increasing the OctPh-CMPO–IL concentration. Then, ion back-extraction can be performed by contact with an aqueous solution of [C<sub>4</sub>mim][Cl], an inexpensive IL.

#### 5 Conclusion

Extraction of uranium(VI), europium(III) and americium(III) was studied using a newly synthesized TSIL (OctPh-CMPO-IL) dissolved in the ionic liquid  $[C_4mim][Tf_2N]$ . A small amount of this ligand allows a noticeable extraction of U(VI). The extraction decreases as the acid concentration (HNO<sub>3</sub> or HClO<sub>4</sub>) increases, and the nature of the acid has an influence on the separation factor between U(VI) and Eu(III). Metal ions are extracted via a cation exchange mechanism, the metal ions being extracted as a solvate [M(OctPh-CMPO-IL)<sub>x</sub>]<sup>+a</sup> (x = 3 for U(VI), probably 4 for M(III)). It is proposed that the OctPh-CMPO-IL TSIL may be used for a sequential separation of U(VI) and then of An(III) or Ln(III).

Acknowledgements The financial support of the CNRS/NASU agreement (reference: EDC 25196, Project # 135651) for this work is greatly appreciated. The EXAFS experiments have been supported by the European FP7 TALISMAN project, under contract with the European Commission. We acknowledge the ROBL staff for their assistance during EXAFS measurements. The authors thank Maurice Coppe, Dr. Lionel Allouche and Dr. Bruno Vincent (Institute of Chemistry, University of Strasbourg, France) for the NMR measurements.

#### References

- Horwitz, E.P., Kalina, D.C., Diamond, H., Vandegrift, G.F., Schulz, W.W.: The Truex process: a process for the extraction of the transuranic elements from nitric acid in wastes utilizing modified Purex solvent. Solv. Extr. Ion Exch. 3, 75–109 (1985)
- 2. Wasserscheid, P., Welton, T.: Ionic Liquids in Synthesis. Wiley, Weinheim (2003)
- Bara, J.E., Camper, D.E., Gin, D.L., Noble, R.D.: Room-temperature ionic liquids and composite materials: platform technologies for CO<sub>2</sub> capture. Acc. Chem. Res. 43, 152–159 (2010)
- Zhou, F., Liang, Y.M., Liu, W.M.: Ionic liquid lubricants: designed chemistry for engineering applications. Chem. Soc. Rev. 38, 2590–2599 (2009)
- Moniruzzaman, M., Nakashima, K., Kamiya, N., Goto, M.: Recent advances of enzymatic reactions in ionic liquids. Biochem. Eng. J. 48, 295–314 (2010)
- Kubisa, P.: Ionic liquids as solvents for polymerization processes—progress and challenges. Prog. Polym. Sci. 34, 1333–1347 (2009)
- 7. Stoimenovski, J., Farlane, D.R.M., Bica, K., Rogers, R.D.: Crystalline vs. ionic liquid salt forms of active pharmaceutical ingredients: a position paper. Pharm. Res. 27, 521–526 (2010)
- Stojanovic, A., Keppler, B.K.: Ionic liquids as extracting agents for heavy metals. Sep. Sci. Technol. 47, 189–203 (2012)
- 9. Takao, K., Bell, T.J., Ikeda, Y.: Actinide chemistry in ionic liquids. Inorg. Chem. 52, 3459–3472 (2013)
- Billard, I.: Ionic liquids: new hopes for efficient lanthanide/actinide extraction and separation? In: Bünzli, J.C.G., Percharsky, V.K. (eds.) Handbook on the Physics and Chemistry of Rare Earths, vol. 43. Elsevier, Amsterdam (2013)

- Dai, S., Ju, Y.H., Barnes, C.E.: Solvent extraction of strontium nitrate by a crown ether using roomtemperature ionic liquids. J. Chem. Soc. Dalton Trans. 8, 1201–1202 (1999)
- Mancini, M.V., Spreti, N., Profio, P.D., Germani, R.: Understanding mercury extraction mechanism in ionic liquids. Sep. Purif. Technol. 116, 294–299 (2013)
- 13. Papaiconomou, N., Cointeaux, L., Chainet, E., Lojoiu, C., Billard, I.: Chem. Select. 1, 3892–3900 (2016)
- Dietz, M.L., Stepinski, D.C.: Anion concentration-dependent partitioning mechanism in the extraction of uranium into room-temperature ionic liquids. Talanta 75, 598–603 (2008)
- Gaillard, C., Boltoeva, M., Billard, I., Georg, S., Mazan, V., Ouadi, A., Ternova, D., Hennig, C.: New insights in the extraction mechanism of uranium(VI) by TBP from nitric acid solution into ionic liquid. ChemPhysChem 16, 2653–2662 (2015)
- Bell, J., Ikeda, Y.: The application of novel hydrophobic ionic liquids to the extraction of uranium(VI) from nitric acid medium and a determination of the uranyl complexes formed. Dalton Trans. 40, 10125–10130 (2011)
- Rout, A., Venkatesan, K.A., Srinivasan, T.G., Vasudeva Rao, P.R.: Extraction of americium(III) from nitric acid medium by CMPO-TBP extractants in ionic liquid diluent. Radiochim. Acta 97, 719–725 (2009)
- Rout, A., Venkatesan, K.A., Srinivasan, T.G., Vasudeva Rao, P.R.: Extraction and third phase formation behavior of Eu(III) in CMPO-TBP extractants present in room temperature ionic liquid. Sep. Purif. Technol. 76, 238–243 (2011)
- Sun, T.-X., Shen, X.-H., Chen, Q.-D.: Investigation of selective extraction of UO<sub>2</sub><sup>2+</sup> from aqueous solution by CMPO and TBP in ionic liquids. Acta Phys. Chim. Sin. 31, 32–38 (2015)
- Holbrey, J.D., Turner, M.B., Reichert, W.M., Rogers, R.D.: New ionic liquids containing an appended hydroxyl functionality from the atom-efficient, one-pot reaction of 1-methylimidazole and acid with propylene oxide. Green Chem. 5, 731–736 (2003)
- Kogelnig, D., Stojanovic, A., Galanski, M., Groessl, M., Jirsa, F., Krachler, R., Keppler, B.K.: Greener synthesis of new ammonium ionic liquids and their potential as extracting agents. Tetrahedron Lett. 49, 2782–2785 (2008)
- Mudring, A.-V., Tang, S.: Ionic liquids for lanthanide and actinide chemistry. Eur. J. Inorg. Chem. 18, 2569–2581 (2010)
- Messadi, A., Mohamadou, A., Boudesocque, S., Dupont, L., Guillon, E.: Task-specific ionic liquid with coordinating anion for heavy metal ion extraction: cation exchange versus ion-pair extraction. Sep. Purif. Technol. 107, 172–178 (2013)
- Egorov, V.M., Djigailo, D.I., Momotenko, D.S., Cheryshov, D.V., Torocheshnikova, I.I., Sirnova, S.V., Pletnev, I.V.: Task-specific ionic liquid trioctylmethylammonium salicylate as extraction solvent for transition metal ions. Talanta 80, 1177–1182 (2010)
- Meindersma, G.W., Sanchez, L.M.G., Hansmeier, A.R., Haan, A.B.D.: Application of task-specific ionic liquids for intensified separations. Monatsh. Chem. 138, 1125–1136 (2007)
- Ouadi, A., Klimchuk, O., Gaillard, C., Billard, I.: Solvent extraction of U(VI) by task specific ionic liquids bearing phosphoryl groups. Green Chem. 9, 1160–1162 (2007)
- Mohapatra, P., Kandwal, P., Iqbal, M., Huskens, J., Murali, M.S., Verboom, W.: A novel CMPOfunctionalized task specific ionic liquid: synthesis, extraction and spectroscopic investigations of actinide and lanthanide complexes. Dalton Trans. 42, 4343–4347 (2013)
- Turanov, A.N., Karandashev, V.K., Artyushin, O.I., Sharova, E.V.: Extraction of U(VI), Th(IV) and lanthanides(III) from nitric acid solutions with CMPO-functionalized ionic liquid in molecular diluents. Solv. Extr. Ion Exch. 33, 540–554 (2015)
- Billard, I., Gaillard, C.: Actinide and lanthanide speciation in imidazolium-based ionic liquids. Radiochim. Acta 97, 355–359 (2009)
- Guillaumont, R., Fanghanel, T., Fuger, J., Grenthe, I., Neck, V., Palmer, D.A., Rand, M.H.: Update on the Chemical Thermodynamics of Uranium, Neptunium, Plutonium, Americium and Technetium. Elsevier, Amsterdam (2003)
- Gaillard, C., Mazan, V., Georg, S., Klimchuk, O., Sypula, M., Billard, I., Schurhammer, R., Wipff, G.: Acid extraction to a hydrophobic ionic liquid: the role of added tributylphosphate investigated by experiments and simulations. Phys. Chem. Chem. Phys. 14, 5187–5199 (2012)
- Chaumont, A., Klimchuk, O., Gaillard, C., Billard, I., Ouadi, A., Hennig, C., Wipff, G.: Perrhenate complexation by uranyl in traditional solvents and ionic liquids: a joint molecular dynamics and spectroscopic study. J. Phys. Chem. B 116, 3205–3219 (2012)
- Gaillard, C., Chaumont, A., Billard, I., Hennig, C., Ouadi, A., Georg, S., Wipff, G.: Competitive complexation of nitrates and chloride to uranyl in a room temperature ionic liquid. Inorg. Chem. 49, 6484–6494 (2010)

- 34. Georg, S., Billard, I., Ouadi, A., Gaillard, C., Petitjean, L., Picquet, M., Solov'ev, V.: Determination of successive complexation constants in an ionic liquid: complexation of UO<sub>2</sub><sup>2+</sup> with NO<sub>3</sub><sup>-</sup> in C<sub>4</sub>-mimTf<sub>2</sub>N studied by UV–Vis spectroscopy. J. Phys. Chem. B **114**, 4276–4282 (2010)
- Ravel, B., Newville, M.: ATHENA, ARTEMIS, HEPHAESTUS: data analysis for X-ray absorption spectroscopy using IFEFFIT. J. Synchrotron Rad. 12, 537–541 (2005)
- Newville, M., Ravel, B., Haskel, D., Rehr, J.J., Stern, A., Yacoby, Y.: Analysis of multiple-scattering XAFS data using theoretical standards. Phys. B 208–209, 154–156 (1995)
- Rehr, J.J., Albers, R.C.: Theorical approaches to X-ray absorption fine structure. Rev. Mod. Phys. 72, 621–623 (2000)
- Mazan, V., Billard, I., Papaiconomou, N.: Experimental connections between aqueous aqueous and aqueous ionic liquid biphasic systems. RSC Adv. 4, 13371–13384 (2014)
- Bonnaffé-Moity, M., Ouadi, A., Mazan, V., Miroshnichenko, S., Ternova, D., Georg, S., Sypula, M., Gaillard, C., Billard, I.: Comparison of uranyl extraction mechanisms in ionic liquid by use of malonamide or malonamide-functionalized ionic liquid. Dalton Trans. 41, 7526–7536 (2012)
- Giridhar, P., Venkatesan, K.A., Subramaniam, S., Srinivasan, T.G., Rao, P.R.V.: Extraction of uranium(VI) by 1.1 M tri-n-butyl/ionic liquid and the feasibility of recovery by direct electrodeposition from organic phase. J. Alloys Compd. 448, 104–108 (2008)
- Ouadi, A., Gadenne, B., Hesemann, P., Moreau, J.J.E., Billard, I., Gaillard, C., Mekki, S., Moutiers, G.: Task-specific ionic liquids bearing 2-hydroxybenzylamine units: synthesis and americium-extraction studies. Chem. Eur. J. 12, 3074–3081 (2006)
- Cocalia, V.A., Jensen, M.P., Holbrey, J.D., Spear, S.K., Stepinski, D.C., Rogers, R.D.: Identical extraction behavior and coordination of trivalent or hexavalent f-element cations using ionic liquid and molecular solvents. Dalton Trans. (2005). https://doi.org/10.1039/B502016F
- Chaiko, D.J., Fredrickson, D.R., Reichley-Yinger, L., Vandegrift, G.F.: Thermodynamic modeling of chemical equilibria in metal extraction. In: Fifth Symposium on Separation Science and Technology for Energy Applications. Knoxville, Tennessee, pp. 1435–1453 (1987)
- 44. Gutowski, K.E., Broker, G.A., Willauer, H.D., Huddleston, J.G., Swatloski, R.P., Holbrey, J.D., Rogers, R.D.: Controlling the aqueous miscibility of ionic liquids: aqueous biphasic systems of water-miscible ionic liquids and water-structuring salts for recycle, metathesis, and separations. J. Am. Chem. Soc. 125, 6632–6633 (2003)
- 45. Ternova, D., Boltoeva, M., Cointeaux, L., Gaillard, C., Kalchenko, V., Mazan, V., Miroshnichenko, S., Mohapatra, P.K., Ouadi, A., Papaiconomou, N., Petrova, M., Billard, I.: Dramatic changes in crossed solubilities of ions induced by ligand addition in the biphasic system D<sub>2</sub>O/DNO<sub>3</sub>//[C<sub>1</sub>C<sub>4</sub>mim][Tf<sub>2</sub>N]: a phenomenological study. J. Phys. Chem. B **120**, 7502–7511 (2016)
- Mathur, J.N., Murali, M.S., Natarajan, P.R.: Extraction of actinides and fission products by octyl(phenyl)-*N*,*N*-diisobutylcarbamoylmethyl-phosphine oxide from nitric acid media. Talanta **39**, 493–496 (1992)
- Schulz, W.W., Horwitz, E.P.: The Truex process and the management of liquid Tru Uwaste. Separ. Sci. Technol. 23, 1191–1210 (1988)
- Wu, Q., Sun, T., Meng, X., Chen, J., Xu, C.: Thermodynamic insight into solvation and complexation behavior of U(VI) in ionic liquid: binding of CMPO with U(VI) studied by optical spectroscopy and calorimetry. Inorg. Chem. 56, 3014–3021 (2017)
- 49. Sémon, L., Boehme, C., Billard, I., Hennig, C., Lützenkirchen, K., Reich, T., Rossberg, A., Rossini, I., Wipff, G.: Do perchlorate and triflate anions bind to the uranyl cation in an acidic aqueous medium? A combined EXAFS and quantum mechanical investigation. Chem. Phys. Chem. 2, 591–598 (2001)
- Ruas, A., Pochon, P., Simonin, J.-P., Moisy, P.: Nitric acid: modeling osmotic coefficients and acid-base dissociation using the BIMSA theory. Dalton Trans. 39, 10148–10153 (2010)
- Sengupta, A., Ali, S.M., Shenoy, K.T.: Understanding the complexation of the Eu<sup>3+</sup> ion with TODGA, CMPO, TOPO and DMDBTDMA: extraction, luminescene and theoretical investigation. Polyedron 117, 612–622 (2016)
- Sengupta, A., Thulasidas, S.K., Adya, V.C., Mohapatra, P.K., Godbole, S.V., Manchanda, V.K.: Purification of americium from assorted analytical waste in hydrochloric acid medium. J. Radioanal. Nucl. Chem. 292, 1017–1023 (2012)
- Sengupta, A., Murali, M.S., Thulasidas, S.K., Mohapatra, P.K.: Solvent system containing CMPO as the extractant in a diluent mixture containing *n*-dodecane and isodecanol for actinide partitioning runs. Hydrometallurgy 147–148, 228–233 (2014)