

# Seismic inverse problem using multi-components data with Full Reciprocity-gap Waveform Inversion

Florian Faucher

#### ▶ To cite this version:

Florian Faucher. Seismic inverse problem using multi-components data with Full Reciprocity-gap Waveform Inversion. ICIAM2019 Valencia – International Congress on Industrial and Applied Mathematics, Jul 2019, Valencia, Spain. hal-02190003

HAL Id: hal-02190003

https://hal.science/hal-02190003

Submitted on 21 Jul 2019

**HAL** is a multi-disciplinary open access archive for the deposit and dissemination of scientific research documents, whether they are published or not. The documents may come from teaching and research institutions in France or abroad, or from public or private research centers.

L'archive ouverte pluridisciplinaire **HAL**, est destinée au dépôt et à la diffusion de documents scientifiques de niveau recherche, publiés ou non, émanant des établissements d'enseignement et de recherche français ou étrangers, des laboratoires publics ou privés.

# Seismic inverse problem using multi-components data with Full Reciprocity-gap Waveform Inversion

#### Florian Faucher<sup>1</sup>,

Giovanni Alessandrini<sup>2</sup>, Hélène Barucq<sup>1</sup>, Maarten V. de Hoop<sup>3</sup>, Romina Gaburro<sup>4</sup> and Eva Sincich<sup>2</sup>.

#### ICIAM 2019, Valencia, Spain July 19<sup>th</sup>, 2019







<sup>&</sup>lt;sup>1</sup>Project-Team Magique-3D, Inria Bordeaux Sud-Ouest, France.

<sup>&</sup>lt;sup>2</sup>Dipartimento di Matematica e Geoscienze, Università di Trieste, Italy.

<sup>&</sup>lt;sup>3</sup>Department of Computational and Applied Mathematics and Earth Science, Rice University, Houston, USA

<sup>&</sup>lt;sup>4</sup>Department of Mathematics and Statistics, Health Research Institute (HRI), University of Limerick, Ireland.

Inverse Problem Reciprocity WI Experiments

### Overview



- Introduction
- Time-Harmonic Inverse Problem, FWI
  - Dual-sensors data
  - Iterative reconstruction algorithm
- Reconstruction procedure using dual-sensors data
- Numerical experiments
  - Experiments for acoustic media
  - Comparison of misfit functions
  - ullet Changing the numerical acquisition with  $\mathcal{J}_{\mathcal{C}}$
  - Extension toward elasticity
- Conclusion

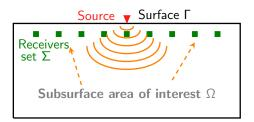


Introduction

Intro

### Seismic exploration inverse problem

Reconstruction of subsurface Earth properties from seismic campaign: collection of wave propagation data at the surface.



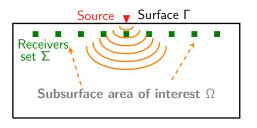
- Reflection (back-scattered) partial data,
- nonlinear, ill-posed inverse problem.

### Seismic exploration inverse problem

Inverse Problem



Reconstruction of subsurface Earth properties from seismic campaign: collection of wave propagation data at the surface.





Experiments

- Reflection (back-scattered) partial data,
- nonlinear, ill-posed inverse problem.

### Plan



- Dual-sensors data
- Iterative reconstruction algorithm

### **Time-harmonic** wave equation

We consider propagation in acoustic media, given by the Euler's equations, heterogeneous medium parameters  $\kappa$  and  $\rho$ :

$$\begin{cases} -i\omega \rho(\mathbf{x})\mathbf{v}(\mathbf{x}) = -\nabla p(\mathbf{x}), \\ -i\omega p(\mathbf{x}) = -\kappa(\mathbf{x})\nabla \cdot \mathbf{v}(\mathbf{x}) + f(\mathbf{x}). \end{cases}$$

p: scalar pressure field,  $\kappa$ : bulk modulus,

 $\mathbf{v}$ : vectorial velocity field,  $\rho$ : density,

f: source term.  $\omega$ : angular frequency.

### **Time-harmonic** wave equation

6/27

We consider propagation in acoustic media, given by the Euler's equations, heterogeneous medium parameters  $\kappa$  and  $\rho$ :

$$\begin{cases} -\mathrm{i}\omega\rho(\mathbf{x})\mathbf{v}(\mathbf{x}) = -\nabla\rho(\mathbf{x}), \\ -\mathrm{i}\omega\rho(\mathbf{x}) = -\kappa(\mathbf{x})\nabla\cdot\mathbf{v}(\mathbf{x}) + f(\mathbf{x}). \end{cases}$$

 $\kappa$ : bulk modulus, p: scalar pressure field,

 $\mathbf{v}$ : vectorial velocity field,  $\rho$ : density,

f: source term.  $\omega$ : angular frequency.

The system reduces to the Helmholtz equation when  $\rho$  is constant,

$$(-\omega^2 c(\mathbf{x})^{-2} - \Delta) p(\mathbf{x}) = 0,$$

with 
$$c(\mathbf{x}) = \sqrt{\kappa(\mathbf{x})\rho(\mathbf{x})^{-1}}$$
.

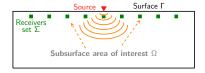
#### Measurements from dual-sensors



The quantitative inverse problem aims the recovery of the physical parameters from surface field measurements.

**Dual-sensors** record the pressure and vertical velocity:

$$\mathcal{F}(m = (\kappa, \rho)) = \{ p(\mathbf{x}_1), p(\mathbf{x}_2), \dots, p(\mathbf{x}_{n_{rev}}) \};$$
$$\{ v_n(\mathbf{x}_1), v_n(\mathbf{x}_2), \dots, v_n(\mathbf{x}_{n_{rev}}) \}.$$





D Carlson N D Whitmore et al.

Increased resolution of seismic data from a dual-sensor streamer cable - Imaging of primaries and multiples using a dual-sensor towed streamer



CGG & Lundun Norway (2017 - 2018)

TopSeis acquisition (www.cgg.com/en/What-We-Do/Offshore/Products-and-Solutions/TopSeis)

SEG. 2007 - 2010

8/27

### Full Waveform Inversion (FWI)

FWI provides a **quantitative reconstruction** of the subsurface parameters by solving a minimization problem,

$$\min_{m \in \mathcal{M}} \quad \mathcal{J}(m) = \frac{1}{2} \|\mathcal{F}(m) - d\|^2.$$

- d are the observed data.
- $\triangleright$   $\mathcal{F}(m)$  represents the simulation using an initial model m:



#### P. Lailly

The seismic inverse problem as a sequence of before stack migrations Conference on Inverse Scattering: Theory and Application, SIAM, 1983

Reciprocity-gap Waveform Inversion



#### A Tarantola

Inversion of seismic reflection data in the acoustic approximation Geophysics, 1984

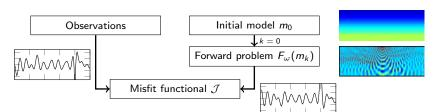


#### A Tarantola

Inversion of travel times and seismic waveforms Seismic tomography, 1987

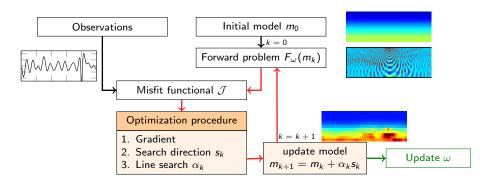
### FWI, iterative minimization





### FWI, iterative minimization

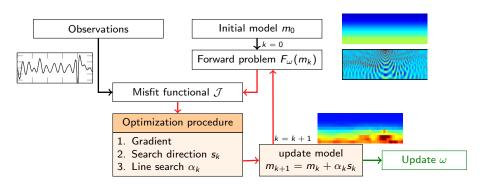




Florian Faucher

### FWI, iterative minimization





#### Numerical methods

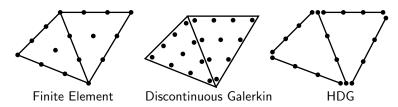
- ▶ Adjoint-method for the gradient computation, L-BFGS method,
- Hybridizable Discontinuous Galerkin discretization method,
- elasticity, anisotropy, viscosity.

### Hybridizable Discontinuous Galerkin discretization



#### Hybridizable Discontinuous Galerkin (HDG) discretization:

- **global matrix** with the **faces d.o.f.** only,
- ▶ local problem to have the volume solution on DG d.o.f.



- Global matrix needs less memory than FE and DG (order),
- the local problems are small and embarrassingly parallel,
- ightharpoonup 1st order: same accuracy for p and  $\mathbf{v}$ ,
- topography, sub-surface shapes.

3 Reconstruction procedure using dual-sensors data

#### Iterative reconstruction with dual-sensors data

Inria

► Compare the pressure and velocity fields separately (*L*2):

$$\mathcal{J}_{L2} = \sum_{\text{source}} \frac{1}{2} \|\mathcal{F}_{p}^{(s)} - d_{p}^{(s)}\|^{2} + \frac{1}{2} \|\mathcal{F}_{v}^{(s)} - d_{v}^{(s)}\|^{2}.$$

#### Iterative reconstruction with dual-sensors data



Compare the pressure and velocity fields separately (L2):

$$\mathcal{J}_{L2} = \sum_{\text{source}} \frac{1}{2} \|\mathcal{F}_{p}^{(s)} - d_{p}^{(s)}\|^{2} + \frac{1}{2} \|\mathcal{F}_{v}^{(s)} - d_{v}^{(s)}\|^{2}.$$

Compare the reciprocity-gap:

$$\mathcal{J}_{\mathcal{G}} = \frac{1}{2} \sum_{s_1} \sum_{s_2} \| d_v^{(s_1)T} \mathcal{F}_p^{(s_2)} - d_p^{(s_1)T} \mathcal{F}_v^{(s_2)} \|^2.$$



G. Alessandrini, M.V. de Hoop, F. F., R. Gaburro and E. Sincich

Inverse problem for the Helmholtz equation with Cauchy data: reconstruction with conditional well-posedness driven iterative regularization

ESAIM: M2AN, 2019.

$$\mathcal{J}_{\mathcal{G}} = \frac{1}{2} \sum_{s} \sum_{s} \|d_{v}^{(s_{1})T} \mathcal{F}_{p}^{(s_{2})} - d_{p}^{(s_{1})T} \mathcal{F}_{v}^{(s_{2})}\|^{2}.$$

Motivated by Green's identity (using variational formulation).

$$\mathcal{J}_{\mathcal{G}} = \frac{1}{2} \sum_{\boldsymbol{\varsigma}} \sum_{\boldsymbol{\varsigma}} \| \boldsymbol{d}_{\boldsymbol{\nu}}^{(\boldsymbol{\varsigma}_1)\mathsf{T}} \mathcal{F}_{\boldsymbol{\rho}}^{(\boldsymbol{\varsigma}_2)} - \boldsymbol{d}_{\boldsymbol{\rho}}^{(\boldsymbol{\varsigma}_1)\mathsf{T}} \mathcal{F}_{\boldsymbol{\nu}}^{(\boldsymbol{\varsigma}_2)} \|^2.$$

- ▶ Motivated by Green's identity (using variational formulation).
- Reciprocity-gap functional from inverse scattering with Cauchy data.



R. Kohn and M. Vogelius

Determining conductivity by boundary measurements II. Interior results Communications on Pure and Applied Mathematics, 1985.



D. Colton and H. Haddar

An application of the reciprocity gap functional to inverse scattering theory Inverse Problems 21 (1), 2005, 383398.



G. Alessandrini, M.V. de Hoop, F. F., R. Gaburro and E. Sincich Inverse problem for the Helmholtz equation with Cauchy data: reconstruction with conditional well-posedness driven iterative regularization ESAIM: M2AN, 2019.



T. van Leeuwen and W. A. Mulder

A correlation-based misfit criterion for wave-equation traveltime tomography

Geophysical Journal International, 2010

July 19<sup>th</sup>, 2019

### Stability results



Lipschitz-type stability for the Helmholtz equation with partial data,  $||m_1 - m_2|| \leq C(\mathcal{J}_{\mathcal{G}}(m_1, m_2))^{1/2},$ 

### Stability results



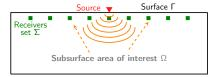
Lipschitz-type stability for the Helmholtz equation with partial data,

$$||m_1 - m_2|| \le C(\mathcal{J}_{\mathcal{G}}(m_1, m_2))^{1/2},$$

for piecewise linear parameters.

Inverse Problem

Using back-scattered data from one side in a domain with free surface and absorbing conditions,





G. Alessandrini, M.V. de Hoop, R. Gaburro and E. Sincich Lipschitz stability for a piecewise linear Schrödinger potential from local Cauchy data arXiv:1702.04222, 2017.



G. Alessandrini, M.V. de Hoop, F. F., R. Gaburro and E. Sincich Inverse problem for the Helmholtz equation with Cauchy data: reconstruction with conditional well-posedness driven iterative regularization

ESAIM: M2AN, 2019.

#### Main feature

lnria

It allows the separation of numerical and observational sources:

$$\mathcal{J}_{\mathcal{G}} = \frac{1}{2} \sum_{s_1} \sum_{s_2} \| d_v^{(s_1)\mathsf{T}} \mathcal{F}_\rho^{(s_2)} - d_\rho^{(s_1)\mathsf{T}} \mathcal{F}_v^{(s_2)} \|^2.$$

#### Main feature



It allows the separation of numerical and observational sources:

$$\mathcal{J}_{\mathcal{G}} = \frac{1}{2} \sum_{s_1} \sum_{s_2} \| d_v^{(s_1)T} \mathcal{F}_{\rho}^{(s_2)} - d_{\rho}^{(s_1)T} \mathcal{F}_{\nu}^{(s_2)} \|^2.$$

- $\triangleright$   $s_1$  is fixed by the observational setup,
- $\triangleright$   $s_2$  is chosen for the numerical comparisons,
- arbitrary positions of computational source,
- no need for a priori information on the observational source: position and wavelet are not required.
- not possible with the traditional misfit.

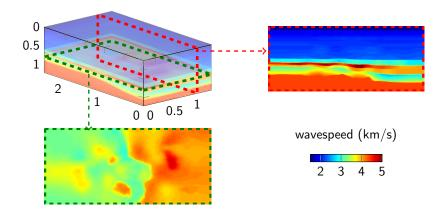


- Experiments for acoustic media
  - Comparison of misfit functions
- ullet Changing the numerical acquisition with  $\mathcal{J}_{\mathcal{G}}$
- Extension toward elasticity

### Experiment setup



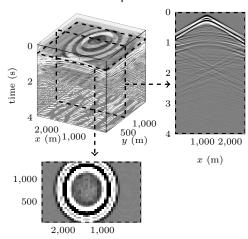
3D velocity model 2.5  $\times$  1.5  $\times$  1.2km using dual-sensors data.



### Experiment setup



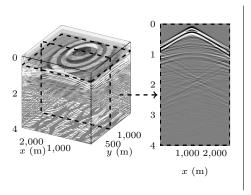
We work with time-domain data acquisition.



### Experiment setup

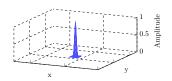


We work with time-domain data (pressure and velocity).



Acquisition for the measures

- 160 sources.
- 100 m depth,
- point source,



For the reconstruction, we apply a Fourier transform of the time data.

### Comparison of misfit functional

lnria

We respect the observational acquisition setup and perform the minimization of  $\mathcal{J}_{L2}$  or  $\mathcal{J}_{G}$ , frequency from 3 to 15Hz.

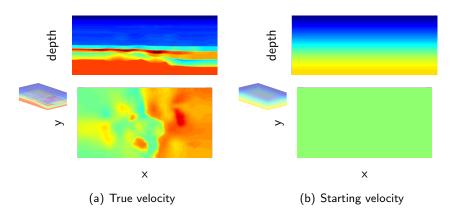
$$\mathcal{J}_{L2} = \sum_{source} rac{1}{2} \|\mathcal{F}_{
ho}^{(s)} - d_{
ho}^{(s)}\|^2 + rac{1}{2} \|\mathcal{F}_{
ho}^{(s)} - d_{
ho}^{(s)}\|^2.$$

$$\mathcal{J}_{\mathcal{G}} = \frac{1}{2} \sum_{\text{source}} \sum_{\text{source}} \| d_{v}^{(s_{1})T} \mathcal{F}_{p}^{(s_{2})} - d_{p}^{(s_{1})T} \mathcal{F}_{v}^{(s_{2})} \|^{2}.$$

### Comparison of misfit functional



We respect the observational acquisition setup and perform the minimization of  $\mathcal{J}_{L2}$  or  $\mathcal{J}_{G}$ , frequency from 3 to 15Hz.

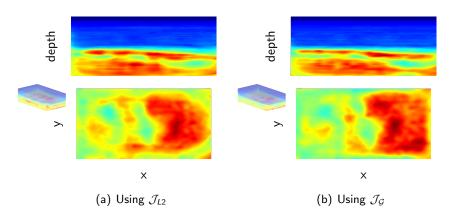


Florian Faucher

### Comparison of misfit functional



We respect the observational acquisition setup and perform the minimization of  $\mathcal{J}_{L2}$  or  $\mathcal{J}_{G}$ , frequency from 3 to 15Hz.

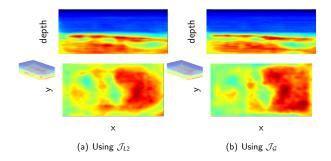


Inverse Problem Reciprocity WI Experiments Conclusion
00000 0000 0 0 000000 0

### Comparison of misfit functional



We respect the observational acquisition setup and perform the minimization of  $\mathcal{J}_{L2}$  or  $\mathcal{J}_{G}$ , frequency from 3 to 15Hz.



But the major advantage of  $\mathcal{J}_{\mathcal{G}}$  is the possibility to consider alternative acquisition setup.


19/27

### Experiment with different obs. and sim. acquisition (nria)

$$\min \mathcal{J}_{\mathcal{G}} = \frac{1}{2} \sum_{s_1} \sum_{s_2} \|d_v^{(s_1)T} \mathcal{F}_p^{(s_2)} - d_p^{(s_1)T} \mathcal{F}_v^{(s_2)}\|^2.$$

Acquisition for the measures  $s_1$ 

- 160 sources,
- 100 m depth,
- point source,



# Experiment with different obs. and sim. acquisition (nria




19/27

$$\min \mathcal{J}_{\mathcal{G}} = \frac{1}{2} \sum_{s_1} \sum_{s_2} \| d_v^{(s_1)T} \mathcal{F}_p^{(s_2)} - d_p^{(s_1)T} \mathcal{F}_v^{(s_2)} \|^2.$$

Acquisition for the measures  $s_1$ 


- 160 sources.
- 100 m depth,
- point source,

Florian Faucher



Arbitrary numerical acquisition s<sub>2</sub>

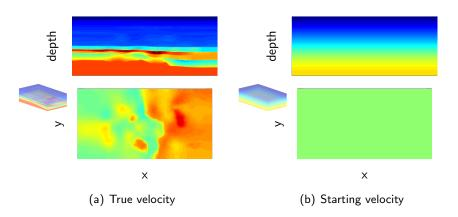
- ► 5 sources,
- ▶ 80m depth.
- multi-point sources,



- No need to known observational source wavelet.
- Differentiation impossible with least squares types misfit.

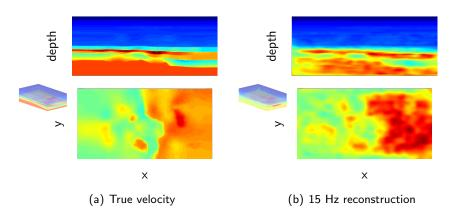
## Experiment with different obs. and sim. acquisition (nria)

Data from frequency between 3 to 15 Hz, domain size  $2.5 \times 1.5 \times 1.2$  km, Simulation using 5 sources only.



### Experiment with different obs. and sim. acquisition *(nria*)

from 3 to 15 Hz,  $2.5 \times 1.5 \times 1.2$ Frequency km, Simulation using 5 sources only. -33% computational time.



21/27

# Reciprocity-gap for elasticity

Wave propagation in elastic media

$$-\nabla \cdot \underline{\sigma}(\mathbf{x}) - \omega^2 \rho(\mathbf{x}) \mathbf{u}(\mathbf{x}) = \mathbf{g}(\mathbf{x}),$$

 $\sigma$  is the stress tensor; elastic isotropy, Lamé parameters  $\lambda$  and  $\mu$ :

$$\underline{\sigma} = \lambda \operatorname{Tr}(\underline{\epsilon}) I_d + 2 \mu \underline{\epsilon}.$$

Wave propagation in elastic media

$$-\nabla \cdot \underline{\sigma}(\mathbf{x}) - \omega^2 \rho(\mathbf{x}) \mathbf{u}(\mathbf{x}) = \mathbf{g}(\mathbf{x}),$$

 $\sigma$  is the stress tensor; elastic isotropy, Lamé parameters  $\lambda$  and  $\mu$ :

$$\underline{\sigma} = \lambda \operatorname{Tr}(\underline{\epsilon}) I_d + 2 \mu \underline{\epsilon}.$$

Three (heterogeneous) parameters to characterize the medium:

- $\rightarrow \lambda$  and  $\mu$ , or  $c_p = \sqrt{(\lambda + 2\mu)/\rho}$ ,  $c_s = \sqrt{\mu/\rho}$
- Density  $\rho$ .

Increased computational requirement and the ill-posedness of the inverse problem.

# Elastic reciprocity formula

In elasticity, reciprocity needs measurements of  $\sigma$  and  $\boldsymbol{u}$ 

$$\mathcal{F}(m := (\lambda, \mu, \rho)) = \{ \mathbf{u}(\mathbf{x}) \mid_{\Sigma}, \ (\underline{\sigma}(\mathbf{x}) \cdot n) \mid_{\Sigma} \}.$$

In elasticity, reciprocity needs measurements of  $\sigma$  and  $\boldsymbol{u}$ 

$$\mathcal{F}(m := (\lambda, \mu, \rho)) = \{ \mathbf{u}(\mathbf{x}) \mid_{\Sigma}, \ (\underline{\sigma}(\mathbf{x}) \cdot n) \mid_{\Sigma} \}.$$

$$\mathcal{J}_{\mathcal{G}} = \frac{1}{2} \sum_{\boldsymbol{s}} \sum_{\boldsymbol{s}} \| \boldsymbol{d}_{\boldsymbol{u}}^{(s_1)T} \mathcal{F}_{\boldsymbol{\sigma} \cdot \boldsymbol{n}}^{(s_2)} - \boldsymbol{d}_{\boldsymbol{\sigma} \cdot \boldsymbol{n}}^{(s_1)T} \mathcal{F}_{\boldsymbol{u}}^{(s_2)} \|^2.$$

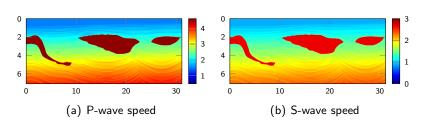
Experiments 00000000

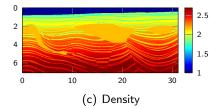
## Pluto model



23/27

2D elastic models of size  $31 \times 7$ km.



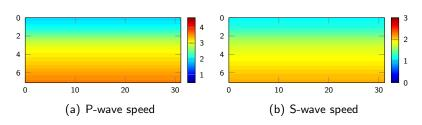


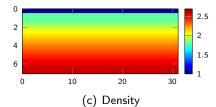
## Pluto model



23/27

2D elastic models of size  $31 \times 7$ km.



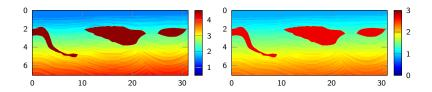


ntro Inverse Problem Reciprocity WI **Experiments Conclusion**o oooo ooo ooooooo o

# Reconstruction setup



- ▶ The density remains fixed; frequency from 0.50 to 7 Hz,
- ► Low frequency could be replaced by complex frequency (Laplace domain) or a priori information.



#### Observational acquisition:

- ▶ 150 sources,
- ▶ 20 m depth.

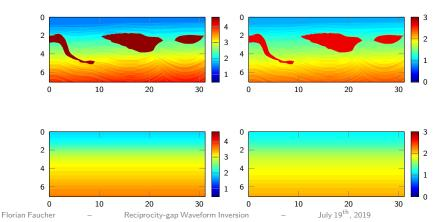
#### Computational acquisition:

- ▶ 30 sources.
- ▶ 10 m depth.

# Reciprocity waveform inversion



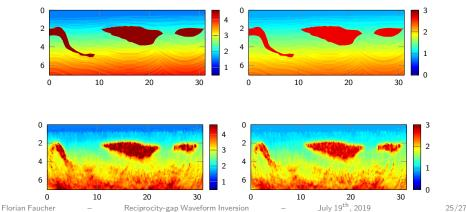
- ► The density remains fixed; frequency from 0.50 to 7 Hz,
- ► Low frequency could be replaced by complex frequency (Laplace domain) or a priori information.



# Reciprocity waveform inversion



- ► The density remains fixed; frequency from 0.50 to 7 Hz,
- ► Low frequency could be replaced by complex frequency (Laplace domain) or a priori information.



### lall

## 5 Conclusion

### Conclusion



Conclusion

### Quantitative time-harmonic inverse wave problem:

- ► Hybridizable Discontinuous Galerkin discretization, HPC,
- ▶ large scale optimization scheme using back-scattered data,
- acoustic, elastic, anisotropy, 2D, 3D, attenuation,
- stability and convergence analysis.

### Reciprocity-gap waveform inversion:

- minimal information on the acquisition setup,
- reduced computational cost,
- other applications (elasticity, seismology, helioseismology),
- perspective: design efficient setup; data (rotational seismology).

Inverse Problem Reciprocity WI Experiments Conclusion

00000 000000000 €

### Conclusion



### Quantitative time-harmonic inverse wave problem:

- ► Hybridizable Discontinuous Galerkin discretization, HPC,
- ▶ large scale optimization scheme using back-scattered data,
- acoustic, elastic, anisotropy, 2D, 3D, attenuation,
- stability and convergence analysis.

#### Reciprocity-gap waveform inversion:

- minimal information on the acquisition setup,
- reduced computational cost,
- other applications (elasticity, seismology, helioseismology),
- perspective: design efficient setup; data (rotational seismology).



## Bibliography 1/2





D. Carlson, N. D. Whitmore et al.

Increased resolution of seismic data from a dual-sensor streamer cable - Imaging of primaries and multiples using a dual-sensor towed streamer



CGG & Lundun Norway (2017 - 2018)



TopSeis acquisition (www.cgg.com/en/What-We-Do/Offshore/Products-and-Solutions/TopSeis) P. Lailly



The seismic inverse problem as a sequence of before stack migrations Conference on Inverse Scattering: Theory and Application, SIAM, 1983



Inversion of seismic reflection data in the acoustic approximation Geophysics, 1984



A Tarantola

Inversion of travel times and seismic waveforms



H. Baruco, H. Calandra, G. Chavent, F. Faucher

A priori estimates of attraction basins for velocity model reconstruction by time-harmonic Full Waveform Inversion and Data Space Reflectivity formulation



Research Report, 2019, https://hal.archives-ouvertes.fr/hal-02016373/file/RR-9253.pdf .



G. Alessandrini, S. Vessella

Seismic tomography, 1987

Lipschitz stability for the inverse conductivity problem



Adv. in Appl. Math., 2005

E. Beretta, M. V. de Hoop, F. Faucher, O. Scherzer

Inverse boundary value problem for the Helmholtz equation; quantitative conditional Lipschitz stability estimates

SIAM Journal on Mathematical Analysis, 2016

## Bibliography 2/2





G. Alessandrini, M.V. de Hoop, F. F., R. Gaburro and E. Sincich

Inverse problem for the Helmholtz equation with Cauchy data: reconstruction with conditional well-posedness driven iterative regularization



R. Kohn and M. Vogelius

Determining conductivity by boundary measurements II. Interior results Communications on Pure and Applied Mathematics, 1985.



D. Colton and H. Haddar

An application of the reciprocity gap functional to inverse scattering theory Inverse Problems 21 (1), 2005, 383398.



G. Alessandrini, M.V. de Hoop, R. Gaburro and E. Sincich

Lipschitz stability for a piecewise linear Schrödinger potential from local Cauchy data arXiv:1702.04222, 2017.



M. Grote, M. Kray, U. Nahum

Adaptive eigenspace method for inverse scattering problems in the frequency domain Inverse Problems, 2017.



M. Grote, U. Nahum

Adaptive eigenspace for multi-parameter inverse scattering problems Computers & Mathematics with Applications, 2019.



H. Barucg, F. Faucher, O. Scherzer

Eigenvector Model Descriptors for Solving an Inverse Problem of Helmholtz Equation arXiv preprint arXiv:1903.08991 (2019).