

A Wasserstein-type distance in the space of Gaussian Mixture Models

Julie Delon, Agnès Desolneux

▶ To cite this version:

Julie Delon, Agnès Desolneux. A Wasserstein-type distance in the space of Gaussian Mixture Models. 2019. hal-02178204v2

HAL Id: hal-02178204 https://hal.science/hal-02178204v2

Preprint submitted on 27 Oct 2019 (v2), last revised 9 Jun 2020 (v4)

HAL is a multi-disciplinary open access archive for the deposit and dissemination of scientific research documents, whether they are published or not. The documents may come from teaching and research institutions in France or abroad, or from public or private research centers. L'archive ouverte pluridisciplinaire **HAL**, est destinée au dépôt et à la diffusion de documents scientifiques de niveau recherche, publiés ou non, émanant des établissements d'enseignement et de recherche français ou étrangers, des laboratoires publics ou privés.

4 5

Abstract. In this paper we introduce a Wasserstein-type distance on the set of Gaussian mixture models. This distance is defined by restricting the set of possible coupling measures in the optimal transport problem to Gaussian mixture models. We derive a very simple discrete formulation for this distance, which makes it suitable for high dimensional problems. We also study the corresponding multimarginal and barycenter formulations. We show some properties of this Wasserstein-type distance, and we illustrate its practical use with some examples in image processing.

Key words. optimal transport, Wasserstein distance, Gaussian mixture model, multi-marginal optimal trans-11 port, barycenter, image processing applications

AMS subject classifications. 65K10, 65K05, 90C05, 62-07, 68Q25, 68U10, 68U05, 68R10

1. Introduction. Nowadays, Gaussian Mixture Models (GMM) have become ubiquitous in statistics and machine learning. These models are especially useful in applied fields to represent probability distributions of real datasets. Indeed, as linear combinations of Gaussian distributions, they are perfect to model complex multimodal densities and can approximate any continuous density when the numbers of components is chosen large enough. Their parameters are also easy to infer with algorithms such as the Expectation-Maximization (EM) algorithm [11]. For instance, in image processing, a large body of works use GMM to represent patch distributions in images¹, and use these distributions for various applications, such as image restoration [33, 25, 32, 29, 18, 10] or texture synthesis [14].

The optimal transport theory provides mathematical tools to compare or interpolate between probability distributions. For two probability distributions μ_0 and μ_1 on \mathbb{R}^d and a positive cost function c on $\mathbb{R}^d \times \mathbb{R}^d$, the goal is to solve the optimization problem

$$\inf_{Y_0 \sim \mu_0; Y_1 \sim \mu_1} \mathbb{E}\left(c(Y_0, Y_1)\right),\,$$

where the notation $Y \sim \mu$ means that Y is a random variable with probability distribution μ . When $c(x,y) = ||x-y||^p$ for $p \geq 1$, Equation (1.1) (to a power 1/p) defines a distance between probability distributions that have a moment of order p, called the Wasserstein distance W_p .

While this subject has gathered a lot of theoretical work (see [27, 28, 24] for three reference monographies on the topic), its success in applied fields was slowed down for many years by the computational complexity of numerical algorithms which were not always compatible with large amount of data. In recent years, the development of efficient numerical approaches

Funding: This work was funded by the French National Research Agency under the grant ANR-14-CE27-0019 - MIRIAM.

^{*}Submitted to the editors DATE.

[†]MAP5, Univ. Paris Descartes, France (julie.delon@parisdescartes.fr)

[‡]CMLA, CNRS and ENS Paris-Saclay, France (agnes.desolneux@cmla.ens-cachan.fr)

¹Patches are small image pieces, they can be seen as vectors in a high dimensional space.

has been a game changer, widening the use of optimal transport to various applications notably in image processing, computer graphics and machine learning [20]. However, computing Wasserstein distances or optimal transport plans remains intractable when the dimension of the problem is too high.

Optimal transport can be used to compute distances or geodesics between Gaussian mixture models, but optimal transport plans between GMM, seen as probability distributions on a higher dimensional space, are usually not Gaussian mixture models themselves, and the corresponding Wasserstein geodesics between GMM do not preserve the property of being a GMM. In order to keep the good properties of these models, we define in this paper a variant of the Wasserstein distance by restricting the set of possible coupling measures to Gaussian mixture models. The idea of restricting the set of possible coupling measures has already been explored for instance in [3], where the distance is defined on the set of the probability distributions of strong solutions to stochastic differential equations. The goal of the authors is to define a distance which keeps the good properties of W_2 while being numerically tractable.

In this paper, we show that restricting the set of possible coupling measures to Gaussian mixture models transforms the original infinitely dimensional optimization problem into a finite dimensional problem with a simple discrete formulation, depending only on the parameters of the different Gaussian distributions in the mixture. When the ground cost is simply $c(x,y) = ||x-y||^2$, this yields a geodesic distance, that we call MW_2 (for Mixture Wasserstein), which is obviously larger than W_2 , and is always upper bounded by W_2 plus a term depending only on the trace of the covariance matrices of the Gaussian components in the mixture. The complexity of the corresponding discrete optimization problem does not depend on the space dimension, but only on the number of components in the different mixtures, which makes it particularly suitable in practice for high dimensional problems. Observe that this equivalent discrete formulation has been proposed twice very recently in the machine learning literature, by two independent teams [6, 7]. We also study the multi-marginal and barycenter formulations of the problem, and show the link between these formulations.

The paper is organized as follows. Section 2 is a reminder on Wasserstein distances and barycenters between probability measures on \mathbb{R}^d . We also recall the explicit formulation of W_2 between Gaussian distributions. In Section 3, we recall some properties of Gaussian mixture models, focusing on an identifiability property that will be necessary for the rest of the paper. We also show that optimal transport plans for W_2 between GMM are generally not GMM themselves. Then, Section 4 introduces the MW_2 distance and derives the corresponding discrete formulation. Section 5 compares MW_2 with W_2 , and Section 6 focuses on the corresponding multi-marginal and barycenter formulations. We conclude in Section 8 with two applications of the distance MW_2 to image processing. To help the reproducibility of the results we present in this paper, we have made our Python codes available on the Github website https://github.com/judelo/gmmot.

Notations. We define in the following some of the notations that will be used in the paper.

- The notation $Y \sim \mu$ means that Y is a random variable with probability distribution μ .
- If μ is a positive measure on a space \mathcal{X} and $T: \mathcal{X} \to \mathcal{Y}$ is an application, $T \# \mu$ stands for the push-forward measure of μ by T, *i.e.* the measure on \mathcal{Y} such that $\forall A \subset \mathcal{Y}$,

 $(T\#\mu)(A) = \mu(T^{-1}(A)).$

76

77

78

79

80

83

84

85

86

88

89

90

91

92

101

104

106

107

- The notation tr(M) denotes the trace of the matrix M.
- The notation Id is the identity application.
- $\langle \xi, \xi' \rangle$ denotes the Euclidean scalar product between ξ and ξ' in \mathbb{R}^d
- $\mathcal{M}_{n,m}(\mathbb{R})$ is the set of real matrices with n lines and m columns, and we denote by $\mathcal{M}_{n_0,n_1,\ldots,n_{J-1}}(\mathbb{R})$ the set of J dimensional tensors of size n_k in dimension k.
- $\mathbf{1}_n = (1, 1, \dots, 1)^t$ denotes a column vector of ones of length n.
- For a given vector m in \mathbb{R}^d and a $d \times d$ covariance matrix Σ , $g_{m,\Sigma}$ denotes the density of the Gaussian (multivariate normal) distribution $\mathcal{N}(\mu, \Sigma)$.
- When a_i is a finite sequence of K elements (real numbers, vectors or matrices), we denote its elements as a_i^0, \ldots, a_i^{K-1} .

2. Background: Wasserstein distances and barycenters between probability measures on \mathbb{R}^d . Let $d \geq 1$ be an integer. We recall in this section the definition and some basic properties of the Wasserstein distances between probability measures on \mathbb{R}^d . We write $\mathcal{P}(\mathbb{R}^d)$ the set probability measures on \mathbb{R}^d . For $p \geq 1$, the Wasserstein space $\mathcal{P}_p(\mathbb{R}^d)$ is defined as the

set of probability measures μ with a finite moment of order p, i.e. such that

$$\int_{\mathbb{R}^d} \|x\|^p d\mu(x) < +\infty,$$

with $\|.\|$ the Euclidean norm on \mathbb{R}^d . For $t \in [0,1]$, we define $P_t : \mathbb{R}^d \times \mathbb{R}^d \to \mathbb{R}^d$ by

$$\forall x, y \in \mathbb{R}^d$$
, $P_t(x, y) = (1 - t)x + ty \in \mathbb{R}^d$.

- Observe that P_0 and P_1 are the projections from $\mathbb{R}^d \times \mathbb{R}^d$ onto \mathbb{R}^d such that $P_0(x,y) = x$ and $P_1(x,y) = y.$ 94
- **2.1.** Wasserstein distances. Let $p \geq 1$, and let μ_0, μ_1 be two probability measures in 95 $\mathcal{P}_p(\mathbb{R}^d)$. Define $\Pi(\mu_0, \mu_1) \subset \mathcal{P}_p(\mathbb{R}^d \times \mathbb{R}^d)$ as being the subset of probability distributions γ on 96 $\mathbb{R}^d \times \mathbb{R}^d$ with marginal distributions μ_0 and μ_1 , *i.e.* such that $P_0 \# \gamma = \mu_0$ and $P_1 \# \gamma = \mu_1$. 97 The *p-Wasserstein distance* W_p between μ_0 and μ_1 is defined as

99 (2.1)
$$W_p^p(\mu_0, \mu_1) := \inf_{Y_0 \sim \mu_0; Y_1 \sim \mu_1} \mathbb{E}\left(\|Y_0 - Y_1\|^p\right) = \inf_{\gamma \in \Pi(\mu_0, \mu_1)} \int_{\mathbb{R}^d \times \mathbb{R}^d} \|y_0 - y_1\|^p d\gamma(y_0, y_1).$$

This formulation is a special case of (1.1) when $c(x,y) = ||x-y||^p$. It can be shown (see for instance [28]) that there is always a couple (Y_0, Y_1) of random variables which attains the infimum (hence a minimum) in the previous energy. Such a couple is called an optimal coupling. 102 The probability distribution γ of this couple is called an optimal transport plan between μ_0 103 and μ_1 . This plan distributes all the mass of the distribution μ_0 onto the distribution μ_1 with a minimal cost, and the quantity $W_p^p(\mu_0, \mu_1)$ is the corresponding total cost. 105

As suggested by its name (p-Wasserstein distance), W_p defines a metric on $\mathcal{P}_p(\mathbb{R}^d)$. It also metrizes the weak convergence² in $\mathcal{P}_p(\mathbb{R}^d)$ (see [28], chapter 6). It follows that W_p is continuous on $\mathcal{P}_p(\mathbb{R}^d)$ for the topology of weak convergence.

²A sequence $(\mu_k)_k$ converges weakly to μ in $\mathcal{P}_p(\mathbb{R}^d)$ if it converges to μ in the sense of distributions and if $\int ||y||^p d\mu_k(y)$ converges to $\int ||y||^p d\mu(y)$.

From now on, we will mainly focus on the case p = 2, since W_2 has an explicit formulation if μ_0 and μ_1 are Gaussian measures.

2.2. Transport map and transport plan. Assume that p = 2. When μ_0 and μ_1 are two probability distributions on \mathbb{R}^d and assuming that μ_0 is absolutely continuous, then it can be shown that the optimal transport plan γ for the problem (2.1) is unique and has the form

114 (2.2)
$$\gamma = (\mathrm{Id}, T) \# \mu_0,$$

where $T : \mathbb{R}^d \to \mathbb{R}^d$ is an application called *optimal transport map* and satisfying $T \# \mu_0 = \mu_1$ (see [28]). It means that for A, B Borel sets of \mathbb{R}^d , if f_0 denotes the probability density of μ_0 , we have

118
$$\gamma(A \times B) = \mu_0((\mathrm{Id}, T)^{-1}(A, B)) = \mu_0(A \cap T^{-1}(B))$$

$$= \int_{A \cap T^{-1}(B)} f_0(x) \, dx = \int_A f_0(x) \, \mathbf{1}_{T^{-1}(B)}(x) \, dx$$

$$= \int_A f_0(x) \, \mathbf{1}_B(T(x)) \, dx = \int_{A \times B} f_0(x) \, \delta_{y=T(x)} \, dx \, dy.$$

2.3. Displacement interpolation. If γ is an optimal transport plan for W_2 between two probability distributions μ_0 and μ_1 , the path $(\mu_t)_{t\in[0,1]}$ given by

$$\forall t \in [0,1], \quad \mu_t := P_t \# \gamma$$

defines a constant speed geodesic in $\mathcal{P}_2(\mathbb{R}^d)$ (see for instance [24] Ch.5, Section 5.4). When there is an optimal transport map T between μ_0 and μ_1 , then we have

$$\mu_t = ((1-t)\mathrm{Id} + tT) \# \mu_0.$$

The path $(\mu_t)_{t\in[0,1]}$ is the displacement interpolation between μ_0 and μ_1 and it satisfies the following properties:

- For all $t, s \in [0, 1]$, we have $W_2(\mu_t, \mu_s) = |t s| W_2(\mu_0, \mu_1)$.
- The length of the path $(\mu_t)_{t\in[0,1]}$ defined by

Len(
$$(\mu_t)_{t \in [0,1]}$$
) = Sup_{N;0=t₀ \le t₁...\le t_N=1} $\sum_{i=1}^{N} W_2(\mu_{t_{i-1}}, \mu_{t_i}),$

- satisfies Len $((\mu_t)_{t\in[0,1]}) = W_2(\mu_0, \mu_1)$, making $(\mathcal{P}_2(\mathbb{R}^d), W_2)$ a geodesic space.
- For $t \in (0,1)$ we also have that μ_t is a weighted barycenter of μ_0 and μ_1 , that is:

127
$$\mu_t \in \operatorname{argmin}_{\rho} (1 - t) W_2(\mu_0, \rho)^2 + t W_2(\mu_1, \rho)^2.$$

This notion of barycenter, often called Wasserstein barycenter in the literature, can be easily extended to more than two probability distributions, as recalled in the next paragraphs.

2.4. Multi-marginal formulation and barycenters. For $J \geq 2$, for a set of weights $\lambda = (\lambda_0, \ldots, \lambda_{J-1}) \in (\mathbb{R}_+)^J$ such that $\lambda \mathbf{1}_J = \lambda_0 + \ldots + \lambda_{J-1} = 1$ and for $x = (x_0, \ldots, x_{J-1}) \in (\mathbb{R}^d)^J$, we write

133 (2.4)
$$B(x) = \sum_{i=0}^{J-1} \lambda_i x_i = \operatorname{argmin}_{y \in \mathbb{R}^d} \sum_{i=0}^{J-1} \lambda_i ||x_i - y||^2$$

the barycenter of the x_i with weights λ_i .

For J probability distributions $\mu_0, \mu_1, \dots, \mu_{J-1}$ on \mathbb{R}^d , we say that ν^* is the barycenter of the μ_j with weights λ_j if ν^* is solution of

137 (2.5)
$$\inf_{\nu \in \mathcal{P}_2(\mathbb{R}^d)} \sum_{j=0}^{J-1} \lambda_j W_2^2(\mu_j, \nu).$$

Existence and unicity of barycenters for W_2 has been studied in depth by Agueh and Carlier in [1]. They show in particular that if one of the μ_j has a density, this barycenter is unique. They also show that the solutions of the barycenter problem are related to the solutions of the multi-marginal transport problem (studied by Gangbo and Świéch in [15])

142
$$MW_2(\mu_0, \dots, \mu_{J-1}) := \inf_{Y_0 \sim \mu_0, \dots, Y_{J-1} \sim \mu_{J-1}} \mathbb{E}\left(\frac{1}{2} \sum_{i,j=0}^{J-1} \lambda_i \lambda_j \|Y_i - Y_j\|^2\right),$$

143 (2.6)
$$= \inf_{\gamma \in \Pi(\mu_0, \mu_1, \dots, \mu_{J-1})} \int_{\mathbb{R}^d \times \dots \times \mathbb{R}^d} \frac{1}{2} \sum_{i,j=0}^{J-1} \lambda_i \lambda_j \|y_i - y_j\|^2 d\gamma(y_0, y_1, \dots, y_{J-1}),$$

where $\Pi(\mu_0, \mu_1, \dots, \mu_{J-1})$ is the set of probability measures on $(\mathbb{R}^d)^J$ having $\mu_0, \mu_1, \dots, \mu_{J-1}$ as marginals. More precisely, they show that if (2.6) has a solution γ^* , then $\nu^* = B \# \gamma^*$ is a solution of (2.5), and the infimum of (2.6) and (2.5) are equal, *i.e.*

147 (2.7)
$$MW_2(\mu_0, \dots, \mu_{J-1}) = \inf_{\nu \in \mathcal{P}_2(\mathbb{R}^d)} \sum_{i=0}^{J-1} \lambda_j W_2^2(\mu_j, \nu).$$

- 2.5. Optimal transport between Gaussian distributions. Computing optimal transport 148 plans between probability distributions is usually difficult. In some specific cases, an explicit 149 solution is known. For instance, in the one dimensional (d=1) case, when the cost c is a 150 convex function of the Euclidean distance on the line, the optimal plan consists in a mono-151 tone rearrangement of the distribution μ_0 into the distribution μ_1 (the mass is transported 152 monotonically from left to right, see for instance Ch.2, Section 2.2 of [27] for all the details). 153 Another case where the solution is known for a quadratic cost is the Gaussian case in any 154 155 dimension $d \geq 1$.
- 2.5.1. Distance W_2 between Gaussian distributions. If $\mu_i = \mathcal{N}(m_i, \Sigma_i)$, $i \in \{0, 1\}$ are two Gaussian distributions on \mathbb{R}^d , the 2-Wasserstein distance W_2 between μ_0 and μ_1 has a

closed-form expression, which can be written

159 (2.8)
$$W_2^2(\mu_0, \mu_1) = \|m_0 - m_1\|^2 + \operatorname{tr}\left(\Sigma_0 + \Sigma_1 - 2\left(\Sigma_0^{\frac{1}{2}}\Sigma_1\Sigma_0^{\frac{1}{2}}\right)^{\frac{1}{2}}\right),$$

- where, for every symmetric semi-definite positive matrix M, the matrix $M^{\frac{1}{2}}$ is its unique semi-definite positive square root.
- If Σ_0 is non-singular, then the optimal map T between μ_0 and μ_1 turns out to be affine and is given by

164 (2.9)
$$\forall x \in \mathbb{R}^d$$
, $T(x) = m_1 + \Sigma_0^{-\frac{1}{2}} \left(\Sigma_0^{\frac{1}{2}} \Sigma_1 \Sigma_0^{\frac{1}{2}} \right)^{\frac{1}{2}} \Sigma_0^{-\frac{1}{2}} (x - m_0) = m_1 + \Sigma_0^{-1} (\Sigma_0 \Sigma_1)^{\frac{1}{2}} (x - m_0)$,

- and the optimal plan γ is then a Gaussian distribution on $\mathbb{R}^d \times \mathbb{R}^d = \mathbb{R}^{2d}$ that is degenerate since it is supported by the affine line y = T(x). These results have been known since [12].
- Moreover, if Σ_0 and Σ_1 are non-degenerate, the geodesic path (μ_t) , $t \in (0,1)$, between μ_0 and μ_1 is given by $\mu_t = \mathcal{N}(m_t, \Sigma_t)$ with $m_t = (1-t)m_0 + tm_1$ and

$$\Sigma_t = ((1-t)I_d + tC)\Sigma_0((1-t)I_d + tC),$$

- with I_d the $d \times d$ identity matrix and $C = \Sigma_1^{\frac{1}{2}} \left(\Sigma_1^{\frac{1}{2}} \Sigma_0 \Sigma_1^{\frac{1}{2}} \right)^{-\frac{1}{2}} \Sigma_1^{\frac{1}{2}}$.
- This property still holds if the covariance matrices are not invertible, by replacing the inverse by the Moore-Penrose pseudo-inverse matrix, see Proposition 6.1 in [30]. The optimal map T is not generalized in this case since the optimal plan is usually not supported by the graph of a function.
- 2.5.2. W_2 -Barycenters in the Gaussian case. For $J \geq 2$, let $\lambda = (\lambda_0, \dots, \lambda_{J-1}) \in (\mathbb{R}_+)^J$ be a set of positive weights summing to 1 and let $\mu_0, \mu_1, \dots, \mu_{J-1}$ be J Gaussian probability distributions on \mathbb{R}^d . For $j = 0 \dots J 1$, we denote by m_j and Σ_j the expectation and the covariance matrix of μ_j . Theorem 2.2 in [23] tells us that if the covariances Σ_j are all positive definite, then the solution of the multi-marginal problem (2.6) for the Gaussian distributions $\mu_0, \mu_1, \dots, \mu_{J-1}$ can be written

181 (2.10)
$$\gamma^*(x_0, \dots, x_{J-1}) = g_{m_0, \Sigma_0}(x_0) \, \delta_{(x_1, \dots, x_{J-1}) = (S_1 S_0^{-1} x_0, \dots, S_{J-1} S_0^{-1} x_0)}$$

where $S_j = \Sigma_j^{1/2} \left(\Sigma_j^{1/2} \Sigma_* \Sigma_j^{1/2} \right)^{-1/2} \Sigma_j^{1/2}$ with Σ_* a solution of the fixed-point problem

183 (2.11)
$$\sum_{j=0}^{J-1} \lambda_j \left(\Sigma_*^{1/2} \Sigma_j \Sigma_*^{1/2} \right)^{1/2} = \Sigma_*.$$

The barycenter ν^* of all the μ_j with weights λ_j is the distribution $\mathcal{N}(m_*, \Sigma_*)$, with $m_* = \sum_{j=0}^{J-1} \lambda_j m_j$. Equation (2.11) provides a natural iterative algorithm (see [2]) to compute the fixed point Σ_* from the set of covariances Σ_j , $j \in \{0, \ldots, J-1\}$.

3. Some properties of Gaussian Mixtures Models. The goal of this paper is to investigate 187 how the optimisation problem (2.1) is transformed when the probability distributions μ_0, μ_1 188 are finite Gaussian mixture models and the transport plan γ is forced to be a Gaussian mixture model. This will be the aim of Section 4. Before, we first need to recall a few basic properties 190 on these mixture models, and especially a density property and an identifiability property.

In the following, for $N \geq 1$ integer, we define the simplex $\Gamma_N = \{\pi \in \mathbb{R}^N_+ ; \pi \mathbf{1}_N =$ 192 $\sum_{k=1}^{N} \pi_k = 1 \}.$ 193

Definition 1. Let K > 1 be an integer. A (finite) Gaussian mixture model of size K on \mathbb{R}^d 194 is a probability distribution μ on \mathbb{R}^d that can be written 195

196 (3.1)
$$\mu = \sum_{k=1}^{K} \pi_k \mu_k \quad \text{where} \quad \mu_k = \mathcal{N}(m_k, \Sigma_k) \text{ and } \pi \in \Gamma_K.$$

We write $GMM_d(K)$ the subset of $\mathcal{P}(\mathbb{R}^d)$ made of probability measures on \mathbb{R}^d which can be written as Gaussian mixtures with less than K components (such mixtures are obviously also in $\mathcal{P}_p(\mathbb{R}^d)$ for any $p \geq 1$). For K < K', $GMM_d(K) \subset GMM_d(K')$. The set of all finite Gaussina mixture distributions is written

$$GMM_d(\infty) = \cup_{K \ge 0} GMM_d(K).$$

3.1. Density of $GMM_d(\infty)$ in $\mathcal{P}_p(\mathbb{R}^d)$. The following lemma states that any measure in $\mathcal{P}_p(\mathbb{R}^d)$ can be approximated with any precision for the distance W_p by a finite convex combination of Dirac masses. This result will be useful in the rest of the paper.

Lemma 3.1. The set

$$\left\{ \sum_{k=1}^{N} \pi_k \delta_{y_k} ; N \in \mathbb{N}, (y_k)_k \in (\mathbb{R}^d)^N, (\pi_k)_k \in \Gamma_N \right\}$$

is dense in $\mathcal{P}_p(\mathbb{R}^d)$ for the metric W_p , for any $p \geq 1$. 202

Proof. The proof is adapted from the proof of Theorem 6.18 in [28] and given here for the 203 sake of completeness. 204

Let $\mu \in \mathcal{P}_p(\mathbb{R}^d)$. For each $\epsilon > 0$, we can find r such that $\int_{B(0,r)^c} \|y\|^p d\mu(x) \leq \epsilon^p$, where 205 $B(0,r)\subset\mathbb{R}^d$ is the ball of center 0 and radius r, and $B(0,r)^c$ denotes its complementary set 206 in \mathbb{R}^d . The ball B(0,r) can be covered by a finite number of balls $B(y_k,\epsilon)$, $1 \leq k \leq N$. Now, 207 define $B_k = B(y_k, \epsilon) \setminus \bigcup_{1 \leq j < k} B(y_j, \epsilon)$, all these sets are disjoint and still cover B(0, r). Define $\phi: \mathbb{R}^d \to \mathbb{R}^d$ on $\mathbb{R}^{\overline{d}}$ such that 209

210
$$\forall k, \forall y \in B_k \cap B(0,r), \ \phi(y) = y_k \text{ and } \forall y \in B(0,r)^c, \ \phi(y) = 0.$$

211 Then,

189

191

197

198

200

$$\phi \# \mu = \sum_{k=1}^{N} \mu(B_k \cap B(0,r)) \delta_{y_k} + \mu(B(0,r)^c) \delta_0$$

213 and

219

220

221

222

223

224

225

226

227

228229230

231

232

214
$$W_p^p(\phi \# \mu, \mu) \le \int_{\mathbb{R}^d} \|y - \phi(y)\|^p d\mu(y)$$

$$\le \epsilon^p \int_{B(0,r)} d\mu(y) + \int_{B(0,r)^c} \|y\|^p d\mu(y) \le \epsilon^p + \epsilon^p = 2\epsilon^p,$$

216 which finishes the proof.

Since Dirac masses can be seen as degenerate Gaussian distributions, a direct consequence of Lemma 3.1 is the following proposition.

Proposition 1. $GMM_d(\infty)$ is dense in $\mathcal{P}_p(\mathbb{R}^d)$ for the metric W_p .

3.2. Identifiability properties of Gaussian mixture models. It is clear that Gaussian mixture models are not *stricto sensu* identifiable, since reordering the indexes of a mixture changes its parametrization without changing the underlying probability distribution, or also because a component with mass 1 can be divided in two identical components with masses $\frac{1}{2}$, for example. However, we can show that if we write mixtures in a "compact" way (forbidding two components of the same mixture to be identical), identifiability holds, up to a reordering of the indexes. This property will be useful in the rest of the paper.

Proposition 2. The set of finite Gaussian mixtures is identifiable, in the sense that two mixtures $\mu_0 = \sum_{k=1}^{K_0} \pi_0^k \mu_0^k$ and $\mu_1 = \sum_{k=1}^{K_1} \pi_1^k \mu_1^k$, written such that all $\{\mu_0^k\}_k$ (resp. all $\{\mu_1^j\}_j$) are pairwise distinct, are equal if and only if $K_0 = K_1$ and we can reorder the indexes such that for all k, $\pi_0^k = \pi_1^k$, $m_0^k = m_1^k$ and $\Sigma_0^k = \Sigma_1^k$.

Proof. This proof is an adaptation and simplification of the proof of Proposition 2 in [31]. First, assume that d = 1 and that two Gaussian mixtures are equal:

233 (3.2)
$$\sum_{k=1}^{K_0} \pi_0^k \mu_0^k = \sum_{j=1}^{K_1} \pi_1^j \mu_1^j.$$

We start by identifying the Dirac masses from both sums, so only non-degenerate Gaussian components remain. Writing $\mu_i^k = \mathcal{N}(m_i^k, (\sigma_i^k)^2)$, it follows that

$$\sum_{k=1}^{K_0} \frac{\pi_0^k}{\sigma_0^k} e^{-\frac{(x-m_0^k)^2}{2(\sigma_0^k)^2}} = \sum_{j=1}^{K_1} \frac{\pi_1^j}{\sigma_1^j} e^{-\frac{(x-m_1^j)^2}{2(\sigma_1^j)^2}}, \quad \forall x \in \mathbb{R}.$$

Now, define $k_0 = \operatorname{argmax}_k \sigma_0^k$ and $j_0 = \operatorname{argmax}_j \sigma_1^j$. If the maximum is attained for several values of k (resp. j), we keep the one with the largest mean m_0^k (resp. m_1^j). Then, when $x \to +\infty$, we have the equivalences

$$\sum_{k=1}^{K_0} \frac{\pi_0^k}{\sigma_0^k} e^{-\frac{(x-m_0^k)^2}{2(\sigma_0^k)^2}} \underset{x \to +\infty}{\sim} \frac{\pi_0^{k_0}}{\sigma_0^{k_0}} e^{-\frac{(x-m_0^{k_0})^2}{2(\sigma_0^k)^2}} \quad \text{and} \quad \sum_{j=1}^{K_1} \frac{\pi_1^j}{\sigma_1^j} e^{-\frac{(x-m_1^j)^2}{2(\sigma_1^j)^2}} \underset{x \to +\infty}{\sim} \frac{\pi_1^{j_0}}{\sigma_1^{j_0}} e^{-\frac{(x-m_1^{j_0})^2}{2(\sigma_1^{j_0})^2}}.$$

Since the two sums are equal, these two terms must also be equivalent when $x \to +\infty$, which implies necessarily that $\sigma_0^{k_0} = \sigma_1^{j_0}$, $m_0^{k_0} = m_1^{j_0}$ and $\pi_0^{k_0} = \pi_1^{j_0}$. Now, we can remove these two 242

components from the two sums and we obtain 243

$$\sum_{k=1...K_0,\ k\neq k_0} \frac{\pi_0^k}{\sigma_0^k} e^{-\frac{(x-m_0^k)^2}{2(\sigma_0^k)^2}} = \sum_{j=1...K_1,\ j\neq j_0} \frac{\pi_1^j}{\sigma_1^j} e^{-\frac{(x-m_1^j)^2}{2(\sigma_1^j)^2}}, \quad \forall x \in \mathbb{R}.$$

We can start over and show recursively that all components are equal. 245

For d > 1, assume once again that two Gaussian mixtures μ_0 and μ_1 are equal, written as 246 in Equation (3.2). The projection of this equality yields 247

248 (3.3)
$$\sum_{k=1}^{K_0} \pi_0^k \mathcal{N}(\langle m_0^k, \xi \rangle, \xi^t \Sigma_0^k \xi) = \sum_{j=1}^{K_1} \pi_1^j \mathcal{N}(\langle m_1^j, \xi \rangle, \xi^t \Sigma_1^j \xi), \quad \forall \xi \in \mathbb{R}^d.$$

At this point, observe that for some values of ξ , some of these projected components may 249 250

not be pairwise distinct anymore, so we cannot directly apply the result for d=1 to such

mixtures. However, since the pairs (m_0^k, Σ_0^k) (resp. (m_1^j, Σ_1^j)) are all distinct, then for i = 0, 1,251

252

253

$$\Theta_i = \bigcup_{1 \le k, k' \le K_i} \left\{ \xi \text{ s.t. } \langle m_i^k - m_i^{k'}, \xi \rangle = 0 \text{ and } \xi^t \left(\Sigma_i^k - \Sigma_i^{k'} \right) \xi = 0 \right\}$$

is of Lebesgue measure 0 in \mathbb{R}^d . For any ξ in $\mathbb{R}^d \setminus \Theta_0 \cup \Theta_1$, the pairs $\{(\langle m_0^k, \xi \rangle, \xi^t \Sigma_0^k \xi)\}_k$ (resp. 254

 $\{(\langle m_1^j, \xi \rangle, \xi^t \Sigma_1^j \xi)\}_i$) are pairwise distinct. Consequently, using the first part of the proof (for 255

d=1), we can deduce that $K_0=K_1$ and that 256

257 (3.4)
$$\mathbb{R}^d \setminus \Theta_0 \cup \Theta_1 \subset \bigcap_k \bigcup_j \Xi_{k,j}$$

where 258

265

266

267

268

269

270

271

$$\Xi_{k,j} = \left\{ \xi, \text{ s.t. } \pi_0^k = \pi_1^j, \ \langle m_0^k - m_1^j, \xi \rangle = 0 \text{ and } \xi^t \left(\Sigma_0^k - \Sigma_1^j \right) \xi = 0 \right\}.$$

Now, assume that the two sets $\{(\pi_0^k, m_0^k, \Sigma_0^k)\}_k$ and $\{(\pi_1^j, m_1^j, \Sigma_1^j)\}_j$ are different. Since each 260 of these sets is composed of different triplets, it is equivalent to assume that there exists k in 261 262

 $\{1,\ldots K_0\}$ such that $(\pi_0^k,m_0^k,\Sigma_0^k)$ is different from all triplets $(\pi_1^j,m_1^j,\Sigma_1^j)$. In this case, the sets $\Xi_{k,j}$ for $j=1,\ldots K_0$ are all of Lebesgue measure 0 in \mathbb{R}^d , which contradicts (3.4). We 263

conclude that the sets $\{(\pi_0^k, m_0^k, \Sigma_0^k)\}_k$ and $\{(\pi_1^j, m_1^j, \Sigma_1^j)\}_i$ are equal. 264

3.3. Optimal transport and Wasserstein barycenters between Gaussian Mixture Mod-

els. We are now in a position to investigate optimal transport between Gaussian mixture models (GMM). A first important remark is that given two Gaussian mixtures μ_0 and μ_1 on \mathbb{R}^d , optimal transport plans γ between μ_0 and μ_1 are usually not GMM.

Proposition 3. Let $\mu_0 \in GMM_d(K_0)$ and $\mu_1 \in GMM_d(K_1)$ be two Gaussian mixtures such that μ_1 cannot be written $T\#\mu_0$ with T affine. Assume also that μ_0 is absolutely continuous with respect to the Lebesgue measure. Let $\gamma \in \Pi(\mu_0, \mu_1)$ be an optimal transport plan between μ_0 and μ_1 . Then γ does not belongs to $GMM_{2d}(\infty)$.

Proof. Since μ_0 is absolutely continuous with respect to the Lebesgue measure, we know that the optimal transport plan is unique and is of the form $\gamma = (\mathrm{Id}, T) \# \mu_0$ for a measurable map $T : \mathbb{R}^d \to \mathbb{R}^d$ that satisfies $T \# \mu_0 = \mu_1$. Thus, if γ belongs to $GMM_{2d}(\infty)$, all of its components must be degenerate Gaussian distributions $\mathcal{N}(m_k, \Sigma_k)$ such that

278 It follows that T must be affine on \mathbb{R}^d , which contradicts the hypotheses of the proposition.

When μ_0 is not absolutely continuous with respect to the Lebesgue measure (which means that one of its components is degenerate), we cannot write γ under the form (2.2), but we conjecture that the previous result usually still holds. A notable exception is the case where all Gaussian components of μ_0 and μ_1 are Dirac masses on \mathbb{R}^d , in which case γ is also a GMM composed of Dirac masses on \mathbb{R}^{2d} .

We conjecture that since optimal plans γ between two GMM are usually not GMM, the barycenters $(P_t)\#\gamma$ between μ_0 and μ_1 are also usually not GMM either (with the exception of t=0,1). Take the one dimensional example of $\mu_0 = \mathcal{N}(0,1)$ and $\mu_1 = \frac{1}{2}(\delta_{-1} + \delta_1)$. Clearly, an optimal transport map between μ_0 and μ_1 is defined as T(x) = sign(x). For $t \in (0,1)$, if we denote by μ_t the barycenter between μ_0 with weight 1-t and μ_1 with weight t, then it is easy to show that μ_t has a density

$$f_t(x) = \frac{1}{1-t} \left(g\left(\frac{x+t}{1-t}\right) \mathbf{1}_{x < -t} + g\left(\frac{x-t}{1-t}\right) \mathbf{1}_{x > t} \right),$$

where g is the density of $\mathcal{N}(0,1)$. The density f_t is equal to 0 on the interval (-t,t) and therefore cannot be the density of a GMM.

4. MW_2 : a distance between Gaussian Mixture Models. In this section, we define a Wasserstein-type distance between Gaussian mixtures ensuring that barycenters between Gaussian mixtures remain Gaussian mixtures. To this aim, we restrict the set of admissible transport plans to Gaussian mixtures and show that the problem is well defined. Thanks to the identifiability results proved in the previous section, we will show that the corresponding optimization problem boils down to a very simple discrete formulation.

4.1. Definition of MW_2 .

Definition 2. Let μ_0 and μ_1 be two Gaussian mixtures. We define

294 (4.1)
$$MW_2^2(\mu_0, \mu_1) := \inf_{\gamma \in \Pi(\mu_0, \mu_1) \cap GMM_{2d}(\infty)} \int_{\mathbb{R}^d \times \mathbb{R}^d} \|y_0 - y_1\|^2 d\gamma(y_0, y_1).$$

First, observe that the problem is well defined since $\Pi(\mu_0, \mu_1) \cap GMM_{2d}(\infty)$ contains at least the product measure $\mu_0 \otimes \mu_1$. Notice also that from the definition we directly have that

$$MW_2(\mu_0, \mu_1) \ge W_2(\mu_0, \mu_1).$$

4.2. An equivalent discrete formulation. Now, we can show that this optimisation problem has a very simple discrete formulation. For $\pi_0 \in \Gamma_{K_0}$ and $\pi_1 \in \Gamma_{K_1}$, we denote by $\Pi(\pi_0, \pi_1)$ the subset of the simplex $\Gamma_{K_0 \times K_1}$ with marginals π_0 and π_1 , *i.e.*

298 (4.2)
$$\Pi(\pi_0, \pi_1) = \{ w \in \mathcal{M}_{K_0, K_1}(\mathbb{R}^+); \ w \mathbf{1}_{K_1} = \pi_0; \ w^t \mathbf{1}_{K_0} = \pi_1 \}$$

299 (4.3)
$$= \{ w \in \mathcal{M}_{K_0, K_1}(\mathbb{R}^+); \ \forall k, \sum_j w_{kj} = \pi_0^k \text{ and } \forall j, \ \sum_k w_{kj} = \pi_1^j \ \}.$$

Proposition 4. Let $\mu_0 = \sum_{k=1}^{K_0} \pi_0^k \mu_0^k$ and $\mu_1 = \sum_{k=1}^{K_1} \pi_1^k \mu_1^k$ be two Gaussian mixtures, then

302 (4.4)
$$MW_2^2(\mu_0, \mu_1) = \min_{w \in \Pi(\pi_0, \pi_1)} \sum_{k, l} w_{kl} W_2^2(\mu_0^k, \mu_1^l).$$

Moreover, if w^* is a minimizer of (4.4), and if $T_{k,l}$ is the W_2 -optimal map between μ_0^k and μ_1^l , then γ^* defined as

$$\gamma^*(x,y) = \sum_{k,l} w_{k,l}^* \, g_{m_0^k, \Sigma_0^k}(x) \, \delta_{y=T_{k,l}(x)}$$

- 303 is a minimizer of (4.1).
- 304 *Proof.* First, let w^* be a solution of the discrete linear program

$$\inf_{w \in \Pi(\pi_0, \pi_1)} \sum_{k,l} w_{kl} W_2^2(\mu_0^k, \mu_1^l).$$

306 For each pair (k, l), let

307
$$\gamma_{kl} = \operatorname{argmin}_{\gamma \in \Pi(\mu_0^k, \mu_1^l)} \int_{\mathbb{R}^d \times \mathbb{R}^d} \|y_0 - y_1\|^2 d\gamma(y_0, y_1)$$

308 and

$$\gamma^* = \sum_{k,l} w_{kl}^* \gamma_{kl}.$$

310 Clearly, $\gamma^* \in \Pi(\mu_0, \mu_1) \cap GMM_{2d}(K_0K_1)$. It follows that

311
$$\sum_{k,l} w_{kl}^* W_2^2(\mu_0^k, \mu_1^l) = \int_{\mathbb{R}^d \times \mathbb{R}^d} \|y_0 - y_1\|^2 d\gamma^*(y_0, y_1)$$

$$\geq \min_{\gamma \in \Pi(\mu_0, \mu_1) \cap GMM_{2d}(K_0 K_1)} \int_{\mathbb{R}^d \times \mathbb{R}^d} \|y_0 - y_1\|^2 d\gamma(y_0, y_1)$$

$$\geq \min_{\gamma \in \Pi(\mu_0, \mu_1) \cap GMM_{2d}(\infty)} \int_{\mathbb{R}^d \times \mathbb{R}^d} \|y_0 - y_1\|^2 d\gamma(y_0, y_1),$$

- 314 because $GMM_{2d}(K_0K_1) \subset GMM_{2d}(\infty)$.
- Now, let γ be any element of $\Pi(\mu_0, \mu_1) \cap GMM_{2d}(\infty)$. Since γ belongs to $GMM_{2d}(\infty)$, there exists an integer K such that $\gamma = \sum_{j=1}^K w_j \gamma_j$. Since $P_0 \# \gamma = \mu_0$, it follows that

$$\sum_{j=1}^{K} w_j P_0 \# \gamma_j = \sum_{k=1}^{K_0} \pi_0^k \mu_0^k.$$

Thanks to the identifiability property shown in the previous section, we know that these two Gaussian mixtures must have the same components, so for each j in $\{1, \ldots K\}$, there is $1 \le k \le K_0$ such that $P_0 \# \gamma_j = \mu_0^k$. In the same way, there is $1 \le l \le K_1$ such that $P_1 \# \gamma_j = \mu_1^l$. It follows that γ_j belongs to $\Pi(\mu_0^k, \mu_1^l)$. We conclude that the mixture γ can be written as a mixture of Gaussian components $\gamma_{kl} \in \Pi(\mu_0^k, \mu_1^l)$, i.e $\gamma = \sum_{k=1}^{K_0} \sum_{l=1}^{K_1} w_{kl} \gamma_{kl}$. Since $P_0 \# \gamma = \mu_0$ and $P_1 \# \gamma = \mu_1$, we know that $w \in \Pi(\pi_0, \pi_1)$. As a consequence,

$$\int_{\mathbb{R}^d \times \mathbb{R}^d} \|y_0 - y_1\|^2 d\gamma(y_0, y_1) \ge \sum_{k=1}^{K_0} \sum_{l=1}^{K_1} w_{kl} W_2^2(\mu_0^k, \mu_1^l) \ge \sum_{k=1}^{K_0} \sum_{l=1}^{K_1} w_{kl}^* W_2^2(\mu_0^k, \mu_1^l).$$

This inequality holds for any γ in $\Pi(\mu_0, \mu_1) \cap GMM_{2d}(\infty)$, which concludes the proof.

The discrete form (4.4) has been recently proposed as an ingenious alternative to W_2 in the machine learning literature [6, 7]. Under this form, however, it was not obvious that the definition was not ambiguous, in the sense that the value of the minimium is the same whatever the parametrization of the Gaussian mixtures μ_0 and μ_1 . Definition (4.1) clarifies this question.

Observe also that we do not use in the definition and in the proof the fact that the ground cost is quadratic. Definition 2 can easily be generalized to other cost functions $c : \mathbb{R}^{2d} \to \mathbb{R}$. The reason why we focus on the quadratic cost is that optimal transport plans between Gaussian measures for W_2 can be computed explicitly. It follows from the equivalence between the continuous and discrete forms of MW_2 that the solution of (4.1) is very easy to compute in practice. Another consequence of this equivalence is that there exists at least one optimal plan γ^* for (4.1) containing less than $K_0 + K_1 - 1$ Gaussian components.

Corollary 1. Let $\mu_0 = \sum_{k=1}^{K_0} \pi_0^k \mu_0^k$ and $\mu_1 = \sum_{k=1}^{K_1} \pi_1^k \mu_1^k$ be two Gaussian mixtures on \mathbb{R}^d , then the infimum in (4.1) is attained for a given $\gamma^* \in \Pi(\mu_0, \mu_1) \cap GMM_{2d}(K_0 + K_1 - 1)$.

Proof. This follows directly from the proof that there exists at least one optimal w^* for (4.1) containing less than $K_0 + K_1 - 1$ Gaussian components (see [20]).

4.3. An example in one dimension. In order to illustrate the behavior of the optimal maps for MW_2 , we focus here on a very simple example in one dimension, where μ_0 and μ_1 are the following mixtures of two Gaussian components

$$\mu_0 = 0.3\mathcal{N}(0.2, 0.03) + 0.7\mathcal{N}(0.4, 0.04),$$

$$\mu_1 = 0.6\mathcal{N}(0.6, 0.06) + 0.4\mathcal{N}(0.8, 0.07).$$

Figure 1 shows the optimal transport plans between μ_0 (in blue) and μ_1 (in red), both for the Wasserstein distance W_2 and for MW_2 . As we can observe, the optimal transport plan for MW_2 (a probability measure on $\mathbb{R} \times \mathbb{R}$) is a mixture of three degenerate Gaussians measures supported by 1D lines.

- 4.4. Metric properties of MW_2 and displacement interpolation.
- 4.4.1. Metric properties of MW_2 .

Proposition 5. MW_2 defines a metric on $GMM_d(\infty)$ and the space $GMM_d(\infty)$ equipped with the distance MW_2 is a geodesic space.

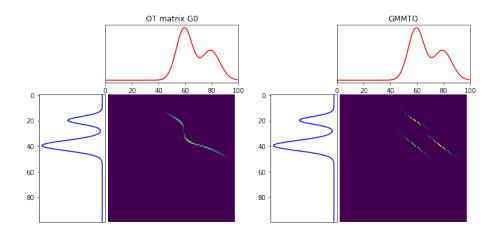


Figure 1. Transport plans between two mixtures of Gaussians μ_0 (in blue) and μ_1 (in red). Left, optimal transport plan for W_2 . Right, optimal transport plan for MW_2 . These examples have been computed using the Python Optimal Transport (POT) library [13].

This proposition can be proved very easily by making use of the discrete formulation (4.4) of the distance (see for instance [6]). For the sake of completeness, we provide in the following a proof of the proposition using only the continuous formulation of MW_2 .

Proof. First, observe that MW_2 is obviously symmetric and positive. It is also clear that for any Gaussian mixture μ , $MW_2(\mu, \mu) = 0$. Conversely, assume that $MW_2(\mu_0, \mu_1) = 0$, it implies that $W_2(\mu_0, \mu_1) = 0$ and thus $\mu_0 = \mu_1$ since W_2 is a distance.

It remains to show that MW_2 satisfies the triangle inequality. This is a classical consequence of the gluing lemma, but we must be careful to check that we the constructed measure remains a Gaussian mixture. Let μ_0, μ_1, μ_2 be three Gaussian mixtures on \mathbb{R}^d . Let γ_{01} and γ_{12} be optimal plans respectively for (μ_0, μ_1) and (μ_1, μ_2) for the problem MW_2 (which means that γ_{01} and γ_{12} are both GMM on \mathbb{R}^{2d}). The classical gluing lemma consists in disintegrating γ_{01} and γ_{12} into

$$d\gamma_{01}(y_0, y_1) = d\gamma_{01}(y_0|y_1)d\mu_1(y_1)$$
 and $d\gamma_{12}(y_1, y_2) = d\gamma_{12}(y_2|y_1)d\mu_1(y_1)$,

369 and to define

$$d\gamma_{012}(y_0, y_1, y_2) = d\gamma_{01}(y_0|y_1)d\mu_1(y_1)d\gamma_{12}(y_2|y_1),$$

which boils down to assume independence conditionnally to the value of y_1 . Since γ_{01} and γ_{12} are Gaussian mixtures on \mathbb{R}^{2d} , the conditional distributions $d\gamma_{01}(y_0|y_1)$ and $d\gamma_{12}(y_2|y_1)$ are also Gaussian mixtures for all y_1 in the support of μ_1 (recalling that μ_1 is the marginal on y_1 of both γ_{01} and γ_{12}). If we define a distribution γ_{02} by integrating γ_{012} over the variable y_1 , i.e.

$$d\gamma_{02}(y_0, y_2) = \int_{y_1 \in \mathbb{R}^d} d\gamma_{012}(y_0, y_1, y_2) = \int_{y_1 \in \text{Supp}(\mu_1)} d\gamma_{01}(y_0|y_1) d\mu_1(y_1) d\gamma_{12}(y_2|y_1)$$

then γ_{02} is obviously also a Gaussian mixture on \mathbb{R}^{2d} with marginals μ_0 and μ_2 . The rest of

the proof is classical. Indeed, we can write

379
$$MW_2^2(\mu_0, \mu_2) \le \int_{\mathbb{R}^d \times \mathbb{R}^d} \|y_0 - y_2\|^2 d\gamma_{02}(y_0, y_2) = \int_{\mathbb{R}^d \times \mathbb{R}^d \times \mathbb{R}^d} \|y_0 - y_2\|^2 d\gamma_{012}(y_0, y_1, y_2).$$

Writing $||y_0 - y_2||^2 = ||y_0 - y_1||^2 + ||y_1 - y_2||^2 + 2\langle y_0 - y_1, y_1 - y_2 \rangle$ (with \langle , \rangle the Euclidean scalar product on \mathbb{R}^d), and using the Cauchy-Schwarz inequality, it follows that

383
$$MW_2^2(\mu_0, \mu_2) \le \left(\sqrt{\int_{\mathbb{R}^{2d}} \|y_0 - y_1\|^2 d\gamma_{01}(y_0, y_1)} + \sqrt{\int_{\mathbb{R}^{2d}} \|y_1 - y_2\|^2 d\gamma_{12}(y_1, y_2)}\right)^2.$$

The triangle inequality follows by taking for γ_{01} (resp. γ_{12}) the optimal plan for MW_2 between μ_0 and μ_1 (resp. μ_1 and μ_2).

Now, let us show that $GMM_d(\infty)$ equipped with the distance MW_2 is a geodesic space. For a path $\rho = (\rho_t)_{t \in [0,1]}$ in $GMM_d(\infty)$ (meaning that each ρ_t is a GMM on \mathbb{R}^d), we can define its length for MW_2 by

$$\operatorname{Len}_{MW_2}(\rho) = \operatorname{Sup}_{N;0=t_0 \le t_1 \dots \le t_N=1} \sum_{i=1}^N MW_2(\rho_{t_{i-1}}, \rho_{t_i}) \in [0, +\infty].$$

Let $\mu_0 = \sum_k \pi_0^k \mu_0^k$ and $\mu_1 = \sum_l \pi_1^l \mu_1^l$ be two GMM. Since MW_2 satisfies the triangle inequality,

we always have that $\text{Len}_{MW_2}(\rho) \geq MW_2(\mu_0, \mu_1)$ for all paths ρ such that $\rho_0 = \mu_0$ and

389 $\rho_1 = \mu_1$. To prove that $(GMM_d(\infty), MW_2)$ is a geodesic space we just have to exhibit a path

390 ρ connecting μ_0 to μ_1 and such that its length is equal to $MW_2(\mu_0, \mu_1)$.

We write γ^* the optimal transport plan between μ_0 and μ_1 . For $t \in (0,1)$ we can define

$$\mu_t = (P_t) \# \gamma^*$$
.

391 Let $t < s \in [0,1]$ and define $\gamma_{t,s}^* = (P_t, P_s) \# \gamma^*$. Then $\gamma_{t,s}^* \in \Pi(\mu_t, \mu_s) \cap GMM_{2d}(\infty)$ and 392 therefore

393
$$MW_{2}(\mu_{t}, \mu_{s})^{2} = \min_{\widetilde{\gamma} \in \Pi(\mu_{t}, \mu_{s}) \cap GMM_{2d}(\infty)} \iint \|y_{0} - y_{1}\|^{2} d\widetilde{\gamma}(y_{0}, y_{1})$$

$$\leq \iint \|y_{0} - y_{1}\|^{2} d\gamma_{t,s}^{*}(y_{0}, y_{1}) = \iint \|P_{t}(y_{0}, y_{1}) - P_{s}(y_{0}, y_{1})\|^{2} d\gamma^{*}(y_{0}, y_{1})$$

$$= \iint \|(1 - t)y_{0} + ty_{1} - (1 - s)y_{0} - sy_{1}\|^{2} d\gamma^{*}(y_{0}, y_{1})$$

$$= (s - t)^{2}MW_{2}(\mu_{0}, \mu_{1})^{2}.$$

Thus we have that $MW_2(\mu_t, \mu_s) \leq (s-t)MW_2(\mu_0, \mu_1)$ Now, by the triangle inequality,

399
$$MW_2(\mu_0, \mu_1) \leq MW_2(\mu_0, \mu_t) + MW_2(\mu_t, \mu_s) + MW_2(\mu_s, \mu_1)$$

$$\leq (t+s-t+1-s)MW_2(\mu_0, \mu_1).$$

Therefore all inequalities are equalities, and $MW_2(\mu_t, \mu_s) = (s - t)MW_2(\mu_0, \mu_1)$ for all $0 \le t \le s \le 1$. This implies that the MW_2 length of the path $(\mu_t)_t$ is equal to $MW_2(\mu_0, \mu_1)$. It allows us to conclude that $(GMM_d(\infty), MW_2)$ is a geodesic space, and we have also given the explicit expression of the geodesic.

The following Corollary is a direct consequence of the previous results.

Corollary 2. The barycenters between $\mu_0 = \sum_k \pi_0^k \mu_0^k$ and $\mu_1 = \sum_l \pi_1^l \mu_1^l$ all belong to $GMM_d(\infty)$ and can be written explicitly as

$$\forall t \in [0, 1], \quad \mu_t = P_t \# \gamma^* = \sum_{k,l} w_{k,l}^* \mu_t^{k,l},$$

where w^* is an optimal solution of (4.4), and $\mu_t^{k,l}$ is the displacement interpolation between μ_0^k and μ_1^l . When Σ_0^k is non-singular, it is given by

$$\mu_t^{k,l} = ((1-t)\mathrm{Id} + tT_{k,l}) \# \mu_0^k,$$

with $T_{k,l}$ the affine transport map between μ_0^k and μ_1^l given by Equation (2.9). These barycenters have less than $K_0 + K_1 - 1$ components.

4.4.2. 1D and 2D barycenter examples.

409

410

411

412

413

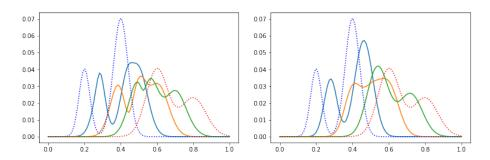


Figure 2. Barycenters μ_t between two Gaussian mixtures μ_0 (blue dotted curve) and μ_1 (red dotted curve). On the left, barycenters for the metric W_2 . On the right, barycenters for the metric MW_2 . The barycenters are computed for t = 0.25, 0.5 and 0.75.

One dimensional case. Figure 2 shows barycenters μ_t for t = 0.25, 0.5 and 0.75 between the μ_0 and μ_1 defined in Section 4.3, for both the metric W_2 and MW_2 . Observe that the barycenters computed for MW_2 are a bit more regular (we know that they are mixtures of at most 3 Gaussian components) than those obtained for W_2 .




Figure 3. Barycenters μ_t between two Gaussian mixtures μ_0 (first column) and μ_1 (last column). Top: barycenters for the metric W_2 . Bottom: barycenters for the metric MW_2 . The barycenters are computed for t = 0.0, 0.2, 0.4, 0.6, 0.8, 1.0.

431

432

433

434

435

436 437

438

439 440

Two dimensional case. Figure 3 shows barycenters μ_t between the following two dimensional mixtures

416
$$\mu_0 = 0.5 \mathcal{N}\left(\begin{pmatrix} 0.3 \\ 0.3 \end{pmatrix}, 0.01 I_2 \right) + 0.5 \mathcal{N}\left(\begin{pmatrix} 0.7 \\ 0.4 \end{pmatrix}, 0.01 I_2 \right),$$

417
418 $\mu_1 = 0.45 \mathcal{N}\left(\begin{pmatrix} 0.5\\ 0.6 \end{pmatrix}, 0.01 I_2 \right) + 0.55 \mathcal{N}\left(\begin{pmatrix} 0.4\\ 0.25 \end{pmatrix}, 0.01 I_2 \right),$

where I_2 is the 2 × 2 identity matrix. Notice that the MW_2 geodesic looks like a simple displacement of both Gaussians to new positions, even if some mass is transferred from one to the other since $\pi_0 \neq \pi_1$. In the W_2 geodesic, we clearly see that the mass of each Gaussian is splitted in two halves which are displaced to the two final Gaussian components.

5. Comparison between MW_2 and W_2 .

Proposition 6. Let $\mu_0 \in GMM_d(K_0)$ and $\mu_1 \in GMM_d(K_1)$ be two Gaussian mixtures, written as in (3.1). Then,

$$W_2(\mu_0, \mu_1) \le MW_2(\mu_0, \mu_1) \le W_2(\mu_0, \mu_1) + \sum_{i=0,1} \left(2 \sum_{k=1}^{K_i} \pi_i^k \operatorname{trace}(\Sigma_i^k) \right)^{\frac{1}{2}}.$$

- 427 The left-hand side inequality is attained when for instance
- 428• μ_0 and μ_1 are both composed of only one Gaussian component,
- 429• μ_0 and μ_1 are finite linear combinations of Dirac masses,
- 430• μ_1 is obtained from μ_0 by an affine transformation.

As we already noticed it, the first inequality is obvious and follows from the definition of MW_2 . It might not be completely intuitive that MW_2 can indeed be strictly larger than W_2 because of the density property of $GMM_d(\infty)$ in $\mathcal{P}_2(\mathbb{R}^d)$. This follows from the fact that our optimization problem has constraints $\gamma \in \Pi(\mu_0, \mu_1)$. Even if any measure γ in $\Pi(\mu_0, \mu_1)$ can be approximated by a sequence of Gaussian mixtures, this sequence of Gaussian mixtures will generally not belong to $\Pi(\mu_0, \mu_1)$, hence explaining the difference between MW_2 and W_2 .

In order to show that MW_2 is always smaller than the sum of W_2 plus a term depending on the trace of the covariance matrices of the two Gaussian mixtures, we start with a lemma which makes more explicit the distance MW_2 between a Gaussian mixture and a mixture of Dirac distributions.

Lemma 5.1. Let $\mu_0 = \sum_{k=1}^{K_0} \pi_0^k \mu_0^k$ with $\mu_0^k = \mathcal{N}(m_0^k, \Sigma_0^k)$ and $\mu_1 = \sum_{k=1}^{K_1} \pi_1^k \delta_{m_1^k}$. Let $\tilde{\mu}_0 = \sum_{k=1}^{K_0} \pi_0^k \delta_{m_0^k}$ ($\tilde{\mu}_0$ only retains the means of μ_0). Then,

$$MW_2^2(\mu_0, \mu_1) = W_2^2(\tilde{\mu}_0, \mu_1) + \sum_{k=1}^{K_0} \pi_0^k \operatorname{trace}(\Sigma_0^k).$$

Proof.

$$444 \quad MW_2^2(\mu_0, \mu_1) = \inf_{w \in \Pi(\pi_0, \pi_1)} \sum_{k,l} w_{kl} W_2^2(\mu_0^k, \delta_{m_1^k}) = \inf_{w \in \Pi(\pi_0, \pi_1)} \sum_{k,l} w_{kl} \left(\|m_1^l - m_0^k\|^2 + \operatorname{trace}(\Sigma_0^k) \right)$$

$$=\inf_{w\in\Pi(\pi_0,\pi_1)}\sum_{k,l}w_{kl}\|m_1^l-m_0^k\|^2+\sum_k\pi_0^k\mathrm{trace}(\Sigma_0^k)=W_2^2(\tilde{\mu}_0,\mu_1)+\sum_{k=1}^{K_0}\pi_0^k\mathrm{trace}(\Sigma_0^k).$$

- In other words, the squared distance MW_2^2 between μ_0 and μ_1 is the sum of the squared Wasserstein distance between $\tilde{\mu}_0$ and μ_1 and a linear combination of the traces of the covari-
- ance matrices of the components of μ_0 . We are now in a position to show the other inequality
- 449 between MW_2 and W_2 .
- 450 Proof of Proposition 6. Let $(\mu_0^n)_n$ and $(\mu_1^n)_n$ be two sequences of mixtures of Dirac masses 451 respectively converging to μ_0 and μ_1 in $\mathcal{P}_2(\mathbb{R}^d)$. Since MW_2 is a distance,

452
$$MW_2(\mu_0, \mu_1) \leq MW_2(\mu_0^n, \mu_1^n) + MW_2(\mu_0, \mu_0^n) + MW_2(\mu_1, \mu_1^n)$$

$$= W_2(\mu_0^n, \mu_1^n) + MW_2(\mu_0, \mu_0^n) + MW_2(\mu_1, \mu_1^n).$$

- We study in the following the limits of these three terms when $n \to +\infty$.
- First, observe that $MW_2(\mu_0^n, \mu_1^n) = W_2(\mu_0^n, \mu_1^n) \longrightarrow_{n \to \infty} W_2(\mu_0, \mu_1)$ since W_2 is continuous on $\mathcal{P}_2(\mathbb{R}^d)$.

Second, using Lemma 5.1, for i = 0, 1,

$$MW_2^2(\mu_i, \mu_i^n) = W_2^2(\tilde{\mu}_i, \mu_i^n) + \sum_{k=1}^{K_i} \pi_i^k \operatorname{trace}(\Sigma_i^k) \longrightarrow_{n \to \infty} W_2^2(\tilde{\mu}_i, \mu_i) + \sum_{k=1}^{K_i} \pi_i^k \operatorname{trace}(\Sigma_i^k).$$

Define the measure $d\gamma(x,y) = \sum_{k=1}^{K_i} \pi_i^k \delta_{m_i^k}(y) g_{m_i^k, \Sigma_i^k}(x) dx$, with $g_{m_i^k, \Sigma_i^k}$ the probability density function of the Gaussian distribution $\mathcal{N}(m_i^k, \Sigma_i^k)$. The probability measure γ belongs to $\Pi(\mu_i, \tilde{\mu}_i)$, so

460
$$W_2^2(\mu_i, \tilde{\mu}_i) \le \int \|x - y\|^2 d\gamma(x, y) = \sum_{k=1}^{K_i} \pi_i^k \int_{\mathbb{R}^d} \|x - m_i^k\|^2 g_{m_i^k, \Sigma_i^k}(x) dx$$

$$= \sum_{k=1}^{K_i} \pi_i^k \operatorname{trace}(\Sigma_i^k).$$

462 We conclude that

463
$$MW_2(\mu_0, \mu_1) \le \lim \inf_{n \to \infty} \left(W_2(\mu_0^n, \mu_1^n) + MW_2(\mu_0, \mu_0^n) + MW_2(\mu_1, \mu_1^n) \right)$$

$$\leq W_2(\mu_0, \mu_1) + \left(W_2^2(\tilde{\mu}_0, \mu_0) + \sum_{k=1}^{K_0} \pi_0^k \operatorname{trace}(\Sigma_0^k)\right)^{\frac{1}{2}} + \left(W_2^2(\tilde{\mu}_1, \mu_1) + \sum_{k=1}^{K_1} \pi_1^k \operatorname{trace}(\Sigma_1^k)\right)^{\frac{1}{2}}$$

$$\leq W_2(\mu_0, \mu_1) + \left(2\sum_{k=1}^{K_0} \pi_0^k \operatorname{trace}(\Sigma_0^k)\right)^{\frac{1}{2}} + \left(2\sum_{k=1}^{K_1} \pi_1^k \operatorname{trace}(\Sigma_1^k)\right)^{\frac{1}{2}}.$$

This ends the proof of the proposition.

Observe that if μ is a Gaussian distribution $\mathcal{N}(m,\Sigma)$ and μ^n a distribution supported by a finite number of points which converges to μ in $\mathcal{P}_2(\mathbb{R}^d)$, then

$$W_2^2(\mu,\mu^n) \longrightarrow_{n\to\infty} 0$$

and 467

468

$$MW_2(\mu, \mu^n) = \left(W_2^2(\tilde{\mu}, \mu^n) + \operatorname{trace}(\Sigma)\right)^{\frac{1}{2}} \longrightarrow_{n \to \infty} (2\operatorname{trace}(\Sigma))^{\frac{1}{2}} \neq 0.$$

- Let us also remark that if μ_0 and μ_1 are Gaussian mixtures such that $\max_{k,i} \operatorname{trace}(\Sigma_i^k) \leq \varepsilon$, 469
- then 470
- $MW_2(\mu_0, \mu_1) \leq W_2(\mu_0, \mu_1) + 2\sqrt{2\varepsilon}$ 471
- 6. Multi-marginal formulation and barvcenters. 472
- **6.1.** Multi-marginal formulation for MW_2 . Let $\mu_0, \mu_1, \dots, \mu_{J-1}$ be J Gaussian mixtures 473
- on \mathbb{R}^d , and let $\lambda_0, \ldots \lambda_{J-1}$ be J positive weights summing to 1. The multi-marginal version
- of our optimal transport problem restricted to Gaussian mixture models can be written 475

476
$$MMW_2(\mu_0, \dots, \mu_{J-1}) := \inf_{\gamma \in \Pi(\mu_0, \dots, \mu_{J-1}) \cap GMM_{Jd}(\infty)} \int_{\mathbb{R}^{dJ}} c(x_0, \dots, x_{J-1}) d\gamma(x_0, \dots, x_{J-1}),$$

where 477

478 (6.2)
$$c(x_0, \dots, x_{J-1}) = \sum_{i=0}^{J-1} \lambda_i ||x_i - B(x)||^2 = \frac{1}{2} \sum_{i,j=0}^{J-1} \lambda_i \lambda_j ||x_i - x_j||^2$$

- and where $\Pi(\mu_0, \mu_1, \dots, \mu_{J-1})$ is the set of probability measures on $(\mathbb{R}^d)^J$ having $\mu_0, \mu_1, \dots, \mu_{J-1}$ 479
- μ_{J-1} as marginals. 480
- Writing for every j, $\mu_j = \sum_{k=1}^{K_j} \pi_j^k \mu_j^k$, and using exactly the same arguments as in Proposition 4, we can easily show the following result. 481
- 482
- Proposition 7. The optimisation problem (6.1) can be rewritten under the discrete form 483

484 (6.3)
$$MMW_2(\mu_0, \dots, \mu_{J-1}) = \min_{w \in \Pi(\pi_0, \dots, \pi_{J-1})} \sum_{k_0, \dots, k_{J-1} = 1}^{K_0, \dots, K_{J-1}} w_{k_0 \dots k_{J-1}} MW_2^2(\mu_0^{k_0}, \dots, \mu_{J-1}^{k_{J-1}}),$$

- where $\Pi(\pi_0, \pi_1, \dots, \pi_{J-1})$ is the subset of tensors w in $\mathcal{M}_{K_0, K_1, \dots, K_{J-1}}(\mathbb{R}^+)$ having $\pi_0, \pi_1, \dots, \pi_{J-1}$ 485
- ..., π_{J-1} as discrete marginals, i.e. such that 486

487 (6.4)
$$\forall j \in \{0, \dots, J-1\}, \ \forall k \in \{1, \dots, K_j\}, \sum_{\substack{1 \le k_0 \le K_0 \\ 1 \le k_{j-1} \le K_{j-1} \\ k_j = k}} w_{k_0 k_1 \dots k_{J-1}} = \pi_j^k.$$

Moreover, the solution γ^* of (6.1) can be written

489 (6.5)
$$\gamma^* = \sum_{\substack{1 \le k_0 \le K_0 \\ 1 \le k_{J-1} \le K_{J-1}}} w_{k_0 k_1 \dots k_{J-1}}^* \gamma_{k_0 k_1 \dots k_{J-1}}^*,$$

- where w^* is solution of (6.3) and $\gamma^*_{k_0k_1...k_{J-1}}$ is the optimal multi-marginal plan between the 490
- Gaussian measures $\mu_0^{k_0}, \ldots, \mu_{J-1}^{k_{J-1}}$ (see Section 2.5.2). 491
- From Section 2.5.2, we know how to construct the optimal multi-marginal plans $\gamma_{k_0k_1...k_{J-1}}^*$, 492
- which means that computing a solution for (6.1) boils down to solve the linear program (6.3)493
- in order to find w^* . 494
- **6.2.** Link with the MW_2 -barycenters. We will now show the link between the previous 495 multi-marginal problem and the barycenters for MW_2 . 496
- Proposition 8. The barycenter problem 497

498 (6.6)
$$\inf_{\nu \in GMM_d(\infty)} \sum_{j=0}^{J-1} \lambda_j M W_2^2(\mu_j, \nu),$$

- has a solution given by $\nu^* = B \# \gamma^*$, where γ^* is an optimal plan for the multi-marginal problem (6.1).500
- *Proof.* For any $\gamma \in \Pi(\mu_0, \dots, \mu_{J-1}) \cap GMM_{Jd}(\infty)$, we define $\gamma_j = (P_j, B) \# \gamma$, with B the barycenter application defined in (2.4) and $P_j : (\mathbb{R}^d)^J \to \mathbb{R}^d$ such that $P(x_0, \dots, x_{J-1}) = x_j$. 501
- 502
- Observe that γ_j belongs to $\Pi(\mu_j, \nu)$ with $\nu = B \# \gamma$. The probability measure γ_j also belongs
- to $GMM_{2d}(\infty)$ since (P_i, B) is a linear application. It follows that 504

$$\int_{(\mathbb{R}^d)^J} \sum_{j=0}^{J-1} \lambda_j \|x_j - B(x)\|^2 d\gamma(x_0, \dots, x_{J-1}) = \sum_{j=0}^{J-1} \lambda_j \int_{(\mathbb{R}^d)^J} \|x_j - B(x)\|^2 d\gamma(x_0, \dots, x_{J-1})$$

$$= \sum_{j=0}^{J-1} \lambda_j \int_{\mathbb{R}^d \times \mathbb{R}^d} \|x_j - y\|^2 d\gamma_j(x_j, y)$$

$$\geq \sum_{j=0}^{J-1} \lambda_j M W_2^2(\mu_j, \nu).$$
508

This inequality holds for any arbitrary $\gamma \in \Pi(\mu_0, \dots, \mu_{J-1}) \cap GMM_{Jd}(\infty)$, thus 509

510
$$MMW_2(\mu_0, \dots, \mu_{J-1}) \ge \inf_{\nu \in GMM_d(\infty)} \sum_{j=0}^{J-1} \lambda_j MW_2^2(\mu_j, \nu).$$

Conversely, for any ν in $GMM_d(\infty)$, we can write $\nu = \sum_{l=1}^L \pi_{\nu}^l \nu^l$, the ν^l being Gaussian 511 probability measures. We also write $\mu_j = \sum_{k=1}^{K_j} \pi_j^k \mu_j^k$, and we call w^j the optimal discrete 512

plan for MW_2 between the mixtures μ_j and ν (see Equation (4.4)). Then,

$$\sum_{j=0}^{J-1} \lambda_j M W_2^2(\mu_j, \nu) = \sum_{j=0}^{J-1} \lambda_j \sum_{k,l} w_{k,l}^j W_2^2(\mu_j^k, \nu^l).$$

Now, if we define a $K_0 \times \cdots \times K_{J-1} \times L$ tensor α and a $K_0 \times \cdots \times K_{J-1}$ tensor $\overline{\alpha}$ by

517
$$\alpha_{k_0...k_{J-1}l} = \frac{\prod_{j=0}^{J-1} w_{k_j,l}^j}{(\pi_{\nu}^l)^{J-1}} \quad \text{and} \quad \overline{\alpha}_{k_0...k_{J-1}} = \sum_{l=1}^L \alpha_{k_0...k_{J-1}l},$$

518 clearly $\alpha \in \Pi(\pi_0, \dots, \pi_{J-1}, \pi_{\nu})$ and $\overline{\alpha} \in \Pi(\pi_0, \dots, \pi_{J-1})$. Moreover,

$$\sum_{j=0}^{J-1} \lambda_{j} M W_{2}^{2}(\mu_{j}, \nu) = \sum_{j=0}^{J-1} \lambda_{j} \sum_{k_{j}=1}^{K_{j}} \sum_{l=1}^{L} w_{k_{j}, l}^{j} W_{2}^{2}(\mu_{j}^{k_{j}}, \nu^{l})$$

$$= \sum_{j=0}^{J-1} \lambda_{j} \sum_{k_{1}, \dots, k_{J-1}, l} \alpha_{k_{0} \dots k_{J-1} l} W_{2}^{2}(\mu_{j}^{k_{j}}, \nu^{l})$$

$$= \sum_{k_{1}, \dots, k_{J-1}, l} \alpha_{k_{0} \dots k_{J-1} l} \sum_{j=0}^{J-1} \lambda_{j} W_{2}^{2}(\mu_{j}^{k_{j}}, \nu^{l})$$

$$\geq \sum_{k_{1}, \dots, k_{J-1}, l} \alpha_{k_{0} \dots k_{J-1} l} M W_{2}^{2}(\mu_{0}^{k_{0}}, \dots, \mu_{J-1}^{k_{J-1}}) \quad \text{(see Equation (2.7))}$$

$$= \sum_{k_{1}, \dots, k_{J-1}, l} \overline{\alpha}_{k_{0} \dots k_{J-1}} M W_{2}^{2}(\mu_{0}^{k_{0}}, \dots, \mu_{J-1}^{k_{J-1}}) \geq M M W_{2}^{2}(\mu_{0}, \dots, \mu_{J-1}),$$

$$= \sum_{k_{1}, \dots, k_{J-1}} \overline{\alpha}_{k_{0} \dots k_{J-1}} M W_{2}^{2}(\mu_{0}^{k_{0}}, \dots, \mu_{J-1}^{k_{J-1}}) \geq M M W_{2}^{2}(\mu_{0}, \dots, \mu_{J-1}),$$

the last inequality being a consequence of Proposition 7. Since this holds for any arbitrary ν in $GMM_d(\infty)$, this ends the proof.

The following corollary gives a more explicit formulation for the barycenters for MW_2 , and shows that the number of Gaussian components in the mixture is much smaller than $\prod_{j=0}^{J-1} K_j$.

Corollary 3. Let μ_0, \ldots, μ_{J-1} be J Gaussian mixtures such that all the involved covariance matrices are positive definite, then the solution of (6.8) can be written

532 (6.7)
$$\nu = \sum_{k_0, \dots, k_{J-1}} w_{k_0 \dots k_{J-1}}^* \nu_{k_0 \dots k_{J-1}}$$

533 where $\nu_{k_0...k_{J-1}}$ is the Gaussian barycenter for W_2 between the components $\mu_0^{k_0}, \ldots, \mu_{J-1}^{k_{J-1}}$, and 534 w* is the optimal solution of (6.3). Moreover, this barycenter has less than $K_0 + \cdots + K_{J-1} -$ 535 J+1 non-zero coefficients.

Proof. This follows directly from the proof of the previous propositions. The linear pro-537 gram (6.3) has $K_0 + \cdots + K_{J-1} - J + 1$ affine constraints, and thus must have at least a 538 solution with less than $K_0 + \cdots + K_{J-1} - J + 1$ components. To conclude this section, it is important to emphasize that the problem of barycenters for the distance MW_2 , as defined in (6.8), is completely different from

541 (6.8)
$$\inf_{\nu \in GMM_d(\infty)} \sum_{j=0}^{J-1} \lambda_j W_2^2(\mu_j, \nu).$$

547

548

549

550

551

552

562

563

564

565

566

568

569

570

Indeed, since $GMM_d(\infty)$ is dense in $\mathcal{P}_2(\mathbb{R}^d)$ and the total cost on the right is continuous on $\mathcal{P}_2(\mathbb{R}^d)$, the infimum in (6.8) is exactly the same as the infimum over $\mathcal{P}_2(\mathbb{R}^d)$. Even if the barycenter for W_2 is not a mixture itself, it can be approximated by a sequence of Gaussian mixtures with any desired precision. Of course, these mixtures might have a very high number of components in practice.

6.3. Some examples. The previous propositions give us a very simple way to compute barycenters between Gaussian mixtures for the metric MW_2 . For given mixtures μ_0, \ldots, μ_{J-1} , we first compute all the values $MW_2(\mu_0^{k_0}, \ldots, \mu_{J-1}^{k_{J-1}})$ between their components (and these values can be computed iteratively, see Section 2.5.2) and the corresponding Gaussian barycenters $\nu_{k_0...k_{J-1}}$. Then we solve the linear program (6.3) to find w^* .

Figure 4 shows the barycenters between the following simple two dimensional mixtures

$$\mu_{0} = \frac{1}{3} \mathcal{N} \left(\begin{pmatrix} 0.5 \\ 0.75 \end{pmatrix}, 0.025 \begin{pmatrix} 0.1 & 0 \\ 0 & 0.05 \end{pmatrix} \right) + \frac{1}{3} \mathcal{N} \left(\begin{pmatrix} 0.5 \\ 0.25 \end{pmatrix}, 0.025 \begin{pmatrix} 0.1 & 0 \\ 0 & 0.05 \end{pmatrix} \right) \\
+ \frac{1}{3} \mathcal{N} \left(\begin{pmatrix} 0.5 \\ 0.5 \end{pmatrix}, 0.025 \begin{pmatrix} 0.06 & 0 \\ 0.05 & 0.05 \end{pmatrix} \right), \\
555 \qquad \mu_{1} = \frac{1}{4} \mathcal{N} \left(\begin{pmatrix} 0.25 \\ 0.25 \end{pmatrix}, 0.01I_{2} \right) + \frac{1}{4} \mathcal{N} \left(\begin{pmatrix} 0.75 \\ 0.75 \end{pmatrix}, 0.01I_{2} \right) + \frac{1}{4} \mathcal{N} \left(\begin{pmatrix} 0.7 \\ 0.25 \end{pmatrix}, 0.01I_{2} \right) \\
+ \frac{1}{4} \mathcal{N} \left(\begin{pmatrix} 0.25 \\ 0.75 \end{pmatrix}, 0.025 \begin{pmatrix} 1 & 0 \\ 0 & 0.05 \end{pmatrix} \right) + \frac{1}{4} \mathcal{N} \left(\begin{pmatrix} 0.5 \\ 0.25 \end{pmatrix}, 0.025 \begin{pmatrix} 1 & 0 \\ 0 & 0.05 \end{pmatrix} \right) \\
+ \frac{1}{4} \mathcal{N} \left(\begin{pmatrix} 0.25 \\ 0.5 \end{pmatrix}, 0.025 \begin{pmatrix} 0.05 & 0 \\ 0 & 1 \end{pmatrix} \right) + \frac{1}{4} \mathcal{N} \left(\begin{pmatrix} 0.75 \\ 0.5 \end{pmatrix}, 0.025 \begin{pmatrix} 0.05 & 0 \\ 0 & 1 \end{pmatrix} \right), \\
559 \qquad \mu_{3} = \frac{1}{3} \mathcal{N} \left(\begin{pmatrix} 0.8 \\ 0.7 \end{pmatrix}, 0.01 \begin{pmatrix} 2 & 0 \\ 1 & 1 \end{pmatrix} \right) + \frac{1}{3} \mathcal{N} \left(\begin{pmatrix} 0.2 \\ 0.7 \end{pmatrix}, 0.01 \begin{pmatrix} 2 & 0 \\ -1 & 1 \end{pmatrix} \right) \\
+ \frac{1}{3} \mathcal{N} \left(\begin{pmatrix} 0.5 \\ 0.3 \end{pmatrix}, 0.01 \begin{pmatrix} 6 & 0 \\ 0 & 1 \end{pmatrix} \right), \\
560 \\ 561 \end{cases}$$

where I_2 is the 2×2 identity matrix. Each barycenter is a mixture of at most $K_0 + K_1 + K_2 + K_3 - 4 + 1 = 11$ components. By thresholding the mixtures densities, this yields barycenters between 2-D shapes.

To go further, Figure 5 shows barycenters where more involved shapes have been approximated by mixtures of 12 Gaussian components each. Observe that, even if some of the original shapes (the star, the cross) have symmetries, these symmetries are not necessarily respected by the estimated GMM, and thus not preserved in the barycenters. This could be easily solved by imposing some symmetry in the GMM estimation for these shapes.

7. Using MW_2 in practice.




Figure 4. MW_2 -barycenters between 4 Gaussian mixtures μ_0 , μ_1 , μ_2 and μ_3 . On the left, some level sets of the distributions are displayed. On the right, densities thresholded at level 1 are displayed. We use bilinear weights with respect to the four corners of the square.

7.1. Extension to probability distributions that are not GMM. Most applications of optimal transport involve data that do not follow a Gaussian mixture model and we can wonder how to make use of the distance MW_2 and the corresponding transport plans in this case. A simple solution is to approach these data by convenient Gaussian mixture models and to use the transport plan γ (or one of the maps defined in the previous section) to displace the data.

Given two probability measures ν_0 and ν_1 , we can define a pseudo-distance $MW_{K,2}(\nu_0,\nu_1)$ as the distance $MW_2(\mu_0,\mu_1)$, where each μ_i (i=0,1) is the Gaussian mixture model with K components which minimizes an appropriate "similarity measure" to ν_i . For instance, if ν_i is a discrete measure $\nu_i = \frac{1}{J_i} \sum_{j=1}^{J_i} \delta_{x_j^i}$ in \mathbb{R}^d , this similarity can be chosen as the opposite of the log-likelihood of the discrete set of points $\{x_j\}_{j=1,\dots,J_i}$ and the parameters of the Gaussian mixture can be infered thanks to the Expectation-Maximization algorithm. Observe that this log-likelihood can also be written

$$\mathbb{E}_{\nu_i}[\log \mu_i].$$

If ν_i is absolutely continuous, we can instead choose μ_i which minimizes $KL(\nu_i, \mu_i)$ among GMM of order K. The discrete and continuous formulations coincide since

$$KL(\nu_i, \mu_i) = -H(\nu_i) - \mathbb{E}_{\nu_i}[\log \mu_i],$$

where $H(\nu_i)$ is the differential entropy of ν_i .

In both cases, the corresponding $MW_{K,2}$ does not define a distance since two different distributions may have the same corresponding Gaussian mixture. However, for K large enough, their approximation by Gaussian mixtures will become different. The choice of K must be a compromise between the quality of the approximation given by Gaussian mixture models and the affordable computing time. In any case, the optimal transport plan γ_K involved in $MW_2(\mu_0, \mu_1)$ can be used to compute an approximate transport map between ν_0 and ν_1 .

586




Figure 5. Barycenters between four mixtures of 12 Gaussian components, μ_0 , μ_1 , μ_2 , μ_3 for the metric MW_2 . The weights are bilinear with respect to the four corners of the square.

In the experimental section, we will use this approximation for different data, generally with K = 10.

7.2. From a GMM transport plan to a transport map. Usually, we need not only to have an optimal transport plan and its corresponding cost, but also an assignment giving for each $x \in \mathbb{R}^d$ a corresponding value $T(x) \in \mathbb{R}^d$. Let μ_0 and μ_1 be two GMM. Then, the optimal transport plan between μ_0 and μ_1 for MW_2 is given by

$$\gamma(x,y) = \sum_{k,l} w_{k,l}^* g_{m_0^k, \Sigma_0^k}(x) \delta_{y = T_{k,l}(x)}.$$

It is not of the form $(\mathrm{Id}, T) \# \mu_0$ (see also Figure 1 for an example), but we can however define a unique assignment of each x, for instance by setting

$$T_{mean}(x) = \mathbb{E}_{\gamma}(Y|X=x),$$

 where here (X,Y) is distributed according to the probability distribution γ . Then, since the distribution of Y|X=x is given by the discrete distribution

$$\sum_{k,l} p_{k,l}(x) \delta_{T_{k,l}(x)} \quad \text{with} \quad p_{k,l}(x) = \frac{w_{k,l}^* g_{m_0^k, \Sigma_0^k}(x)}{\sum_j \pi_0^j g_{m_0^j, \Sigma_0^j}(x)},$$

we get that

$$T_{mean}(x) = \frac{\sum_{k,l} w_{k,l}^* g_{m_0^k, \Sigma_0^k}(x) T_{k,l}(x)}{\sum_k \pi_0^k g_{m_0^k, \Sigma_0^k}(x)}.$$

Notice that the T_{mean} defined this way is an assignement that will not necessarily satisfy the properties of an optimal transport map. In particular, in dimension d=1, the map T_{mean} may not be increasing: each $T_{k,l}$ is increasing but because of the weights that depend on x, their weighted sum is not necessarily increasing. Another issue is that $T_{mean}\#\mu_0$ may be "far" from the target distribution μ_1 . This happens for instance, in 1D, when $\mu_0 = \mathcal{N}(0,1)$ and μ_1 is the mixture of $\mathcal{N}(-a,1)$ and $\mathcal{N}(a,1)$, each with weight 0.5. In this extreme case we even have that T_{mean} is the identity map, and thus $T_{mean}\#\mu_0 = \mu_0$, that can be very far from μ_1 when a is large.

Now, another way to define an assignment is to define it as a random assignment using the optimal plan γ . More precisely we can define

$$T_{rand}(x) = T_{k,l}(x) \quad \text{ with probability } p_{k,l}(x) = \frac{w_{k,l}^* g_{m_0^k, \Sigma_0^k}(x)}{\sum_j \pi_0^j g_{m_0^j, \Sigma_0^j}(x)}.$$

Figure 6 illustrates these two possible assignments on a simple example. In this example, two discrete measures ν_0 and ν_1 are approximated by Gaussian mixtures μ_0 and μ_1 of order K, and we compute the transport maps T_{mean} and T_{rand} for these two mixtures. These maps are used to displace the points of ν_0 . We show the result of these displacements for different values of K. We can see that depending on the configuration of points, the results provided by T_{mean} and T_{rand} can be quite different. If the map $T_{rand} \# \nu_0$ looks more similar to ν_1 than $T_{mean} \# \nu_1$, the map T_{rand} is also less regular (two close points can be easily displaced to two positions far from each other). This may not be desirable in some applications, for instance in color transfer as we will see in Figure 8 in the next section.

8. Two applications in image processing. We have already illustrated the behaviour of the distance MW_2 in small dimension. In the following, we investigate more involved examples in larger dimension. In the last ten years, optimal transport has been thoroughly used for various applications in image processing and computer vision, including color transfer, texture synthesis, shape matching. We focus here on two simple applications: on the one hand, color transfer, that involves to transport mass in dimension d=3 since color histograms are 3D histograms, and on the other hand patch-based texture synthesis, that necessitates transport in dimension p^2 for $p \times p$ patches. These two applications require to compute transport plans or barycenters between potentially millions of points. We will see that the use of MW_2 makes these computations much easier and faster than the use of classical optimal transport, while yielding excellent visual results. The codes of the different experiments are available through Jupyter notebooks on https://github.com/judelo/gmmot.

617

618

619

620

621

622

623

624

625

626 627

628

629

630

631

632

633

634

635

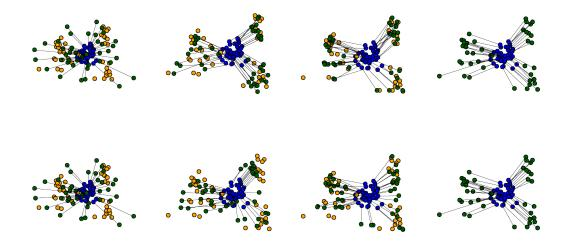


Figure 6. Assignments between two point clouds ν_0 (in blue) and ν_1 (in yellow) composed of 40 points, for different values of K. Green points represent $T\#\nu_0$, where $T=T_{rand}$ on the first line and $T=T_{mean}$ on the second line. The four columns correspond respectively to K=1,5,10,40. Observe that for K=1, only one Gaussian is used for each set of points, and $T\#\nu_0$ is quite far from ν_1 (in this case, T_{rand} and T_{mean} coincide). When K increases, the discrete distribution $T\#\nu_0$ becomes closer to ν_1 , especially for $T=T_{rand}$. When K is chosen equal to the number of points, we obtain the result of the W_2 -optimal transport between ν_0 and ν_1 .

8.1. Color transfer. We start with the problem of color transfer. A discrete color image can be seen as a function $u: \Omega \to \mathbb{R}^3$ where $\Omega = \{0, \dots, n_r - 1\} \times \{0, \dots, n_c - 1\}$ is a discrete grid. The image size is $n_r \times n_c$ and for each $i \in \Omega$, $u(i) \in \mathbb{R}^3$ is a set of three values corresponding to the intensities of red, green and blue in the color of the pixel. Given two images u_0 and u_1 on grids Ω_0 and Ω_1 , we define the discrete color distributions $\eta_k = \frac{1}{|\Omega_k|} \sum_{i \in \Omega_k} \delta_{u_k(i)}, k = 0, 1,$ and we approximate these two distributions by Gaussian mixtures μ_0 and μ_1 thanks to the Expectation-Maximization (EM) algorithm³. Keeping the notations used previously in the paper, we write K_k the number of Gaussian components in the mixture μ_k , for k=0,1. We compute the MW_2 map between these two mixtures and the corresponding T_{mean} . We use it to compute $T_{mean}(u_0)$, an image with the same content as u_0 but with colors much closer to those of u_1 . Figure 7 illustrates this process on two paintings by Renoir and Gauguin, respectively Le déjeuner des canotiers and Manhana no atua. For this experiment, we choose $K_0 = K_1 = 10$. The corresponding transport map for MW_2 is relatively fast to compute (less than one minute with a non-optimized Python implementation, using the POT library [13] for computing the map between the discrete distributions of 10 masses). We also show on the same figure $T_{rand}(u_0)$ and the result of the sliced optimal transport [22, 5], since the complete optimal transport on such huge discrete distributions (approximately 800000 Dirac masses for these 1024×768 images) is hardly tractable in practice. As could be expected, the image $T_{rand}(u_0)$ is much noiser than the image $T_{mean}(u_0)$. We show on Figure 8 the discrete color distributions of these different images and the corresponding classes provided by EM (each

 $^{^{3}}$ In practice, we use the scikit-learn implementation of EM with the kmeans initialization.

638

639

640

641

642

643

644645

636 point is assigned to its most likely class).



Figure 7. First line, images u_0 and u_1 (two paintings by Renoir and Gauguin). Second line, $T_{mean}(u_0)$ and $T_{rand}(u_0)$. Third line, color transfer with the sliced optimal transport [22, 5], that we denote by $SOT(u_0)$ and result of MW_2 transport with only 3 Gaussian components for each mixture.

We show on the last line of Figure 7 the color transfer result with only $K_0 = K_1 = 3$ classes in each mixture. As we can see, the color distribution of $T_{mean}(u_0)$ in this case is too far from the one of u_1 and the approximation by the mixtures is probably too rough to represent the complexity of the color data properly. On the contrary, we have observed that increasing the number of components does not necessarily help since the corresponding transport map will loose regularity. For color transfer experiments, we found in practice that using around 10 components yields the best results.

Color transfer is very often used as a last step of texture synthesis experiments. In the recent neural network approach by Gatys et al. [16] for instance, this color transfer is applied

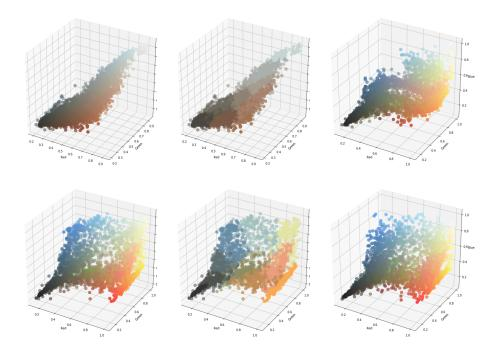


Figure 8. The images u_0 and u_1 are the ones of Figure 7. First line: color distribution of the image u_0 , the 10 classes found by the EM algorithm, and color distribution of $T_{mean}(u_0)$. Second line: color distribution of the image u_1 , the 10 classes found by the EM algorithm, and color distribution of $T_{rand}(u_0)$.

separately on the three dimensions of the color distributions. Figure 9 shows the result of this separable optimal transport on a texture synthesis example. This solution, while not satisfying, is often used in the literature as a fast and simple way to transfer color between images. It often results in color artifacts which are not present in $T_{mean}(u_0)$.

We end this section with a color manipulation experiment, shown on Figure 10. Four different images being given, we create barycenters for MW_2 between their four color palettes (represented again by mixtures of 10 Gaussian components), and we modify the first of the four images so that its color palette spans this space of barycenters. For this experiment (and this experiment only), a spatial regularization step is applied in post-processing [21] to remove some artifacts created by these color transformations between highly different images.

8.2. Texture synthesis. Given an exemplar texture image $u: \Omega \to R^3$, the goal of texture synthesis is to synthetize images with the same perceptual characteristics as u, while keeping some innovative content. The literature on texture synthesis is rich, and we will only focus here on a bilevel approach proposed recently in [14]. The method relies on the optimal transport between a continuous (Gaussian or Gaussian mixtures) distribution and a discrete distribution (distribution of the patches of the exemplar texture image). The first step of the method can be described as follows. For a given exemplar image $u: \Omega \to R^3$, the authors compute the asymptotic discrete spot noise (ADSN) associated with u, which is the stationary Gaussian




Figure 9. First column: a texture u_0 (top) and its corresponding synthesis u_1 by the neural network method [16]. Second column: the color palette of u_1 is transferred so that it matches the one of u_0 . Top: separable color transfer. Bottom: color transfer in 3D for MW_2 , each palette being represented by a mixture of 10 Gaussians. Last column: zooms on the results of column 2. Observe the color artifacts created by the separable optimal transport.

random field $U: \mathbb{Z}^2 \to \mathbb{R}^3$ with same mean and covariance as u, i.e.

665
$$\forall x \in \mathbb{Z}^2, \ U(x) = \bar{u} + \sum_{y \in \mathbb{Z}^2} t_u(y) W(x - y), \text{ where } \begin{cases} \bar{u} = \frac{1}{|\Omega|} \sum_{x \in \Omega} u(x) \\ t_u = \frac{1}{\sqrt{|\Omega|}} (u - \bar{u}) \mathbf{1}_{\Omega}, \end{cases}$$

with W a standard normal Gaussian white noise on \mathbb{Z}^2 . Once the ADSN U is computed, they extract the set S of all $p \times p$ sub-images (also called patches) of u. They define η_1 the empirical distribution of this set of patches (thus η_1 is in dimension $3 \times p \times p$, i.e. 27 for p=3) and η_0 the Gaussian distribution of patches of U, and compute the semi-discrete optimal transport map T_{SD} from η_0 to η_1 . This map T_{SD} is then applied to each patch of a realization of U, and an ouput synthetized image v is obtained by averaging the transported patches at each pixel. Since the semi-discrete optimal transport step is numerically very expansive in such high dimension, we propose to make use of the MW_2 distance instead. For that, we approximate the two discrete patch distributions of u and u by Gaussian Mixture models u0 and u1, and we compute the optimal map u2 between them. The rest of the algorithm is similar to the one described in [14]. In practice, we use u3 color patches. Figure 11 shows the results for different choices of exemplar images u4.

9. Two possible generalizations.




Figure 10. In this experiment, the top left image is modified in such a way that its color palette goes through the MW2-barycenters between the color palettes of the four corner images. Each color palette is represented as a mixture of 10 Gaussian components. The weights used for the barycenters are bilinear with respect to the four corners of the rectangle.

9.1. Generalization to other mixture models. A natural question is to know if the methodology we have developed here, and that restricts the set of possible coupling measures to Gaussian mixtures, can be extended to other families of mixtures. Indeed, in the image processing litterature, as well as in many other fields, mixture models beyond Gaussian ones are widely used, such as Generalized Gaussian Mixture Models [9] or mixtures of T-distributions [26], for instance. Now, to extend our methodology to other mixtures, we need two main properties: (a) the identifiability property (that will ensure that there is a canonical way to write a distribution as a mixture); and (b) a marginal consistency property (we need all the marginal of an element of the family to remain in the same family). These two properties permit in particular to generalize the proof of Proposition 4. In order to make the discrete formulation convenient for numerical computations, we also need that the W_2 distance between any two elements of the family must be easy to compute.

Starting from this last requirement, we can consider a family of elliptical distributions, where the elements are of the form

$$\forall x \in \mathbb{R}^d, f_{m,\Sigma}(x) = C_{h,d,\Sigma} h((x-m)^t \Sigma^{-1}(x-m)),$$

where $m \in \mathbb{R}^d$, Σ is a positive definite symmetric matrix and h is a given function from $[0, +\infty)$ to $[0, +\infty)$. Gaussian distributions are an example, with $h(t) = \exp(-t/2)$. Generalized




Figure 11. Left, original texture u. Middle, ADSN U. Right, synthetized version.

Gaussian distributions are obtained with $h(t) = \exp(-t^{\beta})$, with β not necessarily equal to 1. T-distributions are also in this family, with $h(t) = (1 + t/\nu)^{-(\nu+d)/2}$, etc. Thanks to their elliptical contoured property, the W_2 distance between two elements in such a family (i.e. h fixed) can be explicitly computed (see Gelbrich [17]), and yields a formula that is the same as the one in the Gaussian case (Equation (2.8)). In such a family, the identifiability property can be checked, using the asymptotic behavior in all directions of \mathbb{R}^d . Now, if we want the marginal consistency property to be also satisfied (which is necessary if we want the coupling restriction problem to be well-defined), the choice of h is very limited. Indeed, Kano in [19], proved that the only elliptical distributions with the marginal consistency property are the ones which are a scale mixture of normal distributions with a mixing variable that is unrelated to the dimension d. So, generalized Gaussian distributions don't satisfy this marginal consistency property, but T-distributions do.

9.2. A similarity measure mixing MW_2 and KL. In Section 7, we have seen how to use our Wasserstein-type distance MW_2 and its associated optimal transport plan on probability measures ν_0 and ν_1 that are not GMM. Instead of a two step formulation (first an approx-

imation by two GMM, and second the computation of MW_2), we propose here a relaxed formulation combining directly MW_2 with the Kullback-Leibler divergence.

Let ν_0 and ν_1 be two probability measures on \mathbb{R}^d , we define (9.1)

712
$$E_{K,\lambda}(\nu_0,\nu_1) = \min_{\gamma \in GMM_{2d}(K)} \int_{\mathbb{R}^d \times \mathbb{R}^d} \|y_0 - y_1\|^2 d\gamma(y_0,y_1) - \lambda \mathbb{E}_{\nu_0}[\log P_0 \# \gamma] - \lambda \mathbb{E}_{\nu_1}[\log P_1 \# \gamma],$$

713 where $\lambda > 0$ is a parameter.

719

720

721

722 723

724

725

726

In the case where ν_0 and ν_1 are absolutely continuous with respect to the Lebesgue measure, we can write instead (9.2)

716
$$\widetilde{E}_{K,\lambda}(\nu_0,\nu_1) = \min_{\gamma \in GMM_{2d}(K)} \int_{\mathbb{R}^d \times \mathbb{R}^d} ||y_0 - y_1||^2 d\gamma(y_0, y_1) + \lambda \text{KL}(\nu_0, P_0 \# \gamma) + \lambda \text{KL}(\nu_1, P_1 \# \gamma)$$

and $\widetilde{E_{K,\lambda}}(\nu_0,\nu_1) = E_{K,\lambda}(\nu_0,\nu_1) - \lambda H(\nu_0) - \lambda H(\nu_1)$. Note that this formulation does not define a distance in general.

This formulation is close to the unbalanced formulation of optimal transport proposed by Chizat et al. in [8], with two differences: a) we constrain the solution γ to be a GMM; and b) we use $KL(\nu_0, P_0 \# \gamma)$ instead of $KL(P_0 \# \gamma, \nu_0)$. In their case, the support of $P_i \# \gamma$ must be contained in the support of ν_i . When ν_i has a bounded support, this constraint is quite strong and would not make sense for a GMM γ .

For discrete measures ν_0 and ν_1 , when λ goes to infinity, minimizing (9.1) becomes equivalent to approximate ν_0 and ν_1 by the EM algorithm and this only imposes the marginals of γ to be as close as possible to ν_0 and ν_1 . When λ decreases, the first term favors solutions γ whose marginals become closer.

Solving this problem (Equation (9.1)) leads to computations similar to those used in the EM iterations [4]. By differentiating with respect to the weights, means and covariances of γ , we obtain equations which are not in closed-form. For the sake of simplicity, we illustrate here what happens in one dimension.

Let $\gamma \in GMM_2(K)$ be a Gaussian mixture in dimension 2d = 2 with K elements. We write

$$\gamma = \sum_{k=1}^{K} \pi_k \mathcal{N}\left(\begin{pmatrix} m_{0,k} \\ m_{1,k} \end{pmatrix}, \begin{pmatrix} \sigma_{0,k}^2 & a_k \\ a_k & \sigma_{1,k}^2 \end{pmatrix} \right).$$

We have that the marginals are given by the 1d Gaussian mixtures

$$P_0 \# \gamma = \sum_{k=1}^K \pi_k \mathcal{N}(m_{0,k}, \sigma_{0,k}^2)$$
 and $P_1 \# \gamma = \sum_{k=1}^K \pi_k \mathcal{N}(m_{1,k}, \sigma_{1,k}^2).$

Then, to minimize, with respect to γ , the energy $E_{K,\lambda}(\nu_0,\nu_1)$ above, since the KL terms are independent of the a_k , we can directly take $a_k = \sigma_{0,k}\sigma_{1,k}$, and the transport cost term becomes

$$\int_{\mathbb{R}^d \times \mathbb{R}^d} \|y_0 - y_1\|^2 d\gamma(y_0, y_1) = \sum_{k=1}^K \pi_k \left[(m_{0,k} - m_{1,k})^2 + (\sigma_{0,k} - \sigma_{1,k})^2 \right].$$

Therefore, we have to consider the problem of minimizing the following "energy":

729
$$F(\gamma) = \sum_{k=1}^{K} \pi_k \left[(m_{0,k} - m_{1,k})^2 + (\sigma_{0,k} - \sigma_{1,k})^2 \right]$$
730
$$-\lambda \int_{\mathbb{R}} \log \left(\sum_{k=1}^{K} \pi_k g_{m_{0,k},\sigma_{0,k}^2}(x) \right) d\nu_0(x) - \lambda \int_{\mathbb{R}} \log \left(\sum_{k=1}^{K} \pi_k g_{m_{1,k},\sigma_{1,k}^2}(x) \right) d\nu_1(x).$$

It can be optimized through a simple gradient descent on the parameters π_k , $m_{i,k}$, $\sigma_{i,k}$ for i = 0, 1 and k = 1, ..., K. Indeed a simple calculus shows that we can write

$$\frac{\partial F(\gamma)}{\partial \pi_k} = \left[(m_{0,k} - m_{1,k})^2 + (\sigma_{0,k} - \sigma_{1,k})^2 \right] - \lambda \frac{\tilde{\pi}_{0,k} + \tilde{\pi}_{1,k}}{\pi_k},$$

$$\frac{\partial F(\gamma)}{\partial m_{i,k}} = 2\pi_k (m_{i,k} - m_{i,k}) - \lambda \frac{\tilde{\pi}_{i,k}}{\sigma_{i,k}^2} (\tilde{m}_{i,k} - m_{i,k}),$$
and
$$\frac{\partial F(\gamma)}{\partial \sigma_{i,k}} = 2\pi_k (\sigma_{i,k} - \sigma_{j,k}) - \lambda \frac{\tilde{\pi}_{i,k}}{\sigma_{i,k}^3} (\tilde{\sigma}_{i,k}^2 - \sigma_{i,k}^2),$$

where we have introduced some auxiliary empirical estimates of the variables given, for i = 0, 1 and k = 1, ..., K, by

$$\gamma_{i,k}(x) = \frac{\pi_k g_{m_{i,k},\sigma_{i,k}^2}(x)}{\sum_{l=1}^K \pi_l g_{m_{i,l},\sigma_{i,l}^2}(x)} \quad \text{and} \quad \tilde{\pi}_{i,k} = \int \gamma_{i,k}(x) d\nu_i(x);$$

$$\tilde{m}_{i,k} = \frac{1}{\tilde{\pi}_{i,k}} \int x \gamma_{i,k}(x) d\nu_i(x) \quad \text{and} \quad \tilde{\sigma}_{i,k}^2 = \frac{1}{\tilde{\pi}_{i,k}} \int (x - m_{i,k})^2 \gamma_{i,k}(x) d\nu_i(x).$$

At each iteration of the gradient descent, we project on the constraints $\pi_k \geq 0$, $\sigma_{i,k} \geq 0$ and $\sum_k \pi_k = 1$.

On Figure 12, we illustrate this approach on a simple example. The distributions ν_0 and ν_1 are 1d discrete distributions, plotted as the red and blue histograms. On this example, we choose K=3. The red and blue plain curves represent the final distributions $P_0\#\gamma$ and $P_1\#\gamma$, for respectively $\lambda=1$, $\lambda=0.2$ and $\lambda=10^{-4}$. The behavior is as expected: when λ is large, the KL terms are dominating and the distribution γ tends to have its marginal fitting well the two distribution ν_0 and ν_1 . Whereas, when λ is small, the Wasserstein transport term dominates and the two marginals of γ are almost equal.

10. Discussion and conclusion. In this paper, we have defined a Wasserstein-type distance on the set of Gaussian mixture models, by restricting the set of possible coupling measures to Gaussian mixtures. We have shown that this distance, with an explicit discrete formulation, is easy to compute and suitable to compute transport plans or barycenters in high dimensional problems where the classical Wasserstein distance remains difficult to handle. We have also discussed the fact that the distance MW_2 could be extended to other types of mixtures, as soon as we have a marginal consistency property and an identifiability

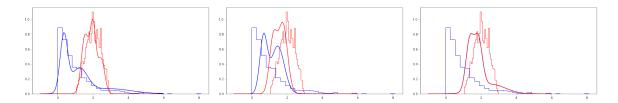


Figure 12. The distributions ν_0 and ν_1 are 1d discrete distributions, plotted as the red and blue histograms. The red and blue plain curves represent the final distributions $P_0\#\gamma$ and $P_1\#\gamma$, for respectively, from left to right, $\lambda=1$, $\lambda=0.2$ and $\lambda=10^{-4}$. In this experiment, we use K=3 Gaussian components for γ .

property similar to the one used in the proof of Proposition 4. In practice, Gaussian mixture models are versatile enough to represent large classes of concrete and applied problems. One important question raised by the introduced framework and its generalization in Section 9.2 is how to estimate the mixtures for discrete data, since the obtained result will depend on the number K of Gaussian components in the mixtures and on the parameter λ that weights the data-fidelity terms. If the number of Gaussian components is chosen large enough, and covariances small enough, the transport plan for MW_2 will look very similar to the one of W_2 , but at the price of a high computational cost. If, on the contrary, we choose a very small number of components (like in the color transfer experiments of Section 8.1), the resulting optimal transport map will be much simpler, which seems to be desirable for some applications.

Acknowledgments. We would like to thank Arthur Leclaire for his valuable assistance for the texture synthesis experiments.

759 REFERENCES

749

751

754

755

756

757

758

760

761

762

763 764

765 766

767

768

769 770

771

772

773

774

775 776

777

778

779

780

781

[1] M. AGUEH AND G. CARLIER, Barycenters in the Wasserstein space, SIAM Journal on Mathematical Analysis, 43 (2011), pp. 904–924.

[2] P. C. ÁLVAREZ-ESTEBAN, E. DEL BARRIO, J. CUESTA-ALBERTOS, AND C. MATRÁN, A fixed-point approach to barycenters in Wasserstein space, Journal of Mathematical Analysis and Applications, 441 (2016), pp. 744–762.

[3] J. BION-NADAL AND D. TALAY, On a Wasserstein-type distance between solutions to stochastic differential equations, Ann. Appl. Probab., 29 (2019), pp. 1609–1639, https://doi.org/10.1214/18-AAP1423.

[4] C. M. Bishop, Pattern recognition and machine learning, springer, 2006.

 [5] N. Bonneel, J. Rabin, G. Peyré, and H. Pfister, Sliced and Radon Wasserstein barycenters of measures, Journal of Mathematical Imaging and Vision, 51 (2015), pp. 22–45.

[6] Y. CHEN, T. T. GEORGIOU, AND A. TANNENBAUM, Optimal Transport for Gaussian Mixture Models, IEEE Access, 7 (2019), pp. 6269–6278, https://doi.org/10.1109/ACCESS.2018.2889838.

 Y. CHEN, J. YE, AND J. LI, Aggregated Wasserstein Distance and State Registration for Hidden Markov Models, IEEE Transactions on Pattern Analysis and Machine Intelligence, (2019), https://doi.org/ 10.1109/TPAMI.2019.2908635.

[8] L. CHIZAT, G. PEYRÉ, B. SCHMITZER, AND F.-X. VIALARD, Scaling algorithms for unbalanced optimal transport problems, Mathematics of Computation, 87 (2017), pp. 2563–2609.

[9] C.-A. Deledalle, S. Parameswaran, and T. Q. Nguyen, *Image denoising with generalized Gaussian mixture model patch priors*, SIAM Journal on Imaging Sciences, 11 (2019), pp. 2568–2609.

[10] J. Delon and A. Houdard, Gaussian priors for image denoising, in Denoising of Photographic Images and Video, Springer, 2018, pp. 125–149.

[11] A. P. Dempster, N. M. Laird, and D. B. Rubin, Maximum likelihood from incomplete data via the EM

798

801

802

803

804

805

806

807

- 782 algorithm, Journal of the Royal Statistical Society: Series B (Methodological), 39 (1977), pp. 1–22.
- 783 [12] D. DOWSON AND B. LANDAU, The Fréchet distance between multivariate normal distributions, Journal of multivariate analysis, 12 (1982), pp. 450–455.
- 785 [13] R. FLAMARY AND N. COURTY, POT Python Optimal Transport library, 2017, https://github.com/ 786 rflamary/POT.
- 787 [14] B. GALERNE, A. LECLAIRE, AND J. RABIN, Semi-discrete optimal transport in patch space for enriching
 788 Gaussian textures, in International Conference on Geometric Science of Information, Springer, 2017,
 789 pp. 100–108.
- 790 [15] W. GANGBO AND A. ŚWIKECH, Optimal maps for the multidimensional Monge-Kantorovich problem, 791 Communications on Pure and Applied Mathematics: A Journal Issued by the Courant Institute of 792 Mathematical Sciences, 51 (1998), pp. 23–45.
- 793 [16] L. A. Gatys, A. S. Ecker, and M. Bethge, Texture synthesis using convolutional neural networks, in NIPS, 2015.
- 795 [17] M. GELBRICH, On a formula for the l2 wasserstein metric between measures on euclidean and hilbert 796 spaces, Mathematische Nachrichten, 147 (1990), pp. 185–203.
 - [18] A. HOUDARD, C. BOUVEYRON, AND J. DELON, High-dimensional mixture models for unsupervised image denoising (HDMI), SIAM Journal on Imaging Sciences, 11 (2018), pp. 2815–2846.
- 799 [19] Y. Kanoh, Consistency property of elliptical probability density functions, Journal of Multivariate Analysis, 51 (1994), pp. 139–147.
 - [20] G. Peyré and M. Cuturi, *Computational optimal transport*, Foundations and Trends® in Machine Learning, 11 (2019), pp. 355–607.
 - [21] J. Rabin, J. Delon, and Y. Gousseau, Removing artefacts from color and contrast modifications, IEEE Transactions on Image Processing, 20 (2011), pp. 3073–3085.
 - [22] J. RABIN, G. PEYRÉ, J. DELON, AND M. BERNOT, Wasserstein barycenter and its application to texture mixing, in International Conference on Scale Space and Variational Methods in Computer Vision, Springer, 2011, pp. 435–446.
- 808 [23] L. RÜSCHENDORF AND L. UCKELMANN, On the n-coupling problem, Journal of multivariate analysis, 81 (2002), pp. 242–258.
- 810 [24] F. Santambrogio, Optimal Transport for Applied Mathematicians, Birkäuser, Basel, 2015.
- 811 [25] A. M. TEODORO, M. S. ALMEIDA, AND M. A. FIGUEIREDO, Single-frame Image Denoising and Inpainting Using Gaussian Mixtures, in ICPRAM (2), 2015, pp. 283–288.
- 813 [26] A. VAN DEN OORD AND B. SCHRAUWEN, The student-t mixture as a natural image patch prior with 814 application to image compression, The Journal of Machine Learning Research, 15 (2014), pp. 2061– 815 2086.
- 816 [27] C. VILLANI, *Topics in Optimal Transportation Theory*, vol. 58 of Graduate Studies in Mathematics, American Mathematical Society, 2003.
- 818 [28] C. VILLANI, Optimal transport: old and new, vol. 338, Springer Science & Business Media, 2008.
- 819 [29] Y.-Q. WANG AND J.-M. MOREL, SURE Guided Gaussian Mixture Image Denoising, SIAM Journal on Imaging Sciences, 6 (2013), pp. 999–1034, https://doi.org/10.1137/120901131.
- 821 [30] G.-S. XIA, S. FERRADANS, G. PEYRÉ, AND J.-F. AUJOL, Synthesizing and mixing stationary Gaussian texture models, SIAM Journal on Imaging Sciences, 7 (2014), pp. 476–508.
- 823 [31] S. J. Yakowitz and J. D. Spragins, *On the identifiability of finite mixtures*, Ann. Math. Statist., 39 (1968), pp. 209–214, https://doi.org/10.1214/aoms/1177698520.
- 825 [32] G. Yu, G. Sapiro, and S. Mallat, Solving inverse problems with piecewise linear estimators: from Gaussian mixture models to structured sparsity, IEEE Trans. Image Process., 21 (2012), pp. 2481–99, https://doi.org/10.1109/TIP.2011.2176743.
- 828 [33] D. ZORAN AND Y. WEISS, From learning models of natural image patches to whole image restoration, in 2011 Int. Conf. Comput. Vis., IEEE, Nov. 2011, pp. 479–486, https://doi.org/10.1109/ICCV.2011. 6126278.