

Fast attrition of springtail communities by experimental drought and richness-decomposition relationships across Europe

Guille Peguero, Daniel Sol, Miquel Arnedo, Henning Petersen, Sandrine Salmon, Jean-François Ponge, Joan Maspons, Bridget Emmett, Claus Beier, Inger Schmidt, et al.

▶ To cite this version:

Guille Peguero, Daniel Sol, Miquel Arnedo, Henning Petersen, Sandrine Salmon, et al.. Fast attrition of springtail communities by experimental drought and richness-decomposition relationships across Europe. Global Change Biology, 2019, 25 (8), pp.2727-2738. 10.1111/gcb.14685. hal-02173203

HAL Id: hal-02173203

https://hal.science/hal-02173203

Submitted on 4 Jul 2019

HAL is a multi-disciplinary open access archive for the deposit and dissemination of scientific research documents, whether they are published or not. The documents may come from teaching and research institutions in France or abroad, or from public or private research centers.

L'archive ouverte pluridisciplinaire **HAL**, est destinée au dépôt et à la diffusion de documents scientifiques de niveau recherche, publiés ou non, émanant des établissements d'enseignement et de recherche français ou étrangers, des laboratoires publics ou privés.

Public Domain



Fast attrition of springtail communities by experimental drought and richness-decomposition relationships across Europe

Guille Peguero, Daniel Sol, Miquel Arnedo, Henning Petersen, Sandrine Salmon, Jean-François Ponge, Joan Maspons, Bridget Emmett, Claus Beier, Albert Tietema, et al.

▶ To cite this version:

Guille Peguero, Daniel Sol, Miquel Arnedo, Henning Petersen, Sandrine Salmon, et al.. Fast attrition of springtail communities by experimental drought and richness-decomposition relationships across Europe. Global Change Biology, Wiley, 2019, 10.1111/gcb.14685. hal-02173203

HAL Id: hal-02173203 https://hal.archives-ouvertes.fr/hal-02173203

Submitted on 4 Jul 2019

HAL is a multi-disciplinary open access archive for the deposit and dissemination of scientific research documents, whether they are published or not. The documents may come from teaching and research institutions in France or abroad, or from public or private research centers.

L'archive ouverte pluridisciplinaire **HAL**, est destinée au dépôt et à la diffusion de documents scientifiques de niveau recherche, publiés ou non, émanant des établissements d'enseignement et de recherche français ou étrangers, des laboratoires publics ou privés.



Fast attrition of springtail communities by experimental drought and richness-decomposition relationships across Europe

Journal:	Global Change Biology
Manuscript ID	GCB-19-0067.R1
Wiley - Manuscript type:	Primary Research Articles
Date Submitted by the Author:	04-Apr-2019
Complete List of Authors:	Peguero, Guille; CSIC, Global Ecology Unit CREAF-CSIC-UAB, 08913 Cerdanyola del Vallès, Catalonia, Spain Sol, Daniel; Universitat Autonoma de Barcelona Centre de Recerca Ecologica i Aplicacions Forestals Arnedo, Miquel; Universitat de Barcelona, Department of Evolutionary Biology, Ecology and Environmental Sciences, and Biodiversity Research Institute (IRBio) Petersen, Henning; Natural History Museum, Mols Laboratory Salmon, Sandrine; MNHN, MECADEV Ponge, Jean-François; Museum National d'Histoire Naturelle, Adaptations du Vivant Maspons, Joan; Universitat Autonoma de Barcelona Centre de Recerca Ecologica i Aplicacions Forestals Emmett, Bridget; Centre for Ecology and Hydrology Bangor Beier, Claus; University of Copenhagen, Department of Geosciences and Natural Resources Management; University of Copenhagen Schmidt, Inger; University of Copenhagen, Department of Geosciences and Natural Resources Management Tietema, Albert; Universiteit van Amsterdam Institute for Biodiversity and Ecosystem Dynamics de Angelis, Paolo; Universita degli Studi della Tuscia, Department for Innovation in Biological, Agro-food and Forest systems Kovács-Láng, Edit; MTA Centre for Ecological Research, Institute of Ecology and Botany Kroel-dulay, Gyorgy; MTA Centre for Ecological Research, Estiarte, Marc; CREAF, Bartrons, Mireia; Universitat de Vic - Universitat Central de Catalunya, Aquatic Ecology Group Holmstrup, Martin; Aarhus Universitet, Bioscience Janssens, Ivan; University of Antwerp, Biology Penuelas, Josep; CREAF-CSIC, Global Ecology
Keywords:	Biodiversity-Ecosystem Functioning, Climate Change, Collembola, Drought, Litter Decomposition, Shrublands, Soil Fauna
Abstract:	Soil fauna play a fundamental role on key ecosystem functions like organic matter decomposition, although how local assemblages are responding to climate change and whether these changes may have consequences to ecosystem functioning is less clear. Previous studies

have revealed that a continued environmental stress may result in poorer communities by filtering out the most sensitive species. However, these experiments have rarely been applied to climate change factors combining multi-year and multi-site standardized field treatments across climatically contrasting regions, which has limited drawing general conclusions. Moreover, other facets of biodiversity such as functional and phylogenetic diversity, potentially more closely linked to ecosystem functioning, have been largely neglected. Here, we report that the abundance, species richness, phylogenetic diversity and functional richness of springtails (Subclass Collembola), a major group of fungivores and detritivores, decreased within four years of experimental drought across six European shrublands. The loss of phylogenetic and functional richness were higher than expected by the loss of species richness, leading to communities of phylogenetically similar species sharing evolutionary conserved traits. Additionally, despite the great climatic differences among study sites, we found that taxonomic, phylogenetic and functional richness of springtail communities alone were able to explain up to 30% of the variation in annual decomposition rates. Altogether, our results suggest that the forecasted reductions in precipitation associated with climate change may erode springtail communities and likely other drought-sensitive soil invertebrates, thereby retarding litter decomposition and nutrient cycling in ecosystems.

> SCHOLARONE™ Manuscripts

Fast attrition of springtail communities by experimental drought and

2 richness-decomposition relationships across Europe

- 3 Running title: Decline of springtail richness by drought
- 4 Guille Peguero^{1,2}, Daniel Sol^{3,4}, Miquel Arnedo⁵, Henning Petersen⁶, Sandrine Salmon⁷,
- 5 Jean-François Ponge⁷, Joan Maspons³, Bridget Emmett⁸, Claus Beier⁹, Inger Schmidt, Albert Tietema¹⁰,
- 6 Paolo De Angelis¹¹, Edit Kovács-Láng¹², György Kröel-Dulay¹², Marc Estiarte^{2,3}, Mireia
- 7 Bartrons^{2,13}, Martin Holmstrup^{14,15}, Ivan A. Janssens¹, Josep Peñuelas^{2,3}
- 8 ¹Research Group of Plant and Vegetation Ecology, Department of Biology, University of Antwerp, 2610
- 9 Wilrijk, Belgium.

- ² CSIC, Global Ecology Unit CREAF-CSIC-UAB, 08913 Bellaterra, Catalonia, Spain.
- ³ CREAF, 08913 Cerdanyola del Vallès, Catalonia, Spain.
- 12 ⁴ CSIC, 08193 Cerdanyola del Vallès, Catalonia, Spain.
- 13 ⁵ Department of Evolutionary Biology, Ecology and Environmental Sciences, and Biodiversity Research
- 14 Institute (IRBio), Universitat de Barcelona, Avinguda Diagonal 643, 08028 Barcelona, Spain.
- 15 ⁶ Natural History Museum, Mols Laboratory, Strandkaervej 6-8, Femmøller, DK8400 Ebeltoft, Denmark.
- ⁷Muséum National d'Histoire Naturelle, CNRS UMR 7179, 4 Avenue du Petit-Château, 91800 Brunoy, France.
- 17 ⁸ Centre for Ecology and Hydrology, Environment Centre Wales, Deiniol Road, Bangor LL57 2UW, UK.
- ⁹ Department of Geosciences and Natural Resource Management, University of Copenhagen, Rolighedsvej 23,
- 19 1958 Frederiksberg C, Denmark.
- ¹⁰ Institute for Biodiversity and Ecosystem Dynamics, University of Amsterdam, 94240, 1090 GE Amsterdam,
- The Netherlands.
- 22 ¹¹ Department for Innovation in Biological, Agro-food and Forest systems, University of Tuscia, Via San
- 23 Camillo de Lellis snc, 01100 Viterbo, Italy.
- ¹² Institute of Ecology and Botany, MTA Centre for Ecological Research, Alkotmany u. 2-4, 2163 Vacratot,
- Hungary.
- 26 ¹³ BETA Technological Centre (Tecnio), Aquatic Ecology Group, University of Vic-Central University of
- 27 Catalonia, Vic 08500, Barcelona, Spain.
- ¹⁴Department of Bioscience, Aarhus University, Silkeborg, Denmark;
- 29 ¹⁵Aarhus Institute of Advanced Studies, Aarhus University, Aarhus C, Denmark;
- *Correspondence author e-mail and telephone number: guille.peguero@gmail.com (+34 93 5814667)

32

33

34

35

36

37

38

39

40

41

42

43

44

45

46

47

48

49

50

51

52

Abstract

Soil fauna play a fundamental role on key ecosystem functions like organic matter decomposition, although how local assemblages are responding to climate change and whether these changes may have consequences to ecosystem functioning is less clear. Previous studies have revealed that a continued environmental stress may result in poorer communities by filtering out the most sensitive species. However, these experiments have rarely been applied to climate change factors combining multi-year and multi-site standardized field treatments across climatically contrasting regions, which has limited drawing general conclusions. Moreover, other facets of biodiversity such as functional and phylogenetic diversity, potentially more closely linked to ecosystem functioning, have been largely neglected. Here, we report that the abundance, species richness, phylogenetic diversity and functional richness of springtails (Subclass Collembola), a major group of fungivores and detritivores, decreased within four years of experimental drought across six European shrublands. The loss of phylogenetic and functional richness were higher than expected by the loss of species richness, leading to communities of phylogenetically similar species sharing evolutionary conserved traits. Additionally, despite the great climatic differences among study sites, we found that taxonomic, phylogenetic and functional richness of springtail communities alone were able to explain up to 30% of the variation in annual decomposition rates. Altogether, our results suggest that the forecasted reductions in precipitation associated with climate change may erode springtail communities and likely other drought-sensitive soil invertebrates, thereby retarding litter decomposition and nutrient cycling in ecosystems.

53

- Keywords: Biodiversity-Ecosystem Functioning, Climate Change, Collembola, Drought,
- 55 Litter Decomposition, Shrublands, Soil Fauna

Introduction

56

57	Climate change is considered a major threat for biodiversity (Urban, 2015), potentially
58	eroding biological communities and altering their fundamental functions (Peñuelas et al.,
59	2013). Ecological theory predicts that a continued stress, such as increased drought and
60	warming, may result in poorer assemblages by filtering out the most sensitive species (Chase,
61	2007), either because the new abiotic regime precludes their population growth (strict
62	environmental filtering) or because it decreases their competitive performance (Cadotte &
63	Tucker, 2017; Kraft et al., 2015). By selectively removing species with traits poorly fitted to
64	the new environmental conditions, an enduring stress might also erode functional richness
65	and even cause a shift in the occupation of the functional space (Mouillot, Graham, Villéger,
66	Mason, & Bellwood, 2013). If the functional traits that provide sensitivity to the stress are
67	phylogenetically conserved, then these sustained environmental pressures might also result in
68	simplified communities populated by closely-related species (Helmus et al., 2010). Since
69	fundamental processes such as productivity and decomposition are functionally linked with
70	community properties like taxonomic, phylogenetic and functional richness (Hooper et al.,
71	2012; Kardol, Fanin, & Wardle, 2018; Tilman, Isbell, & Cowles, 2014), these climate change
72	impacts on biological diversity may have important consequences on ecosystem functioning
73	and thus on nutrient cycling.
74	Despite the growing concern over the effects of climate change on biological communities, it
75	is still uncertain how biodiversity will respond by the rise of temperatures and the increase in
76	the frequency and severity of droughts. Most previous research has examined shifts in species
77	abundance and richness, generally finding evidence for declines (Urban, 2015). However,
78	there has been a disproportionate focus on aboveground communities, particularly vertebrates
79	and plants, overlooking that belowground thrives an extremely rich diversity of soil
	-

80 invertebrates that are key for ecosystem functioning and are at high risk (Bardgett & van der 81 Putten, 2014; Eisenhauer, Bonn, & A. Guerra, 2019). Moreover, it is increasingly appreciated 82 that changes in species abundance and richness provide an incomplete picture of the connection between biodiversity and ecosystem functioning because they may be lost at 83 84 different rates than functional and phylogenetic diversity (Tilman et al., 2014). Because 85 anticipation of responses is the basis to build realistic biodiversity scenarios, these gaps in 86 knowledge limit our ability to develop conservation efforts and future planning to mitigate 87 the impact of climate change. 88 Here, we investigate changes in springtail communities (Subclass Collembola) in response to 89 climate manipulations in a standardized field experiment replicated at six natural shrubland 90 sites across Europe (Fig. 1; Table 1). Although logistically challenging, combining multi-year 91 and multi-site standardized field experimental approaches across climatically contrasting 92 regions is crucial to draw conclusions that are realistic and apply across large regions (Kröel-93 Dulay et al., 2015). Springtails are a highly diverse and abundant group of soil fauna 94 involved in many key ecosystem functions such as leaf-litter decomposition and nutrient cycling (Bardgett & van der Putten, 2014; Filser et al., 2016; Handa et al., 2014). 95 96 Notwithstanding, our current knowledge of whether and how their phylogenetic and 97 functional diversity will be altered by climate change is still poor despite recent advances 98 with some biodiversity metrics and in particular ecosystem types (Alatalo, Jägerbrand, & 99 Čuchta, 2015; Blankinship, Niklaus, & Hungate, 2011; Holmstrup et al., 2013, 2017, 2018; 100 Kardol, Reynolds, Norby, & Classen, 2011; Lindberg, Bengtsson, & Persson, 2002; 101 Makkonen et al., 2011; Petersen, 2011). To simulate climate change, we applied two types of 102 treatments on natural vegetation plots: 1) a drought treatment, using transparent plastic 103 coverings during rain events to decrease rainfall; and 2) a warming treatment, increasing heat 104 retention by means of reflective curtains extended between sunset and sunrise throughout the

year. At each study site, these treatments were replicated in three randomly selected plots, and compared to three adjacent control plots with the same scaffolding but no treatment. Between 1 to 4 years since the onset of the climate manipulations, springtail communities were comprehensively sampled from topsoil as well as soil and vegetation surface. To investigate how our warming and drought treatments affected taxonomic, phylogenetic and functional richness, we identified all recorded specimens to the species level, reconstructed their phylogenetic relationships with two molecular markers, and compiled published information on 28 relevant functional traits. As diversity loss may alter ecosystem functioning (Hooper et al., 2012; Kardol et al., 2018; Tilman et al., 2014), we also assessed rates of decomposition by means of a simultaneous litterbag experiment with leaf-litter of the dominant local plant species, and tested whether variation in this key ecosystem function correlated with these newly gathered biodiversity measures. We hypothesized that warming and drought treatments would reduce springtail abundance as well as taxonomic, phylogenetic and functional richness of springtail assemblages. Additionally, if the traits analyzed are phylogenetically conserved, and the phylogenetic structure of springtail communities in warmed and dried plots is relatively clustered compared to those in control plots, this could suggest a non-random loss of springtail species. Finally, springtails are involved in leaf-litter decomposition through multiple direct and indirect mechanisms (Filser et al., 2016). However, to the best of our knowledge, direct assessments of the relationship between springtail richness and decomposition are lacking. Therefore, we hypothesized that if there is a diversity-decomposition relationship and springtails are to some extent a good proxy of soil biodiversity, then we should find significant correlations between local springtail richness and the rates of leaf-litter decomposition.

Materials and Methods

105

106

107

108

109

110

111

112

113

114

115

116

117

118

119

120

121

122

123

124

125

126

127

Study sites. The six shrublands studied comprised most of the broad-scale European climatic regions (Fig. 1). Mean annual temperature (MAT) at the sites ranged from 7.4 to 16.1 °C, and mean annual precipitation (MAP) ranged from 544 to 1263 mm (Table 1). The major types of shrubland present in temperate Europe were included: Atlantic heathland (UK - United Kingdom, NL - The Netherlands, DK - Denmark), continental forest steppe (HU - Hungary), and Mediterranean garriga/machia (SP - Spain and IT - Italy). The sites were established in 1998 (UK, NL, DK, and SP) and 2001 (HU and IT). Climatic data were recorded in the control plots to obtain the characteristics of each experimental site (Table 1).

Figure 1 Location of the climatic manipulation experiments in Europe. Arrows depict broad-scale gradients of temperature and precipitation. DK, Denmark; HU, Hungary; IT, Italy; NL, The Netherlands; SP, Spain; UK, United Kingdom.

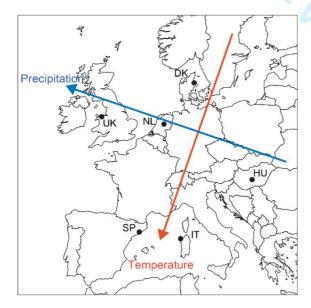


Table 1. Characteristics of the study sites.

Site code	UK	NL	DK	HU	SP	IT
Country	United Kingdom	The Netherlands	Denmark	Hungary	Spain	Italy
Site name	Clocaenog	Oldebroek	Mols	Kiskunság	Garraf	Capo Caccia
Coordinates	53°03′N 3°28′W	52°24′N 5°55′E	56°23′N 10°57′E	46°53′N 19°23′E	41°18′N 1°49′E	40°36′N 8°9′E

Peaty Podzol	Haplic Arenosol	Sandy Podzol	Calcaric Arenosol	Petrocalcic Calcixerept	Luvisol and Leptosol
7.4	8.9	8.7	10.5	15.2	16.1
1263	1005	669	558	559	544
April-	April-	April-	April-	January-May	January-May
September	October	September	September	October-December	October-December
Calluna	Calluna	Calluna vulgaris	Populus alba	Erica multiflora	Cistus monspeliensis
vulgaris	vulgaris	Deschampsia	Festuca	Globularia alypum	Helichrysum italicum
		flexuosa	vaginata		Dorycnium pentaphyllum
	7.4 1263 April- September <i>Calluna</i>	Arenosol 7.4 8.9 1263 1005 April- April- September October Calluna Calluna	Arenosol 7.4 8.9 8.7 1263 1005 669 April- April- April- September October September Calluna Calluna Calluna vulgaris vulgaris vulgaris Deschampsia	Arenosol 7.4 8.9 8.7 10.5 1263 April- September October Calluna Calluna Vulgaris Arenosol Arenosol April- April- April- April- September September September Calluna Calluna Vulgaris Populus alba Festuca	Arenosol 7.4 8.9 8.7 10.5 15.2 1263 1005 669 558 559 April- April- April- September October September Calluna Calluna vulgaris Vulgaris Vulgaris Arenosol Arenosol Aprenosol 15.2 15.2 1263 559 April- April- April- September October-December Calluna vulgaris Populus alba Erica multiflora Globularia alypum

MAT, mean annual temperature; MAP, mean annual precipitation. MATs and MAPs apply to the study period (see Table 2). Growing season refers to the period of vegetation growth.

140

141

142

143

144

145

146

147

148

149

150

151

152

153

154

155

156

157

Experimental climatic manipulations. In each study site, we defined nine 20-m² plots divided in three blocks and randomly assigned one plot at each block to 1) drought treatment, 2) warming treatment or 3) control. Drought plots were covered with a transparent plastic roof during rain events in a pre-specified experimental drought period. The roof was automatically withdrawn after the rain, thus avoiding any warming effect (Beier et al., 2004). Warming plots were covered with reflective curtains between sunset and sunrise throughout the year, inducing a passive night-time warming (Beier et al., 2004, see picture S1 at the Supporting Information). All experimental methods to manipulate climate have specific strengths and weaknesses due to their particular unrealistic and/or unintended effects (Beier et al., 2004; Harte et al., 1995). Notwithstanding, a comparison of different passive and active experimental warming methods concluded that passive night time warming is among the most realistic and applicable (Aronson & McNulty, 2009), agreeing with evidence in the ongoing global warming that there is a higher rate of heating during the night (Alward, Detling, & Milchunas, 1999). Warming obtained with this method is greatest at night, but there is also some carry-over effect during the day (Bruhn et al., 2013). Control plots were equipped with the same metallic scaffolding but no treatment was applied (cf. Harte et al., 1995). While the same technology was used for the climatic manipulations (warming,

Species with relative cover above 10% in the control plots during the study period are listed as dominant species.

drought, control) at each study site, timing and duration of the experimental drought were adjusted to the local conditions according to climatic predictions (Table 2).

160
Table 2. Experimental manipulations at the study sites.

Site code	UK	NL	DK	HU	SP	IT
Start of the experiment	1998	1998	1998	2001	1998	2001
(pre-treatment year)						
First treatment year	1999	1999	1999	2002	1999	2002
Drought*						
Timing	May-	May-August	May-July	May-June	May-June	April-October
	September				October-Nov.	
Precipitation excluded	-25	-19	-18	-22	-49	-16
(% of Control, yearly total)						
Reduction in soil moisture	-45	-43	-41	-23	-28	-27
(% of Control, 0-20 cm)						
Warming**						
Timing	Year-round	Year-round	Year-round	Year-round	Year-round	Year-round
Increase in MAT (C)	0.2	0.3	0.9	0.4	0.6	0.4
Increase air temperature (C)	+1.4	+1.0	+1.0	+0.9	+0.9	+0.5
(month of fauna sampling)						

DK, Denmark; HU, Hungary; IT, Italy; MAT, mean annual temperature; NL, Netherlands; SP, Spain; UK, United Kingdom.

161

162

163

164

165

166

167

168

169

170

171

172

Taxon sampling. Springtails (Subclass Collembola) were sampled from April to July 2003 sequentially (i.e. IT, SP, HU, DK, NL and UK) to equalize mean temperatures across sites (Petersen, 2011). Five quadrats (1.25 m² each) representative of the most dominant plant species were selected within each experimental plot. Springtails from vegetation were suctioned with an adapted vacuum cleaner connected to a fauna trap. Specimens dropped were recovered through polythene boxes with aqueous benzoic acid placed beneath the plants. Ground-dwelling springtails were also suctioned with the same method for the same area and, subsequently, 10-cm deep soil cores with a surface of 25 cm² were taken to the lab to recover springtails from the soil through high-gradient extraction (10 days of gradually increasing temperature from 25 to 60°C, Gjelstrup & Petersen, 1987). The sampling methods were slightly adapted in the UK and IT due to an excess of soil moisture and stones,

^{*}Drought treatment effects are average changes for the sampling year (2003).

^{**}Increase in MAT are averages during the 1998-2012 period (Kröel-Dulay et al., 2015) and the increase of air temperature refer to the sampling year (2003).

174

175

176

177

178

179

180

181

182

183

184

185

186

187

188

189

190

191

192

193

194

195

196

respectively (see Petersen, 2011). Once extracted and sorted, springtails were conserved in glycerol and identified to the species level following references cited in (Petersen, 2011). Some dubious specimens were kindly revised by Drs. L. Dányí, R. Jordana and E. Mateos. This sampling resulted in 19641 springtail specimens that were classified into 102 specieslevel entities (Table S7). An initial assessment of these data can be found in Petersen (2011) and the specimens are deposited in his personal collection. Phylogenetic data. The phylogeny of springtails was constructed with sequence data of two genes (cox1 and 28s), obtained from public repositories (Table S7). The tree obtained was consistent with previous systematic works integrating molecular and morphological information (Yu et al., 2016). See figure S4 and supplementary methods for a detailed description about the procedures. **Trait data.** We obtained data of 28 traits for the 64 species that were present in our study sites from the ColTrait database (Salmon & Ponge, 2012). This springtail database is the most comprehensive to date and the traits collated encompass different dimensions of ecological and functional niche (Table S8), including abiotic components of habitat (e.g. preferred strata, temperature and precipitation range), dispersal ability (e.g. locomotory appendages, furcula), features involved in biotic interactions (e.g. specific sensory organs and defensive features) and life history strategies (e.g. parthenogenetic, sexual or mixed). These traits have shown high potential to explain springtails distribution and community composition (Salmon et al., 2014; Salmon & Ponge, 2012). Litterbag decomposition experiment. Leaf litter from the dominant ericaceous plant species at each site (i.e. Calluna vulgaris and Erica vulgaris, Table 1) was collected in DK, NL, UK and SP between September-November 1999. After air drying and sorting to obtain homogeneous samples, 3 g of dried leaves and shoots were placed in nylon bags with a mesh

198

199

200

201

202

203

204

205

206

207

208

209

210

211

212

213

214

215

216

217

218

219

220

221

size of 1 mm for Calluna vulgaris and 0.71 mm for Erica vulgaris due to the smaller size of the leaves of this species. This protocol allows the entrance of medium-sized decomposers, including all juveniles and the adults of almost all springtail species as well as other invertebrate fauna (Handa et al., 2014). The bags were incubated over a period of 2 years divided in 10-12 time-periods. Three replicates for each time-period were placed either randomly (UK), beneath Calluna plants (DK), stratified beneath Calluna plants and open areas (NL) or beneath *Erica* plants (SP) due to the specific characteristics of vegetation cover at each site. Litterbags were then sequentially retrieved and sorted to remove non-target material and then oven-dried. We calculated the annual decomposition rates as the annual fractional weight loss (k) for each plot using the following equation: $M_t = M_o \cdot e^{-kt}$, where M_t is leaf-litter mass loss at time t and M_0 is the initial mass (Emmett et al., 2004). HU and IT were not included in the litterbag experiment due to the delay in the onset of the climatic manipulations in both sites (Table 2). A previous analysis of these decomposition experiment can be found in Emmett et al. (2004). Data analysis. All metric estimations and statistical analyses we describe here were carried out with R v3.4.3 (R Core Team, 2016). To assess if taxonomic, phylogenetic and functional trait-based dimensions of springtail richness responded in the same way to experimental climate change treatments, we characterized springtail assemblages in terms of: (i) abundance (total number of individuals of all species per plot); (ii) species richness (SR, number of species per plot); (iii) Faith's phylogenetic diversity index (PD, sum of branch lengths connecting all species in an assemblage (Faith, 1992)); (iv) mean neighbor taxon distance (MNTD, mean phylogenetic shortest distance for each species from an assemblage (Kembel et al., 2010)); (v) variance in nearest taxonomic distance (VNTD, variance of phylogenetic shortest distance for each species from the distance matrix of an assemblage (Tucker et al., 2016)); (vi) functional richness (FR, the multidimensional volume occupied by all species in

an assemblage within a functional space, where the axes are functional traits along which
species placed according to their trait values (Mouillot et al., 2013; Villéger, Mason, &
Mouillot, 2008)); (vii) functional divergence (FD, divergence in the distribution of abundance
within the volume or functional space occupied by a community (Villéger et al., 2008)); and
(viii) functional evenness (FE, regularity in the distribution of abundance within the volume
or functional space occupied by a community (Villéger et al., 2008)). These metrics were
selected following the framework proposed by Tucker et al. (Tucker et al., 2016; Tucker,
Davies, Cadotte, & Pearse, 2018), according to which PD vs FR, MNTD vs FD and VNTD vs
FE are phylogenetic and functional equivalent indices associated to richness (i.e. the sum of
accumulated phylogenetic and functional differences among taxa in an assemblage),
divergence (i.e. the mean phylogenetic and functional relatedness among taxa in an
assemblage), and regularity (i.e. the variance in differences among taxa, representing how
regular are the phylogenetic and functional differences between taxa in an assemblage)
dimensions of biological communities, respectively.
Metrics for the phylogenetic community structure were calculated with the package <i>picante</i>
(Kembel et al., 2010) using the reference ML-Bayesian consensus phylogeny. To account for
baseline differences in species richness among sites and treatments, we standardized
phylogenetic measures against 999 community randomizations using 'richness' and
'independent swap' as null model specifications, i.e. constraining the randomized
communities only to observed species richness or also to the frequency of species occurrence.
This was done by means of the built-in functions 'ses.pd' and 'ses.mntd' and with a modified
version of the latter for VNTD. The standardized effect size was then calculated as the
difference between the value observed in the community and the mean value of the null
communities divided by the standard deviation of the distances in the null data. The same
approach was applied to FR, FD and FE, which were calculated with the package FD

248

249

250

251

252

253

254

255

256

257

258

259

260

261

262

263

264

265

266

267

268

269

270

271

(Laliberte & Legendre, 2010) and standardized with our own script applying the same constraints as with PD, MNTD and VNTD. Additionally, we estimated the phylogenetic signal of trait data, i.e. the correlation between trait similarity and species' evolutionary distance. We used the D-statistic and Pagel's λ for discrete and continuous traits, respectively (Fritz & Purvis, 2010; Pagel, 1999) through the packages *caper* and *phylosig* (Orme, 2013; Revell, 2012). Values near or below 0 and close to 1 mean strong phylogenetic signal for the D-statistic and for Pagel's λ , respectively. The existence of phylogenetic signal suggests that ecological similarity is linked to phylogenetic relatedness (Losos, 2008). We investigated how taxonomic, phylogenetic and functional metrics of springtail assemblages changed due to climatic manipulation by means of linear mixed-effects models, as implemented in the R-package *lme4* (Bates, Mächler, Bolker, & Walker, 2014). Our response variables (i.e. each of the above diversity metrics estimated at a community level) were modelled separately as a function of the experimental treatments (coded as a fixed effect) and study site (coded as a random intercept factor to cope with the heterogeneity in abiotic conditions across sites.). We estimated the P-values for fixed-effects by means of a Satterthwaite approximation to the number of degrees of freedom with *lmerTest* (Kuznetsova, Brockhoff, & Christensen, 2018). To assess for potential interactions between the effect of climatic treatments and sites, we also built models where site, treatment and their interactions were included as fixed-effects terms. We used variation in second-order Akaike's Information Criterion (\triangle AICc), marginal and conditional coefficients of determination (R^2_m and R_c^2) and residuals diagnostic plots to compare model performance and assess model assumptions. For visualization, the observed changes in abundance, SR, PD and FR are represented as proportions relative to control plots (Emmett et al., 2004). Additionally, to validate the consistency of the community patterns detected, we carried out a series of sensitivity analyses. First, to discard that SR differences were only due to variation in

273

274

275

276

277

278

279

280

281

282

283

284

285

286

287

288

289

290

291

292

293

294

295

296

abundance, we repeated the analyses with SR estimated after rarefying communities to median, first and third quartile of the observed abundance. Second, since we did not have molecular and trait information for all the species pool, we assessed the potential effect of missing species repeating all the analyses restricting the community datasets to only those species present in the phylogeny and to only those with trait data available. Third, the reconstruction of the phylogenetic relationships of a given set of species necessarily implies a degree of uncertainty around the topology, and thereby of the derived metrics extracted from the trees. Hence, to assess the effect of phylogenetic uncertainty we iterated all the preceding phylogenetic measures and the corresponding linear models with 1000 trees drawn from the Bayesian posterior distribution. Finally, we tested if our climate manipulations affected annual decomposition rates and whether the richness of springtail communities correlated with this key ecosystem function using linear mixed-effects models. Rather than trying to establish purely causal relationships, which is not possible with the design of our litterbag experiment, we aimed to assess the predictive power of springtail richness over litter decomposition, that is the amount of variance in litter decomposition that each richness metric is able to explain. So, we built different models with decomposition rate as response variable varying the inclusion of climate manipulation treatments, SR, PD and FR and their interaction as fixed effect terms. We additionally tested if these models differed when site was included as a random intercept term (i.e. the variation in large-scale abiotic conditions across sites may determine different baseline rates of decomposition), or additionally, by letting each covariate (SR, PD and FR) have a random slope correlated with each site (group) intercept (i.e. the potential diversityfunction relationship may differ between sites due to the contrasting abiotic conditions). The inclusion of site as a random intercept term allowed to cope with the heterogeneity in abiotic conditions across sites. By letting each covariate (i.e. SR, PD and FR) to have a different

298

299

300

301

302

303

304

305

306

307

308

309

310

311

312

313

314

315

316

317

318

319

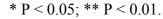
320

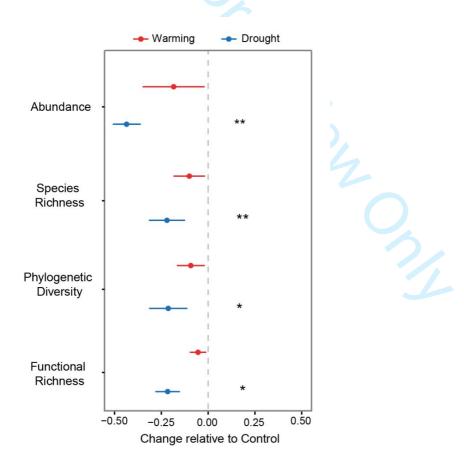
slope at each site, the model also accounted for the possibility that the same large-scale abiotic controls may modulate the potential relationship between local richness-related metrics with decomposition. See Bradford et al. for a similar analytical approach (Bradford et al., 2014). To assess these distinct model structures, we compared both types of models by means of likelihood ratio tests and evaluated their predictive ability through $R^2_{\rm m}$ and $R^2_{\rm c}$ with the package MuMIn (Barton, 2018), which capture the explanatory power of both fixed and random terms. We estimated P-values for the fixed terms through a Satterthwaite approximation to the number of degrees of freedom and used residuals diagnostic plots to assess model performance and assumptions. For model visualization we used the visreg package, which allows to plot best-fitted models focusing on the variables of interest and holding the other factors constant (i.e. partial residuals regression plots) (Breheny & 7 Burchett, 2016).

Results

The experimentally warmed plots did not differ from the control plots in any of the diversity metrics, despite an average increase of 0.43° C in mean annual temperature (MAT, Table 2 and Table S1). In contrast, the drought treatment, which on average reduced annual precipitation by 22% and soil moisture by 36%, considerably altered springtail communities. This resulted in a decline on average of $22 \pm 10\%$ (mean ± 1 standard error, hereinafter) of the species richness compared to control plots (P < 0.01; Fig. 2). The drought treatment also reduced on average $44 \pm 7\%$ the number of springtails per plot (P < 0.01; Fig. 2), raising the possibility that the observed species loss was a random consequence of a community downsizing. However, the decline of species richness with the drought was consistent even when communities were rarefied to equalize total abundances (always P < 0.05 when rarefied to median, first and third quartile, see Table S2). The 'drought effect' on both abundance and species richness was also robust to the exclusion of species for which no information was available on functional traits and/or phylogenetic relationships (Table S2).

Figure 2 Change of springtail communities in response to climatic manipulation. We used linear mixed-effects models to assess the change of springtail communities after 1 to 4 years of drought and warming in an experiment replicated at six sites across Europe. Values are treatment means \pm 1 standard error. Phylogenetic diversity and functional richness are based on standardized measures using community randomizations (see text for further details). Asterisks denote statistically significant differences of drought communities relative to control:





In parallel to the loss of species, the drought plots exhibited significant reductions in phylogenetic diversity and functional richness compared to control plots (P < 0.05; Fig. 2). Both metrics are known to decrease with species loss, a pattern also detected in our analyses.

335

336

337

338

339

340

341

342

343

344

345

346

347

348

349

350

351

352

353

354

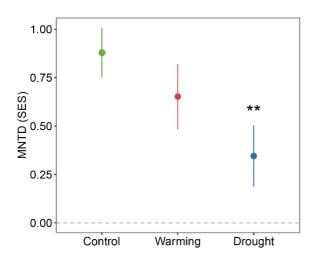
355

356

357

However, the standardized effect sizes of phylogenetic diversity and functional richness were still significantly lower in drought plots than in control plots (P < 0.05; Table S1), indicating that the reduction did not only reflect a decline in species richness. Although the study sites largely differed in species composition due to their large geographic spread and broad-scale climatic gradients, the local drought-induced responses were remarkably consistent across regions (Fig. S1). The drought treatment eroded the phylogenetic and functional richness of springtail assemblages apparently without important shifts in the distribution of species abundances or in the regularity of these abundances within the functional trait space. Indeed, functional evenness and divergence showed no sign of change in springtail communities exposed to climatic manipulations (Table S1). However, the species persisting the drought were on average more closely related to each other than expected by chance (Fig. 3 and Table S1). This pattern was robust to phylogenetic uncertainty and the type of null model used for community randomizations (Fig. S2 and Table S3), and it also exhibited a remarkable consistency across study sites (Fig. S1). It is also important to note that almost all springtail traits studied here were strongly phylogenetically conserved (Table S4), which imply that phylogenetic distance is to some extent related with trait distance between springtail species. Figure 3 Change in the phylogenetic structure of springtail communities in response to climatic manipulations. We used linear mixed-effects models to evaluate the change on the phylogenetic structure of springtail communities after 1 to 4 years of experimental drought and warming. Values are treatment means ± 1 standard error of the standardized effect size (SES) of the mean neighbor taxon distance (MNTD). Lower MNTD values denote communities populated by species more closely related. Asterisks denote significantly lower MNTD values in drought communities relative to control: ** P < 0.01.





360

361

362

363

364

365

366

367

368

369

370

371

372

373

374

375

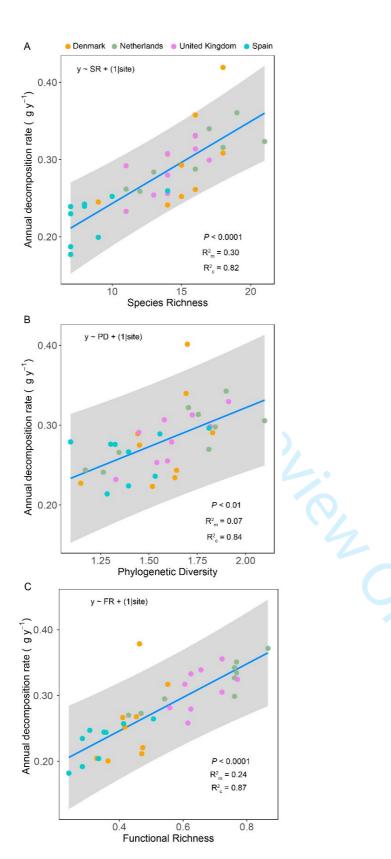
376

377

The loss of biodiversity due to drought might, if sustained, amplify the consequences of climate change to leaf-litter decomposition, a process in which springtails are known to play an important role (Bardgett & van der Putten, 2014; Handa et al., 2014). Consistent with this possibility, taxonomic, phylogenetic and functional richness-related metrics all showed highly significant correlations with annual decomposition rates (Fig. 4 and Table S5a and 5b): The greater the richness of the local springtail community, the higher the rate of leaflitter decomposition. The strength of this association was fundamentally regular across sites irrespective of the random effects structure included in the models (Table S6), and it was particularly high for taxonomic and functional richness (Fig. 4 and Table S5a and 5b). When comparing the effect of climatic manipulations between treated and control plots the changes in leaf-litter decomposition were rather modest (Fig. S3). Litterbags in drought plots were decomposed at slightly lower rates on average whereas in warmed plots decomposition was marginally accelerated (-3.5 in drought versus +2.6 g y⁻¹ in warming, with associated Pvalues < 0.05 and < 0.1 compared to control plots, Fig. S3 and Table S5). Although moderate, these effects were consistent despite the great among-site variation in annual decomposition rates (the variance explained by the model increased from 0.07 up to 0.89 when including sites' random intercept effect, Fig. S3 and Table S5), mirroring the broadscale gradients in abiotic conditions across Europe (Fig. 1 and Table 1). When taxonomic,

phylogenetic or functional richness of the springtail community were accommodated as covariates in their respective models (Fig. S3 and Table S5), the effects of the climatic manipulations turned out non-significant masked by the effects of the local springtail richness metrics.

Figure 4 Relationships between annual rates of leaf-litter decomposition and species richness (A), phylogenetic diversity (B) and functional richness (C) of springtail communities across Europe. We used linear mixed-effects models to assess the correlations allowing each site to have its own random intercept to capture large-scale climatic differences among sites. We used marginal and conditional coefficients of determination (R2m and R2c) to assess the predictive ability of fixed alone and fixed + random terms, respectively. Partial residuals regression plots of the best-fitted models show the relationships between response and explanatory variables holding the random term constant.



394

395

396

397

398

399

400

401

402

403

404

405

406

407

408

409

410

411

412

413

414

415

416

Discussion

Our experiment replicated on a large-scale showed that the number of species and the size of the communities of springtails declined within four years of simulating the drought induced by climate change. Similar declines in both abundance and species richness of soil fauna after experimental droughts have also been documented in arctic and temperate ecosystems (Kardol et al., 2011; Lindberg et al., 2002; Makkonen et al., 2011), although in some cases the response was rather weak (Eisenhauer, Cesarz, Koller, Worm, & Reich, 2012; Holmstrup et al., 2013). Our results, however, extend these previous findings in three important directions. We first demonstrate that the richness contraction after drought was fundamentally consistent across climatically contrasting sites, thereby generalizing at a continental scale the effects of climate change upon a major soil animal group. The robustness of the results is remarkable considering the notable differences in springtail diversity found across the study sites. Second, we provide evidence that drought not only reduced species richness (Petersen, 2011) but also caused a disproportionate loss of phylogenetic diversity, resulting in increasingly phylogenetically clustered springtail assemblages. A continued stress is expected to increase the phylogenetic similarity of species in a community whenever their sensitivity to a particular environmental factor is phylogenetically conserved (Helmus et al., 2010). Accumulating evidence suggests that species filtering by stress disturbance, like sustained drought, is partly driven by species' traits (Chase, 2007; Mouillot et al., 2013). However, it is yet unclear whether the changes in phylogenetic structure arise from strict environmental filtering, from a modification of species' competitive performance due to the new abiotic regime, or from a combination of both processes (Cadotte & Tucker, 2017; Kraft et al., 2015).

418

419

420

421

422

423

424

425

426

427

428

429

430

431

432

433

434

435

436

437

438

439

440

441

Finally, we report that the drought-induced impoverishment of springtail communities also resulted in a fast reduction of the overall functional trait space. Again, according to community randomizations the decline was higher than simply expected by the loss of species. The drought eroded the phylogenetic and functional richness of springtail assemblages apparently without important shifts in functional evenness and divergence. This result may reflect that our trait dataset did not fully capture those features more associated to drought sensitivity in Collembola. Further research, perhaps including phenological and trophic characteristics, should allow to establish the linkages between particular traits, the environment and the functions performed by springtails as well as other groups of soil invertebrates (Pey et al., 2014). In addition to providing evidence for a non-random drought-induced attrition of a major soil fauna group, our results also warn over the possibility that diversity loss due to climate change may have a negative amplifying consequence to ecosystem functioning (Peñuelas et al., 2013). Our experiments yielded clear evidence that the annual rate of leaf-litter decomposition, a key ecosystem process in which springtails are involved through multiple direct and indirect mechanisms (Filser et al., 2016), increases with their taxonomic, phylogenetic and functional richness, a relationship that deserves attention beyond a purely phenomenological consideration. Certainly, most of the variation in decomposition was associated with differences among our study sites likely caused by the great disparity in temperature and soil moisture regime along the broad environmental gradient included (Emmett et al., 2004; Reinsch et al., 2017). This highlights the importance of large-scale abiotic controls on leaf-litter decomposition (García-Palacios, Maestre, Kattge, & Wall, 2013). However, the fact that up to 30% of the variation in annual decomposition rates was explained by local variation in taxonomic phylogenetic and functional richness of springtails underscores the role of soil fauna modulating the effect of these large-scale abiotic factors

443

444

445

446

447

448

449

450

451

452

453

454

455

456

457

458

459

460

461

462

463

464

465

466

(García-Palacios et al., 2013; Handa et al., 2014). In fact, recent estimations pinpoint that invertebrates enhance leaf-litter decomposition by 37% at a global scale (García-Palacios et al., 2013), which implies that reducing its functional diversity will necessarily lessen the cycling of carbon and nitrogen in terrestrial and aquatic ecosystems (Handa et al., 2014). But additionally, these results provide further evidence that local-scale biotic factors can reach a great explanatory power, so that they must be explicitly incorporated in Earth-system models if we are to adequately forecast how decomposition will respond to climate change at a global scale (Bradford et al., 2014, 2017). Although we cannot deduce a specific mechanistic explanation, the association between the richness of local springtail communities and the rates of litter decomposition reported here may have a causal origin. Generally, higher biodiversity levels enhance interspecific complementarity and nutrient-cycling feedbacks that increase nutrient stores and supply rates over the long term throughout food-webs (Tilman et al., 2014). So, springtails could be a reliable proxy of soil biodiversity particularly sensitive to increasingly drying conditions (Holmstrup et al., 2018; Kærsgaard, Holmstrup, Malte, & Bayley, 2004). Additionally, it is possible that drought treatments have also affected other decomposers besides springtails. Indeed, previous work has shown declines associated with droughts in a variety of decomposers, including microbial communities (Sowerby et al., 2005; Yuste et al., 2011), enchytraeid earthworms and oribatid mites (Holmstrup et al., 2012; Lindberg et al., 2002), as well as in fungivorous springtails and other invertebrates known to top-down regulate microbial communities (Crowther, Boddy, & Jones, 2011). Therefore, the observed contraction of springtail richness may represent the effect of drought throughout the entire detritus-based food web. Moreover, increasingly warmer and drier conditions may reduce feeding of soil detritivores (Thakur et al., 2018), amplifying the effects of the treatments on decomposition rates through a drop in soil fauna activity. Future experiments that

468

469

470

471

472

473

474

475

476

477

478

479

480

481

482

483

484

485

486

487

488

489

490

simultaneously manipulate species richness and environmental factors concurrently are therefore warranted to disentangle the relative importance of biotic and abiotic factors in litter decomposition (Boyero, Cardinale, Bastian, & Pearson, 2014). The community shifts in springtail assemblages induced by drought contrast with the general lack of effects of the warming treatment. The interaction between experimental warming and soil moisture are long known (Harte et al., 1995). Likely, the intensity of the warming applied was moderate not only for collembolans (although see Petersen, 2011, for a further discussion on the modest warming effects found in some of the sites), but also for plant communities and ecosystem functions like net primary productivity and respiration, which were also rather insensitive to the warming treatment (Kröel-Dulay et al., 2015; Reinsch et al., 2017). The night-time warming treatment resulted in a moderate increase of MAT (range 0.2-0.9 K, Table 2), which matches past changes recorded at a multi-decadal (50 years) time scale (Christensen et al., 2007). Recent findings have nonetheless revealed that springtails, and in general soil fauna, may be quite resistant to increases in temperature (Alatalo et al., 2015; Holmstrup et al., 2017, 2018). Moreover, a recent meta-analysis has identified reduced precipitation as the most threatening global change driver to soil biodiversity (Blankinship et al., 2011) because many soil invertebrates, like springtails, are essentially freshwater organisms in physiological terms (Kærsgaard et al., 2004). Most of our current understanding of the responses of soil fauna to climate change comes from controlled microcosm experiments with unnatural low-diversity levels (Boyero et al., 2014; Cragg & Bardgett, 2001; Heemsbergen et al., 2004). Studies like ours that manipulate abiotic conditions in natural communities exposed to contrasting climatic regimes are rare, although they are essential to build realistic scenarios of the impact of climate change on biodiversity and its consequences for ecosystem functioning. Our analyses demonstrate that

492

493

494

495

496

497

498

499

500

501

502

503

504

505

506

507

508

509

510

511

512

513

514

under such realistic conditions, climate change has a great potential to alter the abundance, species richness, phylogenetic diversity and functional richness of springtail communities. The analyses also suggest that these springtail declines, if sustained, may be linked to reductions on litter decomposition that could dwindle nutrient cycling and ultimately the productivity of terrestrial ecosystems. We cannot completely discard that the fast responses to drought reported here are in part a transient state within the resilience space of natural ecosystems, as within the wealth of soil organisms contributing to decomposition processes some groups like oribatid mites, millipedes and isopods may be more resistant in the longterm (Holmstrup et al., 2012; Maraldo et al., 2010). Likewise, it cannot be dismissed that fast evolutionary adaptations could counteract increasingly stressful conditions due to climate change (Hoffmann & Sgro, 2011). However, a previous study with an enchytraeid species showed a limited adaptive ability to drought (Maraldo, Schmidt, Beier, & Holmstrup, 2008) and on-going research suggests that this would also be the case with springtails (Kutcherov et al. *unpublished*). In any case, our finding that soil biodiversity loss embraces multiple biodiversity facets and is non-random with respect to functional traits supports the view that a reduction in precipitation may result in a lasting attrition of springtail communities. If similar effects occur in other drought-sensitive soil organisms, this may carry critical consequences for ecosystem functioning such as slow-downs on litter decomposition rates.

Acknowledgements

All authors thank the efforts of the many people that helped with the field-work during the VULCAN-INCREASE projects, the statistical advice of Roberto Molowny-Horas and the comments of the editor and three anonymous that greatly improved the manuscript. The authors acknowledge the financial support from the European Research Council Synergy grant ERC-SyG-2013-610028 IMBALANCE-P, the Spanish Government grant CGL2016-

515	79835-P and the Catalan Government grant SGR 2017-1005. G.P was supported by a Ramon
516	Areces' Foundation postdoctoral fellowship.
517	References
518	Alatalo, J. M., Jägerbrand, A. K., & Čuchta, P. (2015). Collembola at three alpine subarctic
519	sites resistant to twenty years of experimental warming. Scientific Reports, 5, 18161.
520	http://doi.org/10.1038/srep18161
521	Alward, R. D., Detling, J. K., & Milchunas, D. G. (1999). Grassland Vegetation Changes and
522	Nocturnal Global Warming. Science, 283(5399), 229–231.
523	Aronson, E. L., & McNulty, S. G. (2009). Appropriate experimental ecosystem warming
524	methods by ecosystem, objective, and practicality. Agricultural and Forest Meteorology,
525	149(11), 1791–1799. http://doi.org/10.1016/j.agrformet.2009.06.007
526	Bardgett, R. D., & van der Putten, W. H. (2014). Belowground biodiversity and ecosystem
527	functioning. Nature, 515(7528), 505-511. http://doi.org/10.1038/nature13855
528	Barton, K. (2018). MuMIn: multi-model inference. R package v.1.40.4. Retrieved from
529	https://cran.r-project.org/web/packages/MuMIn/index.html
530	Bates, D., Mächler, M., Bolker, B., & Walker, S. (2014). Fitting Linear Mixed-Effects
531	Models using lme4. ArXiv Pre-Print. Computation. Retrieved from
532	http://arxiv.org/abs/1406.5823
533	Beier, C., Emmett, B., Gundersen, P., Tietema, A., Peñuelas, J., Estiarte, M., Williams, D.
534	(2004). Novel approaches to study climate change effects on terrestrial ecosystems in
535	the field: Drought and passive nighttime warming. Ecosystems, 7(6), 583–597.
536	http://doi.org/10.1007/s10021-004-0178-8

537	Blankinship, J. C., Niklaus, P. A., & Hungate, B. A. (2011). A meta-analysis of responses of
538	soil biota to global change. <i>Oecologia</i> , 165(3), 553–565. http://doi.org/10.1007/s00442-
539	011-1909-0
540	Boyero, L., Cardinale, B. J., Bastian, M., & Pearson, R. G. (2014). Biotic vs. abiotic control
541	of decomposition: A comparison of the effects of simulated extinctions and changes in
542	temperature. PLoS ONE, 9(1), 1–6. http://doi.org/10.1371/journal.pone.0087426
543	Bradford, M. A., Ciska, G. F., Bonis, A., Bradford, E. M., Classen, A. T., Cornelissen, J. H.
544	C., Van Der Putten, W. H. (2017). A test of the hierarchical model of litter
545	decomposition. Nature Ecology and Evolution, 1(12), 1836–1845.
546	http://doi.org/10.1038/s41559-017-0367-4
547	Bradford, M. A., Warren, R. J., Baldrian, P., Crowther, T. W., Maynard, D. S., Oldfield, E.
548	E., King, J. R. (2014). Climate fails to predict wood decomposition at regional scales
549	Nature Climate Change, 4(7), 625-630. http://doi.org/10.1038/nclimate2251
550	Breheny, P., & Burchett, W. (2016). visreg: Visualization of Regression Models. Retrieved
551	from https://cran.r-project.org/package=visreg
552	Bruhn, D., Larsen, K. S., de Dato, G. D., Duce, P., Zara, P., Beier, C., Mikkelsen, T. N.
553	(2013). Improving the performance of infrared reflective night curtains for warming
554	field plots. Agricultural and Forest Meteorology, 173, 53-62.
555	http://doi.org/10.1016/j.agrformet.2013.01.004
556	Cadotte, M. W., & Tucker, C. M. (2017). Should Environmental Filtering be Abandoned?
557	Trends in Ecology & Evolution, 32(6), 429–437.
558	http://doi.org/10.1016/j.tree.2017.03.004

559 Chase, J. M. (2007). Drought mediates the importance of stochastic community assembly. 560 Proceedings of the National Academy of Sciences, 104(44), 17430–17434. 561 http://doi.org/10.1073/pnas.0704350104 Christensen, J. H., Hewitson, B., Busuioc, A., Chen, A., Gao, X., Held, I., ... Whetton, P. 562 563 (2007). Regional climate projections. In S. Solomon, D. Qin, M. Manning, Z. Chen, M. 564 Marquis, K. B. Averyt, ... Miller, H.L. (Eds.), Climate change 2007: The physical 565 science basis. Contribution of Working Group I to the Fourth Assessment Report of the 566 Intergovernmental Panel on Climate Change (pp. 847–940). New York: Cambridge 567 University Press. http://doi.org/10.1080/07341510601092191 568 Cragg, R. G., & Bardgett, R. D. (2001). How changes in soil faunal diversity and 569 composition within a trophic group influence decomposition processes. Soil Biology and Biochemistry, 33(15), 2073–2081. http://doi.org/10.1016/S0038-0717(01)00138-9 570 Crowther, T. W., Boddy, L., & Jones, T. H. (2011). Outcomes of fungal interactions are 571 572 determined by soil invertebrate grazers. *Ecology Letters*, 14(11), 1134–1142. 573 http://doi.org/10.1111/j.1461-0248.2011.01682.x 574 Eisenhauer, N., Bonn, A., & A. Guerra, C. (2019). Recognizing the quiet extinction of 575 invertebrates. Nature Communications, 10(1), 50. http://doi.org/10.1038/s41467-018-576 07916-1 577 Eisenhauer, N., Cesarz, S., Koller, R., Worm, K., & Reich, P. B. (2012). Global change 578 belowground: Impacts of elevated CO 2, nitrogen, and summer drought on soil food 579 webs and biodiversity. Global Change Biology, 18(2), 435–447. 580 http://doi.org/10.1111/j.1365-2486.2011.02555.x 581 Emmett, B. A., Beier, C., Estiarte, M., Tietema, A., Kristensen, H. L., Williams, D., ...

582	Sowerby, A. (2004). The response of soil processes to climate change: Results from
583	manipulation studies of shrublands across an environmental gradient. Ecosystems, 7(6),
584	625–637. http://doi.org/10.1007/s10021-004-0220-x
585	Faith, D. P. (1992). Conservation evaluation and phylogenetic diversity. <i>Biological</i>
586	Conservation, 61(1), 1–10. http://doi.org/10.1016/0006-3207(92)91201-3
587	Filser, J., Faber, J. H., Tiunov, A. V., Brussaard, L., Frouz, J., De Deyn, G., Jiménez, J. J.
588	(2016). Soil fauna: Key to new carbon models. <i>Soil</i> , <i>2</i> (4), 565–582.
589	http://doi.org/10.5194/soil-2-565-2016
590	Fritz, S. A., & Purvis, A. (2010). Selectivity in mammalian extinction risk and threat types: A
591	new measure of phylogenetic signal strength in binary traits. Conservation Biology,
592	24(4), 1042–1051. http://doi.org/10.1111/j.1523-1739.2010.01455.x
593	García-Palacios, P., Maestre, F. T., Kattge, J., & Wall, D. H. (2013). Climate and litter
594	quality differently modulate the effects of soil fauna on litter decomposition across
595	biomes. Ecology Letters, 16(8), 1045–1053. http://doi.org/10.1111/ele.12137
596	Gjelstrup, P., & Petersen, H. (1987). Jordbundens mider og springhaler. Natur Og Museum,
597	26(4), 1–32.
598	Handa, I. T., Aerts, R., Berendse, F., Berg, M. P., Bruder, A., Butenschoen, O.,
599	Hättenschwiler, S. (2014). Consequences of biodiversity loss for litter decomposition
600	across biomes. Nature, 509(7499), 218-21. http://doi.org/10.1038/nature13247
601	Harte, J., Torn, M. S., Chang, F., Feifarek, B., Kinzig, A. P., Chang, F., Shen, K. (1995).
602	Global Warming and Soil Microclimate: Results from a Meadow-Warming Experiment
603	Rebecca Shaw and Karin Shen Published by : Wiley on behalf of the Ecological Society

604 of America Stable URL: http://www.jstor.org/stable/1942058 REFERENCES Linked 605 references a. Ecological Applications, 5(1), 132–150. 606 Heemsbergen, D. A., Berg, M. P., Loreau, M., van Hal, J. R., Faber, J. H., & Verhoef, H. A. 607 (2004). Biodiversity Effects on Soil Processes Explained by Interspecific Functional 608 Dissimilarity. Science, 306(5698), 1019–1020. http://doi.org/10.1126/science.1101865 609 Helmus, M. R., Keller, W., Paterson, M. J., Yan, N. D., Cannon, C. H., & Rusak, J. A. 610 (2010). Communities contain closely related species during ecosystem disturbance. Ecology Letters, 13(2), 162–174. http://doi.org/10.1111/j.1461-0248.2009.01411.x 611 612 Hoffmann, A. A., & Sgro, C. M. (2011). Climate change and evolutionary adaptation. *Nature*, 470(7335), 479–485. http://doi.org/10.1038/nature09670 613 614 Holmstrup, M., Damgaard, C., Schmidt, I. K., Arndal, M. F., Beier, C., Mikkelsen, T. N., ... 615 Christensen, S. (2017). Long-term and realistic global change manipulations had low 616 impact on diversity of soil biota in temperate heathland. Scientific Reports, 7(January), 617 41388. http://doi.org/10.1038/srep41388 618 Holmstrup, M., Ehlers, B. K., Slotsbo, S., Ilieva-Makulec, K., Sigurdsson, B. D., Leblans, N. 619 I. W., ... Berg, M. P. (2018). Functional diversity of Collembola is reduced in soils 620 subjected to short-term, but not long-term, geothermal warming. Functional Ecology, 621 (January), 1–13. http://doi.org/10.1111/1365-2435.13058 622 Holmstrup, M., Sørensen, J. G., Maraldo, K., Schmidt, I. K., Mason, S., Tietema, A., ... Ehlers, B. K. (2012). Increased frequency of drought reduces species richness of 623 enchytraeid communities in both wet and dry heathland soils. Soil Biology and 624 625 *Biochemistry*, 53, 43–49. http://doi.org/10.1016/j.soilbio.2012.05.001

626 Holmstrup, M., Sørensen, J. G., Schmidt, I. K., Nielsen, P. L., Mason, S., Tietema, A., ... 627 Ehlers, B. K. (2013). Soil microarthropods are only weakly impacted after 13 years of 628 repeated drought treatment in wet and dry heathland soils. Soil Biology and 629 *Biochemistry*, 66, 110–118. http://doi.org/10.1016/j.soilbio.2013.06.023 Hooper, D. U., Adair, E. C., Cardinale, B. J., Byrnes, J. E. K., Hungate, B. a., Matulich, K. 630 631 L., ... O/'Connor, M. I. (2012). A global synthesis reveals biodiversity loss as a major 632 driver of ecosystem change. Nature, 486(7401), 105–108. 633 http://doi.org/10.1038/nature11118 634 Kærsgaard, C. W., Holmstrup, M., Malte, H., & Bayley, M. (2004). The importance of 635 cuticular permeability, osmolyte production and body size for the desiccation resistance 636 of nine species of Collembola. Journal of Insect Physiology, 50(1), 5–15. 637 Kardol, P., Fanin, N., & Wardle, D. A. (2018). Long-term effects of species loss on 638 community properties across contrasting ecosystems. *Nature*, 557(7707), 710–713. 639 http://doi.org/10.1038/s41586-018-0138-7 Kardol, P., Reynolds, W. N., Norby, R. J., & Classen, A. T. (2011). Climate change effects 640 641 on soil microarthropod abundance and community structure. Applied Soil Ecology, 47(1), 37–44. http://doi.org/10.1016/j.apsoil.2010.11.001 642 643 Kembel, S. W., Cowan, P. D., Helmus, M. R., Cornwell, W. K., Morlon, H., Ackerly, D. D., 644 ... Webb, C. O. (2010). Picante: R tools for integrating phylogenies and ecology. Bioinformatics, 26(11), 1463–1464. http://doi.org/10.1093/bioinformatics/btq166 645 646 Kraft, N. J. B., Adler, P. B., Godoy, O., James, E. C., Fuller, S., & Levine, J. M. (2015). 647 Community assembly, coexistence and the environmental filtering metaphor. Functional 648 Ecology, 29(5), 592–599. http://doi.org/10.1111/1365-2435.12345

649 Kröel-Dulay, G., Ransijn, J., Schmidt, I. K., Beier, C., De Angelis, P., de Dato, G., ... 650 Penuelas, J. (2015). Increased sensitivity to climate change in disturbed ecosystems. 651 Nature Communications, 6, 6682. http://doi.org/10.1038/ncomms7682 Kuznetsova, A., Brockhoff, P. B., & Christensen, R. H. B. (2018). lmerTest: Tests in Linear 652 653 Mixed Effects Models. R package v.3.0-1. Retrieved from https://cran.r-654 project.org/web/packages/lmerTest/ 655 Laliberte, E., & Legendre, P. (2010). A distance-based framework for measuring functional 656 diversity from multiple traits A distance-based framework for measuring from multiple traits functional diversity. *Ecology*, 91(1), 299–305. http://doi.org/10.1890/08-2244.1 657 Lindberg, N., Bengtsson, J., & Persson, T. (2002). Effects of experimental irrigation and 658 659 drought on the composition and diversity of soil fauna in a coniferous stand. Journal of 660 Applied Ecology, 39, 924–936. 661 Losos, J. B. (2008). Phylogenetic niche conservatism, phylogenetic signal and the 662 relationship between phylogenetic relatedness and ecological similarity among species. Ecology Letters, 11(10), 995–1003. http://doi.org/10.1111/j.1461-0248.2008.01229.x 663 664 Makkonen, M., Berg, M. P., van Hal, J. R., Callaghan, T. V., Press, M. C., & Aerts, R. 665 (2011). Traits explain the responses of a sub-arctic Collembola community to climate 666 manipulation. Soil Biology and Biochemistry, 43(2), 377–384. http://doi.org/10.1016/j.soilbio.2010.11.004 667 668 Maraldo, K., Krogh, P. H., van der Linden, L., Christensen, B., Mikkelsen, T. N., Beier, C., & Holmstrup, M. (2010). The counteracting effects of elevated atmospheric CO2 669 670 concentrations and drought episodes: studies of enchytraeid communities in a dry 671 heathland. Soil Biology and Biochemistry, 42(11), 1958–1966.

672 Maraldo, K., Schmidt, I. K., Beier, C., & Holmstrup, M. (2008). Can field populations of the 673 enchytraeid, Cognettia sphagnetorum, adapt to increased drought stress? Soil Biology and Biochemistry, 40(7), 1765–1771. http://doi.org/10.1016/j.soilbio.2008.02.016 674 Mouillot, D., Graham, N. A. J., Villéger, S., Mason, N. W. H., & Bellwood, D. R. (2013). A 675 676 functional approach reveals community responses to disturbances. Trends in Ecology 677 and Evolution, 28(3), 167–177. http://doi.org/10.1016/j.tree.2012.10.004 678 Orme, D. (2013). The caper package: comparative analysis of phylogenetics and evolution in 679 R. R Package Version, 5(2). 680 Pagel, M. (1999). Inferring the historical patterns of biological evolution. *Nature*, 401(6756), 681 877–884. http://doi.org/10.1038/44766 682 Peñuelas, J., Sardans, J., Estiarte, M., Ogaya, R., Carnicer, J., Coll, M., ... Jump, A. S. (2013). Evidence of current impact of climate change on life: A walk from genes to the 683 684 biosphere. Global Change Biology, 19(8), 2303–2338. http://doi.org/10.1111/gcb.12143 685 Petersen, H. (2011). Collembolan communities in shrublands along climatic gradients in 686 Europe and the effect of experimental warming and drought on population density, 687 biomass and diversity. Soil Organisms, 83(3), 463–488. Pey, B., Nahmani, J., Auclerc, A., Capowiez, Y., Cluzeau, D., Cortet, J., ... Hedde, M. 688 689 (2014). Current use of and future needs for soil invertebrate functional traits in 690 community ecology. Basic and Applied Ecology, 15(3), 194–206. 691 http://doi.org/10.1016/j.baae.2014.03.007 692 R Core Team. (2016). R: A Language and Environment for Statistical Computing. Vienna, 693 Austria. Retrieved from https://www.r-project.org/

694 Reinsch, S., Koller, E., Sowerby, A., de Dato, G., Estiarte, M., Guidolotti, G., ... Emmett, B. 695 A. (2017). Shrubland primary production and soil respiration diverge along European 696 climate gradient. Scientific Reports, 7(February), 43952. 697 http://doi.org/10.1038/srep43952 698 Revell, L. J. (2012). phytools: An R package for phylogenetic comparative biology (and other 699 things). Methods in Ecology and Evolution, 3(2), 217–223. 700 http://doi.org/10.1111/j.2041-210X.2011.00169.x 701 Salmon, S., & Ponge, J. F. (2012). Species traits and habitats in springtail communities: A 702 regional scale study. *Pedobiologia*, 55(6), 295–301. http://doi.org/10.1016/j.pedobi.2012.05.003 703 704 Salmon, S., Ponge, J. F., Gachet, S., Deharveng, L., Lefebvre, N., & Delabrosse, F. (2014). 705 Linking species, traits and habitat characteristics of Collembola at European scale. Soil 706 Biology and Biochemistry, 75, 73–85. http://doi.org/10.1016/j.soilbio.2014.04.002 707 Sowerby, A., Emmett, B., Beier, C., Tietema, A., Peñuelas, J., Estiarte, M., ... Freeman, C. 708 (2005). Microbial community changes in heathland soil communities along a 709 geographical gradient: Interaction with climate change manipulations. Soil Biology and 710 Biochemistry, 37(10), 1805–1813. http://doi.org/10.1016/j.soilbio.2005.02.023 711 Thakur, M. P., Reich, P. B., Hobbie, S. E., Stefanski, A., Rich, R., Rice, K. E., ... 712 Eisenhauer, N. (2018). Reduced feeding activity of soil detritivores under warmer and 713 drier conditions. Nature Climate Change, 8(1), 75-78. http://doi.org/10.1038/s41558-714 017-0032-6 715 Tilman, D., Isbell, F., & Cowles, J. M. (2014). Biodiversity and Ecosystem Functioning.

Annual Review of Ecology, Evolution, and Systematics, 45, 471–493.

716

717	http://doi.org/10.1126/science.1064088
718	Tucker, C. M., Cadotte, M. W., Carvalho, S. B., Davies, T. J., Ferrier, S., Fritz, S. A.,
719	Mazel, F. (2016). A guide to phylogenetic metrics for conservation, community ecology
720	and macroecology. Biological Reviews, 92, 698-715. http://doi.org/10.1111/brv.12252
721	Tucker, C. M., Davies, T. J., Cadotte, M. W., & Pearse, W. D. (2018). On the relationship
722	between phylogenetic diversity and trait diversity. Ecology, 99(6), 1473–1479.
723	http://doi.org/10.13748/j.cnki.issn1007-7693.2014.04.012
724	Urban, M. C. (2015). Accelerating extinction risk from climate change. <i>Science</i> , 348(6234),
725	571–573. Retrieved from
726	www.wpro.who.int/mediacentre/factsheets/fs_201001_climate_change/en/
727	Villéger, Mason, & Mouillot. (2008). New multidimensional functional diversity indices for a
728	multifaceted framwork in functional ecology. Ecology, 89(8), 2290-2301.
729	http://doi.org/10.1890/07-1206.1
730	Yu, D., Zhang, F., Stevens, M. I., Yan, Q., Liu, M., & Hu, F. (2016). New insight into the
731	systematics of Tomoceridae (Hexapoda, Collembola) by integrating molecular and
732	morphological evidence. Zoologica Scripta, 45(3), 286–299.
733	http://doi.org/10.1111/zsc.12149
734	Yuste, J. C., Peñuelas, J., Estiarte, M., Garcia-Mas, J., Mattana, S., Ogaya, R., Sardans, J.
735	(2011). Drought-resistant fungi control soil organic matter decomposition and its
736	response to temperature. Global Change Biology, 17(3), 1475–1486.
737	http://doi.org/10.1111/j.1365-2486.2010.02300.x