

Computation of the Diffraction Transfer Matrix and the Radiation Characteristics in the open source zero-order BEM code NEMOH

Francesc Fabregas Flavià, Cameron Mcnatt, François Rongère, Aurélien

Babarit, Alain H. Clément

▶ To cite this version:

Francesc Fabregas Flavià, Cameron Mcnatt, François Rongère, Aurélien Babarit, Alain H. Clément. Computation of the Diffraction Transfer Matrix and the Radiation Characteristics in the open source zero-order BEM code NEMOH. 31st Intl Workshop on Water Waves and Floating Bodies, Apr 2016, Plymouth, United States. hal-02157356

HAL Id: hal-02157356 https://hal.science/hal-02157356v1

Submitted on 16 Jun 2019

HAL is a multi-disciplinary open access archive for the deposit and dissemination of scientific research documents, whether they are published or not. The documents may come from teaching and research institutions in France or abroad, or from public or private research centers.

L'archive ouverte pluridisciplinaire **HAL**, est destinée au dépôt et à la diffusion de documents scientifiques de niveau recherche, publiés ou non, émanant des établissements d'enseignement et de recherche français ou étrangers, des laboratoires publics ou privés.

Computation of the Diffraction Transfer Matrix and the Radiation Characteristics in the open source zero-order BEM code NEMOH

Francesc Fàbregas Flavià¹, Cameron McNatt², François Rongère¹, Aurélien Babarit¹ and Alain H. Clément¹

¹Ecole Centrale de Nantes, LHEEA Lab., UMR CNRS 6598, Nantes, France ²The University of Edinburgh, IES, School of Engineering, Edinburgh, UK

Introduction

Due to the limited rated power capacity by device of the present WEC technologies, it is nowadays well-accepted that commercial exploitation of wave energy involves the installation of a large number of wave energy converters (WECs) in an array. Hydrodynamic interactions can affect the efforts on the devices and modify their total energy production in different ways depending on the layout. Forces due to wave radiation and scattering events are well represented by the linear first-order radiation and excitation force coefficients. However, their direct computation for large arrays of bodies ($O \sim 100$) is beyond the capabilities of widely available standard BEM codes.

The interaction theory (IT) developed by [1] enables one to circumvent such limitation. It is based on knowing how an individual isolated device scatters and radiates waves. For this, two hydrodynamic operators known as Diffraction Transfer Matrix (DTM) and Radiation Characteristics (RC) need to be computed. The methodology to calculate them for axisymmetric bodies was provided by [1] and its generalization for arbitrary geometries was derived by [2]. The IT by [1] has been used to study multimoduled floating offshore structures [3, 4], large fields of ice floes [5], very large floating structures [6] and, recently, wave energy converter arrays [7].

This paper presents a comparison of the hydrodynamic operators DTM and RC of a cylinder computed with the BEM solver NEMOH¹, in which the methodology of [2] has been implemented, and the ones obtained with the alternative approach developed and validated by [7]. In addition, a comparison of the wavefield of a small array of 4 freely floating cylinders computed using both the interaction theory and with a direct NEMOH calculation is shown.

Interaction Theory

In a large array, waves emanating from each body (due to scattering and radiation) will propagate and interact with its neighbours. This will lead to a succession of scattering events which are referred to as multiple-scattering problem [8]. In this context, the different forms of the velocity potential (incident, scattered and radiated) are expressed in the cylindrical reference system local to each body j of the array by means of a superposition of partial cylindrical waves:

$$\phi_{j}^{S} = (A_{j}^{S})^{T} \psi_{j}^{S}; \quad \phi_{j}^{R} = (R_{j}^{k})^{T} \psi_{j}^{S}; \quad \phi_{j}^{I} = (A_{j}^{I})^{T} \psi_{j}^{I} \quad (1)$$
$$(\psi_{j}^{S})_{nm} = \begin{cases} \frac{\cosh\left[k_{0}(z_{j}+d)\right]}{\cosh\left[k_{0}d\right]} H_{m}^{(1)}(k_{0}r_{j}) e^{im\theta_{j}} & n = 0\\ \cos\left[k_{n}(z_{j}+d)\right] K_{m}(k_{n}r_{j}) e^{im\theta_{j}} & n \ge 1 \end{cases}$$
(2)

$$\left(\psi_{j}^{I}\right)_{lq} = \begin{cases} \frac{\cosh\left[k_{0}(z_{j}+d)\right]}{\cosh k_{0}d} J_{q}(k_{0}r_{j}) e^{iq\theta_{j}}, & l=0\\ \cos[k_{l}(z_{j}+d)] I_{q}(k_{l}r_{j}) e^{iq\theta_{j}}, & l\geq1 \end{cases}$$
(3)

where A_j^S , A_j^I and R_j^k are the complex scattered, incident and radiated vectors of partial waves coefficients respectively. Even though they are theoretically infinitely long, for practical computations they need to be truncated. Summations go from m = -M to M and from n = 0 to N for outgoing waves indices, and from q = -Qto Q and l = 0 to L for incident wave indices. $H_m^{(1)}$ is the Hankel function of the first kind of order m, I_q and K_m are the modified Bessel functions of the first and the second kind of orders q and m respectively and J_q is the Bessel function of the first kind of order q.

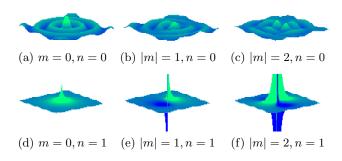


Figure 1: Partial waves modes. Progressive term $Re\{H_m^{(1)}(r)\}$ (a, b, c); evanescent term $Re\{K_m(r)\}$ (d, e, f)

One of the key aspects of the interaction theory by [1] is that the study of the wave scattering on the whole

¹http://lheea.ec-nantes.fr

array composed of N_b bodies is undertaken by focusing on one body at a time. If this body is referred to as jand its neighbours as i, the total incident potential to j is expressed as:

$$\phi_j^I = \left(a_j^T + \sum_{\substack{i=1\\i\neq j}}^{N_b} A_i^T \mathbf{T}_{ij}\right) \psi_j^S \tag{4}$$

where a_j are the cylindrical coefficients of either an ambient plane wave (diffraction problem) or the radiated wave by a body *i* of the array undergoing motion in a degree of freedom *k* (radiation problem) expressed as $a_j = \mathbf{T}_{ij}^T R_i^k$, A_i are unknown scattered coefficients and \mathbf{T}_{ij} represents the transformation matrix which depends on the relative position between bodies *j* and *i*. The latter enables one to express scattered (or radiated) waves from a body *i* as incident to body *j* in its local reference system.

The incident and scattered partial waves coefficients by an isolated body can be related as $A_j^S = \mathbf{B}_j A_j^I$ by means of a linear operator known as Diffraction Transfer Matrix (\mathbf{B}_j). Substitution of the partial wave coefficients in (4) into the definition of the DTM leads to a system of equations to solve for the unknown scattered coefficients:

$$A_j^S = \mathbf{B}_j \left(a_j + \sum_{\substack{i=1\\i \neq j}}^{N_b} \mathbf{T}_{ij}^T A_i \right)$$
(5)

The Diffraction Transfer Matrix (DTM) and the Radiation Characteristics (RC) are calculated with the body in isolation. Two methodologies to compute them are available in the literature [2, 7]. Results obtained with the former, which has been implemented in NEMOH, are presented and compared with the values computed using the latter.

Validations

Diffraction Transfer Matrix

The methodology developed by [2] to find the elements $(\mathbf{B}_j)_{nl}^{mq}$ of the DTM consists of two steps. First, the solution to a diffraction problem where the incident wave is a cylindrical partial wave $(\psi_j^I)_{lq}$ is found. Then, the scattered potential represented by the source strengths σ_{lqj} is expressed in the base of partial wave functions by means of the Green's function in cylindrical coordinates developed by [9] leading to:

$$B_{0mj} = \frac{i}{2} C_0 \cosh k_0 d \times$$

$$\iint_{S_{Hj}} \sigma_{lqj}(R_j, \Theta_j, \zeta_j) J_m(k_0 R_j) \cosh[k_0(\zeta_j + d)] e^{-im\Theta_j} ds$$

$$B_{nmj} = -\frac{1}{\pi} C_n \times$$

$$\iint_{S_{Hj}} \sigma_{lqj}(R_j, \Theta_j, \zeta_j) I_m(k_n R_j) \cos[k_n(\zeta_j + d)] e^{-im\Theta_j} ds$$
(7)

with S_{Hj} the wetted surface of the body and C_0 and C_n constant coefficients.

The main aim of the alternative procedure derived by [7] is to compute the elements of the DTM using only plane incident waves. As long as a large enough number of pairs of scattered/incident vectors of coefficients is known in advance, the definition of the DTM $(A_j^S = \mathbf{B}_j A_j^I)$ can be transformed into a system of equations to solve for its elements. The vectors of incident partial waves are known from an analytical expression [2] whereas the elements of the associated vectors of the scattered coefficients can be derived by means of a Fourier Transform of the scattered potential on the body circumscribing cylinder of radius r_0 :

$$a_{0m}^{S} = -\frac{i}{2\pi} \frac{\omega}{g} \frac{2\cosh k_{0}d}{d\left(1 + \frac{\sinh 2k_{0}d}{2k_{0}d}\right)} \frac{1}{H_{m}^{(2)}(k_{0}r_{0})} \times \int_{-d}^{0} \int_{0}^{2\pi} \phi(r_{0}, \theta, z) e^{-im\theta} \cosh k_{0}(d+z) d\theta dz \quad (8)$$
$$b_{nm}^{S} = -\frac{i}{2\pi} \frac{\omega}{g} \frac{2}{d\left(1 + \frac{\sin 2k_{n}d}{2k_{n}d}\right)} \frac{1}{K_{m}(k_{n}r_{0})} \times \int_{-d}^{0} \int_{0}^{2\pi} \phi(r_{0}, \theta, z) e^{-im\theta} \cos k_{n}(d+z) d\theta dz \quad (9)$$

Even if evanescent terms from the scattered potential can be identified using (9), the use of only plane progressive incident waves (with no evanescent components) prevents the calculation of the DTM terms relating incident and scattered evanescent partial waves using this procedure.

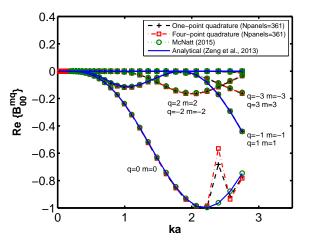


Figure 2: Real part of the DTM progressive terms for a truncated vertical cylinder of 3m radius (a), 6m draft in a 10m water depth. Markers +, \Box indicate results from NEMOH using method [2] for two different integration schemes.

The DTM elements computed with both methodologies, which make use of different notation conventions and a different scaling of the partial wave coefficients, are related by:

$$\frac{(-1)^{-m}}{(-1)^{-q}} \left(\mathbf{B}^*\right)_{-m,-q}^{Method\,[2]} = \left(\mathbf{B}\right)_{m,q}^{Method\,[7]} \tag{10}$$

Figure 2 shows a comparison of the progressive terms of the DTM computed using both methodologies and with the semi-analytical solution by [10]. A very good agreement of results is observed. The only non-zero DTM terms correspond to pairs of equal incident (q) and outgoing (m)angular modes. This is a particular feature of axisymmetric geometries such as a truncated vertical cylinder. The numerical singularity observed at a ka of approximately 2.3 corresponds to an irregular frequency. The mathematical problem being ill-posed for a discete set of frequencies, the numerical scheme does not convergence towards the physical solution, and gives erroneous results, locally. The new release of the BEM solver NEMOH will enable their removal.

Radiation Characteristics

The same principle applied for the calculation of the DTM with both methodologies can be used to obtain the RC vector. With respect to [2], the radiation problem associated with a motion mode k of the body under consideration is solved first. Then, the source strength distribution σ_{jk} is used in conjunction with the Green's function in cylindrical coordinates to express the radiated potential in the base of partial waves leading to expressions (11) and (12) for the RC:

$$R_{0mj} = \frac{i}{2} C_0 \cosh k_0 d \times$$

$$\iint_{S_{Hj}} \sigma_{jk}(R_j, \Theta_j, \zeta_j) J_m(k_0 R_j) \cosh[k_0(\zeta_j + d)] e^{-im\Theta_j} ds$$

$$R_{nmj} = -\frac{1}{\pi} C_n \times$$

$$\iint_{S_{Hj}} \sigma_{jk}(R_j, \Theta_j, \zeta_j) I_m(k_n R_j) \cos[k_n(\zeta_j + d)] e^{-im\Theta_j} ds$$
(12)

With regard to [7], the same formulas (8) and (9) are used to express the radiated potential in terms of partial cylindrical wave functions. In this base, the coefficients are known as Radiation Characteristics. Apart from different notation conventions and a different scaling of the partial wave coefficients, the use of two different BEM solvers (methodology by [2] has been imlemented in NEMOH whereas WAMIT² has been used in conjunction with [7]) results in the following relationship between the Radiation Characteristics:

$$(-1)^{-m} \frac{g}{\omega^2} \left[(a_{-mk}^R) \right]^* = R_{mk}$$
(13)

where a_{-mk}^R are the RC in the notation of [7] and R_{mk} in the notation of [2].

Figure 3 shows a comparison of the progressive terms of the surge RC computed using both methodologies and with the semi-analytical solution by [10]. A very good agreement of results is observed. For this mode of motion, it can be observed that only modes m = 1 and m = -1 are

non-zero. This is explained as the wave generated by the motion of a cylinder in surge corresponds to the partial wave shown in Figure 1b.

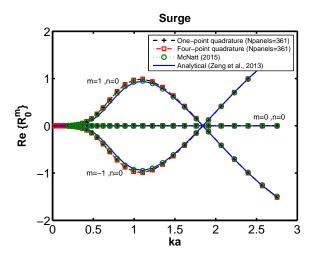


Figure 3: Real part of the Radiation Characteristics progressive terms for a truncated vertical cylinder of 3m radius (a), 6m draft in a 10m water depth. Markers +, \Box indicate results from NEMOH using method [2] for two different integration schemes.

Interaction Theory

The free surface elevation for a small array of 4 truncated vertical cylinders has been computed by means of the interaction theory and compared with direct calculations using NEMOH (Figure 4) for a regular wave of propagation direction $\beta = 0$ and wavelength $\lambda/a = 10$ with a the radius of the cylinders. A very good agreement between results can be observed in the whole domain when no evanescent modes are used with the highest differences being located at the vicinity of the bodies. The use of a higher evanescent modes truncation reduces the error at these regions and convergence with the direct computation results from NEMOH is achieved.

Conclusion

The calculation of the Diffraction Transfer Matrix and the Radiation Characteristics has been implemented in the open source BEM solver NEMOH using the methodology of [2]. Results of the hydrodynamic operators of a truncated vertical cylinder have been contrasted with the methodology developed by [7] and with the semianalytical solution by [10] and a very good match has been obtained.

Wave fields computed with the interaction theory by [1] for a small array of 4 truncated vertical cylinders have been compared to direct computations using NEMOH and a very good agreement has been observed. A decrease of the error at the vicinity of the bodies when the number of evanescent modes is increased has been found.

²http://www.wamit.com/

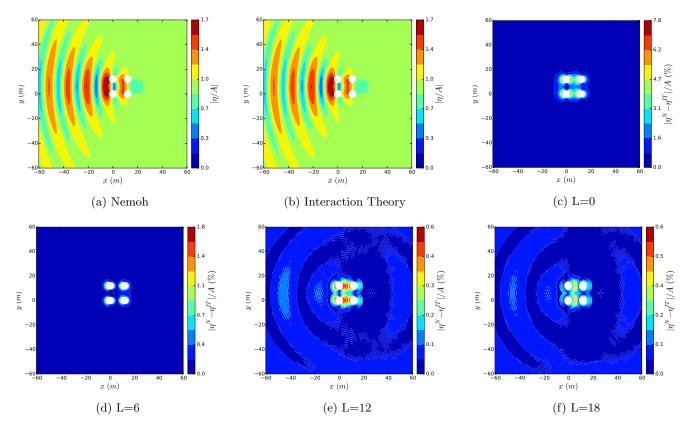


Figure 4: Magnitude of surface elevation for an array of 4 cylinders of 3m radius, 6m draft in a 50m water depth with a separation distance of 12m. Plots c, d, e, f show the percentage difference between the wave fields computed with the interaction theory (IT) and the direct calculation using NEMOH (N) as a function of the evanescent modes truncation L. Results are normalized by the amplitude of the incident wave (A). Propagation direction is defined from left to right.

Acknowledgements

The research leading to these results is part of the OceaNET project, which has received funding from the European Union's Seventh Framework Programme for research, technological development and demonstration under grant agreement no 607656.

References

- H. Kagemoto and D. K. P. Yue, "Interactions among multiple three-dimensional bodies in water waves: an exact algebraic method," *Journal of Fluid Mechanics*, vol. 166, p. 189, Apr. 1986.
- [2] J.-S. Goo and K. Yoshida, "A Numerical Method for Huge Semisubmersible Responses in Waves," *Society* of Naval Architects and Marine Engineers, vol. 98, pp. 365–387, 1990.
- [3] S. Chakrabarti, "Hydrodynamic interaction forces on multi-moduled structures," *Ocean Engineering*, vol. 27, pp. 1037–1063, Oct. 2000.
- [4] S. Chakrabarti, "Response due to moored multiple structure interaction," *Marine Structures*, vol. 14, pp. 231–258, Jan. 2001.

- [5] M. a. Peter and M. H. Meylan, "Infinite-depth interaction theory for arbitrary floating bodies applied to wave forcing of ice floes," *Journal of Fluid Mechanics*, vol. 500, pp. 145–167, Jan. 2004.
- [6] M. K. U. Kashiwagi, "Hydrodynamic interactions among a great number of columns supporting a very large flexible structure," *Journal of Fluids and Structures*, vol. 14, pp. 1013–1034, 2000.
- [7] J. C. McNatt, V. Venugopal, and D. Forehand, "A novel method for deriving the diffraction transfer matrix and its application to multi-body interactions in water waves," *Ocean Engineering*, vol. 94, pp. 173– 185, Jan. 2015.
- [8] P. A.Martin, "Multiple Scattering: Interaction of Time-Harmonic Waves with N Obstacles," 2006.
- [9] J. Fenton, "Wave forces on vertical bodies of revolution," *Journal of Fluid Mechanics*, vol. 85, pp. 241– 255, 1978.
- [10] X.-h. Zeng and S.-y. Tang, "The hydrodynamic interactions of an array of truncated circular cylinders as each cylinder oscillates independently with different prescribed modes," *Journal of Hydrodynamics, Ser. B*, vol. 25, pp. 27–38, Feb. 2013.