

High-fidelity copying is not necessarily the key to cumulative cultural evolution: a study in monkeys and children

Carmen Saldana, Joël Fagot, Simon Kirby, Kenny Smith, Nicolas Claidière

▶ To cite this version:

Carmen Saldana, Joël Fagot, Simon Kirby, Kenny Smith, Nicolas Claidière. High-fidelity copying is not necessarily the key to cumulative cultural evolution: a study in monkeys and children. Proceedings of the Royal Society B: Biological Sciences, 2019, 286 (1904), pp.20190729. 10.1098/rspb.2019.0729. hal-02156588

HAL Id: hal-02156588

https://hal.science/hal-02156588

Submitted on 19 Jun 2019

HAL is a multi-disciplinary open access archive for the deposit and dissemination of scientific research documents, whether they are published or not. The documents may come from teaching and research institutions in France or abroad, or from public or private research centers.

L'archive ouverte pluridisciplinaire **HAL**, est destinée au dépôt et à la diffusion de documents scientifiques de niveau recherche, publiés ou non, émanant des établissements d'enseignement et de recherche français ou étrangers, des laboratoires publics ou privés.

- 1 High-fidelity copying is not necessarily the key to cumulative cultural
- 2 evolution: a study in monkeys and children
- 3 **Authors:** Carmen Saldana^a, Joël Fagot^b, Simon Kirby^a, Kenny Smith^a, Nicolas Claidière^{1b}
- 4 Affiliations
- ^a Centre for Language Evolution, School of Philosophy, Psychology, and Language Sciences,
- 6 University of Edinburgh, Edinburgh EH8 9AD, United Kingdom.
- 7 bAix Marseille Université, CNRS, LPC UMR 7290, 13331, Marseille, France
- 8 °Brain and Language Research Institute, Aix-Marseille University, Aix-en-Provence, France.
- 9 ¹To whom correspondence may be addressed. Nicolas Claidière, Aix Marseille Université, 3
- 10 Place Victor Hugo, 13331 Marseille cedex, France. Email:
- 11 <u>nicolas.claidiere@normalesup.org</u>

12 Abstract

- 13 The unique cumulative nature of human culture has often been explained by high-fidelity
- copying mechanisms found only in human social learning. However, transmission chain
- 15 experiments in human and non-human primates suggest that cumulative cultural evolution
- 16 (CCE) might not necessarily depend on high-fidelity copying after all. In this study we test
- 17 whether defining properties of CCE can emerge in a non-copying task. We performed
- 18 transmission chain experiments in Guinea baboons and human children where individuals
- 19 observed and produced visual patterns composed of four squares on touch screen devices.
- 20 In order to be rewarded, participants had to avoid touching squares that were touched by a
- 21 previous participant. In other words, they were rewarded for innovation rather than

copying. Results nevertheless exhibited fundamental properties of CCE: an increase over generations in task performance and the emergence of systematic structure. However, these properties arose from different mechanisms across species: children, unlike baboons, converged in behaviour over generations by copying specific patterns in a different location, thus introducing alternative copying mechanisms into the non-copying task. In children prior biases towards specific shapes lead to convergence in behaviour across chains, while baboon chains showed signs of lineage specificity. We conclude that CCE can result from mechanisms with varying degrees of fidelity in transmission and thus that high-fidelity copying is not necessarily the key to CCE.

Keywords: social learning; iterated learning; transmission chain; cumulative cultural evolution; primate behaviour; comparative cognition;

1. Introduction

Almost every aspect of human culture evolves through time with the gradual accumulation of modifications, from stories [1], to paintings [2], to social norms [3] and language [4]. In sharp contrast, it has proved extremely difficult to find evidence of cumulative culture in other animals [but see 5, 6, 7 for potential examples, 8, 9] or to induce cumulative culture in other species through experimental manipulations [10, 11 for potential examples, but see 12]. One of the main reasons invoked to explain this sharp contrast between human and non-human animal cultures is the low copying fidelity in non-human animals' social learning [13-19]; faithful transmission can prevent the loss of cultural modifications and therefore result in cultural accumulation [14], and the ability to faithfully transmit information through high-fidelity social learning has therefore been taken as a requirement for cumulative cultural evolution (CCE).

However, there are theoretical and empirical arguments suggesting that this view might be mistaken. Firstly, the notion of fidelity in cultural transmission is highly problematic [20]; it is unclear whether there is a critical level of fidelity required to the build-up of CCE and whether that required level of fidelity can ever be achieved [20]. Secondly, when fidelity can be measured, it is generally low and unlikely to sustain long lasting cultural traditions [21, although not always, e.g. 22]. These results suggest that, even in humans, social learning is not in itself of sufficiently high fidelity to prevent the loss of cultural modifications; other mechanisms such as trial and error learning for instance can have a stabilising role [23]. Furthermore, transmission chain studies in humans have shown that fundamental properties of CCE can be reproduced with social learning mechanisms that exist in nonhuman animals, suggesting that CCE is not dependent on special cognitive capacities unique to humans [24-26]. Claidière et al. [26], for instance, performed a transmission chain study in which baboons observed and reproduced visual patterns on touch screen computers. The baboons were organised into chains of transmission, where each baboon was provided with the patterns produced by the previous individual in their chain; as in some human transmission chain experiments [27 for instance], the baboons had no visual access to the behaviour of other individuals, simply the products of those behaviours. With this procedure, transmission led to the emergence of cumulative culture, as indicated by three fundamental aspects of human cultural evolution: (i) a progressive increase in performance, (ii) the emergence of systematic structure and (iii) the presence of lineage specificity [26]. Surprisingly, these results were achieved with an extremely low fidelity of pattern reproduction during the first generation of transmission (only 37% of the patterns were reproduced without errors). This initially low level of fidelity did not prevent the

45

46

47

48

49

50

51

52

53

54

55

56

57

58

59

60

61

62

63

64

65

66

accumulation of modifications, and we observed a sharp increase in fidelity as patterns were passed on from generation to generation (reaching 72% in the 12th generation). Similar results have been found in transmission experiments with human participants, for example where the transmission of miniature languages results in the emergence of languages which can be easily learned, even if the initial languages in each chain of transmission are transmitted only with very low fidelity [e.g. 28, 29]. Together, these results suggest that high-fidelity transmission may not always be the cause of cumulative culture and may in fact itself be a product of CCE. Individuals may transform input variants in accordance to their prior biases, and if those biases are shared at the population level, we expect transformations in the same direction to accumulate at each transmission step. This could thus lead to the evolution of variants which are more faithfully transmitted because they match the prior biases more and more closely over generations giving a misleading impression of high-fidelity transmission. The vast majority of experiments on social learning and cultural transmission in humans and non-human animals focus on copying tasks [see 30, 31 for reviews, 32]. In our opinion, this almost exclusive interest in copying has prevented a more neutral exploration of the mechanisms through which humans, and probably other animals, use and transmit the information gained from other individuals and whether these other forms of social learning and transmission may result in cumulative culture [see also 33]. Encouraged by the results of [26] showing that crucial properties of CCE can also result from initially low transmission fidelity, we decided to test whether CCE could occur in a transmission task that did not require copying. We performed an experiment with baboons

and children using the same protocol as [26] but with an "anti-copying" task in which the

68

69

70

71

72

73

74

75

76

77

78

79

80

81

82

83

84

85

86

87

88

89

91 individuals were trained to avoid directly reproducing the patterns produced by a previous92 individual.

2. Methods

93

94

95

2.1 Methods for baboons

- 2.1.1 Participants and testing facility
- Twelve Guinea baboons (*Papio papio*) belonging to a large social group of 25 from the CNRS
- 97 Primate Centre in Rousset-sur-Arc (France) participated in this study. They were 6 males
- 98 (median age 8 years, min = 5, max = 11) and 6 females (median age 8 years, min = 5, max =
- 99 12), all born within the primate centre.
- The study was conducted in a facility developed by J.F., where baboons have free access to computerized testing booths that are installed in trailers next to their outdoor enclosure [for further information see 34, 35-37].
- 103 2.1.2 Computer-based tasks
- 104 Each trial began with the display of a grid made of 16 squares, 12 white and 4 green (see 105 ESM video 1). Touching the display triggered the immediate abortion of the trial and the 106 display of a green screen for 3 s (time-out). After 400 ms all the green squares became white 107 and, in order to obtain a food reward, the monkey had to select and touch four squares in 108 this matrix which had not previously been highlighted in green. Touching these four squares 109 could be done in any order and with less than 5 s between touches. Squares became black 110 when touched to avoid being touched again and did not respond to subsequent touches. A 111 trial was completed when 4 different squares had been touched. If four correct squares 112 were touched, the trial was considered a success and the computer triggered the delivery of

3-4 wheat grains; otherwise, the trial was considered a failure and a green time-out screen
 appeared for 3 s.

The stimuli consisted of 80x80 pixel squares (white or green) equally spaced on a 600x600 pixel grid and were displayed on a black background on a 1024x768 pixels screen. The intertrial interval was at least 3 s but could be much longer since the baboons chose when to initiate a trial.

2.1.3 Training to criterion

Training followed a progressive increase in the complexity of the task, starting with one white square and one green square, followed by a stage with an increasing number of white squares (up to 6), then by a progressively increasing number of white and green squares up to 12. Training blocks consisted of 50 non-aborted trials (aborted trials were immediately represented, and the abortion rate was very low: mean = 2.2%, min = 0.23% and max = 4.6%). Progress through training was conditioned on performing above criteria (80% success on a block of 50 random trials, excluding aborted trials).

2.1.4 Between-individuals transmission procedure

We followed the transmission procedure described in [26] and therefore only report the main elements here. Testing began when all 12 monkeys reached the learning criterion with 4 green squares and 12 white squares randomly placed on the grid. For each transmission chain, a first baboon was randomly selected, and this subject received a first block of 50 transmission trials consisting of randomly-generated patterns. The squares touched by the first individual in responding on a given trial, whether they were correct or not, were then used as green squares on that trial for the next individual in the chain. The 50 transmission

trials were randomly reordered in a new block of 50 trials that became the set of patterns shown to the next individual in that chain.

When the individuals were not involved in the transmission chain, they could perform random trials that were generated automatically by the computer and were not part of the transmission process. We ran 9 such chains with a total of 10 generations (i.e., 10 individuals in each chain), each initialised with a different set of randomly-generated trials. We also made sure that each baboon did not appear more than once in each chain and performed at least 500 random trials between sets of transmission trials to avoid interference between chains (the order of the baboons in each chain was determined opportunistically). In our analyses, the last 50 responses recorded in this set of 500 random trials were compared to those obtained in the transmission chain, to infer the effects of cumulative culture. A minimum of 450 random trials therefore separated the responses to transmission trials from the responses to the random trials used in our analysis.

2.2 Methods specific to children

- The experimental procedure for children was as similar as possible to the experimental procedure for baboons; in this section we detail the differences.
- 151 2.2.1 Participants and materials
 - Participants were 90 English-speaking children between the ages of 5 and 7 years old (42 female, mean age = 6 yo), recruited at the hall of the Edinburgh Zoo's Budongo Trail. Four further participants were excluded from the study because they failed the pre-established criterion to achieve at least 2/3 successful trials during training.

The experiment was conducted on iPads using iOS application Pythonista 3, in a single session of approximately three minutes. All participants were rewarded with stickers at the end of the experiment.

2.2.2 Procedure: iPad-based tasks

The experiment was divided into two phases, a training phase and a testing phase. The training phase followed a progressive increase in the complexity of the task over three blocks, starting with a grid of two squares (one white, one red)¹, then a grid of four (two red, two white) followed by the final grid of 16 (four red, 12 white). Training blocks consisted of three trials each. During testing, each trial (20 total) began with the display of a grid made of 16 squares as in the baboons' version, 12 white and four red. If four correct squares (any four of those which were not displayed in red) were touched the trial was considered a success and the smiley face of a monkey emoji was displayed along a reward sound effect. Otherwise, the face of the monkey emoji was displayed with both hands covering the mouth along a child-friendly incorrect answer sound effect. After the monkey emoji faded away, the screen remained black for 1 s before the next trial began. At the end of the experiment, irrespective of the participant's performance, the display filled with animated stars while a reward melody was played.

2.2.3 Between-individuals transmission procedure

The transmission procedure was exactly as described in section 2.1.4 for the baboon's version, with the only difference being the size of the testing/transmission set, which is 20

¹ We decided to change the colour of the squares in the input patterns to follow the (human) western colour conventions in which red is associated with prohibition.

trials in this version instead of 50. We ran nine transmission chains with a total of 10 generations each chain was initialised with a different set of randomly-generated trials.

2.3 Ethics statement

The research with baboons was carried out in accordance with French and EU standards and received approval from the French Ministère de l'Education Nationale et de la Recherche (approval # APAFIS-2717-2015111708173794-V3). Procedures were also consistent with the guidelines of the Association for the Study of Animal Behaviour.

The experiment with children was carried out in accordance with the research ethics procedures of the Edinburgh Zoo's Bundongo Trail and approved by the ethics committee of the School of Philosophy, Psychology and Language Sciences at The University of Edinburgh (Ref # 325-1718).

2.4 Statistical analysis

The aim of our analysis was to evaluate the strength of the evidence for cumulative culture considering the three criteria highlighted in [26], that is, to test (i) a progressive increase in performance, (ii) the emergence of systematic structure, and (iii) the presence of lineage specificity. To this aim, we first analysed the data from baboons comparing transmission versus random trials and later we analysed the data from transmission trials in children and baboons.

2.4.1 Analysis restricted to the baboon data

We followed the procedure used in [26] to analyse the results and ran mixed-effects regression models using the Ime4 package developed in R [38, 39] The type of model (linear

or logistic) will vary according to the dependent variable². All models contain a fixed effect of Generation (continuous variable with the 10 generations, ranging from 0 to 9) and a fixed effect for Trial Type (two levels: transmission as the baseline, and random trials; 50 trials each)³ with an interaction term between them. To control for the non-independence within a given chain, models contain random intercepts for Subjects and Chain as well as by-Subject random slopes for the effect of trial type, and by-Chain slopes for the effect of Generation.

2.4.2 Cross-species analysis between baboons and children

The models used for the cross-species analysis have a very similar structure to those described above. The only difference is that they do not contain a fixed effect for Trial Type, but they do contain a fixed effect for Primate Species (two levels: children as the baseline, and baboons) and its interaction with Generation. The random-effects structure is consequently reduced to only include random intercepts for Chain as well as by-Chain random slopes for the effect of Generation.

3. Results

3.1 Is cumulative cultural evolution possible without copying in baboons?

Increase in performance. We found a progressive increase in performance over generations in transmission chains with baboons (see Figure 1a). Using a dependent binary variable determining the success or failure for each trial, the results of the logistic regression model

² For linear regression models, we obtained p-values using the ImerTest package where p-values are calculated based on Satterthwaite's approximation for degrees of freedom. For logistic models, we followed the standard practice and obtained p-values based on asymptotic Wald tests.

³ Transmission trials were the test trials in which the baboons' input was the output of the previous baboon in the transmission chain, and the random trials were those 50 trials that the same baboons produced before the transmission trials.

suggest that the proportion of successful trials increases significantly with generation in transmission trials (β = 0.0654, SE = 0.026, z = 2.466, p = 0.014) and that it does so significantly less in random trials (β = -0.05, SE = 0.019, z = -2.580, p = 0.01). This difference in the increase in performance over time between trial types reveals a clear benefit of cultural transmission.

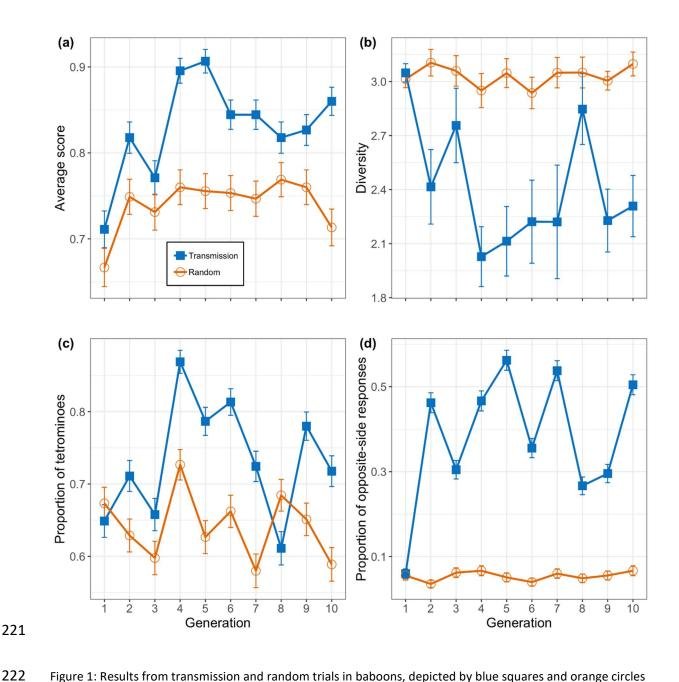


Figure 1: Results from transmission and random trials in baboons, depicted by blue squares and orange circles respectively. (a) Average score defined by the proportion of successful trials; (b) average Shannon's diversity

index within the set of responses; (c) average proportion of tetrominoes produced; and (d) average increase in opposite-side responses. Error bars represent standard errors.

226

227

228

229

230

231

232

233

234

235

236

237

238

239

240

241

242

243

244

245

246

224

225

Emergence of systematic structure. One indicator of the emergence of structure is a progressive decrease in response diversity due to a focus on a subset of responses. We observed a reduction of diversity among sets of grids during transmission trials compared to random trials (Figure 1b). A linear mixed effects model with the Shannon diversity index (equal to Shannon entropy, [40]) as the dependent variable suggests marginally significant reduction in diversity over generations in transmission trials ($\beta = -0.036$, SE = 0.018, t = -2.031, p = 0.047) and no strong evidence for a different trajectory in random trials (β = 0.038, SE = 0.022, t = 1.679, p = 0.095). This linear model fails to capture the sharp decrease in diversity between generations 1 and 2 and predicts a much lower diversity value for generation 1 in transmission trials (β = 2.64) than the one observed in Fig 1b (>3). Consequently, the difference in the overall diversity observed in Fig 1b from generation 2 onwards is captured by the effect of Trial Type (β = 0.394, SE = 0.136, t = 2.890, p = 0.006), suggesting that diversity is significantly higher in random trials than in transmission trials overall. To explore the type of structures that emerged during transmission and which might guide the observed decrease in diversity, we looked at the main structures found in [26], that is, tetrominoes (grids where all four squares are connected—lines, squares, L-shapes, T-shapes, S-shapes; tetrominoes will be familiar to anyone who has played Tetris). Figure 1c shows the proportion of tetrominoes produced over generations. The results from a logistic mixed

regression model with a binary dependent variable representing the presence or absence of

a tetromino suggest that baboons have a significant tendency to produce tetrominoes, similar across random and transmission trials (intercept, β = 1.01, SE = 0.217, z = 4.675, p < 0.001; trial type, β = -0.308, SE = 0.194, z = -1.59, p = 0.112). However, we found that the proportion of tetrominoes did not change over generations in either random (β = 0.014, SE = 0.018, z = 0.817, p = 0.414) or transmission trials (β = -0.027, SE = 0.017, z = -1.586, p=0.113).

Further inspection of the response strategies suggested a spatial alternation of the responses (from one side of the response grid to the opposite side) between subsequent generations in transmission chains (see Figure 2). To quantify this, we created a binary variable that indicated if the position of the response was in a part of the screen that was opposite to that of the stimulus. We divided the screen into four quadrants: right half, left half, top half and bottom half. If the stimulus and the response were in different quadrants (left vs right or top vs bottom), we coded them as opposite-side responses (only responses that were entirely in one quadrant were considered). Figure 1d shows the number of opposite-side responses increases sharply during the first generation and remains high compared to random trials. Results from the logistic regression model suggest that the percentage of opposite-side responses marginally increases over generations in transmission trials (β = 0.068, SE = 0.037, z =1.826, p = 0.069) and not in random trials (β = -0.071, SE = 0.027, z = -2.648, p = 0.008). Thus although the linear model fails to capture the sharp increase in the first generation and provides weak evidence of an increase in the proportion of opposite-side responses over generations in transmission trials, it provides stronger evidence against such increase in random trials. Moreover, the model captures a significantly lower proportion of opposite-side responses in random trials than in

247

248

249

250

251

252

253

254

255

256

257

258

259

260

261

262

263

264

265

266

267

268

transmission trials (β = -2.034, SE = 0.22, z = -9.238, p < 0.001), further confirming the difference observed in Figure 1d from generation 2 onwards.




Figure 2: Baboon's and children's example responses (extracted from their corresponding Chain 5). Rows correspond to generations 8 to 10 (from top to bottom), each row contains 10 example grids. Colouring of each grid reflects the tetromino class each pattern comes from (red for lines, green for squares, blue for L-shapes, brown for t-shapes, yellow for s-shapes, black for non-tetrominoes).

Presence of lineage specificity. If responses are indeed dependent on those of previous generations within a given chain and independent between chains, we expect different transmission chains, or lineages, to develop different responses. For instance, one chain might converge on alternating between top and bottom responses when another might use left vs. right, or one chain might contain more S-shapes and another more T-shapes. In order to assess the presence of lineage-specific systems and its potential effect on the baboons' performance, we conducted a follow up study in which we tested baboons' performance on trials from the 10th generations of the nine chains (this additional experiment is presented in

detail in the ESM). In one condition the test sets were unmodified (all the trials within a set belonged to the same chain), in another condition they were randomly pooled from different chains. If there is lineage specificity, we expect the baboons to perform better on the unmodified sets than the randomly pooled sets.

As expected, baboons were more successful in the unmodified set condition (β = 0.18, SE = 0.79, z = 2.28, p = 0.022; details provided in the ESM). Importantly, the divergence between lineages is not solely due to differences in response position but also to differences in shape distributions (see ESM).

To summarise the baboons' results, we found the three distinctive properties of CCE outlined above: an increase in score, the emergence of systematic structure in the response set and the presence of lineage specificity. These results are also in line with the core criteria for CCE outlined by [32]; in this non-copying task, we observe a repeated cycle of changes in behaviour that improve performance as they are transmitted to other individuals. We now turn to compare these results with those obtained in the experimental version with children.

3.2 Are the trends in CCE without copying similar across children and baboons? A visual inspection of the data obtained from the transmission chain experiments with children reveals strikingly similar tendencies to those found in baboons (see Figure 3). Using the analyses described in section 2.4.2, we found a clear increase in task performance over generations (β = 0.124, SE = 0.045, z = 2.719, p = 0.007), a significant decrease in the diversity of the sets of responses (β = -0.046, SE = 0.019, t = -2.433, p = 0.016), a stable high proportion of tetrominoes over generations (intercept: β = 1.717, SE = 0.246, z = 6.979, p < 0.001; generation: β = 0.059, SE = 0.048, z = 1.249, p = 0.212) and a significant increase in

the (overall high) proportion of opposite-side responses (intercept, $\beta=-1.149$, SE = 0.225, z = -5.117, p < 0.001; generation, $\beta=0.102$, SE = 0.04, z = 2.538, p = 0.011). The analyses further suggest no difference in the effect of Generation across species in all these tendencies; we did not find a single significant interaction between Generation and Primate Species (score, z = -0.924, p = 0.355; diversity, t = 0.186, p = 0.853; tetrominoes, z = -0.636, p =0.525; opposite-side responses, z = -0.565, p = 0.572). However, we found differences across species in overall score as well as in the overall production of tetrominoes: baboons scored lower ($\beta=-0.962$, SE = 0.250, z = -3.844, p < 0.001) and produced less tetrominoes than children ($\beta=-0.748$, SE = 0.328, z = -2.277, p = 0.023), confirming the differences observed in Figures 3a and 3c respectively. Results therefore suggest that the general tendencies found in children are very similar to those found in baboons.

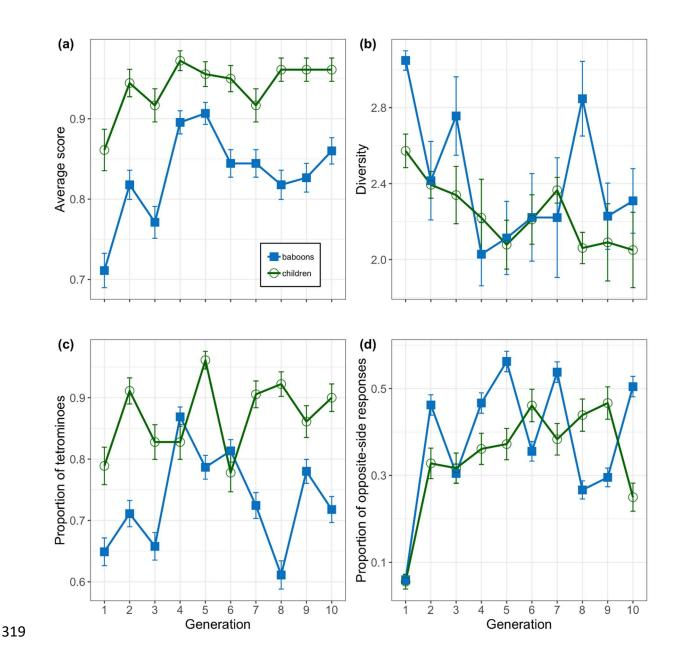


Figure 3: Results from the transmission chains with baboons (blue squares) and children (green circles): (a) average score defined by the proportion of successful trials; (b) average Shannon's diversity index within the set of responses; (c) average proportion of tetrominoes produced; and (d) average increase in opposite-side responses. Error bars represent standard errors.

However, the inspection of the specific patterns produced (see e.g. Figure 2) suggested that children tended to copy the overall shape of the response of the previous individual but shifted its position to avoid direct copying of the observed pattern—which was possible because the non-copying task only prevented them from copying both shape and location of

the input patterns. Figure 4a shows the proportion of input tetrominoes whose shape was copied (in a different location) in the response, and Figure 4b shows the proportion of trials in which the tetromino produced at a given generation is the exact re-production (shares the same shape and location) of the one produced two generations ago in the same chain. We observe that while baboons tend not to copy the overall shape of input tetrominoes in their responses, children seem to do so increasingly over generations. A logistic mixed-effects model confirms that children copy input tetrominoes increasingly over generations ($\beta = 0.099$, SE = 0.025, z = 3.923, p < 0.001) and significantly more than baboons (as suggested by the interaction between Generation and Primate Species, $\beta = -0.082$, SE = 0.034, z = -2.374, p = 0.018). Another model further confirms that the proportion of reproduction of the exact same response as the one produced two generation ago also increased in children ($\beta = 0.099$, SE = 0.030, z = 3.282, p = 0.001), and significantly more than in baboons ($\beta = -0.042$, SE = 0.035, z = -2.371, p = 0.018).

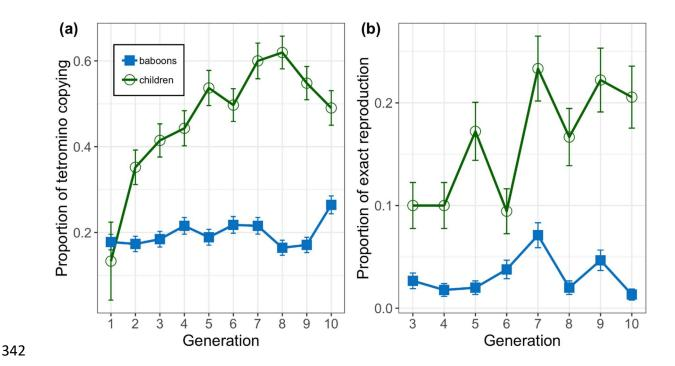


Figure 4. (a) Average proportion of tetrominoes that are copied from one generation to the next. (b) proportion of responses that are identical between every other generation.

We further explored the difference in tetromino copying between children and baboons by examining specific tetromino shapes, because the inspection of the patterns produced also suggested that children tended to produce many lines and that they copied them more so than any other pattern. An inspection of the average number of tetrominoes produced as well as the proportion of tetromino-copying subset by each of the five possible tetromino shapes (see ESM) reveals a clear preference for lines over other tetrominoes in children. A logistic mixed-effects regression model (detailed in the ESM) show that lines are the most copied tetrominoes ($\beta = 0.803$, SE = 0.206, z = 3.905, p < 0.001; the smallest difference is shown with square tetrominoes: $\beta = -1.342$, SE = 0.316, z = -4.250, p < 0.001) but that this tendency to copy lines does not increase over time ($\beta = -0.012$, SE = 0.036, z = 0.324, p < 0.001). Nonetheless, a further logistic mixed-effects model excluding line tetrominoes (see ESM) suggests that this constant tendency to copy lines is not the sole driver of the effect of

generation on the overall proportion of copied tetrominoes; children still copy the shape of other input tetrominoes increasingly over generations

4. Discussion

357

358

359

360

361

362

363

364

365

366

367

368

369

370

371

372

373

374

375

376

377

378

379

The idea that faithful copying is essential to CCE is both intuitive and appealing: if socially learned behaviours are not faithfully transmitted, modifications to what is being transmitted will not be passed on to other individuals and will therefore be lost [14]. In a process closely similar to biological replication, faithful copying could guarantee the transmission of modifications and therefore naturally lead to CCE. The purpose of this study was to test this fundamental hypothesis by examining the possibility of finding essential properties of CCE with what was set up as a non-copying task. We used a cultural transmission task similar to the copying task used in [26] but in which the participants had to avoid what was produced by the previous individual in the chain. The results from the transmission chain experiments with baboons exhibited all three fundamental properties of CCE examined: (i) an increase in score linked to (ii) the emergence of some type of systematic structure, and (iii) lineage specificity. Despite the presence of a large evolutionary space (1820 possible responses) and a 27% chance of being correct by chance, we found the emergence of systematic responses alternating in position from one side of the response grid to another. The results from baboons thus show that the three fundamental properties of CCE examined are possible without copying. Next, we aimed at testing the generalisability of our results to children. Interestingly, children's results were very similar to the baboons' regarding CCE: we also found an increase in score linked to the emergence of systematic structures. However, unlike the

baboons, children introduced copying mechanisms into the non-copying task by copying the

shape of the input pattern in a different location, which was not prevented in the task (the non-copying task only forbid them from copying the exact grid pattern in the input, which included both the shape and location of the stimulus). This strategy adopted by children might in turn potentially explain their higher scores and tetromino production in comparison to baboons.

The observed copying strategy could be in line with children's tendency to high-fidelity copy even when not required in the task [41, 42]. Complementarily, it could also be partly explained by the fact that children, unlike baboons, only saw grids of two and four squares during training before the target grid of 16, and in these grids, the rewarded output is necessarily the mirror image of the input. However, we only observe high-fidelity copying of specific shapes (i.e., tetrominoes), which are potentially already preferred by children because they are easier to produce and/or remember than more scattered grid patterns (80% of responses are tetrominoes the first generation of child chains). Once these preferred shapes are in the system, they are maintained. Results thus suggest that the observed bias is not solely a copying bias, but a bias towards tetromino shapes which results in a behaviour that can appear as high-fidelity copying once these patterns are introduced. Further support for this conclusion comes from the lack of lineage specificity in children's results, which reveals a shared prior bias in children's performance: all transmission chains converge on the same behaviour, constituted mainly of tetromino responses, and in particular of lines.

However, in spite of the large number of lines, we also found evidence of an increase in a general tendency to copy, suggesting that the more the systems became structured, the more likely specific structures were to be copied (Figure 4a).

380

381

382

383

384

385

386

387

388

389

390

391

392

393

394

395

396

397

398

399

400

401

The fact that the children copied the pattern they saw while at the same trying to avoid its location created a remarkable situation in which the responses of the individuals separated by one generation became more likely to be exactly the same (both in shape and position; Figure 4b). A tendency to avoid what the previous individual did may be conceived as a reproduction of behaviour over two steps when the number of possible behaviours is limited, an interesting illustration of the theoretical example of re-construction given in [33]. Social learning is usually defined as a broad notion that encompasses any form of transmission of information between individuals (Heyes 1994); however, studies of social learning tend to focus on the observational learning of technological problems. Our study broadens the experimental perspective on social learning and CCE in several ways. Firstly, we focus on the tendency to avoid doing what others have done before, a clear but understudied case of social learning. Furthermore, our experiment lacks observational learning because it is based on the indirect transmission of visual patterns through a network of computers, a common feature of human social learning. Lastly, individuals in our task are trying to best respond to each other's inputs, rather than acting collectively improve an artefact.. From that perspective our results also speak to the relationship between CCE and collective intelligence, which also suggests that repeated interactions among individuals can improve group performance without the need for copying [43]. Finally, the purpose of this experiment was to address a theoretical question concerning the possibility of observing defining properties of CCE with a non-copying task, not to assess the importance or relevance of this phenomenon in nature. Nevertheless, are there natural examples of the type of transmission studied here? In animals, for example, when resources

are scarce, the observation of others going to a (e.g., food or nesting) patch could promote

403

404

405

406

407

408

409

410

411

412

413

414

415

416

417

418

419

420

421

422

423

424

the search of a different patch. In humans specifically, there is an often-explicit search for innovation, for instance in art and science. In conclusion, our results suggest that CCE does not necessarily depend on high-fidelity copying and that there is a broad spectrum of possible transmission mechanisms that will lead to CCE; these mechanisms that are not based solely, or even mainly, on indiscriminate high-fidelity copying remain to be further explored.

5. Data Accessibility

The data that support the findings of this study are openly available in the Open Science Foundation repository at https://doi.org/10.17605/OSF.IO/ZA265.

6. Acknowledgements

The authors thank the staff at the Rousset-sur-Arc Primate Center (CNRS-UPS846, France) and at the Edinburgh Zoo's Budongo Trail/Living Links (UK) for technical support, and Julie Gullstrand and Marieke Woensdregt for helping in data collection. All authors discussed the results and their implications, and commented on the manuscript at all stages. J.F. developed the ALDM test systems. C.S., J.F., S.K. and N.C. coded the software for the experiments. C.S., J.F. and N.C. collected the data. C.S. and N.C. analysed the results.

7. Funding

This work was supported by the Agence Nationale de la Recherche ANR-13-PDOC-0004 (ASCE), ANR-16-CONV-0002 (ILCB) and ANR-11-LABX-0036 (BLRI). This project has also received funding from the European Research Council (ERC) under the European Union's Horizon 2020 research and innovation programme (grant agreement 681942), held by KS. The funders had no role in the study design, data collection and analysis, decision to publish, or preparation of the manuscript.

- 449 **8. References**
- 450 1. Tehrani J.J. 2013 The Phylogeny of Little Red Riding Hood. PLoS ONE 8(11), e78871.
- 451 (doi:10.1371/journal.pone.0078871).
- 452 2. Morin O. 2013 How portraits turned their eyes upon us: Visual preferences and demographic
- change in cultural evolution. *Evol Hum Behav* **34**(3), 222-229.
- 454 (doi: http://dx.doi.org/10.1016/j.evolhumbehav.2013.01.004).
- 455 3. Nichols S. 2002 On The Genealogy Of Norms: A Case For The Role Of Emotion In Cultural
- 456 Evolution. *Phil Sci* **69**(2), 234-255. (doi:doi:10.1086/341051).
- 457 4. Keller R. 2005 On language change: The invisible hand in language, Routledge.
- 458 5. Garland E.C., Goldizen A.W., Rekdahl M.L., Constantine R., Garrigue C., Hauser N.D., Poole
- 459 M.M., Robbins J., Noad M.J. 2011 Dynamic Horizontal Cultural Transmission of Humpback Whale
- 460 Song at the Ocean Basin Scale. Curr Biol 21(8), 687-691. (doi:10.1016/j.cub.2011.03.019).
- 461 6. Grant B.R., Grant P.R. 2010 Songs of Darwin's finches diverge when a new species enters the
- 462 community. *Proc Natl Acad Sci USA* **107**(47), 20156-20163. (doi:10.1073/pnas.1015115107).
- 463 7. Grant P.R., Grant B.R. 2009 The secondary contact phase of allopatric speciation in Darwin's
- 464 finches. *Proc Natl Acad Sci USA* **106**(48), 20141-20148. (doi:10.1073/pnas.0911761106).
- 465 8. Grant P.R., Grant B.R. 1997 Hybridization, sexual imprinting, and mate choice. *The American*
- 466 *Naturalist*, 1-28.
- 467 9. Grant B.R., Grant P.R. 1996 Cultural Inheritance of Song and Its Role in the Evolution of
- 468 Darwin's Finches. *Evolution* **50**(6), 2471-2487.
- 469 10. Dean L.G., Kendal R.L., Schapiro S.J., Thierry B., Laland K.N. 2012 Identification of the Social
- and Cognitive Processes Underlying Human Cumulative Culture. Science 335(6072), 1114-1118.
- 471 (doi:10.1126/science.1213969).
- 472 11. Sasaki T., Biro D. 2017 Cumulative culture can emerge from collective intelligence in animal
- 473 groups. *Nat Comm* **8**, 15049. (doi:10.1038/ncomms15049
- 474 https://www.nature.com/articles/ncomms15049#supplementary-information).

- 475 12. Feher O., Wang H., Saar S., Mitra P.P., Tchernichovski O. 2009 De novo establishment of
- 476 wild-type song culture in the zebra finch. *Nature* **459**, 564-568. (doi:10.1038/nature07994).
- 477 13. Tennie C., Call J., Tomasello M. 2009 Ratcheting up the ratchet: on the evolution of
- 478 cumulative culture. Philos Trans R Soc Lond B Biol Sci 364(1528), 2405-2415.
- 479 (doi:10.1098/rstb.2009.0052).
- 480 14. Tomasello M., Kruger A.C., Ratner H.H. 1993 Cultural learning. Behav Brain Sci (16), 495-552.
- 481 15. Kempe M., Lycett S.J., Mesoudi A. 2014 From cultural traditions to cumulative culture:
- parameterizing the differences between human and nonhuman culture. *J Theor Biol* **359**(0), 29-36.
- 483 (doi: http://dx.doi.org/10.1016/j.jtbi.2014.05.046).
- 484 16. Mesoudi A., Whiten A., Laland K.N. 2006 Towards a unified science of cultural evolution.
- 485 Behav Brain Sci **29**(4), 329-383.
- 486 17. Mesoudi A., Whiten A., Laland K.N. 2004 Is human cultural evolution Darwinian? Evidence
- reviewed from the perspective of the Origin of Species. *Evolution* **58**(1), 1-11.
- 488 18. Richerson P.J., Boyd R. 2005 Not by genes alone: how culture transformed human evolution.
- 489 Chicago, University of Chicago Press; 332 p.
- 490 19. Lewis H.M., Laland K.N. 2012 Transmission fidelity is the key to the build-up of cumulative
- 491 culture. *Philos Trans R Soc Lond B Biol Sci* **367**(1599), 2171-2180. (doi:10.1098/rstb.2012.0119).
- 492 20. Charbonneau M. 2018 A pluralist account of cultural fidelity. The British Journal for the
- 493 *Philosophy of Science*. (doi: https://doi.org/10.1093/bjps/axy052).
- 494 21. Claidière N., Sperber D. 2010 Imitation explains the propagation, not the stability of animal
- 495 culture. *Proc R Soc Lond B* **277**(1681), 651-659. (doi:10.1098/rspb.2009.1615).
- 496 22. Pagel M., Atkinson Q.D., S. Calude A., Meade A. 2013 Ultraconserved words point to deep
- 497 language ancestry across Eurasia. *Proc Natl Acad Sci USA* **110**(21), 8471-8476.
- 498 (doi:10.1073/pnas.1218726110).

- 499 23. Truskanov N., Prat Y. 2018 Cultural transmission in an ever-changing world: trial-and-error
- copying may be more robust than precise imitation. Philos Trans R Soc Lond B Biol Sci 373(1743),
- 501 20170050. (doi:10.1098/rstb.2017.0050).
- 502 24. Caldwell C.A., Millen A.E. 2008 Experimental models for testing hypotheses about
- 503 cumulative cultural evolution. *Evol Hum Behav* **29**(3), 165-171.
- 504 (doi:10.1016/j.evolhumbehav.2007.12.001).
- 505 25. Zwirner E., Thornton A. 2015 Cognitive requirements of cumulative culture: teaching is
- useful but not essential. *Scientific Reports* **5**, 16781. (doi:10.1038/srep16781).
- 507 26. Claidière N., Smith K., Kirby S., Fagot J. 2014 Cultural evolution of systematically structured
- behaviour in a non-human primate. *Proc R Soc Lond B* **281**(1797). (doi:10.1098/rspb.2014.1541).
- 509 27. Caldwell C., Millen A. 2008 Studying cumulative cultural evolution in the laboratory. *Philos*
- 510 Trans R Soc Lond B Biol Sci **363**(1509), 3529.
- 511 28. Kirby S., Cornish H., Smith K. 2008 Cumulative cultural evolution in the laboratory: An
- 512 experimental approach to the origins of structure in human language. Proc Natl Acad Sci USA
- **105**(31), 10681-10686. (doi:10.1073/pnas.0707835105).
- 514 29. Beckner C., Pierrehumbert J.B., Hay J. 2017 The emergence of linguistic structure in an
- online iterated learning task. *Journal of Language Evolution* **2**(2), 160-176. (doi:10.1093/jole/lzx001).
- Mesoudi A., Whiten A. 2008 The multiple roles of cultural transmission experiments in
- understanding human cultural evolution. *Philos Trans R Soc Lond B Biol Sci* **363**(1509), 3489-3501.
- 518 31. Whiten A., Mesoudi A. 2008 Establishing an experimental science of culture: animal social
- diffusion experiments. *Philos Trans R Soc Lond B Biol Sci* **363**(1509), 3477-3488.
- 520 32. Mesoudi A., Thornton A. 2018 What is cumulative cultural evolution? Proc R Soc Lond B
- 521 **285**(1880). (doi:10.1098/rspb.2018.0712).
- 522 33. Claidière N., Scott-Phillips T.C., Sperber D. 2014 How Darwinian is cultural evolution? *Philos*
- 523 Trans R Soc Lond B Biol Sci **369**(1642). (doi:10.1098/rstb.2013.0368).

- 524 34. Fagot J., Marzouki Y., Huguet P., Gullstrand J., Claidière N. 2015 Assessment of Social
- 525 Cognition in Non-human Primates Using a Network of Computerized Automated Learning Device
- 526 (ALDM) Test Systems. *JoVE* (99), e52798. (doi:doi:10.3791/52798).
- 527 35. Fagot J., Gullstrand J., Kemp C., Defilles C., Mekaouche M. 2014 Effects of freely accessible
- 528 computerized test systems on the spontaneous behaviors and stress level of Guinea baboons (*Papio*
- 529 papio). Am J Primatol **76**(1), 56-64. (doi:10.1002/ajp.22193).
- 530 36. Fagot J., Bonté E. 2010 Automated testing of cognitive performance in monkeys: Use of a
- battery of computerized test systems by a troop of semi-free-ranging baboons (Papio papio).
- 532 *Behavior research methods* **42**(2), 507-516.
- 533 37. Fagot J., Paleressompoulle D. 2009 Automatic testing of cognitive performance in baboons
- maintained in social groups. *Behavior Research Methods* **41**(2), 396-404.
- 535 (doi:10.3758/BRM.41.2.396).
- 536 38. R Core Team. 2015 R: A language and environment for statistical computing. (Vienna,
- Austria, R Foundation for Statistical Computing.
- 538 39. Bates D., Maechler M., Bolker B., Walker S. 2015 Fitting Linear Mixed-Effects Models Using
- 539 Ime4. Journal of Statistical Software **67**(1), 1-48. (doi:10.18637/jss.v067.i01).
- 540 40. Shannon C.E. 1948 A mathematical theory of communication. *Bell system technical journal*
- **27**(3), 379-423.
- 542 41. Lyons D.E., Young A.G., Keil F.C. 2007 The hidden structure of overimitation. *Proc Natl Acad*
- 543 *Sci U S A* **104**(50), 19751-19756.
- 544 42. Whiten A., McGuigan N., Marshall-Pescini S., Hopper L.M. 2009 Emulation, imitation, over-
- imitation and the scope of culture for child and chimpanzee. Philos Trans R Soc Lond B Biol Sci
- **364**(1528), 2417-2428. (doi:10.1098/rstb.2009.0069).
- 547 43. Biro D., Sasaki T., Portugal S.J. 2016 Bringing a Time—Depth Perspective to Collective Animal
- 548 Behaviour. Trends Ecol Evol **31**(7), 550-562. (doi:https://doi.org/10.1016/j.tree.2016.03.018).

High-fidelity copying is not necessarily the key to cumulative cultural evolution: a study in monkeys and children

Authors: Carmen Saldana, Joël Fagot, Simon Kirby, Kenny Smith, Nicolas Claidière

Proceedings of the Royal Society B, doi: 10.1098/rspb.2019.0729

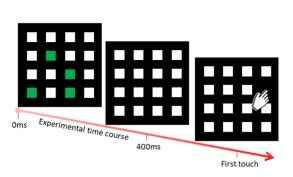
Supplementary material A:

Comparison of the copying and anti-copying tasks

Original CSKF copying task

Oms Experimental time course 400ms

Anti-copying task



Reward when 3 or 4 previously red squares are touched

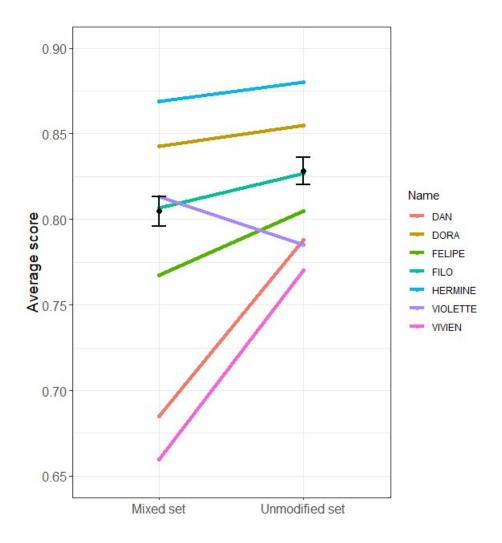
Reward when 4 previously white squares are touched

Supplementary Figure A1: From left to right: experimental designs of the copying task used in Claidière, Smith, Kirby, and Fagot (2014) and the non-copying task used here.

Supplementary material B:

Test of lineage specificity in baboons

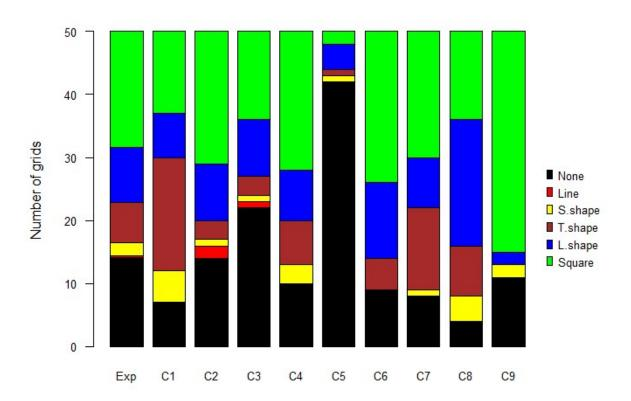
After having performed the nine transmission chains described in the main text, we conducted an experimental test of lineage specificity borrowed from Cornish, Smith & Kirby (2013) to assess the divergence between the transmission chains. Based on Claidière et al (2014), we expected that CCE would produce systematicity because the set of 50 grids that were transmitted together should tend to collectively adapt to the task (e.g. by exploiting similar patterns or using similar regions of the grid), but that independent chains should converge to different solutions (i.e. each chain will constitute an independent and distinct lineage). This allowed us to experimentally test for lineage-specificity and systematicity, by comparing the baboons' performance on sets of grids that evolved within a single chain of transmission to their performance on artificially-constructed sets of grids created by intermingling grids drawn from the last generation of several independent chains of transmission. Specifically, we used the test trials of the last generation of each chain to compare the baboons' performance when exposed to unmodified sets of test trials and sets made of a recombination of test trials from different chains. 'Natural' sets of grids which had evolved together should be systematically related and therefore easier for the baboons; artificial sets constructed by mixing grids from different chains should lack systematicity due to their independence from each other and therefore should be harder for the baboons.



Supplementary Figure B1: Test of lineage specificity with the results at the averaged group level (black dots) and at the level of the individuals. Error bars represent the standard error.

Supplementary Figure B1 shows that, as expected, baboons were more successful in the unmodified set condition compared to the randomly mixed set; this seems to be the case at the group and individual levels for all but one baboon (i.e., Violette). We used a logistic mixed-effects regression model with trial success as dependent variable to test the significance of the difference between these two conditions. The model included Condition (mixed vs. unmodified) as a fixed effect and random intercepts for Subject as well as by-Subject random slopes for the effect of condition order. Results from the model suggest a significant difference between conditions: the odds of success were an estimated 18.7%

higher in the unmodified sets compared to the mixed sets (β = 0.172, s.e. = 0.079, z = 2.161, p = 0.031).



Supplementary Figure B2: Lineage specific set of tetrominoes. Distribution of the different grid types in the 9 chains at generation 10 and expected distribution obtained by collapsing across chains at this generation (Exp).

To further test for the presence of lineage specificity, we explored the cross-lineage divergence between the systems with regard to the grid types they contained.

Supplementary Figure B2 shows a substantial diversity in the distribution of the different grid types between chains. We compared the distribution of the six grid types (T-shape, L-shape, S-shape, line and square tetrominoes as well as non-tetrominoes) at generation 10 in each chain to an expected distribution obtained by collapsing all the systems across all 9 chains at generation 10. Under the null hypothesis, we would expect individual chains to

look like draws from this expected distribution (Supplementary Figure 2B). Three chains showed a significant degree of lineage specificity (chain 1: χ^2 =31.05, p=0.002; chain 2: χ^2 =11.07, p=0.14; chain 3: χ^2 =9.11, p=0.20; chain 4: χ^2 =2.88, p=0.71; chain 5: χ^2 =77.70, p<0.001; chain 6: χ^2 =7.44, p=0.23; chain 7: χ^2 =2.88, p=0.71; chain 8: χ^2 =77.70, p<0.001; chain 9: χ^2 =7.44, p=0.23; all p-values calculated by simulation with Benjamini–Hochberg correction for multiple comparisons).

Supplementary materials C:

Tetromino copying by tetromino type

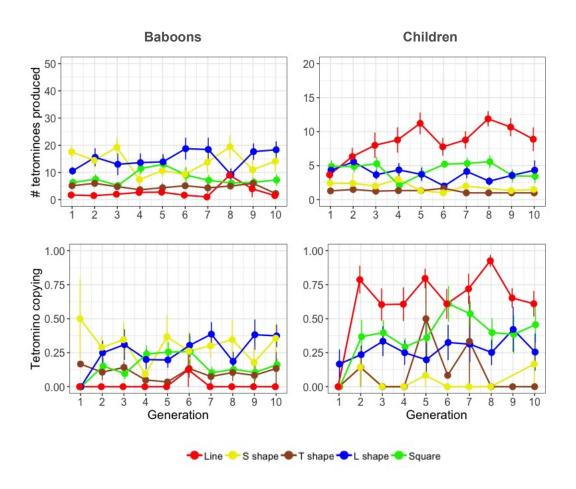


Figure C1: Top row: Average number of tetrominoes produced in children and baboons by tetromino shape (over 20 and 50 trials respectively). Bottom row: Average proportion of tetrominoes that are copied from one generation to the next by shape.

Supplementary Figure C1 shows the average number of tetrominoes produced as well as the proportion of tetromino copying subset by each of the five possible tetromino shapes. A visual inspection of Supplementary Figure C1 reveals a clear preference for lines over other tetrominoes in children but no specific preference in baboons. Moreover, lines are the only pattern that shows an increase in production over time in children. We ran a logistic mixedeffects regression model to test whether the observed increase in the production of lines over generations in children could be accompanied by an increase in tetromino-copying specific to lines. Our model's DV was whether or not the output tetromino type matched the input. We included fixed effects for Generation and Tetromino Type, random intercepts for Chain and by-Chain slopes for the effect of Generation. As reported in the main text, results show that lines are the most copied tetrominoes (β = 0.803, s.e. = 0.206, z = 3.905, p < 0.001; the smallest difference is shown with square tetrominoes: $\beta = -1.342$, s.e. = 0.316, z = -4.250, p < 0.001) but that this tendency to copy lines does not increase over time ($\beta = -0.012$, s.e. = 0.036, z = -0.324, p = 0.746). Altogether, these results suggest that children have a constant tendency to copy lines (above other tetrominoes), and once lines are introduced in the system, they are maintained. This in turn results in their accumulation and increase of the number of lines over time as new ones are introduced. Nonetheless, a further logistic mixed-effects model excluding lines (and also excluding random slopes to avoid a singular model fit) suggests that this constant tendency to copy lines is not the sole driver of the effect of generation on the overall proportion of copied tetrominoes; children still copy the shape of other input tetrominoes increasingly over generations (β = 0.009, s.e. = 0.003, z = 2.921, p = 0.003), and marginally more so than baboons ($\beta = -0.007$, s.e. = 0.035, z = -1.903, p = 0.057).

Supplementary references

- Claidière, N., Smith, K., Kirby, S., & Fagot, J. (2014). Cultural evolution of systematically structured behaviour in a non-human primate. *Proceedings of the Royal Society B: Biological Sciences,* 281(1797). doi:10.1098/rspb.2014.1541
- Cornish, H., Smith, K., & Kirby, S. (2013). Systems from Sequences: an Iterated Learning Account of the Emergence of Systematic Structure in a Non-Linguistic Task. In M. Knauff, M. Pauen, N. Sebanz, & I. Wachsmuth (Eds.), *Proceedings of the 35th Annual Conference of the Cognitive Science Society* (pp. 340-345). Austin, Texas: Cognitive Science Society.