

A Multilevel Schwarz Preconditioner Based on a Hierarchy of Robust Coarse Spaces

Hussam Al Daas, Laura Grigori, Pierre Jolivet, Pierre-Henri Tournier

▶ To cite this version:

Hussam Al Daas, Laura Grigori, Pierre Jolivet, Pierre-Henri Tournier. A Multilevel Schwarz Preconditioner Based on a Hierarchy of Robust Coarse Spaces. 2019. hal-02151184v1

HAL Id: hal-02151184 https://hal.science/hal-02151184v1

Preprint submitted on 7 Jun 2019 (v1), last revised 7 Dec 2020 (v2)

HAL is a multi-disciplinary open access archive for the deposit and dissemination of scientific research documents, whether they are published or not. The documents may come from teaching and research institutions in France or abroad, or from public or private research centers.

L'archive ouverte pluridisciplinaire **HAL**, est destinée au dépôt et à la diffusion de documents scientifiques de niveau recherche, publiés ou non, émanant des établissements d'enseignement et de recherche français ou étrangers, des laboratoires publics ou privés.

A MULTILEVEL SCHWARZ PRECONDITIONER BASED ON A HIERARCHY OF ROBUST COARSE SPACES*

HUSSAM AL DAAS[†], LAURA GRIGORI[‡], PIERRE JOLIVET[§], AND PIERRE-HENRI TOURNIER[¶]

Abstract. In this paper we present a multilevel preconditioner based on overlapping Schwarz methods for symmetric positive definite (SPD) matrices. Robust two-level Schwarz preconditioners exist in the literature to guarantee fast convergence of Krylov methods. As long as the dimension of the coarse space is reasonable, that is, exact solvers can be used efficiently, two-level methods scale well on parallel architectures. However, the factorization of the coarse space matrix may become costly at scale. An alternative is then to use an iterative method on the second level, combined with an algebraic preconditioner, such as a one-level additive Schwarz preconditioner. Nevertheless, the condition number of the resulting preconditioned coarse space matrix may still be large. One of the difficulties of using more advanced methods, like algebraic multigrid or even two-level overlapping Schwarz methods, to solve the coarse problem is that the matrix does not arise from a partial differential equation (PDE) anymore. We introduce in this paper a robust multilevel additive Schwarz preconditioner where at each level the condition number is bounded, ensuring a fast convergence for each nested solver. Furthermore, our construction does not require any additional information than for building a two-level method, and may thus be seen as an algebraic extension.

Key words. domain decomposition, multilevel, elliptic problems, subspace correction

AMS subject classifications. 65F08, 65F10, 65N55

1. Introduction. We consider the solution of a linear system of equations

22 (1.1)
$$Ax = b$$
,

1 2

3

5

9

10

11

12 13

14

15

17

18

19

20

27

28

29

30 31

32

33

34

36

where $A \in \mathbb{R}^{n \times n}$ is a symmetric positive definite (SPD) matrix, $b \in \mathbb{R}^n$ is the righthand side, and $x \in \mathbb{R}^n$ is the vector of unknowns. To enhance convergence, it is common to solve the preconditioned system

$$M^{-1}Ax = M^{-1}b,$$

Standard domain decomposition preconditioners such as block Jacobi, additive Schwarz, and restricted additive Schwarz methods are widely used [31, 9, 8]. In a parallel framework, such preconditioners have the advantage of relatively low communication costs. However, their role in lowering the condition number of the system typically deteriorates when the number of subdomains increases. Multilevel approaches have shown a large impact on enhancing the convergence of Krylov methods [32, 12, 7, 25, 20, 10, 21, 1, 15, 23]. In multigrid and domain decomposition communities, multilevel methods have proven their capacity of scaling up to large numbers of processors and tackling ill-conditioned systems [35, 4, 19]. While some preconditioners are purely algebraic [7, 20, 10, 26, 29, 16, 1], several multilevel methods are based on hierarchical meshing in both multigrid and domain decomposition communities [33, 9, 25, 15, 23]. Mesh coarsening depends on the geometry of the problem. One

^{*}Submitted to the editors June 5, 2019.

[†]ALPINES, INRIA, Paris, France (aldaas.hussam@gmail.com, https://www.aldaas.net).

[‡]ALPINES, INRIA, Paris, France (laura.grigori@inria.fr, https://who.rocq.inria.fr/Laura.Grigori).

[§]IRIT, CNRS, Toulouse, France (pierre.jolivet@enseeiht.fr, http://jolivet.perso.enseeiht.fr).

[¶]LJLL, CNRS, Paris, France (tournier@ljll.math.upmc.fr).

40

41

43

44

45

46

47

48

49 50

52

53

54

56

58

61

63

64

65

66 67

68

70

71

72

74

75

76

77

78 79

80

81

82

83

84

has to be careful when choosing a hierarchical structure since it can have a significant impact on the iteration count [23, 25]. In [23], the authors propose a multilevel Schwarz domain decomposition solver for the elasticity problem. Based on a heuristic approach and following the maximum independent set method [2], they coarsen the fine mesh while preserving the boundary in order to obtain a two-level method. This strategy is repeated recursively to build several levels. However, they do not provide a bound on the condition number of the preconditioned matrix of the multilevel method. Multilevel domain decomposition methods are mostly based on non-overlapping approaches [33, 9, 25, 23, 35, 4]. Two-level overlapping domain decomposition methods are well studied and provide robust convergence estimates [32, 12, 5]. However, extending such a construction to more than two levels while preserving robustness is not straightforward. In [6], the authors propose an algebraic multilevel additive Schwarz method. Their approach is inspired by algebraic multigrid strategies. One drawback of it is that it is sensitive to the number of subdomains. In [15], the authors suggest applying the two-level Generalized Dryja-Smith-Widlund preconditioner recursively to build a multilevel method. In this case, the condition number bound of the twolevel approach depends on the width of the overlap, the diameter of discretization elements, and the diameter of the subdomains. They focus on the preconditioner for the three-level case. One drawback of their approach is that the three-level preconditioner requires more iterations than the two-level variant. In this paper, the only information from the PDE needed for the construction of the preconditioner consists of the local Neumann matrices at the fine level. These matrices correspond to the integration of the bilinear form in the weak formulation of the studied PDE on the subdomain-decomposed input mesh. No further information is necessary: except on the fine level, our method is algebraic and does not depend on any coarsened mesh or auxiliary discretized operator.

Our preconditioner is based on a hierarchy of coarse spaces and is defined as following. At the first level, the set of unknowns is partitioned into N_1 subdomains and each subdomain has an associated matrix $A_{1,j} = R_{1,j}AR_{1,j}^{\top}$ obtained by using appropriate restriction and prolongation operators $R_{1,j}$ and $R_{1,j}^{\top}$ respectively, defined in the following section. The preconditioner is formed as an additive Schwarz preconditioner coupled with an additive coarse space correction, defined as,

$$M^{-1} = M_1^{-1} = V_1 A_2^{-1} V_1^{\top} + \sum_{i=1}^{N_1} R_{1,j}^{\top} A_{1,j}^{-1} R_{1,j},$$

where V_1 is a tall-and-skinny matrix spanning a coarse space obtained by solving for each subdomain j=1 to N_1 a generalized eigenvalue problem involving the matrix $A_{1,j}$ and the Neumann matrix associated with subdomain j. The coarse space matrix is $A_2 = V_1^{\top} A V_1$. This is equivalent to the GenEO preconditioner, and is described in detail in [32] and recalled briefly in section 2. The dimension of the coarse space is proportional to the number of subdomains N_1 . When it increases, factorizing A_2 by using a direct method becomes prohibitive, and hence the application of A_2^{-1} to a vector should also be performed through an iterative method.

Our multilevel approach defines a hierarchy of coarse spaces V_i and coarse space matrices A_i for i=2 to any depth L+1, and defines a preconditioner M_i^{-1} such that the condition number of $M_i^{-1}A_i$ is bounded. The depth L+1 is chosen such that the coarse space matrix A_{L+1} can be factorized efficiently by using a direct method. At each level i, the graph of the coarse space matrix A_i is partitioned into N_i subdomains, and each subdomain j is associated with a local matrix $A_{i,j} = R_{i,j}A_iR_{i,j}^{T}$ obtained by

using appropriate restriction and prolongation operators $R_{i,j}$ and $R_{i,j}^{\top}$, respectively. The preconditioner at level i is defined as,

$$M_i^{-1} = V_i A_{i+1}^{-1} V_i^{\top} + \sum_{j=1}^{N_i} R_{i,j}^{\top} A_{i,j}^{-1} R_{i,j},$$

where the coarse space matrix is $A_{i+1} = V_i^{\top} A_i V_i$.

88

89

90

91

93

94

95

100

101

102

103104

105

107

108

109 110

111112

113

114

115116

117

118

119

120

121

122

123

124

125

126 127

128

129

130

One of the main contributions of the paper concerns the construction of the hierarchy of coarse spaces V_i for levels i going from 2 to L, that are built algebraically from the coarse space of the previous level V_{i-1} . This construction is based on the definition of local symmetric positive semi-definite (SPSD) matrices associated with each subdomain j at each level i that we introduce in this paper. These matrices are obtained by using the local SPSD matrices of the previous level i-1 and the previous coarse space V_{i-1} . They are then involved, with the local matrices $A_{i,j}$, in concurrent generalized eigenvalue problems solved for each subdomain j that allows to compute the local eigenvectors contributing to the coarse space V_i .

We show in Theorem 5.3, section 5, that the condition number of $M_i^{-1}A_i$ is bounded and depends on the maximum number of subdomains at the first level that share an unknown, the number of distinct colors required to color the graph of A_i so that $\{span\{R_{i,j}^{\top}\}\}_{1\leqslant j\leqslant N_i}$ of the same color are mutually A_i -orthogonal, and a user defined tolerance τ . It is thus independent of the number of subdomains N_i .

The main contribution of this paper is based on the combination of two previous works on two-level additive Schwarz methods [3, 32]. The coarse space proposed in [32] guarantees an upper bound on the condition number that can be prescribed by the user. The SPSD splitting in the context of domain decomposition presented in [3] provides an algebraic view for the construction of coarse spaces. The combination of these two works leads to a robust multilevel additive Schwarz method. Here, robustness refers to the fact that at each level, an upper bound on the condition number of the associated matrix can be prescribed by the user a priori. The rest of the paper is organized as follows. In the next section, we present the notations used throughout the paper. In section 2, we present a brief review of the theory of one- and two-level additive Schwarz methods. We extend in section 3 the class of SPSD splitting matrices presented in [3] in order to make it suitable for multilevel methods. Afterwards, we define the coarse space at level i based on the extended class of local SPSD splitting matrices associated with this level. Section 4 describes the partitioning of the domain at level i+1 from the partitioning at level i. In Section 5, we explain the computation of the local SPSD matrices associated with each subdomain at level i+1. We compute them using those associated with subdomains at level i. Section 6 presents numerical experiments on highly challenging diffusion and linear elasticity problems in two- and three-dimensional problems. We illustrate the theoretical robustness and practical usage of our proposed method by performing strong scalability tests up to 8,192 processes.

Context and notation. By convention, the finest level, on which (1.1) is defined, is the first level. A subscript index is used in order to specify which level an entity is defined on. In the case where additional subscripts are used, the first subscript always denotes the level. For the sake of clarity, we omit the subscript corresponding to level 1 when it is clear from context, e.g., matrix A. Furthermore, the subscripts i and j always refer to a specific level i and its subdomain j, respectively. The number of levels is L+1. Let $A_i \in \mathbb{R}^{n_i \times n_i}$ denote symmetric positive definite

170

171

matrices, each corresponding to level i = 1, ..., L+1. We suppose that a direct solver can be used at level L+1 to compute an exact factorization of A_{L+1} .

133 Let $B \in \mathbb{R}^{p \times q}$ be a matrix. Let $P \subset [1, p]$ and $Q \subset [1, q]$ be two sets of 134 indices. The concatenation of P and Q is represented by [P,Q]. We note that the order of the concatenation is important. B(P,:) is the submatrix of B formed by 136 the rows whose indices belong to P. B(:,Q) is the submatrix of B formed by the 137 columns whose indices belong to Q. B(P,Q) = (B(P,:))(:,Q). The identity matrix 138 of size p is denoted I_p . We suppose that the graph of A_i is partitioned into N_i non-139 overlapping subdomains, where $N_i \ll n_i$ and $N_{i+1} \leqslant N_i$ for i = 1, ..., L. We note that 140 partitioning at level 1 can be performed by using a graph partitioning library such as 141 ParMETIS [22] or PT-SCOTCH [11]. Partitioning at greater levels will be described 142 later in section 4. In the following, we define for each level $i = 1, \dots, L$ notations 143 for subsets and restriction operators that are associated with the partitioning. Let 144 $\Omega_i = [1; n_i]$ be the set of unknowns at level i and let $\Omega_{i,j,I}$ for $j = 1, \ldots, N_i$ be the 145 subset of Ω_i that represents the unknowns in subdomain j. We refer to $\Omega_{i,i,I}$ as the 146 interior unknowns of subdomain j. Let $\Gamma_{i,j}$ for $j=1,\ldots,N_i$ be the subset of Ω_i that 147 represents the neighbor unknowns of subdomain j, i.e., the unknowns at distance 1 from subdomain j through the graph of A_i . We refer to $\Gamma_{i,j}$ as the overlapping 149 unknowns of subdomain j. We denote $\Omega_{i,j} = [\Omega_{i,j,I}, \Gamma_{i,j}]$, for $j = 1, \ldots, N_i$, the 150 concatenation of interior and overlapping unknowns of subdomain j. We denote 151 $\Delta_{i,j}$, for $j=1,\ldots,N_i$, the complementary of $\Omega_{i,j}$ in Ω_i , i.e., $\Delta_{i,j}=\Omega_i\setminus\Omega_{i,j}$. In Figure 1.1, a triangular mesh is used to discretize a square domain. The set of 153 154 nodes of the mesh is partitioned into 16 disjoint subsets $\Omega_{1,i,I}$, which represent a non-overlapping decomposition, for $j=1,\ldots,16$ (left). On the left, a matrix A_1 155 whose connectivity graph corresponds to the mesh is illustrated. The submatrix 156 $A_1(\Omega_{1,j,I},\Omega_{1,j,I})$ is associated with the non-overlapping subdomain j. Each submatrix 157 $A_1(\Omega_{1,j,I},\Omega_{1,j,I})$ is colored with a distinct color. The same color is used to color the 158 159 region that contains the nodes in the non-overlapping subdomain $\Omega_{1,j,l}$. Note that if two subdomains j_1, j_2 are neighbors, the submatrix $A_1(\Omega_{1,j_1,I}, \Omega_{1,j_2,I})$ has nonzero 160 elements. For $j = 1, ..., N_i$, we denote by $n_{i,j,I}$, $\gamma_{i,j}$ and $n_{i,j}$ the cardinality of $\Omega_{i,j,I}$, 161 $\Gamma_{i,j}$ and $\Omega_{i,j}$ respectively. 162 Let $R_{i,j,I} \in \mathbb{R}^{n_{i,j,I} \times n_i}$ be defined as $R_{i,j,I} = I_{n_i} (\Omega_{i,j,I},:)$. 163 Let $R_{i,j,\Gamma} \in \mathbb{R}^{\gamma_{i,j} \times n_i}$ be defined as $R_{i,j,\Gamma} = I_{n_i}(\Gamma_{i,j},:)$. 164 Let $R_{i,j} \in \mathbb{R}^{n_{i,j} \times n_i}$ be defined as $R_{i,j} = I_{n_i} (\Omega_{i,j},:)$. Let $R_{i,j,\Delta} \in \mathbb{R}^{(n_i-n_{i,j}) \times n_i}$ be defined as $R_{i,j,\Delta} = I_{n_i} (\Delta_{i,j},:)$. Let $\mathcal{P}_{i,j} = I_{n_i} ([\Omega_{i,j,I}, \Gamma_{i,j}, \Delta_{i,j}],:) \in \mathbb{R}^{n_i \times n_i}$, be a permutation matrix associated 166 167 with the subdomain j, for $j = 1, ..., N_i$. The matrix of the overlapping subdomain j, 168 $R_{i,j}A_iR_{i,j}^{\top}$, is denoted $A_{i,j}$. We denote $D_{i,j} \in \mathbb{R}^{n_{i,j},\times n_{i,j}}, j=1,\ldots,N_i$, any set of 169

$$I_{n_i} = \sum_{i=1}^{N_i} R_{i,j}^ op D_{i,j} R_{i,j}.$$

non-negative diagonal matrices such that

We refer to $\{D_{i,j}\}_{1 \leq j \leq N_i}$ as the algebraic partition of unity. Let $V_i \in \mathbb{R}^{n_i \times n_{i+1}}$ be a tall-and-skinny matrix of full rank. We denote S_i the subspace spanned by the columns of V_i . This subspace will stand for the coarse space associated with level i. By convention, we refer to S_i as subdomain 0 at level i. Thus, we have $n_{i,0} = n_{i+1}$.

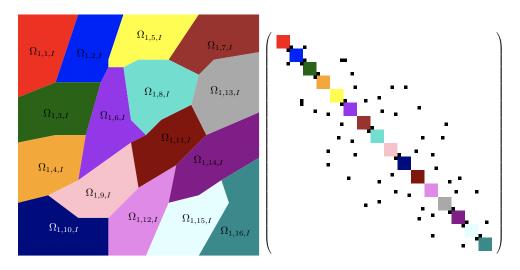


Fig. 1.1. Left: a triangular mesh is used to discretize the unit square. The set of nodes of the mesh is partitioned into 16 disjoint subsets, non-overlapping subdomains, $\Omega_{1,j,I}$ for $j=1,\ldots,16$. Right: Illustration of the matrix A_1 whose connectivity graph corresponds to the mesh on the left. The diagonal block j of A_1 corresponds to the non-overlapping subdomain $\Omega_{1,j,I}$. Each submatrix $A_1(\Omega_{1,j,I},\Omega_{1,j,I})$ is colored with a distinct color. The same color is used to color the region of the square that contains nodes in $\Omega_{1,j,I}$.

The interpolation operator at level i is defined as:

$$\mathscr{R}_{i,2} \colon \prod_{j=0}^{N_i} \mathbb{R}^{n_{i,j}} \to \mathbb{R}^{n_i}$$

$$(u_j)_{0 \leqslant j \leqslant N_i} \mapsto \sum_{j=0}^{N_i} R_{i,j}^\top u_j.$$
178

176

179

182

183

184

185

186

187 188

189

190

191

192

193

194

Finally, we denote $V_{i,j}$ the set of neighboring subdomains of each subdomain j at level i for $(i, j) \in [1; L] \times [1; N_i]$. 180

181
$$\mathcal{V}_{i,j} = \{k \in [1; N_i] : \Omega_{i,j} \cap \Omega_{i,k} \neq \emptyset\}.$$

As previously mentioned, partitioning at level 1 can be performed by graph partitioning libraries such as ParMETIS [22] or PT-SCOTCH [11]. Partitioning at further levels will be defined later: the sets $\Omega_{i,j,I}$, $\Omega_{i,j,\Gamma}$, $\Omega_{i,j}$, and $\Delta_{i,j}$ for i > 1 are defined in subsection 4.2. The coarse spaces S_i as well as the projection and prolongation operators V_i^{\top} and V_i are defined in subsection 3.2. We suppose that the connectivity graph between the subdomains on each level is sparse. This assumption is not true in general, however, it is valid in structures based on locally constructed coarse spaces in domain decomposition as we show in this paper, see [18, Section 4.1 p.81] for the case of two levels.

2. Background. In this section, we review briefly several theoretical results related to additive Schwarz preconditioners. We introduce them for the sake of completeness.

LEMMA 2.1 (fictitious subspace lemma). Let $A \in \mathbb{R}^{n_A \times n_A}$, $B \in \mathbb{R}^{n_B \times n_B}$ be two

202 203

209

213

symmetric positive definite matrices. Let \mathcal{R} be an operator defined as 195

196
197
$$\mathcal{R}: \mathbb{R}^{n_B} \to \mathbb{R}^{n_A}$$

$$v \mapsto \mathcal{R}v,$$

- and let \mathscr{R}^{\top} be its transpose. Suppose that the following conditions hold: 198
- 1. The operator \mathcal{R} is surjective. 199
 - 2. There exists $c_u > 0$ such that

$$(\mathscr{R}v)^{\top} A (\mathscr{R}v) \leqslant c_u v^{\top} B v, \quad \forall v \in \mathbb{R}^{n_B}.$$

3. There exists $c_l > 0$ such that for all $v_{n_A} \in \mathbb{R}^{n_A}, \exists v_{n_B} \in \mathbb{R}^{n_B} | v_{n_A} = \mathscr{R}v_{n_B}$

$$c_{l}v_{n_{B}}^{\mathsf{T}}Bv_{n_{B}} \leqslant (\mathscr{R}v_{n_{B}})^{\mathsf{T}}A(\mathscr{R}v_{n_{B}}) = v_{n_{A}}^{\mathsf{T}}Av_{n_{A}}.$$

- Then, the spectrum of the operator $\mathcal{R}B^{-1}\mathcal{R}^{\top}A$ is contained in the segment $[c_l, c_u]$. 205
- Proof. We refer the reader to [12, Lemma 7.4 p.164] or [28, 27, 13] for a detailed 206 proof. 207
- Lemma 2.2. The operator $\mathcal{R}_{i,2}$ as defined in (1.2) is surjective. 208
 - *Proof.* The proof follows from the definition of $\mathcal{R}_{i,2}$ (1.2).

Lemma 2.3. Let $k_{i,c}$ for i = 1, ..., L be the minimum number of distinct colors 210 so that $\{span\{R_{i,j}^{\perp}\}\}_{1\leq i\leq N_i}$ of the same color are mutually A_i -orthogonal. Then, we 211 212

 $(\mathscr{R}_{i,2}u_{\mathcal{B}_i})^{\top} A_i (\mathscr{R}_{i,2}u_{\mathcal{B}_i})$ 214

215
$$\leqslant (k_{i,c}+1) \sum_{j=0}^{N_i} u_j^{\top} \left(R_{i,j} A_i R_{i,j}^{\top} \right) u_j, \quad \forall u_{\mathcal{B}_i} = (u_j)_{0 \leqslant j \leqslant N_i} \in \prod_{j=0}^{N} \mathbb{R}^{n_{i,j}}.$$

- *Proof.* We refer the reader to [9, Theorem 12 p.93] for a detailed proof. 217
- We note that at level i, the number $k_{i,c}$ is smaller than the maximum number of 218 neighbors over the set of subdomains $[1; N_i]$ 219

$$k_{i,c} \leqslant \max_{1 \leqslant i \leqslant N_i} \# \mathcal{V}_{i,j}.$$

- Due to the sparse structure of the connectivity graph between the subdomains at
- level i, the maximum number of neighbors over the set of subdomains $[1; N_i]$ is
- 223 independent of the number of subdomains N_i . Then, so is $k_{i,c}$.
- LEMMA 2.4. Let $u_{A_i} \in \mathbb{R}^{n_{A_i}}$ and $u_{\mathcal{B}_i} = \{u_j\}_{0 \leqslant j \leqslant N_i} \in \prod_{j=0}^{N_i} \mathbb{R}^{n_{i,j}}$ such that $u_{A_i} = \mathscr{R}_{i,2}u_{\mathcal{B}_i}$. The additive Schwarz operator without any other restriction on the coarse 224
- 225
- 226 space S_i verifies the following inequality

$$\sum_{j=0}^{N_i} u_j^{\top} \left(R_{i,j} A_i R_{i,j}^{\top} \right) u_j \leqslant 2 u_{A_i}^{\top} A_i u_{A_i} + (2k_{i,c} + 1) \sum_{j=1}^{N_i} u_j^{\top} R_{i,j} A_i R_{i,j}^{\top} u_j,$$

where $k_{i,c}$ is defined in Lemma 2.3.

229 *Proof.* We refer the reader to [12, Lemma 7.12, p. 175] to view the proof in detail. \Box

LEMMA 2.5. Let $A, B \in \mathbb{R}^{m \times m}$ be two symmetric positive semi-definite matrices. Let ker(A), range(A) denote the null space and the range of A respectively. Let ker(B) denote the kernel of B. Let $L = ker(A) \cap ker(B)$, we denote $L^{\perp_{ker(A)}}$ the orthogonal complementary of L in ker(A). Let P_0 be an orthogonal projection on range(A). Let τ be a positive real number. Consider the generalized eigenvalue problem,

$$P_0BP_0u_k = \lambda_k Au_k,$$

$$(u_k, \lambda_k) \in range(A) \times \mathbb{R}.$$

239 Let P_{τ} be an orthogonal projection on the subspace

$$Z = L^{\perp_{ker(A)}} \oplus span\{u_k | \lambda_k > \tau\},\,$$

241 then, the following inequality holds:

245

246

248

250

242 (2.1)
$$(u - P_{\tau}u)^{\top} B (u - P_{\tau}u) \leqslant \tau u^{\top} A u, \quad \forall u \in \mathbb{R}^m.$$

- Furthermore, Z is the subspace of smallest dimension such that (2.1) holds.
- *Proof.* We refer the reader to [3, Lemma 2.4] for a detailed proof.
 - **2.1. GenEO** coarse space. In [32, 12] the authors present the GenEO coarse space which relies on defining appropriate symmetric positive semi-definite (SPSD) matrices $\tilde{A}_j \in \mathbb{R}^{n \times n}$ for j = 1, ..., N. These are the unassembled Neumann matrices, corresponding to the integration on each subdomain of the operator defined in the variational form of the PDE. These matrices are local, i.e., $R_{j,\Delta}\tilde{A}_j = 0$. Furthermore, they verify the relations

$$u^{\top} \tilde{A}_{j} u \leqslant u^{\top} A u, \quad \forall u \in \mathbb{R}^{n},$$

$$u^{\top} \sum_{j=1}^{N} \tilde{A}_{j} u \leqslant k_{\text{GenEO}} u^{\top} A u, \quad \forall u \in \mathbb{R}^{n},$$
252

- where $k_{\text{GenEO}} \leq N$ is the maximum number of subdomains that share an unknown.
- 254 **2.2.** Local SPSD splitting of an SPD matrix. In [3], the authors present the local SPSD splitting of an SPD matrix. Given the permutation matrix \mathcal{P}_j , a local SPSD splitting matrix \tilde{A}_j of A associated with subdomain j is defined as

257 (2.2)
$$\mathcal{P}_{j}\tilde{A}_{j}\mathcal{P}_{j}^{\top} = \begin{pmatrix} R_{j,I}AR_{j,I}^{\top} & R_{j,I}AR_{j,\Gamma}^{\top} \\ R_{j,\Gamma}AR_{j,I}^{\top} & \tilde{A}_{\Gamma}^{j} & 0 \end{pmatrix},$$

where $\tilde{A}_{\Gamma}^{j} \in \mathbb{R}^{\gamma_{j} \times \gamma_{j}}$ satisfies the two following conditions: For all $u \in \mathbb{R}^{\gamma_{j}}$,

$$\bullet \quad u^{\top} \left(R_{j,\Gamma} A R_{j,I}^{\top} \right) \left(R_{j,I} A R_{j,I}^{\top} \right)^{-1} \left(R_{j,I} A R_{j,\Gamma}^{\top} \right) u \leqslant u^{\top} \tilde{A}_{\gamma}^{j} u$$

$$\bullet \ u^{\top} \tilde{A}_{\Gamma}^{j} u \leqslant u^{\top} \left(\left(R_{j,\Gamma} A R_{j,\Gamma}^{\top} \right) - \left(R_{j,\Gamma} A R_{j,\Delta}^{\top} \right) \left(R_{j,\Delta} A R_{j,\Delta}^{\top} \right)^{-1} \left(R_{j,\Delta} A R_{j,\Gamma}^{\top} \right) \right) u.$$

The authors prove that the matrices \tilde{A}_j defined in such a way verify the following relations:

$$R_{j,\Delta}\tilde{A}_j = 0,$$

264 (2.4)
$$u^{\top} \tilde{A}_j u \leq u^{\top} A u, \quad \forall u \in \mathbb{R}^n,$$

265 (2.5)
$$u^{\top} \sum_{j=1}^{N} \tilde{A}_{j} u \leqslant k u^{\top} A u, \quad \forall u \in \mathbb{R}^{n},$$

where k is a number that depends on the local SPSD splitting matrices and can be at most equal to the number of subdomains $k \leq N$. The authors also show that the local matrices defined in GenEO [32, 12] can be seen as a local SPSD splitting.

In [3], the authors highlight that the key idea to construct a coarse space relies on the ability to identify the so-called local SPSD splitting matrices. They present a class of algebraically constructed coarse spaces based on the local SPSD splitting matrices. Moreover, this class can be extended to a larger variety of local SPSD matrices. This extension has the advantage of allowing to construct efficient coarse spaces for a multilevel structure in a practical way. This is discussed in the following section.

- 3. Extension of the class of coarse spaces. In this section we extend the class of coarse spaces presented in [3]. To do so, we present a class of matrices, that is larger than the class of local SPSD splitting matrices. This will be our main building block in the construction of efficient coarse spaces. Furthermore, this extension can lead to a straightforward construction of hierarchical coarse spaces in a multilevel Schwarz preconditioner setting.
- **3.1. Extension of the class of local SPSD splitting matrices.** Regarding the two-level additive Schwarz method, the authors of [3] introduced the local SPSD splitting related to a subdomain as defined in (2.2). As it can be seen from the theory presented in that paper, it is not necessary to have the exact matrices $R_{j,I}AR_{j,I}^{\mathsf{T}}$, $R_{j,I}AR_{j,\Gamma}^{\mathsf{T}}$, and $R_{j,\Gamma}AR_{j,I}^{\mathsf{T}}$ in the definition of the local SPSD splitting in order to build an efficient coarse space. Indeed, the one and only necessary condition is to define for each subdomain j an SPSD matrix \tilde{A}_j for $j = 1, \ldots, N$ such that:

$$R_{j,\Delta}\tilde{A}_{j} = 0,$$

$$u^{\top} \sum_{j=1}^{N} \tilde{A}_{j} u \leqslant k u^{\top} A u, \forall u \in \mathbb{R}^{n},$$
291

where k is a number that depends on the local SPSD matrices \tilde{A}_j for $j=1,\ldots,N$.

The first condition means that \tilde{A}_j has the local SPSD structure associated with subdomain j, i.e., it has the following form:

$$\mathcal{P}_j \tilde{A}_j \mathcal{P}_j^{\top} = \begin{pmatrix} \tilde{A}_{I,\Gamma}^j & 0 \\ 0 & 0 \end{pmatrix},$$

where $\tilde{A}_{I,\Gamma}^{j} \in \mathbb{R}^{n_{j} \times n_{j}}$. The second condition is associated with the stable decomposition property [34, 12]. Note that with regard to the local SPSD matrices, the authors in [32] only use these two conditions. That is to say, with matrices that verify conditions (3.1) the construction of the coarse space is straightforward through the

theory presented in either [32] or [3]. To this end, we define in the following the local 300 301 SPSD (LSPSD) matrix associated with subdomain j as well as the associated local filtering subspace that contributes to the coarse space. 302

DEFINITION 3.1 (local SPSD matrices). An SPSD matrix $\tilde{A}_{i,j} \in \mathbb{R}^{n_i \times n_i}$ is called 303 local SPSD (LSPSD) with respect to subdomain j if 304

- $R_{i,j,\Delta}\tilde{A}_{i,j} = 0$, $u^{\top}\sum_{j=1}^{N_i}\tilde{A}_{i,j}u \leqslant k_iu^{\top}A_iu$, where $k_i > 0$.
- 307

305 306

- We note that the local SPSD splitting matrices form a subset of the local SPSD 308 matrices. 309
- **3.2.** Multilevel coarse spaces. This section summarizes the steps to be per-310 formed in order to construct the coarse space at level i once we have the LSPSD 311 matrices associated with each subdomain at that level. 312
- DEFINITION 3.2 (coarse space based on LSPSD matrices). Let $\tilde{A}_{i,j} \in \mathbb{R}^{n_i \times n_i}$ for $j = 1, ..., N_i$ be LSPSD matrices. Let $D_{i,j} \in \mathbb{R}^{n_{i,j}}$ for $j = 1, ..., N_i$ be the partition 313 314 of unity. Let $\tau_i > 0$ be a given number. For a subdomain $j \in [1, N_i]$, let

316
$$G_{i,j} = D_{i,j} \left(R_{i,j} A_i R_{i,j}^{\top} \right) D_{i,j}.$$

- Let $\tilde{P}_{i,j}$ be the projection on range $(R_{i,j}\tilde{A}_jR_{i,j}^{\top})$ parallel to $ker(R_{i,j}\tilde{A}_jR_{i,j}^{\top})$. Let $K_{i,j} = R_{i,j}$ 317
- $ker(R_{i,j}\tilde{A}_{i,j}R_{i,j}^{\top}), \ L_{i,j} = ker(G_{i,j}) \cap K_{i,j}, \ and \ L_{i,j}^{\perp_{K_{i,j}}} \ the \ orthogonal \ complementary of L_{i,j} \ in \ K_{i,j}.$ Consider the generalized eigenvalue problem:
- $\tilde{P}_{i,j}G_{i,j}\tilde{P}_{i,j}u_{i,j,k} = \lambda_{i,j,k}R_{i,j}\tilde{A}_{i,j}R_{i,j}^{\top}u_{i,j,k},$ 320 (3.2) $(u_{i,i,k}, \lambda_{i,i,k}) \in range(R_{i,i}\tilde{A}_{i,i}R_{i,i}^{\top}) \times \mathbb{R}.$ 321
- Set322

323 (3.3)
$$Z_{i,j} = L_{i,j}^{\perp_{K_{i,j}}} \oplus span\{u_{i,j,k} | \lambda_{i,j,k} > \tau_i\}.$$

Then, the coarse space associated with LSPSD matrices $\tilde{A}_{i,j}$ for $j = 1, ..., N_i$ at level i 324 is defined as: 325

326 (3.4)
$$S_i = \bigoplus_{j=1}^{N_i} R_{i,j}^{\top} D_{i,j} Z_{i,j}.$$

Following notations from section 1, the columns of V_i span the coarse space S_i . The 327 matrix A_{i+1} is defined as: 328

329 (3.5)
$$A_{i+1} = V_i^{\top} A_i V_i.$$

- The local SPSD splitting matrices at level 1 will play an important role in the 330 construction of the LSPSD matrices at subsequent levels. In the following, we present 331 an efficient approach for computing LSPSD matrices for levels greater than 1. 332
- 333 4. Partitioning for levels strictly greater than 1. In this section, we explain how to obtain the partitioning sets $\Omega_{i,j,I}$ for $(i,j) \in [2;L] \times [1;N_i]$. Once the sets $\Omega_{i,j,\Gamma}$ for $j=1,\ldots,N_i$ are defined at level i, the following elements are readily 335 available: sets $\Omega_{i,j,\Gamma}$, $\Omega_{i,j,\Delta}$, and $\Omega_{i,j}$; restriction operators $R_{i,j,I}$, $R_{i,j,\Gamma}$, $R_{i,j,\Delta}$, and $R_{i,j}$; permutation matrices $\mathcal{P}_{i,j}$ for $j = 1, \ldots, N_i$.




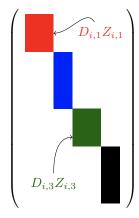
Fig. 4.1. Left: 16 subdomains at level 1. Right: 4 superdomains at level 1. $\mathcal{G}_{1,j} = [4(j-1) + 1; 4(j-1) + 4]$.

- **4.1. Superdomains as unions of several subdomains.** In this section, we introduce the notion of superdomain. It refers to the union of several neighboring subdomains. Let $\mathcal{G}_{i,1},\ldots,\mathcal{G}_{i,N_{i+1}}$ be disjoint subsets of $[1;N_i]$, where $\bigcup_{j=1}^{N_{i+1}} \mathcal{G}_{i,j} = [1;N_i]$. We call the union of the subdomains $\{k \in [1;N_i]: k \in \mathcal{G}_{i,j}\}$ superdomain j, for $j=1,\ldots,N_{i+1}$. Figure 4.1 gives an example of how to set superdomains. Though this definition of superdomains may look somehow related to the fine mesh, it is in practice done at the algebraic level, as explained later on. Note that the indices of columns and rows of A_{i+1} are associated with the vectors contributed by the subdomains at level i in order to build the coarse space \mathcal{S}_i , see Figure 4.2. Hence, defining subdomains on the structure of A_{i+1} is natural once we have the subsets $\mathcal{G}_{i,j}$, for $j=1,\ldots,N_{i+1}$.
- **4.2. Heritage from superdomains.** Let $e_{i,j}$ be the set of indices of the vectors that span $R_{i,j}^{\top}D_{i,j}Z_{i,j}$ in the matrix V_i for some $(i,j) \in [1;L-1] \times [1;N_i]$, see Figure 4.2. We define $\Omega_{i+1,j,I} = \bigcup_{k \in \mathcal{G}_{i,j}} e_{i,k}$, for $j=1,\ldots,N_{i+1}$. We denote $\Omega_{i+1,j,\Gamma}$ the subset of $[1;n_{i+1}] \setminus \Omega_{i+1,j,I}$ whose elements are at distance 1 from $\Omega_{i+1,j,I}$ through the graph of A_{i+1} . We note that

$$\Omega_{i+1,j,\Gamma} \subset \bigcup_{p \in \mathcal{G}_{i,j}} \bigcup_{k \in \mathcal{V}_{i,p}} e_{i,k},$$

where $V_{i,j}$ represents the set of subdomains that are neighbors of subdomain j at level i for $j = 1, ..., N_i$. The overlapping subdomain j is defined by the set $\Omega_{i+1,j} = [\Omega_{i+1,j,I}, \Omega_{i+1,j,\Gamma}]$. The rest of the sets, restriction, and prolongation operators can be defined as given in section 1.

5. LSPSD matrices for levels strictly greater than 1. In [32, 12, 3], different methods are suggested to obtain local SPSD splitting matrices at level 1. These matrices are used to construct efficient two-level additive Schwarz preconditioners. Here in this section, we do not discuss the construction of these matrices at level 1. We suppose that we have the local SPSD matrices $\tilde{A}_{1,j} \in \mathbb{R}^{n_1 \times n_1}$ for $j = 1, ..., N_1$. We



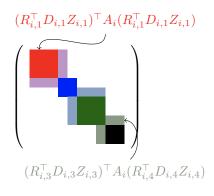


Fig. 4.2. Illustration of the correspondence of indices between the columns of V_i (left) and the rows and columns of A_{i+1} (right). Having no overlap in V_i is possible through a non-overlapping partition of unity.

focus on computing LSPSD matrices $\tilde{A}_{i,j} \in \mathbb{R}^{n_i \times n_i}$ for $(i,j) \in [2;L] \times [1;N_i]$. We also suppose that the coarse space \mathcal{S}_1 is available, i.e., the matrices V_1 and $A_2 = V_1^\top A_1 V_1$ 365 are known explicitly. 366

PROPOSITION 5.1. Let i be a fixed level index, and let $\tilde{A}_{i,j}$ be an LSPSD of A_i , (see Definition 3.1), associated with subdomain j, for $j = 1, ..., N_i$. Let $\mathcal{G}_{i,1}, ..., \mathcal{G}_{i,N_{i+1}}$ be a set of superdomains at level i associated with the partitioning at level i+1, see subsection 4.1. Let V_i^{\top} be the restriction matrix to the coarse space at level i. Then, the matrix $\tilde{A}_{i+1,j}$ which is defined as:

$$\tilde{A}_{i+1,j} = \sum_{k \in \mathcal{G}_{i,j}} V_i^{\top} \tilde{A}_{i,k} V_i,$$

satisfies the conditions in Definition 3.1. That is, $A_{i+1,j}$ is LSPSD of A_{i+1} with 373 374 respect to subdomain j for $j = 1, ..., N_{i+1}$.

Proof. To prove that $\tilde{A}_{i+1,j}$ is LSPSD of A_{i+1} with respect to subdomain j, we have to prove the following:

367

368

369

371

372

375

376

378

379

380

381 382

384

385

386 387 • $R_{i+1,j,\Delta} \tilde{A}_{i+1,j} = 0$ • $u^{\top} \sum_{j=1}^{N_{i+1}} \tilde{A}_{i+1,j} u \leqslant k_{i+1} u^{\top} A_{i+1} u$ for all $u \in \mathbb{R}^{n_{i+1}}$.

First, note that $R_{i,k}\tilde{A}_{i,j}=0$ for all non-neighboring subdomains k of subdomain j. This yields $Z_{i,k}^{\top} D_{i,k} R_{i,k} \hat{A}_{i,j} = 0$ for these subdomains k.

Now, let $m \in [1; n_{i+1}] \setminus \Omega_{i+1,j}$. We will show that the mth row of $A_{i+1,j}$ is zero. Following the partitioning of subdomains at level i+1, there exists a subdomain Ω_{p_0} such that the *m*th column of V_i is part of $R_{i,p_0}^{\top} D_{i,p_0} Z_{i,p_0}$. We denote this column vector by v_m . Furthermore, the subdomain p_0 is not a neighbor of any subdomain that is a part of the superdomain $\mathcal{G}_{i,j}$. Hence, $v_m^{\top} \tilde{A}_{i,k} = 0$ for $k \in \mathcal{G}_{i,j}$. The *m*th row of $\tilde{A}_{i+1,j}$ is given as $v_m^{\top} \sum_{k \in \mathcal{G}_{i,j}} \tilde{A}_{i,k} V_i$. Then, $v_m^{\top} \sum_{k \in \mathcal{G}_{i,j}} \tilde{A}_{i,k} = 0$, and the *m*th row of $A_{i+1,j}$ is zero.

388 To prove the second condition, we have

389
$$u^{\top} \sum_{j=1}^{N_{i+1}} \tilde{A}_{i+1,j} u = u^{\top} \sum_{j=1}^{N_{i+1}} \sum_{k \in \mathcal{G}_{i,j}} V_i^{\top} \tilde{A}_{i,k} V_i u.$$

391 Since $\{\mathcal{G}_{i,j}\}_{1 \leqslant j \leqslant N_{i+1}}$ form a disjoint partitioning of $[1; N_i]$, we can write

392
$$u^{\top} \sum_{j=1}^{N_{i+1}} \tilde{A}_{i+1,j} u = u^{\top} \sum_{k=1}^{N_i} V_i^{\top} \tilde{A}_{i,k} V_i u,$$

$$\leqslant u^{\mathsf{T}} V_i^{\mathsf{T}} \sum_{k=1}^{N_i} \tilde{A}_{i,k} V_i u.$$

 $\tilde{A}_{i,k}$ is an LSPSD matrix of A_i for $k = 1, ..., N_i$. Hence, we have

396
$$u^{\top} \sum_{j=1}^{N_{i+1}} \tilde{A}_{i+1,j} u \leqslant k_i u^{\top} V_i^{\top} A_i V_i u,$$
397
$$\leqslant k_i u^{\top} A_{i+1} u.$$

399 We finish the proof by setting $k_{i+1} = k_i$.

Figure 5.1 gives an illustration of the LSPSD construction provided by Proposition 5.1. Figure 5.1 (top left) represents the matrix A_1 . The graph of A_1 is partitioned into 16 subdomains. Each subdomain is represented by a different color. Figure 5.1 (top right) represents the matrix V_1 whose column vectors form a basis of the coarse space S_1 . Colors of columns of V_1 correspond to those of subdomains in A_1 . Figure 5.1 (bottom left) represents the matrix $A_2 = V_1^{\top} A_1 V_1$. Note that column and row indices of A_2 are associated with column indices of V_1 . Four subdomains are used at level 2. The partitioning at level 2 is related to the superdomain $G_{1,j} = [4(j-1)+1;4(j-1)+4]$ for $j = 1, \ldots, 4$. Figure 5.1 (bottom right) represents an LSPSD matrix of A_2 with respect to subdomain 1 at level 2.

Theorem 5.2 shows that the third condition of the fictitious subspace lemma Lemma 2.1 holds at level i for i = 1, ..., L.

THEOREM 5.2. Let $\tilde{A}_{i,j}$ be an LSPSD of A_i associated with subdomain j, for $(i,j) \in [1;L] \times [1;N_i]$. Let $\tau_i > 0$, $Z_{i,j}$ be the subspace associated with $\tilde{A}_{i,j}$, and $P_{i,j}$ be the projection on $Z_{i,j}$ as defined in Lemma 2.5. Let $u_i \in \mathbb{R}^{n_i}$ and let $u_{i,j} = (D_{i,j}(I_{n_{i,j}} - P_{i,j})R_{i,j}u_i)$ for $(i,j) \in [1;L] \times [1;N_i]$. Let $u_{i,0}$ be defined as,

$$u_{i,0} = (V_i^{\top} V_i)^{-1} V_i^{\top} \left(\sum_{j=1}^{N_i} R_{i,j}^{\top} D_{i,j} P_{i,j} R_{i,j} u_i \right).$$

417 Let $m_i = (2 + (2k_{i,c} + 1)k_i\tau_i)^{-1}$. Then,

$$u_{i} = \sum_{i=0}^{N_{i}} R_{i,j}^{\top} u_{i,j},$$

and

420 (5.1)
$$m_i \sum_{j=0}^{N_i} u_{i,j}^{\top} R_{i,j} A_i R_{i,j}^{\top} u_{i,j} \leqslant u_i^{\top} A_i u_i.$$




FIG. 5.1. Illustration of the LSPSD construction provided by Proposition 5.1. Top left: the matrix A_1 , top right: V_1 , bottom left: the matrix $A_2 = V_1^\top A_1 V_1$, bottom right: $\tilde{A}_{2,1} = \sum_{j \in \mathcal{G}_{1,1}} V_1^\top \tilde{A}_{1,j} V_1$, where $\mathcal{G}_{1,1} = 1, \ldots, 4$

421 *Proof.* We have

422
$$\sum_{j=0}^{N_i} R_{i,j}^{\top} u_{i,j} = V_i \left(V_i^{\top} V_i \right)^{-1} V_i^{\top} \left(\sum_{j=1}^{N_i} R_{i,j}^{\top} D_{i,j} P_{i,j} R_{i,j} u_i \right) + \sum_{j=1}^{N_i} R_{i,j}^{\top} u_{i,j}$$

Since for all $y \in \mathcal{S}_i$, $V_i (V_i^\top V_i)^{-1} V_i^\top y = y$, we have

425
$$\sum_{j=0}^{N_i} R_{i,j}^{\top} u_{i,j} = \sum_{j=1}^{N_i} R_{i,j}^{\top} D_{i,j} P_{i,j} R_{i,j} u_i + \sum_{j=1}^{N_i} R_{i,j}^{\top} \left(D_{i,j} \left(I_{n_{i,j}} - P_{i,j} \right) R_{i,j} u_i \right),$$
426
$$= \sum_{j=1}^{N_i} R_{i,j}^{\top} D_{i,j} R_{i,j} u_i,$$
427
$$= u_i.$$

To prove the inequality (5.1), we start with the inequality from Lemma 2.4. We

have 430

438

456

457

458

461

462

464

465

466

467

431 (5.2)
$$\sum_{j=0}^{N_i} u_{i,j}^{\top} R_{i,j} A_i R_{i,j}^{\top} u_{i,j} \leqslant 2u_i^{\top} A_i u_i + (2k_{i,c} + 1) \sum_{j=1}^{N_i} u_{i,j}^{\top} R_{i,j} A_i R_{i,j}^{\top} u_{i,j},$$

where we chose $u_{\mathcal{B}_i}$ in Lemma 2.4 to be $(u_{i,j})_{j=0,\dots,N_i}$ and $u_{A_i}=u_i$. In Definition 3.2, we defined $Z_{i,j}$, such that for all $w \in \mathbb{R}^{n_{i,j}}$ we have 433

434

$$((I_{n_{i,j}} - P_{i,j})w)^{\top} (D_{i,j}R_{i,j}A_iR_{i,j}^{\top}D_{i,j}) ((I_{n_{i,j}} - P_{i,j})w) \leqslant \tau_i w^{\top} (R_{i,j}\tilde{A}_{i,j}R_{i,j}^{\top}) w.$$

Hence, in the special case $w = R_{i,j}u_i$, we can write 437

439
$$\left((I_{n_{i,j}} - P_{i,j}) R_{i,j} u_i \right)^{\top} \left(D_{i,j} R_{i,j} A_i R_{i,j}^{\top} D_{i,j} \right) \left((I_{n_{i,j}} - P_{i,j}) R_{i,j} u_i \right)$$

$$\leqslant \tau_i (R_{i,j} u_i)^\top \left(R_{i,j} \tilde{A}_{i,j} R_{i,j}^\top \right) (R_{i,j} u_i).$$

Equivalently, 442

$$u_{i,j}^{\top} R_{i,j} A_i R_{i,j}^{\top} u_{i,j} \leqslant \tau_i (R_{i,j} u_i)^{\top} R_{i,j} \tilde{A}_{i,j} R_{i,j}^{\top} (R_{i,j} u_i).$$

Plugging this inequality in (5.2) gives 445

$$\begin{array}{ll}
446 & \sum_{j=0}^{N_i} u_{i,j}^\top R_{i,j} A_i R_{i,j}^\top u_{i,j} \leqslant 2u_i^\top A_i u_i + (2k_{i,c} + 1) \tau_i \sum_{j=1}^{N_i} (R_{i,j} u_i)^\top R_{i,j} \tilde{A}_{i,j} R_{i,j}^\top (R_{i,j} u_i).
\end{array}$$

Since $A_{i,j}$ is local, we have

$$(R_{i,j}u_i)^{\top} R_{i,j} \tilde{A}_{i,j} R_{i,j}^{\top} (R_{i,j}u_i) = u_i^{\top} \tilde{A}_{i,j} u_i, \text{ for } j = 1, \dots, N_i.$$

By using the fact that $\tilde{A}_{i,j}$ is LSPSD of A_i for $j = 1, ..., N_i$, we obtain the following: 450

$$\sum_{j=0}^{N_i} u_{i,j}^{\top} R_{i,j} A_i R_{i,j}^{\top} u_{i,j} \leqslant 2u_i^{\top} A_i u_i + (2k_{i,c} + 1) k_i \tau_i u_i^{\top} A_i u_i.$$

453 Multiplying both sides with m_i ends the proof, i.e.,

$$m_{i} \sum_{j=0}^{N_{i}} u_{i,j}^{\top} R_{i,j} A_{i} R_{i,j}^{\top} u_{i,j} \leqslant u_{i}^{\top} A_{i} u_{i}.$$

Theorem 5.3 provides an upper bound on the condition number of the preconditioned matrix $M_i^{-1}A_i$ for $i=1,\ldots,L$.

Theorem 5.3. Let M_i be the additive Schwarz preconditioner at level i combined with the coarse space correction induced by S_i defined in (3.4). The following inequality 459 holds, 460

$$\kappa \left(M_i^{-1} A_i \right) \leqslant (k_{i,c} + 1) \left(2 + (2k_{i,c} + 1)k_i \tau_i \right).$$

Proof. Lemma 2.2, Lemma 2.3, and Theorem 5.2 prove that the multilevel preconditioner verifies the conditions in Lemma 2.1 at each level i. Hence, the spectrum of the preconditioned matrix $M_i^{-1}A_i$ is contained in the interval $[(2+(2k_{i,c}+1)k_i\tau_i)^{-1}, k_{i,c}+$ 1]. Equivalently, the condition number of the preconditioned matrix at level i verifies the following inequality

$$\kappa\left(M_i^{-1}A_i\right) \leqslant (k_{i,c}+1)\left(2 + (2k_{i,c}+1)k_i\tau_i\right).$$

Proposition 5.1 shows that the constant k_i associated with the LSPSD matrices at 468 level i is independent of the number of levels and bounded by the number of subdomains at level 1. Indeed, 470

$$k_1 > k_i \text{ for } i = 2, \dots, L.$$

Furthermore, in the case where the LSPSD matrices at the first level are the Neumann matrices, k_i is bounded by the maximum number of subdomains at level 1 that share an unknown.

The constant $k_{i,c}$ for $i = 1, \ldots, L$ is the minimum number of distinct colors so that $\left\{span\{R_{i,j}^{\top}\}\right\}_{1\leqslant j\leqslant N_i}$ of the same color are mutually A_i -orthogonal. Both constants k_i and $k_{i,c}$ are independent of the number of subdomains for each level i.

The constant τ_i can be chosen such that the condition number of the preconditioned system at level i is upper bounded by a prescribed value. Hence, this allows to have a robust convergence of the preconditioned Krylov solver at each level.

Algorithm 5.1 presents the construction of the multilevel additive Schwarz method by using GenEO. The algorithm iterates over the levels. At each level, three main operations are performed. First, the construction of the LSPSD matrices. At level 1, the LSPSD matrices are the Neumann matrices, otherwise, Proposition 5.1 is used to compute them. Once the LSPSD matrix is available, the generalized eigenvalue problem in (3.2) has to be solved concurrently. Given the prescribed upper bound on the condition number, $Z_{i,j}$ can be set. Finally, the coarse space is available and the coarse matrix is assembled.

Algorithm 5.1 Multilevel GenEO

471

472

473

474

475

476

477

478

479

480

481

482

483

484

486 487

488

489

490

Require: $A_1 = A \in \mathbb{R}^{n \times n}$ SPD, L + 1 number of levels, N_i number of subdomains at each level, $\mathcal{G}_{i,j}$ sets of superdomains

Ensure: preconditioner at each level i, M_i^{-1} with bounded condition number of $M_i^{-1} A_i$

```
1: for i = 1, ..., L do
     for each subdomain j = 1, ..., N_i do
        A_{i,j} = R_{i,j} A_i R_{i,j}^{\top} (local matrix associated with subdomain j)
3:
4:
           local SPSD \hat{A}_{i,j} is Neumann matrix of subdomain j
5:
6:
           compute local SPSD matrix as
7:
```

$$\tilde{A}_{i,j} = \sum_{k \in \mathcal{G}_{i,j}} V_{i-1}^{\top} \tilde{A}_{i-1,k} V_{i-1}$$

```
end if
 8:
                  solve the generalized eigenvalue problem (3.2), set Z_{i,j} as in (3.3)
 9:
            end for S_i = \bigoplus_{j=1}^{N_i} D_{i,j} R_{i,j}^{\top} Z_{i,j}, V_i \text{ basis of } S_i coarse matrix A_{i+1} = V_i^{\top} A_i V_i, A_{i+1} \in \mathbb{R}^{n_{i+1} \times n_{i+1}}
10:
13: end for 14: M_i^{-1} = V_i A_{i+1}^{-1} V_i^{\top} + \sum_{j=1}^{N_i} R_{i,j}^{\top} A_{i,j}^{-1} R_{i,j}
```

6. Numerical experiments. In this section, the developed theory is validated numerically with FreeFEM [14] for finite element discretizations and HPDDM [19]

493

495

496

497

498

499

500

501

502

503

504

505

506

507

508

509

512

513

517

518

520

521

523

524

526

528

530

for domain decomposition methods. We present numerical experiments on two highly challenging problems illustrating the efficiency and practical usage of the proposed method. For both problems, we use $N_1 = 2{,}048$ MPI processes (equal to the number of subdomains at level 1). We compare the two-level GenEO preconditioner and its multilevel extension by varying N_2 between 4 and 256. For the two-level method, N_2 corresponds to the number of MPI processes that solve the coarse problem in a distributed fashion using MKL CPARDISO [17]. For the multilevel method, N_3 is set to 1, i.e., a three-level method is used. The goal of these numerical experiments is to show that when one switches from a two-level method with an exact coarse solver, to our proposed multilevel method, the number of outer iterations is not impacted. Thus, three levels are sufficient. As an outer solver, since all levels but the coarsest are solved approximately, the flexible GMRES [30] is used. It is stopped when relative unpreconditioned residuals are lower than 10^{-6} . Subdomain matrices $\{A_{i,j}\}_{1\leqslant i\leqslant 2, 1\leqslant j\leqslant N_i}$ are factorized concurrently using MKL PARDISO, and eigenvalue problems are solved using ARPACK [24]. In both, two- and three-level GenEO, we factorize the local matrices $A_{1,j}$ for $j \in [1; N_1]$ and solve the generalized eigenvalue problems concurrently at the first level. For this reason, we do not take into account the time needed for these two steps which are performed without any communication between MPI processes. We compare the time needed to assemble and factorize A_2 in the two-level approach against the time needed to assemble A_2 and local SPSD matrices $A_{2,j}$ for $j \in [1; N_2]$, solve the generalized eigenvalue problems concurrently on the second level, assemble, and factorize the matrix A_3 in the three-level approach. We also compare the time spent in the outer Krylov solver during the solution phase. Readers interested by a comparison of the efficiency of GenEO and multigrid methods such as GAMG [1] are referred to [18]. FreeFEM scripts used to produce the following results are available at the following URL: https://github.com/prj-/aldaas2019multi¹.

6.1. Diffusion test cases. The scalar diffusion equation with highly heterogeneous coefficient κ is solved in $[0,1]^d$ (d=2 or 3). The strong formulation of the equation is:

$$\begin{split} -\nabla \cdot (\kappa \nabla u) &= 1 \quad \text{in } \Omega, \\ u &= 0 \quad \text{on } \Gamma_D, \\ \frac{\partial u}{\partial n} &= 0 \quad \text{on } \Gamma_N. \end{split}$$

The exterior normal vector to the boundary of Ω is denoted n. Γ_D is the subset of the boundary of Ω corresponding to x=0 in 2D and 3D. Γ_N is defined as the complementary of Γ_D with respect to the boundary of Ω . We discretize the equation using \mathbb{P}_2 and \mathbb{P}_4 finite elements in the 3D and 2D test cases, respectively. The number of unknowns is 441×10^6 and 784×10^6 , with approximately 28 and 24 nonzero elements per row in the 3D and 2D cases, respectively. The heterogeneity is due to the jumps in the diffusion coefficient κ , see Figure 6.1, which is modeled with the following \mathbb{P}_0 function:

$$\kappa = \begin{cases} 10^5(\lfloor 9y \rfloor) & \text{if } \lfloor 9x \rfloor \equiv \lfloor 9y \rfloor \equiv 0 \pmod{2}, \\ 1 & \text{elsewhere.} \end{cases}$$

The results in two dimensions are reported in Table 6.1. The number of outer iterations for both two- and three-level GenEO is 32. The size of the level 2 operator is

¹note to reviewers: the repository is not yet public but will be once the paper is accepted

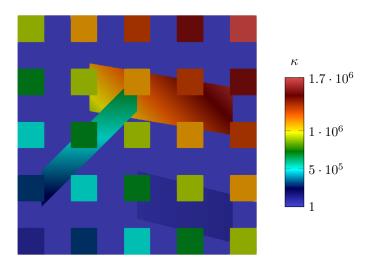


Fig. 6.1. Variation of the coefficient κ used for the diffusion test case

	two-level GenEO	th	three-level GenEO			
N_2	CS solve	CS	solve	inner iter		
4	2.4 11.9	6.5	27.4	14		
16	1.8 11.3	3.6	15.4	15		
64	1.9 12.1	3.0	16.7	14		
256	2.4 18.4	2.8	13.9	13		
	Tari	E 6 1				

 ${\it Diffusion~2D~test~case,~comparison~between~two-~and~three-level~GenEO}$

534

536

538

539

540

541542

543

544

545

546

547

548549

551

552553

 $n_2 = 25 \times 2,048 = 51,200$. It is striking that the multilevel method does not deteriorate the numerical performance of the outer solver. For the two-level method, the first column corresponds to the time needed to assemble the Galerkin operator A_2 from (3.5) (assuming V_1 has already been computed by ARPACK), and to factorize it using N_2 MPI processes. For the three-level method, the first column corresponds to the time needed to assemble level 2 local subdomain matrices $\{A_{2,j}\}_{1 \leq j \leq N_2}$, level 2 local SPSD matrices, solve the generalized eigenvalue problem (3.2) concurrently, assemble the Galerkin operator A_3 and factorize it on a single process. The size of the level 3 operator is $n_3 = 20 \times N_2$. For both two- and three-level methods, the second column is the time spent in the outer Krylov solver once the preconditioner has been set up. In the last column of the three-level method, the number of inner iterations for solving systems involving A_2 , which is not inverted exactly anymore, is reported. Another important numerical property of our method is that, thanks to fully controlled bounds at each level, the number of inner iterations is low, independently of the number of superdomains N_2 . Because this problem is not large enough, it is still tractable by a two-level method, for which HPDDM was highly optimized for. Thus, there is no performance gain to be expected at this scale. However, one can notice that the construction of the coarse operator(s) scales nicely with N_2 for the three-level method, whereas the performance of the direct solver MKL CPARDISO quickly plateaus because of the finer and finer parallel workload granularity.

The results in three dimensions are reported in Table 6.2. The number of outer

	two-level GenEO	three-level GenEO			
N_2	CS solve	CS	solve	inner iter	
4	7.0 20.9	16.9	43.6	17	
16	$5.0 ext{19.8}$	7.7	26.7	17	
64	5.1 20.1	5.8	32.7	15	
256	5.2 24.1	5.3	22.6	14	
TABLE 6.2					

Diffusion 3D test case, comparison between two- and three-level GenEO

iterations for both the two- and three-level GenEO is 19. The observations made in two dimensions still hold, and the dimensions of A_2 and A_3 are the same. Once again, it is important to note that the number of outer iterations is the same for both methods.

6.2. Linear elasticity test cases. The system of linear elasticity with highly heterogeneous elastic moduli is solved in 2D and 3D. The strong formulation of the equation is given as:

The physical domain Ω is a beam of dimensions $[0, 10] \times [0, 1]$, extruded for $z \in [0, 1]$ in 3D. The Cauchy stress tensor $\sigma(\cdot)$ is given by Hooke's law: it can be expressed in terms of Young's modulus E and Poisson's ratio ν .

$$\sigma_{ij}(u) = \begin{cases} 2\mu\varepsilon_{ij}(u) & i \neq j, \\ 2\mu\varepsilon_{ii}(u) + \lambda \operatorname{div}(u) & i = j, \end{cases}$$

567 where

$$\varepsilon_{ij}(u) = \frac{1}{2} \left(\frac{\partial u_i}{\partial x_i} + \frac{\partial u_j}{\partial x_j} \right), \mu = \frac{E}{2(1+\nu)}, \text{ and } \lambda = \frac{E\nu}{1-2\nu}.$$

The exterior normal vector to the boundary of Ω is denoted n. Γ_D is the subset of the boundary of Ω corresponding to x=0 in 2D and 3D. Γ_N is defined as the complementary of Γ_D with respect to the boundary of Ω . We discretize (6.1) using the following vectorial finite elements: $(\mathbb{P}_2, \mathbb{P}_2, \mathbb{P}_2)$ in 3D and $(\mathbb{P}_3, \mathbb{P}_3)$ in 2D. The number of unknowns is 146×10^6 and 847×10^6 , with approximately 82 and 34 nonzero elements per row in the 3D and 2D cases, respectively. The heterogeneity is due to the jumps in E and ν . We consider discontinuous piecewise constant values for E and ν : $(E_1, \nu_1) = (2 \times 10^{11}, 0.25), (E_2, \nu_2) = (10^7, 0.45)$, see Figure 6.2.

Results in two (resp. three) dimensions are reported in Table 6.3 (resp. Table 6.4). The number of outer iterations are 73 and 45 respectively. For these test cases, we slightly relaxed the criterion for selecting eigenvectors in coarse spaces, which explains why the iteration counts increase. However, the same observations as for the diffusion test cases still hold. The dimension of the level 2 matrix is $n_2 = 50 \times 2,048 = 1.02 \cdot 10^5$, while for the level 3 matrix it is $n_3 = 20 \times N_2$. We observe that the number of iterations of the inner solver increases slowly when increasing the number of subdomains from 4 to 256 in the 2D case and remains almost constant in the 3D case. In terms of




Fig. 6.2. Variation of the structure coefficients used for the elasticity test case

	two-level GenEO	three-level GenEO		
N_2	CS solve	CS solve inner iter		
4	4.8 52.7	22.5 179.3 31		
16	3.9 50.3	9.3 124.9 57		
64	4.0 53.1	7.2 71.5 34		
256	4.8 63.2	6.8 71.2 44		
Table 6.3				

Elasticity 2D test case, comparison between two- and three-level GenEO

runtime, the two-level GenEO is faster than three-level GenEO for these matrices of medium dimensions.

585

586

587

588

589

590

591

593

594

595

596

597

598

599

600

601

602

603

604

605

606 607

608 609

610

611

612 613

To show the potential of our method at larger scales, a three-dimensional linear elasticity problem of size 616×10^6 is now solved on $N_1 = 8{,}192$ processes and $N_2 = 256$ superdomains. With the two-level method, A_2 is assembled and factorized in 27.5 seconds. With the three-level method, this step now takes 13.2 seconds, see Table 6.5. Once again, as before, the number of outer iterations remains constant and equal to 53 for both methods. Not taking into account the preconditioner setup, the problem is solved in 52 seconds in both cases. At this regime, it is clear that there are important gains for the setup phase. At even greater scales, gains for the solution phase are also expected. Moreover, another interesting fact to note regarding computation time is that the generalized eigenvalue problems solved concurrently at the first level to obtain V_1 actually represents a significant part of the total time of 152.8 seconds (resp. 138.5 seconds) with the two- (resp. three-)level method: 113.3 seconds. This cost can be reduced by taking a larger number of (smaller) subdomains, with the drawback of increasing the size of V_1 and thus A_2 . This drawback represents a clear bottleneck for the two-level method but is alleviated by using the three-level method, making it a good candidate for problems at greater scales.

7. Conclusion. In this paper, we reviewed generalities of overlapping Schwarz preconditioners and presented a framework for its multilevel extension. We generalized the local SPSD splitting presented in [3] to cover a larger set of matrices leading to more flexibility for building robust coarse spaces. Based on local SPSD matrices on the first level, we presented how to compute local SPSD matrices for coarser levels. The multilevel solver based on hierarchical local SPSD matrices is robust and guarantees a bound on the condition number of the preconditioned matrix at each level depending on predefined values. Numerical experiments illustrate the theory and prove the efficiency of the method on challenging problems of large size arising from heterogeneous linear elasticity and diffusion problems with jumps in the coefficients of multiple orders of magnitude.

615

619

620

621

622

623 624

625

 $626 \\ 627$

628

629

630

631

632

 $633 \\ 634$

635

 $636 \\ 637$

638

639

 $640 \\ 641$

642

643

644

645

 $646 \\ 647$

648

649

650

	two-level GenEO	three-level GenEO		
N_2	CS solve	CS solve inner iter		
4	28.5 46.9	78.9 296.7 23		
16	17.3 35.4	24.5 124.5 23		
64	15.0 33.2	15.4 62.2 21		
256	$13.6 ext{ } 40.7$	10.6 50.7 23		

Table 6.4

Elasticity 3D test case, comparison between two- and three-level GenEO

	two-level GenEO			three-level GenEO		
N_2	CS	solve		CS	solve	inner iter
256	27.5	52.0			52.0	25
Table 6.5						

Elasticity 3D test case, comparison between two- and three-level GenEO

8. Acknowledgements. This work was granted access to the HPC resources of TGCC@CEA under the allocation A0050607519 made by GENCI. The work of the second author was supported by the NLAFET project as part of European Union's Horizon 2020 research and innovation program under grant 671633.

618 REFERENCES

- M. F. Adams, H. H. Bayraktar, T. M. Keaveny, and P. Papadopoulos, Ultrascalable Implicit Finite Element Analyses in Solid Mechanics with over a Half a Billion Degrees of Freedom, in Proceedings of the 2004 ACM/IEEE Conference on Supercomputing, SC '04, IEEE Computer Society, 2004.
- M. F. Adams and J. W. Demmel, Parallel Multigrid Solver for 3D Unstructured Finite Element Problems, in Proceedings of the 1999 ACM/IEEE Conference on Supercomputing, SC '99, ACM, 1999.
- [3] H. Al Daas and L. Grigori, A class of efficient locally constructed preconditioners based on coarse spaces, SIAM Journal on Matrix Analysis and Applications, 40 (2019), pp. 66–91.
- [4] S. Badia, A. Martín, and J. Principe, Multilevel balancing domain decomposition at extreme scales, SIAM Journal on Scientific Computing, 38 (2016), pp. C22-C52.
- [5] P. E. BJØRSTAD, M. J. GANDER, A. LONELAND, AND T. RAHMAN, Does SHEM for Additive Schwarz Work Better than Predicted by Its Condition Number Estimate?, in International Conference on Domain Decomposition Methods, Springer, 2017, pp. 129–137.
- [6] A. Borzì, V. De Simone, and D. di Serafino, Parallel algebraic multilevel Schwarz preconditioners for a class of elliptic PDE systems, Computing and Visualization in Science, 16 (2013), pp. 1–14.
- [7] M. Brezina, A. Cleary, R. Falgout, V. Henson, J. Jones, T. Manteuffel, S. McCormick, And J. Ruge, Algebraic Multigrid Based on Element Interpolation (AMGe), SIAM Journal on Scientific Computing, 22 (2001), pp. 1570–1592.
- [8] X.-C. CAI AND M. SARKIS, A restricted additive Schwarz preconditioner for general sparse linear systems, SIAM Journal on Scientific Computing, 21 (1999), pp. 792-797.
- [9] T. F. CHAN AND T. P. MATHEW, Domain decomposition algorithms, Acta Numerica, 3 (1994), pp. 61—143.
- [10] T. CHARTIER, R. D. FALGOUT, V. E. HENSON, J. JONES, T. MANTEUFFEL, S. McCORMICK, J. Ruge, and P. S. Vassilevski, Spectral AMGe (ρAMGe), SIAM Journal on Scientific Computing, 25 (2003), pp. 1–26.
- [11] C. CHEVALIER AND F. PELLEGRINI, PT-SCOTCH: A tool for efficient parallel graph ordering, Parallel Computing, 34 (2008), pp. 318–331. Parallel Matrix Algorithms and Applications.
- [12] V. DOLEAN, P. JOLIVET, AND F. NATAF, An introduction to domain decomposition methods, Society for Industrial and Applied Mathematics, 2015. Algorithms, theory, and parallel implementation.

- [651] [13] M. GRIEBEL AND P. OSWALD, On the abstract theory of additive and multiplicative Schwarz
 652 algorithms, Numerische Mathematik, 70 (1995), pp. 163–180.
- 653 [14] F. HECHT, New development in FreeFem++, Journal of Numerical Mathematics, 20 (2012), 654 pp. 251–266.
- [15] A. Heinlein, A. Klawonn, O. Rheinbach, and F. Röver, A Three-Level Extension of the
 GDSW Overlapping Schwarz Preconditioner in Three Dimensions, technical report, Universität zu Köln, November 2018.
- [16] V. E. Henson and U. M. Yang, BoomerAMG: A parallel algebraic multigrid solver and preconditioner, Applied Numerical Mathematics, 41 (2002), pp. 155–177. Developments and Trends in Iterative Methods for Large Systems of Equations.
 - [17] INTEL, MKL web page. https://software.intel.com/en-us/intel-mkl, 2019.

664

 $665 \\ 666$

667

668 669

670

 $671 \\ 672$

673

674

 $675 \\ 676$

 $677 \\ 678$

679

680

681

682

683

684

 $685 \\ 686$

692

693

694

695

703

- [18] P. JOLIVET, Domain decomposition methods. Application to high-performance computing, theses, Université de Grenoble, Oct. 2014.
 - [19] P. Jolivet, F. Hecht, F. Nataf, and C. Prud'homme, Scalable domain decomposition preconditioners for heterogeneous elliptic problems, in Proceedings of the International Conference on High Performance Computing, Networking, Storage and Analysis, SC13, ACM, 2013.
 - [20] J. Jones and P. Vassilevski, AMGe Based on Element Agglomeration, SIAM Journal on Scientific Computing, 23 (2001), pp. 109–133.
 - [21] D. KALCHEV, C. LEE, U. VILLA, Y. EFENDIEV, AND P. VASSILEVSKI, Upscaling of mixed finite element discretization problems by the spectral AMGe method, SIAM Journal on Scientific Computing, 38 (2016), pp. A2912–A2933.
 - [22] G. KARYPIS AND V. KUMAR, Multilevel k-way partitioning scheme for irregular graphs, Journal of Parallel and Distributed Computing, 48 (1998), pp. 96–129.
 - [23] F. Kong and X.-C. Cai, A highly scalable multilevel Schwarz method with boundary geometry preserving coarse spaces for 3D elasticity problems on domains with complex geometry, SIAM Journal on Scientific Computing, 38 (2016), pp. C73-C95.
 - [24] R. LEHOUCQ, D. SORENSEN, AND C. YANG, ARPACK users' guide: solution of large-scale eigenvalue problems with implicitly restarted Arnoldi methods, vol. 6, Society for Industrial and Applied Mathematics, 1998.
 - [25] J. MANDEL, B. SOUSEDÍK, AND C. R. DOHRMANN, Multispace and multilevel BDDC, Computing, 83 (2008), pp. 55–85.
 - [26] O. MARQUES, A. DRUINSKY, X. S. LI, A. T. BARKER, P. VASSILEVSKI, AND D. KALCHEV, Tuning the coarse space construction in a spectral AMG solver, Procedia Computer Science, 80 (2016), pp. 212–221. International Conference on Computational Science 2016, ICCS 2016, 6-8 June 2016, San Diego, California, USA.
- [27] S. V. Nepomnyaschikh, Mesh theorems of traces, normalizations of function traces and their inversions, Russian Journal of Numerical Analysis and Mathematical Modelling, 6 (1991),
 pp. 1–25.
- [690 [28] ——, Decomposition and fictitious domains methods for elliptic boundary value problems,
 [691 1992.
 - [29] Y. Notay, An aggregation-based algebraic multigrid method, Electronic Transactions on Numerical Analysis, 37 (2010), pp. 123–146.
 - [30] Y. SAAD., A Flexible Inner-Outer Preconditioned GMRES Algorithm, SIAM Journal on Scientific Computing, 14 (1993), pp. 461–469.
- [31] Y. SAAD, Iterative Methods for Sparse Linear Systems, Society for Industrial and Applied
 Mathematics, 2nd ed., 2003.
- [32] N. SPILLANE, V. DOLEAN, P. HAURET, F. NATAF, C. PECHSTEIN, AND R. SCHEICHL, Abstract
 robust coarse spaces for systems of PDEs via generalized eigenproblems in the overlaps,
 Numerische Mathematik, 126 (2014), pp. 741–770.
- [33] A. TOSELLI AND O. WIDLUND, Domain Decomposition Methods Algorithms and Theory,
 Springer Series in Computational Mathematics, Springer Berlin Heidelberg, 2005.
 - [34] J. Xu, Theory of Multilevel Methods, PhD thesis, Cornell University, 1989.
- 704 [35] S. ZAMPINI, PCBDDC: A class of robust dual-primal methods in PETSc, SIAM Journal on Scientific Computing, 38 (2016), pp. S282–S306.