

${ m JSON\text{-}LD}$ 1.1 - A ${ m JSON\text{-}based}$ Serialization for Linked Data

Gregg Kellogg, Pierre-Antoine Champin, Dave Longley

▶ To cite this version:

Gregg Kellogg, Pierre-Antoine Champin, Dave Longley. JSON-LD 1.1 – A JSON-based Serialization for Linked Data. [Technical Report] W3C. 2019. hal-02141614v2

HAL Id: hal-02141614 https://hal.science/hal-02141614v2

Submitted on 28 Jan 2020

HAL is a multi-disciplinary open access archive for the deposit and dissemination of scientific research documents, whether they are published or not. The documents may come from teaching and research institutions in France or abroad, or from public or private research centers. L'archive ouverte pluridisciplinaire **HAL**, est destinée au dépôt et à la diffusion de documents scientifiques de niveau recherche, publiés ou non, émanant des établissements d'enseignement et de recherche français ou étrangers, des laboratoires publics ou privés.

JSON-LD 1.1

A JSON-based Serialization for Linked Data



W3C Candidate Recommendation 12 December 2019

This version:

https://www.w3.org/TR/2019/CR-json-ld11-20191212/

Latest published version:

https://www.w3.org/TR/json-ld11/

Latest editor's draft:

https://w3c.github.io/json-ld-syntax/

Test suite:

https://w3c.github.io/json-ld-api/tests/

Implementation report:

https://w3c.github.io/json-ld-api/reports/

Previous version:

https://www.w3.org/TR/2019/WD-json-ld11-20191112/

Latest Recommendation:

https://www.w3.org/TR/2014/REC-json-ld-20140116/

Editors:

Gregg Kellogg (v1.0 and v1.1)

Pierre-Antoine Champin (LIRIS - Université de Lyon) (v1.1)

Dave Longley (Digital Bazaar) (v1.1)

Former editors:

Manu Sporny (Digital Bazaar) (v1.0)

Markus Lanthaler (Graz University of Technology) (v1.0)

Authors:

Manu Sporny (Digital Bazaar) (v1.0)

Dave Longley (Digital Bazaar) (v1.0 and v1.1)

Gregg Kellogg (v1.0 and v1.1)

Markus Lanthaler (Graz University of Technology) (v1.0)

Pierre-Antoine Champin (LIRIS - Université de Lyon) (v1.1)

Niklas Lindström (v1.0)

Participate:

GitHub w3c/json-ld-syntax

File a bug

Commit history

Pull requests

Copyright © 2010-2019 W3C® (MIT, ERCIM, Keio, Beihang). W3C liability, trademark and permissive document license rules apply.

Abstract

JSON is a useful data serialization and messaging format. This specification defines JSON-LD 1.1, a JSON-based format to serialize Linked Data. The syntax is designed to easily integrate into deployed systems that already use JSON, and provides a smooth upgrade path from JSON to JSON-LD. It is primarily intended to be a way to use Linked Data in Web-based programming environments, to build interoperable Web services, and to store Linked Data in JSON-based storage engines.

This specification describes a superset of the features defined in <u>JSON-LD 1.0</u> [<u>JSON-LD10</u>] and, except where noted, documents created using the 1.0 version of this specification remain compatible with JSON-LD 1.1.

Status of This Document

This section describes the status of this document at the time of its publication. Other documents may supersede this document. A list of current <u>W3C</u> publications and the latest revision of this technical report can be found in the <u>W3C</u> technical reports index at https://www.w3.org/TR/.

This document has been developed by the <u>JSON-LD Working Group</u> and was derived from the <u>JSON-LD Community Group</u>'s Final Report.

There is a <u>live JSON-LD playground</u> that is capable of demonstrating the features described in this document.

This document was published by the <u>JSON-LD Working Group</u> as a Candidate Recommendation. This document is intended to become a <u>W3C</u> Recommendation.

<u>GitHub Issues</u> are preferred for discussion of this specification. Alternatively, you can send comments to our mailing list. Please send them to <u>public-json-ld-wg@w3.org</u> (archives).

<u>W3C</u> publishes a Candidate Recommendation to indicate that the document is believed to be stable and to encourage implementation by the developer

community. This Candidate Recommendation is expected to advance to Proposed Recommendation no earlier than 17 February 2020.

Please see the Working Group's implementation report.

Publication as a Candidate Recommendation does not imply endorsement by the <u>W3C</u> Membership. This is a draft document and may be updated, replaced or obsoleted by other documents at any time. It is inappropriate to cite this document as other than work in progress.

This document was produced by a group operating under the <u>W3C Patent Policy</u>. <u>W3C maintains a public list of any patent disclosures made in connection with the deliverables of the group; that page also includes instructions for disclosing a patent. An individual who has actual knowledge of a patent which the individual believes contains <u>Essential Claim(s)</u> must disclose the information in accordance with <u>section 6 of the W3C Patent Policy</u>.</u>

This document is governed by the 1 March 2019 W3C Process Document.

§ Set of Documents

This document is one of three JSON-LD 1.1 Recommendations produced by the JSON-LD Working Group:

- JSON-LD 1.1
- JSON-LD 1.1 Processing Algorithms and API
- JSON-LD 1.1 Framing

Table of Contents

1. Introduction

- 1.1 How to Read this Document
- 1.2 Contributing
- 1.3 Typographical conventions
- 1.4 Terminology
- 1.5 Design Goals and Rationale
- 1.6 Data Model Overview
- 1.7 Syntax Tokens and Keywords

2. Conformance

3.	Basic Concepts
3.1	The Context
3.2	IRIs
3.3	Node Identifiers
3.4	Uses of JSON Objects
3.5	Specifying the Type
4.	Advanced Concepts
4.1	Advanced Context Usage
4.1.1	JSON-LD 1.1 Processing Mode
4.1.2	Default Vocabulary
4.1.3	Base <u>IRI</u>
4.1.4	Using the Document Base for the Default Vocabulary
4.1.5	Compact IRIs
4.1.6	Aliasing Keywords
4.1.7	<u>IRI</u> Expansion within a Context
4.1.8	Scoped Contexts
4.1.9	Context Propagation
4.1.10	Imported Contexts
4.1.11	Protected Term Definitions
4.2	Describing Values
4.2.1	Typed Values
4.2.2	JSON Literals
4.2.3	Type Coercion
4.2.4	String Internationalization
4.2.4.1	Base Direction
4.3	Value Ordering
4.3.1	Lists
4.3.2	Sets
4.3.3	Using @set with @type
4.4	Nested Properties
4.5	Embedding
4.5.1	Identifying Blank Nodes
4.6	Indexed Values
4.6.1	Data Indexing
4.6.1.1	Property-based data indexing
4.6.2	Language Indexing
4.6.3	Node Identifier Indexing
4.6.4	Node Type Indexing
4.7	Included Nodes

4.8	Reverse Properties
4.9	Named Graphs
4.9.1	Graph Containers
4.9.2	Named Graph Data Indexing
4.9.3	Named Graph Indexing
4.10	Loading Documents
5.	Forms of JSON-LD
5.1	Expanded Document Form
5.2	Compacted Document Form
5.2.1	Shortening IRIs
5.2.2	Representing Values as Strings
5.2.3	Representing Lists as Arrays
5.2.4	Reversing Node Relationships
5.2.5	Indexing Values
5.2.6	Normalizing Values as Objects
5.2.7	Representing Singular Values as Arrays
5.2.8	Term Selection
5.3	Flattened Document Form
5.4	Framed Document Form
6.	Modifying Behavior with Link Relationships
6. 6.1	Modifying Behavior with Link Relationships Interpreting JSON as JSON-LD
	-
6.1	Interpreting JSON as JSON-LD
6.1 6.2	Interpreting JSON as JSON-LD Alternate Document Location
6.1 6.2 7.	Interpreting JSON as JSON-LD Alternate Document Location Embedding JSON-LD in HTML Documents
6.1 6.2 7. 7.1	Interpreting JSON as JSON-LD Alternate Document Location Embedding JSON-LD in HTML Documents Inheriting base IRI from HTML's base element
6.1 6.2 7. 7.1 7.2	Interpreting JSON as JSON-LD Alternate Document Location Embedding JSON-LD in HTML Documents Inheriting base IRI from HTML's base element Restrictions for contents of JSON-LD script elements
6.1 6.2 7. 7.1 7.2 7.3	Interpreting JSON as JSON-LD Alternate Document Location Embedding JSON-LD in HTML Documents Inheriting base IRI from HTML's base element Restrictions for contents of JSON-LD script elements Locating a Specific JSON-LD Script Element
6.1 6.2 7. 7.1 7.2 7.3	Interpreting JSON as JSON-LD Alternate Document Location Embedding JSON-LD in HTML Documents Inheriting base IRI from HTML's base element Restrictions for contents of JSON-LD script elements Locating a Specific JSON-LD Script Element Data Model
6.1 6.2 7. 7.1 7.2 7.3 8. 9.	Interpreting JSON as JSON-LD Alternate Document Location Embedding JSON-LD in HTML Documents Inheriting base IRI from HTML's base element Restrictions for contents of JSON-LD script elements Locating a Specific JSON-LD Script Element Data Model JSON-LD Grammar
6.1 6.2 7. 7.1 7.2 7.3 8. 9. 9.1	Interpreting JSON as JSON-LD Alternate Document Location Embedding JSON-LD in HTML Documents Inheriting base IRI from HTML's base element Restrictions for contents of JSON-LD script elements Locating a Specific JSON-LD Script Element Data Model JSON-LD Grammar Terms
6.1 6.2 7. 7.1 7.2 7.3 8. 9. 9.1 9.2	Interpreting JSON as JSON-LD Alternate Document Location Embedding JSON-LD in HTML Documents Inheriting base IRI from HTML's base element Restrictions for contents of JSON-LD script elements Locating a Specific JSON-LD Script Element Data Model JSON-LD Grammar Terms Node Objects
6.1 6.2 7. 7.1 7.2 7.3 8. 9. 9.1 9.2 9.3	Interpreting JSON as JSON-LD Alternate Document Location Embedding JSON-LD in HTML Documents Inheriting base IRI from HTML's base element Restrictions for contents of JSON-LD script elements Locating a Specific JSON-LD Script Element Data Model JSON-LD Grammar Terms Node Objects Frame Objects
6.1 6.2 7. 7.1 7.2 7.3 8. 9. 9.1 9.2 9.3 9.4	Interpreting JSON as JSON-LD Alternate Document Location Embedding JSON-LD in HTML Documents Inheriting base IRI from HTML's base element Restrictions for contents of JSON-LD script elements Locating a Specific JSON-LD Script Element Data Model JSON-LD Grammar Terms Node Objects Frame Objects Graph Objects
6.1 6.2 7. 7.1 7.2 7.3 8. 9. 9.1 9.2 9.3 9.4 9.5	Interpreting JSON as JSON-LD Alternate Document Location Embedding JSON-LD in HTML Documents Inheriting base IRI from HTML's base element Restrictions for contents of JSON-LD script elements Locating a Specific JSON-LD Script Element Data Model JSON-LD Grammar Terms Node Objects Frame Objects Graph Objects Value Objects

B.1.3 B.1.4 B.2 B.3 C. C.1	Lists RDFa Microdata IANA Considerations Examples Open Issues
B.1.4 B.2 B.3	RDFa Microdata IANA Considerations
B.1.4 B.2 B.3	RDFa Microdata
B.1.4 B.2	RDFa
B.1.4	
	Lists
Б.1.5	
B.1.3	Conversion of native data types
B.1.2	Embedding
B.1.1	Prefix definitions
B.1	Turtle
В.	Relationship to Other Linked Data Formats
A.1	Linked Data Dataset
A.	Image Descriptions
13.	Internationalization Considerations
12.	Privacy Considerations
11.	Security Considerations
10.4	The rdf:CompoundLiteral class and the rdf:language and rdf:direction properties
10.3	The i18n Namespace
10.2	The rdf:JSON Datatype
10.1	Serializing/Deserializing RDF
10.	Relationship to RDF
9.16	Keywords
9.15.1	Expanded term definition
9.15	Context Definitions
9.14	Property Nesting
9.13	Included Blocks
9.12	Type Maps
9.11	Id Maps
0.10	Property-based Index Maps
9.10	Index Maps

F. Changes since JSON-LD Community Group Final Report

G. Acknowledgements

- H. References
- H.1 Normative references
- H.2 Informative references

§ 1. Introduction

This section is non-normative.

Linked Data [LINKED-DATA] is a way to create a network of standards-based machine interpretable data across different documents and Web sites. It allows an application to start at one piece of Linked Data, and follow embedded links to other pieces of Linked Data that are hosted on different sites across the Web.

JSON-LD is a lightweight syntax to serialize Linked Data in JSON [RFC8259]. Its design allows existing JSON to be interpreted as Linked Data with minimal changes. JSON-LD is primarily intended to be a way to use Linked Data in Web-based programming environments, to build interoperable Web services, and to store Linked Data in JSON-based storage engines. Since JSON-LD is 100% compatible with JSON, the large number of JSON parsers and libraries available today can be reused. In addition to all the features JSON provides, JSON-LD introduces:

- a universal identifier mechanism for JSON objects via the use of IRIs,
- a way to disambiguate keys shared among different JSON documents by mapping them to IRIs via a context,
- a mechanism in which a value in a <u>JSON object</u> may refer to a <u>resource</u> on a different site on the Web,
- the ability to annotate strings with their language,
- a way to associate datatypes with values such as dates and times,
- and a facility to express one or more directed graphs, such as a social network, in a single document.

JSON-LD is designed to be usable directly as JSON, with no knowledge of RDF [RDF11-CONCEPTS]. It is also designed to be usable as RDF in conjunction with other Linked Data technologies like SPARQL [SPARQL11-OVERVIEW]. Developers who require any of the facilities listed above or need

to serialize an <u>RDF graph</u> or <u>Dataset</u> in a JSON-based syntax will find JSON-LD of interest. People intending to use JSON-LD with RDF tools will find it can be used as another RDF syntax, as with [<u>Turtle</u>] and [<u>TriG</u>]. Complete details of how JSON-LD relates to RDF are in section § 10. Relationship to RDF.

The syntax is designed to not disturb already deployed systems running on JSON, but provide a smooth upgrade path from JSON to JSON-LD. Since the shape of such data varies wildly, JSON-LD features mechanisms to reshape documents into a deterministic structure which simplifies their processing.

§ 1.1 How to Read this Document

This section is non-normative.

This document is a detailed specification for a serialization of Linked Data in JSON. The document is primarily intended for the following audiences:

- Software developers who want to encode Linked Data in a variety of programming languages that can use JSON
- Software developers who want to convert existing JSON to JSON-LD
- Software developers who want to understand the design decisions and language syntax for JSON-LD
- Software developers who want to implement processors and APIs for JSON-LD
- Software developers who want to generate or consume Linked Data, an RDF graph, or an RDF Dataset in a JSON syntax

A companion document, the JSON-LD 1.1 Processing Algorithms and API specification [JSON-LD11-API], specifies how to work with JSON-LD at a higher level by providing a standard library interface for common JSON-LD operations.

To understand the basics in this specification you must first be familiar with *JSON*, which is detailed in [RFC8259].

This document almost exclusively uses the term IRI (Internationalized
Resource Indicator) when discussing hyperlinks. Many Web developers are more familiar with the URL (Uniform Resource Locator) terminology. The document also uses, albeit rarely, the URI (Uniform Resource Indicator) terminology. While these terms are often used interchangeably among

technical communities, they do have important distinctions from one another and the specification goes to great lengths to try and use the proper terminology at all times.

This document can highlight changes since the *JSON-LD 1.0* version. Select to highlight changes.

§ 1.2 Contributing

This section is non-normative.

There are a number of ways that one may participate in the development of this specification:

- Technical discussion typically occurs on the working group mailing list: public-json-ld-wg@w3.org
- The working group uses <u>#json-ld</u> IRC channel is available for real-time discussion on irc.w3.org.
- The <u>#json-ld</u> IRC channel is also available for real-time discussion on irc freenode net.

§ 1.3 Typographical conventions

This section is non-normative.

The following typographic conventions are used in this specification:

markup

Markup (elements, attributes, properties), machine processable values (string, characters, media types), property name, or a file name is in redorange monospace font.

variable

A variable in pseudo-code or in an algorithm description is in italics.

definition

A definition of a term, to be used elsewhere in this or other specifications, is in bold and italics.

definition reference

A reference to a definition *in this document* is underlined and is also an active link to the definition itself.

markup definition reference

A references to a definition in this document, when the reference itself is

also a markup, is underlined, red-orange monospace font, and is also an active link to the definition itself.

external definition reference

A reference to a definition *in another document* is underlined, in italics, and is also an active link to the definition itself.

markup external definition reference

A reference to a definition *in another document*, when the reference itself is also a markup, is underlined, in italics red-orange monospace font, and is also an active link to the definition itself.

hyperlink

A hyperlink is underlined and in blue.

[reference]

A document reference (normative or informative) is enclosed in square brackets and links to the references section.

Changes from Recommendation

Sections or phrases changed from the previous Recommendation may be highlighted using a control in § 1.1 How to Read this Document.

NOTE

Notes are in light green boxes with a green left border and with a "Note" header in green. Notes are always informative.

EXAMPLE 1

Examples are in light khaki boxes, with khaki left border, and with a numbered "Example" header in khaki. Examples are always informative. The content of the example is in mor

Examples may have tabbed navigation buttons to show the results of transforming an example into other representat

§ 1.4 Terminology

This section is non-normative.

This document uses the following terms as defined in external specifications and defines terms specific to JSON-LD.

§ Terms imported from Other Specifications

Terms imported from <u>ECMAScript Language Specification</u> [ECMASCRIPT], <u>The JavaScript Object Notation (JSON) Data Interchange Format</u> [RFC8259], <u>Infra Standard</u> [INFRA], and <u>Web IDL</u> [WEBIDL]

array

In the JSON serialization, an <u>array</u> structure is represented as square brackets surrounding zero or more values. Values are separated by commas. In the <u>internal representation</u>, a <u>list</u> (also called an <u>array</u>) is an *ordered* collection of zero or more values. While JSON-LD uses the same array representation as JSON, the collection is *unordered* by default. While order is preserved in regular JSON arrays, it is not in regular JSON-LD arrays unless specifically defined (see the <u>Sets and Lists</u> section of JSON-LD 1.1.

boolean

The values true and false that are used to express one of two possible states.

JSON object

In the JSON serialization, an <u>object</u> structure is represented as a pair of curly brackets surrounding zero or more name/value pairs (or members). A name is a <u>string</u>. A single colon comes after each name, separating the name from the value. A single comma separates a value from a following name. In JSON-LD the names in an object must be unique.

In the <u>internal representation</u> a <u>JSON object</u> is described as a <u>map</u> (see [INFRA]), composed of <u>entries</u> with key/value pairs.

In the <u>Application Programming Interface</u>, a <u>map</u> is described using a [WEBIDL] dictionary.

null

The use of the <u>null</u> value within JSON-LD is used to ignore or reset values. A <u>map entry</u> in the <u>@context</u> where the value, or the <u>@id</u> of the value, is <u>null</u>, explicitly decouples a term's association with an <u>IRI</u>. A <u>map entry</u> in the body of a <u>JSON-LD document</u> whose value is <u>null</u> has the same meaning as if the <u>map entry</u> was not defined. If <u>@value</u>, <u>@list</u>, or <u>@set</u> is set to <u>null</u> in expanded form, then the entire <u>JSON object</u> is ignored.

number

In the JSON serialization, a <u>number</u> is similar to that used in most programming languages, except that the octal and hexadecimal formats are not used and that leading zeros are not allowed. In the <u>internal</u>

representation, a <u>number</u> is equivalent to either a <u>long</u> or <u>double</u>, depending on if the number has a non-zero fractional part (see [WEBIDL]).

scalar

A scalar is either a string, number, true, or false.

string

A <u>string</u> is a sequence of zero or more Unicode (UTF-8) characters, wrapped in double quotes, using backslash escapes (if necessary). A character is represented as a single character string.

Terms imported from *Internationalized Resource Identifiers (IRIs)* [RFC3987]

IRI

The absolute form of an <u>IRI</u> containing a *scheme* along with a *path* and optional *query* and *fragment* segments.

IRI reference

Denotes the common usage of an <u>Internationalized Resource Identifier</u>. An <u>IRI reference</u> may be absolute or <u>relative</u>. However, the "<u>IRI</u>" that results from such a reference only includes absolute <u>IRIs</u>; any <u>relative IRI</u> references are resolved to their absolute form.

relative IRI reference

A relative <u>IRI</u> reference is an <u>IRI reference</u> that is relative to some other <u>IRI</u>, typically the <u>base IRI</u> of the document. Note that <u>properties</u>, values of <u>6type</u>, and values of <u>terms</u> defined to be *vocabulary relative* are resolved relative to the vocabulary mapping, not the base <u>IRI</u>.

Terms imported from *RDF 1.1 Concepts and Abstract Syntax* [RDF11-CONCEPTS], *RDF Schema 1.1* [RDF-SCHEMA], and *Linked Data Design Issues* [LINKED-DATA]

base IRI

The <u>base IRI</u> is an <u>IRI</u> established in the <u>context</u>, or is based on the <u>JSON-LD document</u> location. The <u>base IRI</u> is used to turn <u>relative IRI</u> references into IRIs.

blank node

A <u>node</u> in a <u>graph</u> that is neither an <u>IRI</u>, nor a <u>literal</u>. A <u>blank node</u> does not contain a de-referenceable identifier because it is either ephemeral in nature or does not contain information that needs to be linked to from outside of the <u>linked data graph</u>. In JSON-LD, a blank node is assigned an identifier starting with the prefix <u>_:</u>.

blank node identifier

A blank node identifier is a string that can be used as an identifier for a

<u>blank node</u> within the scope of a JSON-LD document. Blank node identifiers begin with _:.

dataset

A <u>dataset</u> representing a collection of <u>RDF graphs</u> including exactly one <u>default graph</u> and zero or more <u>named graphs</u>.

datatype IRI

A <u>datatype IRI</u> is an <u>IRI</u> identifying a datatype that determines how the lexical form maps to a literal value.

default graph

The <u>default graph</u> of a <u>dataset</u> is an <u>RDF graph</u> having no <u>name</u>, which may be empty.

graph name

The IRI or blank node identifying a named graph.

language-tagged string

A <u>language-tagged string</u> consists of a string and a non-empty language tag as defined by [<u>BCP47</u>]. The <u>language tag</u> must be well-formed according to section 2.2.9 Classes of Conformance of [<u>BCP47</u>].

Processors may normalize language tags to lowercase.

Linked Data

A set of documents, each containing a representation of a <u>linked data</u> graph or dataset.

list

A <u>list</u> is an ordered sequence of <u>IRIs</u>, <u>blank nodes</u>, and <u>literals</u>.

literal

An <u>object</u> expressed as a value such as a <u>string</u> or <u>number</u>. Implicitly or explicitly includes a <u>datatype IRI</u> and, if the datatype is <u>rdf:langString</u>, an optional <u>language tag</u>.

named graph

A <u>named graph</u> is a <u>linked data graph</u> that is identified by an <u>IRI</u> or <u>blank</u> node.

node

A <u>node</u> in an <u>RDF graph</u>, either the <u>subject</u> and <u>object</u> of at least one <u>triple</u>. Note that a <u>node</u> can play both roles (<u>subject</u> and <u>object</u>) in a graph, even in the same triple.

object

An <u>object</u> is a <u>node</u> in a <u>linked data graph</u> with at least one incoming edge.

property

The name of a directed-arc in a <u>linked data graph</u>. Every <u>property</u> is directional and is labeled with an <u>IRI</u> or a <u>blank node identifier</u>.

Whenever possible, a property should be labeled with an IRI.

NOTE

The use of <u>blank node identifiers</u> to label properties is obsolete, and may be removed in a future version of JSON-LD.

Also, see *predicate* in [RDF11-CONCEPTS].

RDF graph

A labeled directed <u>graph</u>, i.e., a set of <u>nodes</u> connected by directed-arcs. Also called <u>linked</u> data graph.

resource

A <u>resource</u> denoted by an <u>IRI</u>, a <u>blank node</u> or <u>literal</u> representing something in the world (the "universe of discourse").

subject

A <u>subject</u> is a <u>node</u> in a <u>linked data graph</u> with at least one outgoing edge, related to an <u>object</u> node through a property.

triple

A component of an <u>RDF graph</u> including a <u>subject</u>, <u>predicate</u>, and <u>object</u>, which represents a node-arc-node segment of an <u>RDF graph</u>.

§ JSON-LD Specific Term Definitions

active context

A $\underline{\text{context}}$ that is used to resolve $\underline{\text{terms}}$ while the processing algorithm is running.

base direction

The <u>base direction</u> is the direction used when a string does not have a direction associated with it directly. It can be set in the <u>context</u> using the <u>@direction is the odirection is the odirection of JSON-LD 1.1 for a normative description.</u>

compact IRI

A compact <u>IRI</u> has the form of <u>prefix</u>: *suffix* and is used as a way of expressing an <u>IRI</u> without needing to define separate <u>term</u> definitions for each <u>IRI</u> contained within a common vocabulary identified by <u>prefix</u>.

context

A set of rules for interpreting a <u>JSON-LD document</u> as described in the <u>The Context</u> section of JSON-LD 1.1, and normatively specified in the <u>Context Definitions</u> section of JSON-LD 1.1.

default language

The <u>default language</u> is the language used when a string does not have a language associated with it directly. It can be set in the <u>context</u> using the <u>@language*</u> key whose value must be a <u>string*</u> representing a [<u>BCP47</u>] language code or <u>null</u>. See the <u>Context Definitions*</u> section of JSON-LD 1.1 for a normative description.

default object

A <u>default object</u> is a <u>map</u> that has a <u>@default key.</u>

embedded context

An embedded <u>context</u> is a context which appears as the <u>@context entry</u> of one of the following: a <u>node object</u>, a <u>value object</u>, a <u>graph object</u>, a <u>list object</u>, a <u>set object</u>, the value of a <u>nested properties</u>, or the value of an <u>expanded term definition</u>. Its value may be a <u>map</u> for a <u>context definition</u>, as an <u>IRI</u>, or as an array combining either of the above.

expanded term definition

An expanded term definition is a <u>term definition</u> where the value is a <u>map</u> containing one or more <u>keyword</u> keys to define the associated <u>IRI</u>, if this is a reverse property, the type associated with string values, and a container mapping. See the <u>Expanded Term Definition</u> section of JSON-LD 1.1 for a normative description.

frame

A <u>JSON-LD document</u>, which describes the form for transforming another <u>JSON-LD document</u> using matching and embedding rules. A frame document allows additional keywords and certain <u>map entries</u> to describe the matching and transforming process.

frame object

A frame object is a <u>map</u> element within a <u>frame</u> which represents a specific portion of the <u>frame</u> matching either a <u>node object</u> or a <u>value</u> <u>object</u> in the input. See the <u>Frame Objects</u> section of JSON-LD 1.1 for a normative description.

graph object

A graph object represents a <u>named graph</u> as the value of a <u>map entry</u> within a <u>node object</u>. When expanded, a graph object must have an @graph <u>entry</u>, and may also have @id, and @index <u>entries</u>. A <u>simple graph object</u> is a <u>graph object</u> which does not have an @id <u>entry</u>. Note that <u>node objects</u> may have a @graph <u>entry</u>, but are not considered <u>graph objects</u> if they include any other <u>entries</u>. A top-level object consisting of @graph is also not a <u>graph object</u>. Note that a <u>node object</u> may also represent a <u>named graph</u> it it includes other properties. See the <u>Graph Objects</u> section of JSON-LD 1.1 for a normative description.

id map

An id map is a map value of a term defined with @container set to @id. The

values of the <u>id map</u> must be <u>node objects</u>, and its keys are interpreted as <u>IRIs</u> representing the <u>@id</u> of the associated <u>node object</u>. If a value in the <u>id map</u> contains a key expanding to <u>@id</u>, its value must be equivalent to the referencing key in the <u>id map</u>. See the <u>Id Maps</u> section of JSON-LD 1.1 for a normative description.

implicitly named graph

A <u>named graph</u> created from the value of a <u>map entry</u> having an expanded term definition where @container is set to @graph.

included block

An <u>included block</u> is an <u>entry</u> in a <u>node object</u> where the key is either <u>@included</u> or an alias of <u>@included</u> and the value is one or more <u>node</u> <u>objects</u>. See the <u>Included Blocks</u> section of JSON-LD 1.1 for a normative description.

index map

An <u>index map</u> is a <u>map</u> value of a <u>term</u> defined with <u>@container</u> set to <u>@index</u>, whose values must be any of the following types: <u>string</u>, <u>number</u>, <u>true</u>, <u>false</u>, <u>null</u>, <u>node object</u>, <u>value object</u>, <u>list object</u>, <u>set object</u>, or an <u>array</u> of zero or more of the above possibilities. See the <u>Index Maps</u> section in JSON-LD 1.1 for a formal description.

ISON literal

A JSON literal is a <u>literal</u> where the associated <u>datatype IRI</u> is <u>rdf:JSON</u>. In the <u>value object</u> representation, the value of <u>@type</u> is <u>@json</u>. JSON literals represent values which are valid JSON [<u>RFC8259</u>]. See the <u>The rdf:JSON</u> <u>Datatype</u> section in JSON-LD 1.1 for a normative description.

JSON-LD document

A <u>JSON-LD document</u> is a serialization of an <u>RDF dataset</u>. See the <u>JSON-LD Grammar section</u> in <u>JSON-LD 1.1</u> for a formal description.

JSON-LD internal representation

The JSON-LD internal representation is the result of transforming a JSON syntactic structure into the core data structures suitable for direct processing: arrays, maps, strings, numbers, booleans, and null.

JSON-LD Processor

A JSON-LD Processor is a system which can perform the algorithms defined in JSON-LD 1.1 Processing Algorithms and API. See the Conformance section in JSON-LD 1.1 API for a formal description.

JSON-LD value

A JSON-LD value is a string, a <u>number</u>, true or false, a typed value, or a language-tagged string. It represents an RDF literal.

keyword

A string that is specific to JSON-LD, described in the Syntax Tokens and

<u>Keywords</u> section of JSON-LD 1.1, and normatively specified in the Keywords section of JSON-LD 1.1,

language map

An <u>language map</u> is a <u>map</u> value of a <u>term</u> defined with <u>@container</u> set to <u>@language</u>, whose keys must be <u>strings</u> representing [<u>BCP47</u>] language codes and the values must be any of the following types: <u>null</u>, <u>string</u>, or an <u>array</u> of zero or more of the above possibilities. See the <u>Language</u> <u>Maps</u> section of JSON-LD 1.1 for a normative description.

list object

A <u>list object</u> is a <u>map</u> that has a <u>@list</u> key. It may also have an <u>@index</u> key, but no other <u>entries</u>. See the <u>Lists and Sets</u> section of JSON-LD 1.1 for a normative description.

local context

A <u>context</u> that is specified with a <u>map</u>, specified via the <u>@context keyword</u>.

nested property

A <u>nested property</u> is a key in a <u>node object</u> whose value is a <u>map</u> containing <u>entries</u> which are treated as if they were values of the <u>node</u> <u>object</u>. The <u>nested property</u> itself is semantically meaningless and used only to create a sub-structure within a <u>node object</u>. See the <u>Property</u> Nesting section of JSON-LD 1.1 for a normative description.

node object

A <u>node object</u> represents zero or more <u>properties</u> of a <u>node</u> in the <u>graph</u> serialized by the <u>JSON-LD document</u>. A <u>map</u> is a <u>node object</u> if it exists outside of the JSON-LD context and:

- it does not contain the @value, @list, or @set keywords, or
- it is not the top-most <u>map</u> in the JSON-LD document consisting of no other entries than <u>@graph</u> and <u>@context</u>.

The <u>entries</u> of a <u>node object</u> whose keys are not keywords are also called <u>properties</u> of the <u>node object</u>. See the <u>Node Objects</u> section of JSON-LD 1.1 for a normative description.

node reference

A node object used to reference a node having only the @id key.

prefix

A <u>prefix</u> is the first component of a <u>compact IRI</u> which comes from a <u>term</u> that maps to a string that, when prepended to the suffix of the <u>compact IRI</u>, results in an <u>IRI</u>.

processing mode

The <u>processing mode</u> defines how a <u>JSON-LD document</u> is processed. By default, all documents are assumed to be conformant with this specification. By defining a different version using the <u>@version entry</u> in a

<u>context</u>, publishers can ensure that processors conformant with <u>JSON-LD</u> <u>1.0</u> [<u>JSON-LD10</u>] will not accidentally process JSON-LD 1.1 documents, possibly creating a different output. The API provides an option for setting the <u>processing mode</u> to <u>json-ld-1.0</u>, which will prevent JSON-LD 1.1 features from being activated, or error if <u>@version entry</u> in a <u>context</u> is explicitly set to 1.1. This specification extends <u>JSON-LD 1.0</u> via the <u>json-ld-1.1</u> processing mode.

scoped context

A <u>scoped context</u> is part of an <u>expanded term definition</u> using the <u>@context entry</u>. It has the same form as an <u>embedded context</u>. When the term is used as a type, it defines a *type-scoped context*, when used as a property it defines a *property-scoped context*.

set object

A <u>set object</u> is a <u>map</u> that has an <u>@set entry</u>. It may also have an <u>@index</u> key, but no other <u>entries</u>. See the <u>Lists and Sets</u> section of JSON-LD 1.1 for a normative description.

term

A <u>term</u> is a short word defined in a <u>context</u> that may be expanded to an <u>IRI</u>. See the <u>Terms</u> section of JSON-LD 1.1 for a normative description.

term definition

A term definition is an entry in a <u>context</u>, where the key defines a <u>term</u> which may be used within a <u>map</u> as a key, type, or elsewhere that a string is interpreted as a vocabulary item. Its value is either a string (*simple term definition*), expanding to an <u>IRI</u>, or a map (<u>expanded term definition</u>).

type map

A <u>type map</u> is a <u>map</u> value of a <u>term</u> defined with @container set to @type, whose keys are interpreted as <u>IRIs</u> representing the @type of the associated <u>node object</u>; the value must be a <u>node object</u>, or <u>array</u> of node objects. If the value contains a <u>term</u> expanding to @type, its values are merged with the map value when expanding. See the <u>Type Maps</u> section of JSON-LD 1.1 for a normative description.

typed value

A <u>typed value</u> consists of a value, which is a <u>string</u>, and a type, which is an <u>IRI</u>.

value object

A value object is a map that has an @value entry.

vocabulary mapping

The vocabulary mapping is set in the <u>context</u> using the <u>@vocab</u> key whose value must be an <u>IRI</u>, a <u>compact IRI</u>, a <u>term</u>, or <u>null</u>. See the <u>Value</u>

Objects section of JSON-LD 1.1 for a normative description.

§ 1.5 Design Goals and Rationale

This section is non-normative.

JSON-LD satisfies the following design goals:

Simplicity

No extra processors or software libraries are necessary to use JSON-LD in its most basic form. The language provides developers with a very easy learning curve. Developers not concerned with Linked Data only need to understand JSON, and know to include but ignore the @context property, to use the basic functionality in JSON-LD.

Compatibility

A JSON-LD document is always a valid JSON document. This ensures that all of the standard JSON libraries work seamlessly with JSON-LD documents.

Expressiveness

The syntax serializes labeled directed graphs. This ensures that almost every real world data model can be expressed.

Terseness

The JSON-LD syntax is very terse and human readable, requiring as little effort as possible from the developer.

Zero Edits, most of the time

JSON-LD ensures a smooth and simple transition from existing JSON-based systems. In many cases, zero edits to the JSON document and the addition of one line to the HTTP response should suffice (see \S 6.1 Interpreting JSON as JSON-LD). This allows organizations that have already deployed large JSON-based infrastructure to use JSON-LD's features in a way that is not disruptive to their day-to-day operations and is transparent to their current customers. However, there are times where mapping JSON to a graph representation is a complex undertaking. In these instances, rather than extending JSON-LD to support esoteric use cases, we chose not to support the use case. While Zero Edits is a design goal, it is not always possible without adding great complexity to the language. JSON-LD focuses on simplicity when possible.

Usable as RDF

JSON-LD is usable by developers as idiomatic JSON, with no need to understand RDF [RDF11-CONCEPTS]. JSON-LD is also usable as RDF, so people intending to use JSON-LD with RDF tools will find it can be used

like any other RDF syntax. Complete details of how JSON-LD relates to RDF are in section § 10. Relationship to RDF.

§ 1.6 Data Model Overview

This section is non-normative.

Generally speaking, the data model described by a <u>JSON-LD document</u> is a labeled, directed <u>graph</u>. The graph contains <u>nodes</u>, which are connected by directed-arcs. A node is either a <u>resource</u> with <u>properties</u>, or the data values of those properties including <u>strings</u>, <u>numbers</u>, <u>typed values</u> (like dates and times) and IRIs.

Within a directed graph, nodes are <u>resources</u>, and may be <u>unnamed</u>, i.e., not identified by an <u>IRI</u>; which are called <u>blank nodes</u>, and may be identified using a <u>blank node identifier</u>. These identifiers may be required to represent a fully connected graph using a tree structure, such as JSON, but otherwise have no intrinsic meaning. Literal values, such as <u>strings</u> and <u>numbers</u>, are also considered <u>resources</u>, and JSON-LD distinguishes between <u>node objects</u> and <u>value objects</u> to distinguish between the different kinds of <u>resource</u>.

This simple data model is incredibly flexible and powerful, capable of modeling almost any kind of data. For a deeper explanation of the data model, see section § 8. Data Model.

Developers who are familiar with Linked Data technologies will recognize the data model as the RDF Data Model. To dive deeper into how JSON-LD and RDF are related, see section § 10. Relationship to RDF.

At the surface level, a <u>JSON-LD document</u> is simply <u>JSON</u>, detailed in [<u>RFC8259</u>]. For the purpose of describing the core data structures, this is limited to <u>arrays</u>, <u>maps</u> (the parsed version of a <u>JSON Object</u>), <u>strings</u>, <u>numbers</u>, <u>booleans</u>, and <u>null</u>, called the <u>JSON-LD internal representation</u>. This allows surface syntaxes other than JSON to be manipulated using the same algorithms, when the syntax maps to equivalent core data structures.

NOTE

Although not discussed in this specification, parallel work using <u>YAML</u>
<u>Ain't Markup Language (YAML MARKUP) Version 1.2 [YAML]</u> and binary
representations such as <u>Concise Binary Object Representation (CBOR)</u>
[RFC7049] could be used to map into the <u>internal representation</u>, allowing the JSON-LD 1.1 API [JSON-LD11-API] to operate as if the source was a JSON document.

§ 1.7 Syntax Tokens and Keywords

This section is non-normative.

JSON-LD specifies a number of syntax tokens and $\underline{\text{keywords}}$ that are a core part of the language. A normative description of the $\underline{\text{keywords}}$ is given in § 9.16 Keywords.

i

The separator for JSON keys and values that use compact IRIs.

@base

Used to set the <u>base IRI</u> against which to resolve those <u>relative IRI</u> <u>references</u> which are otherwise interpreted relative to the document. This keyword is described in § 4.1.3 Base IRI.

@container

Used to set the default container type for a <u>term</u>. This keyword is described in the following sections:

- § 4.3 Value Ordering,
- § 4.6.1 Data Indexing,
- § 4.6.2 Language Indexing,
- § 4.6.3 Node Identifier Indexing,
- § 4.6.4 Node Type Indexing
- § 4.9 Named Graphs,
- § 4.9.3 Named Graph Indexing, and
- § 4.9.2 Named Graph Data Indexing

@context

Used to define the short-hand names that are used throughout a JSON-LD document. These short-hand names are called <u>terms</u> and help developers to express specific identifiers in a compact manner. The <u>@context</u> keyword

is described in detail in § 3.1 The Context.

@direction

Used to set the <u>base direction</u> of a <u>JSON-LD</u> value, which are not <u>typed</u> values (e.g. <u>strings</u>, or <u>language-tagged strings</u>). This keyword is described in § 4.2.4 String Internationalization.

@graph

Used to express a graph. This keyword is described in § 4.9 Named Graphs.

@id

Used to uniquely identify <u>node objects</u> that are being described in the document with <u>IRIs</u> or <u>blank node identifiers</u>. This keyword is described in § 3.3 <u>Node Identifiers</u>. A <u>node reference</u> is a <u>node object</u> containing only the <u>@id</u> property, which may represent a reference to a <u>node object</u> found elsewhere in the document.

@import

Used in a <u>context definition</u> to load an external context within which the containing <u>context definition</u> is merged. This can be useful to add JSON-LD 1.1 features to JSON-LD 1.0 contexts.

@included

Used in a top-level <u>node object</u> to define an <u>included block</u>, for including secondary node objects within another node object.

@index

Used to specify that a container is used to index information and that processing should continue deeper into a JSON data structure. This keyword is described in § 4.6.1 Data Indexing.

@json

Used as the <code>@type</code> value of a <u>JSON literal</u>. This keyword is described in § 4.2.2 JSON Literals.

@language

Used to specify the language for a particular string value or the default language of a JSON-LD document. This keyword is described in $\S 4.2.4$ String Internationalization.

@list

Used to express an ordered set of data. This keyword is described in § 4.3.1 Lists.

@nest

Used to define a <u>property</u> of a <u>node object</u> that groups together properties of that node, but is not an edge in the graph.

@none

Used as an index value in an index map, id map, language map, type map,

or elsewhere where a \underline{map} is used to index into other values, when the indexed node does not have the feature being indexed.

@prefix

With the value $\underline{\mathsf{true}}$, allows this $\underline{\mathsf{term}}$ to be used to construct a $\underline{\mathsf{compact}}$ $\underline{\mathsf{IRI}}$ when compacting.

@propagate

Used in a <u>context definition</u> to change the scope of that context. By default, it is <u>true</u>, meaning that contexts propagate across <u>node objects</u> (other than for <u>type-scoped contexts</u>, which default to <u>false</u>). Setting this to <u>false</u> causes term definitions created within that context to be removed when entering a new <u>node object</u>.

@protected

Used to prevent <u>term definitions</u> of a context to be overridden by other contexts. This keyword is described in § 4.1.11 <u>Protected Term</u> Definitions.

@reverse

Used to express reverse properties. This keyword is described in $\S 4.8$ Reverse Properties.

@set

Used to express an unordered set of data and to ensure that values are always represented as arrays. This keyword is described in § 4.3.2 Sets.

@type

Used to set the type of a <u>node</u> or the datatype of a <u>typed value</u>. This keyword is described further in § 3.5 Specifying the Type and § 4.2.1 Typed Values.

NOTE

The use of <code>@type</code> to define a type for both <u>node objects</u> and <u>value</u> <u>objects</u> addresses the basic need to type data, be it a literal value or a more complicated resource. Experts may find the overloaded use of the <code>@type</code> keyword for both purposes concerning, but should note that Web developer usage of this feature over multiple years has not resulted in its misuse due to the far less frequent use of <code>@type</code> to express typed literal values.

@value

Used to specify the data that is associated with a particular <u>property</u> in the graph. This keyword is described in § 4.2.4 String Internationalization and § 4.2.1 Typed Values.

@version

Used in a context definition to set the processing mode. New features

since <u>JSON-LD 1.0</u> [<u>JSON-LD10</u>] described in this specification are not available when processing mode has been explicitly set to json-ld-1.0.

NOTE

Within a <u>context definition</u> @version takes the specific value 1.1, not "json-ld-1.1", as a JSON-LD 1.0 processor may accept a string value for @version, but will reject a numeric value.

NOTE

The use of 1.1 for the value of @version is intended to cause a JSON-LD 1.0 processor to stop processing. Although it is clearly meant to be related to JSON-LD 1.1, it does not otherwise adhere to the requirements for Semantic Versioning.

@vocab

All keys, keywords, and values in JSON-LD are case-sensitive.

§ 2. Conformance

As well as sections marked as non-normative, all authoring guidelines, diagrams, examples, and notes in this specification are non-normative. Everything else in this specification is normative.

The key words *MAY*, *MUST*, *MUST NOT*, *RECOMMENDED*, *SHOULD*, and *SHOULD NOT* in this document are to be interpreted as described in <u>BCP 14</u> [<u>RFC2119</u>] [<u>RFC8174</u>] when, and only when, they appear in all capitals, as shown here.

A <u>JSON-LD</u> document complies with this specification if it follows the normative statements in appendix § 9. <u>JSON-LD</u> Grammar. JSON documents can be interpreted as JSON-LD by following the normative statements in § 6.1 <u>Interpreting JSON as JSON-LD</u>. For convenience, normative statements for documents are often phrased as statements on the properties of the document.

This specification makes use of the following namespace prefixes:

|--|

Prefix	IRI
dc11	http://purl.org/dc/elements/1.1/
dcterms	http://purl.org/dc/terms/
cred	https://w3id.org/credentials#
foaf	http://xmlns.com/foaf/0.1/
geojson	https://purl.org/geojson/vocab#
prov	http://www.w3.org/ns/prov#
i18n	https://www.w3.org/ns/i18n#
rdf	http://www.w3.org/1999/02/22-rdf-syntax-ns#
schema	http://schema.org/
skos	http://www.w3.org/2004/02/skos/core#
xsd	http://www.w3.org/2001/XMLSchema#

These are used within this document as part of a <u>compact IRI</u> as a shorthand for the resulting <u>IRI</u>, such as <u>dcterms:title</u> used to represent <u>http://purl.org/dc/terms/title</u>.

§ 3. Basic Concepts

This section is non-normative.

JSON [RFC8259] is a lightweight, language-independent data interchange format. It is easy to parse and easy to generate. However, it is difficult to integrate JSON from different sources as the data may contain keys that conflict with other data sources. Furthermore, JSON has no built-in support for hyperlinks, which are a fundamental building block on the Web. Let's start by looking at an example that we will be using for the rest of this section:

```
EXAMPLE 2: Sample JSON document

{
    "name": "Manu Sporny",
    "homepage": "http://manu.sporny.org/",
    "image": "http://manu.sporny.org/images/manu.png"
}
```

It's obvious to humans that the data is about a person whose name is "Manu

Sporny" and that the homepage property contains the URL of that person's homepage. A machine doesn't have such an intuitive understanding and sometimes, even for humans, it is difficult to resolve ambiguities in such representations. This problem can be solved by using unambiguous identifiers to denote the different concepts instead of tokens such as "name", "homepage", etc.

Linked Data, and the Web in general, uses <u>IRIs</u> (<u>Internationalized Resource Identifiers</u> as described in [<u>RFC3987</u>]) for unambiguous identification. The idea is to use <u>IRIs</u> to assign unambiguous identifiers to data that may be of use to other developers. It is useful for <u>terms</u>, like name and homepage, to expand to <u>IRIs</u> so that developers don't accidentally step on each other's terms. Furthermore, developers and machines are able to use this <u>IRI</u> (by using a web browser, for instance) to go to the term and get a definition of what the term means. This process is known as <u>IRI</u> dereferencing.

Leveraging the popular <u>schema.org vocabulary</u>, the example above could be unambiguously expressed as follows:

EXAMPLE 3: Sample JSON-LD document using full IRIs instead of terms Open in playground Expanded (Input) Statements Turtle (Result) { Input "http://schema.org/name": "Manu Sporny", "http://schema.org/url": { "@id": "http://manu.sporny.org/" ↑ The '@id' keyword means 'This value is an identifier that is an I }, "http://schema.org/image": { "@id": "http://manu.sporny.org/images/manu.png" } }

In the example above, every property is unambiguously identified by an IRI and all values representing IRIs are explicitly marked as such by the @id keyword. While this is a valid JSON-LD document that is very specific about its data, the document is also overly verbose and difficult to work with for human developers. To address this issue, JSON-LD introduces the notion of a context as described in the next section.

This section only covers the most basic features of JSON-LD. More advanced features, including <u>typed values</u>, <u>indexed values</u>, and <u>named graphs</u>, can be found in § 4. Advanced Concepts.

§ 3.1 The Context.

This section is non-normative.

When two people communicate with one another, the conversation takes place in a shared environment, typically called "the context of the conversation". This shared context allows the individuals to use shortcut terms, like the first name of a mutual friend, to communicate more quickly but without losing accuracy. A context in JSON-LD works in the same way. It allows two applications to use shortcut terms to communicate with one another more efficiently, but without losing accuracy.

Simply speaking, a <u>context</u> is used to map <u>terms</u> to <u>IRIs</u>. <u>Terms</u> are case sensitive and most valid <u>strings</u> that are not reserved JSON-LD <u>keywords</u> can be used as a <u>term</u>. Exceptions are the empty string "" and strings that have the form of a keyword (i.e., starting with "@" followed exclusively by one or more *ALPHA* characters (see [RFC5234])), which must not be used as terms. Strings that have the form of an <u>IRI</u> (e.g., containing a ":") should not be used as terms.

For the sample document in the previous section, a <u>context</u> would look something like this:

EXAMPLE 4: Context for the sample document in the previous section

```
{
                                                              Context
  "@context": {
    "name": "http://schema.org/name",
    ↑ This means that 'name' is shorthand for 'http://schema.org/name'
    "image": {
      "@id": "http://schema.org/image",
      ↑ This means that 'image' is shorthand for 'http://schema.org/ima
      "@type": "@id"
      ↑ This means that a string value associated with 'image'
        should be interpreted as an identifier that is an IRI
    },
    "homepage": {
      "@id": "http://schema.org/url",
      ↑ This means that 'homepage' is shorthand for 'http://schema.org/
      "@type": "@id"
      ↑ This means that a string value associated with 'homepage'
        should be interpreted as an identifier that is an IRI
    }
  }
}
```

As the <u>context</u> above shows, the value of a <u>term definition</u> can either be a simple string, mapping the term to an IRI, or a map.

A <u>context</u> is introduced using an <u>entry</u> with the key <u>@context</u> and may appear within a node object or a value object.

When an entry with a term key has a map value, the map is called an expanded term definition. The example above specifies that the values of image and homepage, if they are strings, are to be interpreted as IRIs.

Expanded term definitions also allow terms to be used for index maps and to specify whether array values are to be interpreted as sets or lists. Expanded term definitions may be defined using IRIs or compact IRIs as keys, which is mainly used to associate type or language information with an IRIs or compact IRI.

<u>Contexts</u> can either be directly embedded into the document (an <u>embedded context</u>) or be referenced using a URL. Assuming the context document in the previous example can be retrieved at https://json-ld.org/contexts
/person.jsonld, it can be referenced by adding a single line and allows a JSON-LD document to be expressed much more concisely as shown in the example below:

EXAMPLE 5: Referencing a JSON-LD context Compacted (Input) Expanded (Result) Statements Turtle Open in playground

Input

```
"@context": "https://json-ld.org/contexts/person.jsonld",
   "name": "Manu Sporny",
   "homepage": "http://manu.sporny.org/",
   "image": "http://manu.sporny.org/images/manu.png"
}
```

{

}

The referenced context not only specifies how the terms map to <u>IRIs</u> in the Schema.org vocabulary but also specifies that string values associated with the homepage and <u>image</u> property can be interpreted as an <u>IRI</u> ("@type": "@id", see § 3.2 IRIs for more details). This information allows developers to re-use each other's data without having to agree to how their data will interoperate on a site-by-site basis. External JSON-LD context documents may contain extra information located outside of the @context key, such as documentation about the <u>terms</u> declared in the document. Information contained outside of the @context value is ignored when the document is used as an external **JSON-LD context document**.

A remote context may also be referenced using a relative URL, which is resolved relative to the location of the document containing the reference. For example, if a document were located at http://example.org /document.jsonld and contained a relative reference to context.jsonld, the referenced context document would be found relative at http://example.org /context.jsonld.

```
EXAMPLE 6: Loading a relative context
{
   "@context": "context.jsonld",
   "name": "Manu Sporny",
   "homepage": "http://manu.sporny.org/",
   "image": "http://manu.sporny.org/images/manu.png"
```

NOTE

Resolution of relative references to context URLs also applies to remote context documents, as they may themselves contain references to other contexts.

JSON documents can be interpreted as JSON-LD without having to be modified by referencing a <u>context</u> via an <u>HTTP Link Header</u> as described in § 6.1 <u>Interpreting JSON as JSON-LD</u>. It is also possible to apply a custom context using the JSON-LD 1.1 API [JSON-LD11-API].

In <u>JSON-LD</u> documents, <u>contexts</u> may also be specified inline. This has the advantage that documents can be processed even in the absence of a connection to the Web. Ultimately, this is a modeling decision and different use cases may require different handling. See <u>Security Considerations</u> in § C. IANA Considerations for a discussion on using remote contexts.

```
EXAMPLE 7: In-line context definition
                                                  Open in playground
 Compacted (Input)
                Expanded (Result)
                                           Turtle
                                Statements
{
                                                                      Input
  "@context": {
    "name": "http://schema.org/name",
    "image": {
      "@id": "http://schema.org/image",
      "@type": "@id"
    },
    "homepage": {
      "@id": "http://schema.org/url",
      "@type": "@id"
    }
  },
  "name": "Manu Sporny",
  "homepage": "http://manu.sporny.org/",
  "image": "http://manu.sporny.org/images/manu.png"
}
```

This section only covers the most basic features of the JSON-LD Context. The Context can also be used to help interpret other more complex JSON data structures, such as <u>indexed values</u>, <u>ordered values</u>, and <u>nested properties</u>. More advanced features related to the JSON-LD Context are covered in § 4. Advanced Concepts.

§ 3.2 IRIs

This section is non-normative.

IRIs (Internationalized Resource Identifiers [RFC3987]) are fundamental to Linked Data as that is how most <u>nodes</u> and <u>properties</u> are identified. In JSON-LD, IRIs may be represented as an <u>IRI</u> reference. An <u>IRI</u> is defined in [RFC3987] as containing a *scheme* along with *path* and optional *query* and *fragment* segments. A <u>relative IRI</u> reference is an <u>IRI</u> that is relative to some other <u>IRI</u>. In JSON-LD, with exceptions that are as described below, all relative IRI references are resolved relative to the base IRI.

NOTE

As noted in § 1.1 How to Read this Document, IRIs can often be confused with URLs (<u>Uniform Resource Locators</u>), the primary distinction is that a URL *locates* a resource on the web, an <u>IRI</u> *identifies* a resource. While it is a good practice for resource identifiers to be dereferenceable, sometimes this is not practical. In particular, note the [<u>URN</u>] scheme for Uniform Resource Names, such as <u>UUID</u>. An example UUID is <u>urn:uuid:f81d4fae-7dec-11d0-a765-00a0c91e6bf6</u>.

NOTE

<u>Properties</u>, values of otype, and values of properties with a term definition that defines them as being relative to the vocabulary mapping, may have the form of a relative IRI reference, but are resolved using the vocabulary mapping, and not the base IRI.

A <u>string</u> is interpreted as an $\underline{\underline{IRI}}$ when it is the value of a <u>map entry</u> with the key <u>@id</u>:

```
EXAMPLE 8: Values of @id are interpreted as IRI
{
    ...
    "homepage": { "@id": "http://example.com/" }
    ...
}
```

Values that are interpreted as <u>IRIs</u>, can also be expressed as <u>relative IRI</u>

<u>references</u>. For example, assuming that the following document is located at http://example.com/about/, the <u>relative IRI reference</u> .../ would expand to http://example.com/ (for more information on where <u>relative IRI references</u> can be used, please refer to section § 9. JSON-LD Grammar).

```
EXAMPLE 9: IRIs can be relative

{
    ...
    "homepage": { "@id": "../" }
    ...
}
```

IRIs can be expressed directly in the key position like so:

```
EXAMPLE 10: IRI as a key
{
    ...
    "http://schema.org/name": "Manu Sporny",
    ...
}
```

In the example above, the key http://schema.org/name is interpreted as an IRI.

Term-to-<u>IRI</u> expansion occurs if the key matches a <u>term</u> defined within the active context:

JSON keys that do not expand to an <u>IRI</u>, such as status in the example above, are not Linked Data and thus ignored when processed.

If type <u>coercion</u> rules are specified in the <u>@context</u> for a particular <u>term</u> or property <u>IRI</u>, an <u>IRI</u> is generated:

In the example above, since the value http://manu.sporny.org/ is expressed as a JSON string, the type coercion rules will transform the value into an IRI when processing the data. See § 4.2.3 Type Coercion for more details about this feature.

In summary, IRIs can be expressed in a variety of different ways in JSON-LD:

- 1. <u>Map entries</u> that have a key mapping to a <u>term</u> in the <u>active context</u> expand to an <u>IRI</u> (only applies outside of the context definition).
- 2. An <u>IRI</u> is generated for the <u>string</u> value specified using <u>@id</u> or <u>@type</u>.
- 3. An <u>IRI</u> is generated for the <u>string</u> value of any key for which there are <u>coercion</u> rules that contain an <u>@type</u> key that is set to a value of <u>@id</u> or <u>@vocab</u>.

This section only covers the most basic features associated with IRIs in JSON-LD. More advanced features related to IRIs are covered in section $\S 4$. Advanced Concepts.

§ 3.3 Node Identifiers

This section is non-normative.

To be able to externally reference <u>nodes</u> in an <u>RDF graph</u>, it is important that <u>nodes</u> have an identifier. <u>IRIs</u> are a fundamental concept of Linked Data, for <u>nodes</u> to be truly linked, dereferencing the identifier should result in a representation of that <u>node</u>. This may allow an application to retrieve further information about a <u>node</u>.

In JSON-LD, a node is identified using the @id keyword:

The example above contains a <u>node object</u> identified by the <u>IRI</u> http://me.markus-lanthaler.com/.

This section only covers the most basic features associated with node identifiers in JSON-LD. More advanced features related to node identifiers are covered in section § 4. Advanced Concepts.

§ 3.4 Uses of JSON Objects

This section is non-normative.

As a syntax, JSON has only a limited number of syntactic elements:

- Numbers, which describe literal numeric values,
- <u>Strings</u>, which may describe literal string values, or be used as the keys in a JSON object.
- Boolean true and false, which describe literal boolean values,
- null, which describes the absence of a value,
- Arrays, which describe an ordered set of values of any type, and
- JSON objects, which provide a set of map entries, relating keys with

values.

The JSON-LD data model allows for a richer set of resources, based on the RDF data model. The data model is described more fully in § 8. Data Model. JSON-LD uses JSON objects to describe various resources, along with the relationships between these resources:

Node objects

Node objects are used to define nodes in the <u>linked data graph</u> which may have both incoming and outgoing edges. Node objects are principle structure for defining <u>resources</u> having <u>properties</u>. See § 9.2 <u>Node</u> Objects for the normative definition.

Value objects

Value objects are used for describing literal nodes in a <u>linked data graph</u> which may have only incoming edges. In JSON, some literal nodes may be described without the use of a <u>JSON object</u> (e.g., <u>numbers</u>, <u>strings</u>, and <u>boolean</u> values), but in the <u>expanded form</u>, all literal nodes are described using <u>value objects</u>. See § <u>4.2 Describing Values</u> for more information, and § 9.5 Value Objects for the normative definition.

List Objects and Set objects

<u>List Objects</u> are a special kind of JSON-LD <u>maps</u>, distinct from <u>node</u> <u>objects</u> and <u>value objects</u>, used to express ordered values by wrapping an <u>array</u> in a <u>map</u> under the key <u>@list</u>. <u>Set Objects</u> exist for uniformity, and are equivalent to the array value of the <u>@set</u> key. See <u>§ 4.3.1 Lists</u> and § 4.3.2 Sets for more detail.

Map Objects

JSON-LD uses various forms of $\underline{\text{maps}}$ as ways to more easily access values of a property.

Language Maps

Allows multiple values differing in their associated language to be indexed by <u>language tag</u>. See § 4.6.2 <u>Language Indexing</u> for more information, and § 9.8 <u>Language Maps</u> for the normative definition.

Index Maps

Allows multiple values ($\underline{node\ objects}$ or $\underline{value\ objects}$) to be indexed by an associated @index. See § 4.6.1 Data Indexing for more information, and § 9.9 Index Maps for the normative definition.

Id Maps

Allows multiple <u>node objects</u> to be indexed by an associated <u>@id</u>. See $\S 4.6.3 \text{ Node Identifier Indexing}$ for more information, and $\S 9.11 \text{ Id}$ Maps for the normative definition.

Type Maps

Allows multiple node objects to be indexed by an associated otype.

See § 4.6.4 Node Type Indexing for more information, and § 9.12 Type Maps for the normative definition.

Named Graph Indexing

Allows multiple <u>named graphs</u> to be indexed by an associated <u>graph</u> <u>name</u>. See § 4.9.3 <u>Named Graph Indexing</u> for more information.

Graph objects

A <u>graph object</u> is much like a <u>node object</u>, except that it defines a <u>named graph</u>. See § 4.9 <u>Named Graphs</u> for more information, and § 9.4 <u>Graph Objects</u> for the normative definition. A <u>node object</u> may also describe a <u>named graph</u>, in addition to other properties defined on the node. The notable difference is that a graph object only describes a named graph.

Context Definitions

A Context Definition uses the <u>JSON object</u> form, but is not itself data in a <u>linked data graph</u>. A Context Definition also may contain expanded term definitions, which are also represented using JSON objects. See § 3.1 The <u>Context</u>, § 4.1 Advanced Context Usage for more information, and § 9.15 <u>Context Definitions</u> for the normative definition.

§ 3.5 Specifying the Type

This section is non-normative.

In Linked Data, it is common to specify the type of a graph node; in many cases, this can be inferred based on the properties used within a given <u>node</u> <u>object</u>, or the property for which a node is a value. For example, in the schema.org vocabulary, the givenName property is associated with a Person. Therefore, one may reason that if a <u>node object</u> contains the property givenName, that the type is a Person; making this explicit with @type helps to clarify the association.

The type of a particular <u>node</u> can be specified using the <u>@type</u> <u>keyword</u>. In Linked Data, types are uniquely identified with an <u>IRI</u>.

EXAMPLE 14: Specifying the type for a node Open in playground Compacted (Input) **Expanded (Result)** Statements Turtle { Input "@context": { "givenName": "http://schema.org/givenName", "familyName": "http://schema.org/familyName" }, "@id": "http://me.markus-lanthaler.com/", "@type": "http://schema.org/Person", "givenName": "Markus", "familyName": "Lanthaler", }

A node can be assigned more than one type by using an <u>array</u>:

The value of a <a>@type key may also be a term defined in the active context:

EXAMPLE 16: Using a term to specify the type Compacted (Input) Expanded (Result) Statements Turtle Open in playground { "@context": { ... "Person": "http://schema.org/Person" }, "@id": "http://example.org/places#BrewEats", "@type": "Person", ... }

In addition to setting the type of nodes, <code>@type</code> can also be used to set the type of a value to create a <u>typed value</u>. This use of <code>@type</code> is similar to that used to define the type of a <u>node object</u>, but value objects are restricted to having just a single type. The use of <code>@type</code> to create typed values is discussed more fully in § 4.2.1 Typed Values.

Typed values can also be defined implicitly, by specifying <code>@type</code> in an expanded term definition. This is covered more fully in § 4.2.3 Type Coercion.

§ 4. Advanced Concepts

This section is non-normative.

JSON-LD has a number of features that provide functionality above and beyond the core functionality described above. JSON can be used to express data using such structures, and the features described in this section can be used to interpret a variety of different JSON structures as Linked Data. A JSON-LD processor will make use of provided and embedded contexts to interpret property values in a number of different idiomatic ways.

Describing values

One pattern in JSON is for the value of a property to be a string. Often times, this string actually represents some other typed value, for example an <u>IRI</u>, a date, or a string in some specific language. See § 4.2 <u>Describing</u> Values for details on how to describe such value typing.

Value ordering

In JSON, a property with an array value implies an implicit order; arrays in JSON-LD do not convey any ordering of the contained elements by

default, unless defined using embedded structures or through a context definition. See § 4.3 Value Ordering for a further discussion.

Property nesting

Another JSON idiom often found in APIs is to use an intermediate object to group together related properties of an object; in JSON-LD these are referred to as <u>nested properties</u> and are described in § 4.4 Nested Properties.

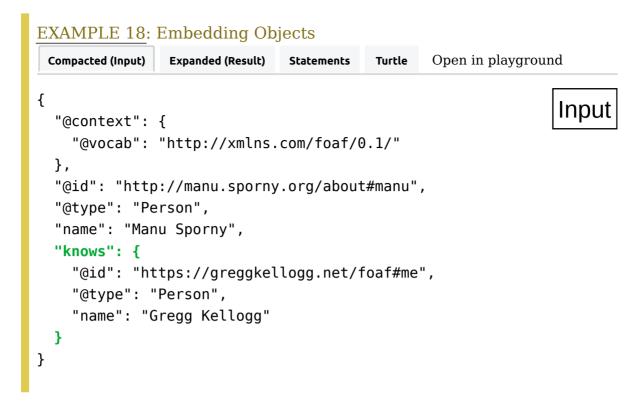
Referencing objects

Linked Data is all about describing the relationships between different resources. Sometimes these relationships are between resources defined in different documents described on the web, sometimes the resources are described within the same document.



In this case, a document residing at http://manu.sporny.org/about may contain the example above, and reference another document at https://greggkellogg.net/foaf which could include a similar representation.

A common idiom found in JSON usage is objects being specified as the value of other objects, called object embedding in JSON-LD; for example, a friend specified as an object value of a *Person*:



See § 4.5 Embedding details these relationships.

Indexed values

Another common idiom in JSON is to use an intermediate object to represent property values via indexing. JSON-LD allows data to be indexed in a number of different ways, as detailed in § 4.6 Indexed Values.

Reverse Properties

JSON-LD serializes directed <u>graphs</u>. That means that every <u>property</u> points from a <u>node</u> to another <u>node</u> or <u>value</u>. However, in some cases, it is desirable to serialize in the reverse direction, as detailed in <u>§ 4.8 Reverse</u> <u>Properties</u>.

The following sections describe such advanced functionality in more detail.

§ 4.1 Advanced Context Usage

This section is non-normative.

Section § 3.1 The Context introduced the basics of what makes JSON-LD work. This section expands on the basic principles of the <u>context</u> and demonstrates how more advanced use cases can be achieved using JSON-LD.

In general, contexts may be used any time a <u>map</u> is defined. The only time that one cannot express a context is as a direct child of another context

definition (other than as part of an <u>expanded term definition</u>). For example, a <u>JSON-LD document</u> may have the form of an <u>array</u> composed of one or more node objects, which use a context definition in each top-level node object:

```
EXAMPLE 19: Using multiple contexts
 Compacted (Input)
                                                Open in playground
                Expanded (Result)
                                         Turtle
                               Statements
[
                                                                    Input
  {
    "@context": "https://json-ld.org/contexts/person.jsonld",
    "name": "Manu Sporny",
    "homepage": "http://manu.sporny.org/",
    "depiction": "http://twitter.com/account/profile image/manusporny"
  }, {
    "@context": "https://json-ld.org/contexts/place.jsonld",
    "name": "The Empire State Building",
    "description": "The Empire State Building is a 102-story landmark i
    "geo": {
      "latitude": "40.75",
      "longitude": "73.98"
    }
  }
]
```

The outer array is standard for a document in <u>expanded document form</u> and <u>flattened document form</u>, and may be necessary when describing a disconnected graph, where nodes may not reference each other. In such cases, using a top-level <u>map</u> with a <u>@graph</u> property can be useful for saving the repetition of <u>@context</u>. See § 4.5 Embedding for more.

EXAMPLE 20: Describing disconnected nodes with @graph

```
Open in playground
 Compacted (Input)
                Expanded (Result)
                               Statements
                                         Turtle
{
                                                                    Input
  "@context": [
    "https://json-ld.org/contexts/person.jsonld",
    "https://json-ld.org/contexts/place.jsonld",
    {"title": "http://purl.org/dc/terms/title"}
  1,
  "@graph": [{
    "http://xmlns.com/foaf/0.1/name": "Manu Sporny",
    "homepage": "http://manu.sporny.org/",
    "depiction": "http://twitter.com/account/profile image/manusporny"
  }, {
    "title": "The Empire State Building",
    "description": "The Empire State Building is a 102-story landmark i
    "geo": {
      "latitude": "40.75",
      "longitude": "73.98"
    }
  }]
}
```

Duplicate context <u>terms</u> are overridden using a most-recently-defined-wins mechanism.

EXAMPLE 21: Embedded contexts within node objects

```
Open in playground
 Compacted (Input)
                Expanded (Result)
                                           Turtle
                                Statements
{
                                                                      Input
  "@context": {
    "name": "http://example.com/person#name",
    "details": "http://example.com/person#details"
  },
  "name": "Markus Lanthaler",
  "details": {
    "@context": {
      "name": "http://example.com/organization#name"
    "name": "Graz University of Technology"
  }
}
```

In the example above, the name <u>term</u> is overridden in the more deeply nested <u>details</u> structure, which uses its own <u>embedded context</u>. Note that this is rarely a good authoring practice and is typically used when working with legacy applications that depend on a specific structure of the <u>map</u>. If a <u>term</u> is redefined within a context, all previous rules associated with the previous definition are removed. If a <u>term</u> is redefined to <u>null</u>, the <u>term</u> is effectively removed from the list of terms defined in the active context.

Multiple contexts may be combined using an <u>array</u>, which is processed in order. The set of contexts defined within a specific <u>map</u> are referred to as <u>local contexts</u>. The <u>active context</u> refers to the accumulation of <u>local contexts</u> that are in scope at a specific point within the document. Setting a <u>local context</u> to <u>null</u> effectively resets the <u>active context</u> to an empty context, without <u>term definitions</u>, <u>default language</u>, or other things defined within previous contexts. The following example specifies an external context and then layers an embedded context on top of the external context:

In JSON-LD 1.1, there are other mechanisms for introducing contexts, including scoped contexts and imported contexts, and there are new ways of protecting term definitions, so there are cases where the last defined inline context is not necessarily one which defines the scope of terms. See § 4.1.8 Scoped Contexts, § 4.1.9 Context Propagation, § 4.1.10 Imported Contexts, and § 4.1.11 Protected Term Definitions for further information.

EXAMPLE 22: Combining external and local contexts Compacted (Input) Expanded (Result) Open in playground Statements Turtle { Input "@context": ["https://json-ld.org/contexts/person.jsonld", "pic": { "@id": "http://xmlns.com/foaf/0.1/depiction", "@type": "@id" } } "name": "Manu Sporny", "homepage": "http://manu.sporny.org/", "pic": "http://twitter.com/account/profile_image/manusporny" }

NOTE

When possible, the <u>context</u> definition should be put at the top of a JSON-LD document. This makes the document easier to read and might make streaming parsers more efficient. Documents that do not have the <u>context</u> at the top are still conformant JSON-LD.

NOTE

To avoid forward-compatibility issues, <u>terms</u> starting with an @ character followed exclusively by one or more *ALPHA* characters (see [RFC5234]) are to be avoided as they might be used as <u>keyword</u> in future versions of JSON-LD. Terms starting with an @ character that are not <u>JSON-LD 1.1</u> <u>keywords</u> are treated as any other term, i.e., they are ignored unless mapped to an <u>IRI</u>. Furthermore, the use of empty <u>terms</u> ("") is not allowed as not all programming languages are able to handle empty JSON keys.

§ 4.1.1 JSON-LD 1.1 Processing Mode

This section is non-normative.

New features defined in JSON-LD 1.1 are available unless the <u>processing</u> mode is set to <u>json-ld-1.0</u>. This may be set through an API option. The <u>processing mode</u> may be explicitly set to <u>json-ld-1.1</u> using the <u>@version entry</u> in a <u>context</u> set to the value 1.1 as a <u>number</u>, or through an API option. Explicitly setting the <u>processing mode</u> to <u>json-ld-1.1</u> will prohibit JSON-LD 1.0 processors from incorrectly processing a JSON-LD 1.1 document.

```
EXAMPLE 23: Setting @version in context
{
    "@context": {
        "@version": 1.1,
        ...
    },
    ...
}
```

The first context encountered when processing a document which contains Qversion determines the processing mode, unless it is defined explicitly

through an API option. This means that if "@version": 1.1 is encountered after processing a context without @version, the former will be interpreted as having had "@version": 1.1 defined within it.

NOTE

Setting the <u>processing mode</u> explicitly to <u>json-ld-1.1</u> is *RECOMMENDED* to prevent a <u>JSON-LD 1.0</u> processor from incorrectly processing a JSON-LD 1.1 document and producing different results.

§ 4.1.2 Default Vocabulary

This section is non-normative.

At times, all properties and types may come from the same vocabulary. JSON-LD's @vocab keyword allows an author to set a common prefix which is used as the <u>vocabulary mapping</u> and is used for all properties and types that do not match a <u>term</u> and are neither an <u>IRI</u> nor a <u>compact IRI</u> (i.e., they do not contain a colon).

If @vocab is used but certain keys in an <u>map</u> should not be expanded using the vocabulary <u>IRI</u>, a <u>term</u> can be explicitly set to <u>null</u> in the <u>context</u>. For instance, in the example below the <u>databaseId</u> <u>entry</u> would not expand to an <u>IRI</u> causing the property to be dropped when expanding.

EXAMPLE 25: Using the null keyword to ignore data

```
Compacted (Input)
                 Expanded (Result)
                                 Statements
                                            Turtle
                                                   Open in playground
{
                                                                        Input
  "@context": {
     "@vocab": "http://example.com/vocab/",
     "databaseId": null
  },
  "@id": "http://example.org/places#BrewEats",
  "@type": "Restaurant",
  "name": "Brew Eats",
  "databaseId": "23987520"
}
```

Since JSON-LD 1.1, the <u>vocabulary mapping</u> in a <u>local context</u> can be set to the a <u>relative IRI</u> reference, which is concatenated to any <u>vocabulary mapping</u> in the <u>active context</u> (see § 4.1.4 <u>Using the Document Base for the Default Vocabulary for how this applies if there is no <u>vocabulary mapping</u> in the active context).</u>

The following example illustrates the affect of expanding a property using a relative <u>IRI</u> reference, which is shown in the Expanded (Result) tab below.

EXAMPLE 26: Using a default vocabulary relative to a previous default vocabulary

```
Open in playground
 Compacted (Input)
                 Expanded (Result)
                                 Statements
                                            Turtle
{
                                                                        Input
  "@context": [{
    "@vocab": "http://example.com/"
  }, {
    "@version": 1.1,
    "@vocab": "vocab/"
  "@id": "http://example.org/places#BrewEats",
  "@type": "Restaurant",
  "name": "Brew Eats"
}
```

NOTE

The grammar for <code>@vocab</code>, as defined in § 9.15 Context Definitions allows the value to be a term or compact IRI. Note that terms used in the value of <code>@vocab</code> must be in scope at the time the context is introduced, otherwise there would be a circular dependency between <code>@vocab</code> and other terms defined in the same context.

§ 4.1.3 Base IRI

This section is non-normative.

JSON-LD allows \underline{IRIs} to be specified in a relative form which is resolved against the document base according $\underline{section 5.1 Establishing a Base URI}$ of $\underline{[RFC3986]}$. The $\underline{base \ IRI}$ may be explicitly set with a $\underline{context}$ using the @base keyword.

For example, if a JSON-LD document was retrieved from http://example.com/document.jsonld, relative IRI references would resolve against that IRI.

```
EXAMPLE 27: Use a relative IRI reference as node identifier

{
    "@context": {
        "label": "http://www.w3.org/2000/01/rdf-schema#label"
    },
    "@id": "",
    "label": "Just a simple document"
}
```

This document uses an empty <code>@id</code>, which resolves to the document base. However, if the document is moved to a different location, the <code>IRI</code> would change. To prevent this without having to use an <code>IRI</code>, a <code>context</code> may define an <code>@base</code> mapping, to overwrite the base <code>IRI</code> for the document.

EXAMPLE 28: Setting the document base in a document

Setting @base to <u>null</u> will prevent <u>relative IRI</u> references from being expanded to IRIs.

Please note that the @base will be ignored if used in external contexts.

§ 4.1.4 Using the Document Base for the Default Vocabulary

This section is non-normative.

In some cases, vocabulary terms are defined directly within the document itself, rather than in an external vocabulary. Since JSON-LD 1.1, the vocabulary mapping in a local context can be set to a relative IRI reference, which is, if there is no vocabulary mapping in scope, resolved against the base IRI. This causes terms which are expanded relative to the vocabulary, such as the keys of node objects, to be based on the base IRI to create IRIs.

Input

EXAMPLE 29: Using "#" as the vocabulary mapping

```
"@context": {
    "@version": 1.1,
    "@base": "http://example/document",
    "@vocab": "#"
},
    "@id": "http://example.org/places#BrewEats",
    "@type": "Restaurant",
    "name": "Brew Eats"
    ...
}
```

If this document were located at http://example/document, it would expand as follows:

§ 4.1.5 Compact IRIs

This section is non-normative.

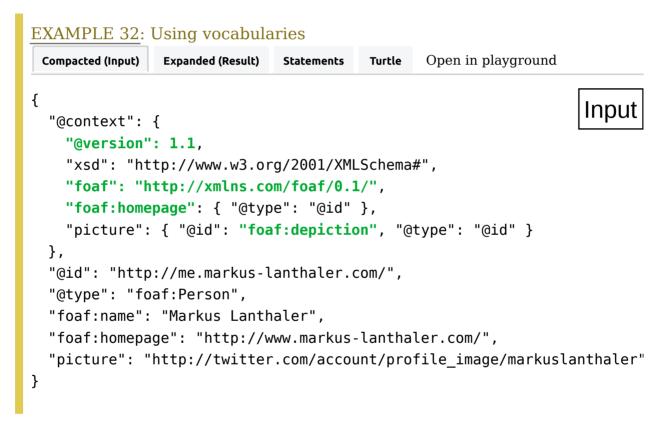
A <u>compact IRI</u> is a way of expressing an <u>IRI</u> using a <u>prefix</u> and <u>suffix</u> separated by a colon (:). The <u>prefix</u> is a <u>term</u> taken from the <u>active context</u> and is a short string identifying a particular <u>IRI</u> in a JSON-LD document. For example, the prefix foaf may be used as a shorthand for the Friend-of-a-Friend vocabulary, which is identified using the <u>IRI</u> http://xmlns.com/foaf/0.1/. A developer may append any of the FOAF vocabulary terms to the end of the prefix to specify a short-hand version of the <u>IRI</u> for the vocabulary term. For example, foaf:name would be expanded to the <u>IRI</u> http://xmlns.com/foaf/0.1/name.

In the example above, foaf:name expands to the <u>IRI</u> http://xmlns.com/foaf/0.1/name and foaf:Person expands to http://xmlns.com/foaf/0.1

/Person.

<u>Prefixes</u> are expanded when the form of the value is a <u>compact IRI</u> represented as a <u>prefix:suffix</u> combination, the <u>prefix</u> matches a <u>term</u> defined within the <u>active context</u>, and the <u>suffix</u> does not begin with two slashes (//). The <u>compact IRI</u> is expanded by concatenating the <u>IRI</u> mapped to the <u>prefix</u> to the (possibly empty) <u>suffix</u>. If the <u>prefix</u> is not defined in the <u>active context</u>, or the suffix begins with two slashes (such as in http://example.com), the value is interpreted as <u>IRI</u> instead. If the prefix is an underscore (), the value is interpreted as <u>blank node identifier</u> instead.

It's also possible to use compact IRIs within the context as shown in the following example:



When operating explicitly with the <u>processing mode</u> for <u>JSON-LD 1.0</u> compatibility, terms may be chosen as <u>compact IRI</u> prefixes when compacting only if a <u>simple term definition</u> is used where the value ends with a URI <u>gendelim</u> character (e.g., /, # and others, see [RFC3986]).

In JSON-LD 1.1, terms may be chosen as <u>compact IRI</u> prefixes when compacting only if a <u>simple term definition</u> is used where the value ends with a URI <u>gen-delim</u> character, or if their <u>expanded term definition</u> contains a <u>@prefix entry</u> with the value <u>true</u>.

NOTE

The term selection behavior for 1.0 processors was changed as a result of an errata against <u>JSON-LD 1.0</u> reported <u>here</u>. This does not affect the behavior of processing existing JSON-LD documents, but creates a slight change when compacting documents using <u>Compact IRIs</u>.

The behavior when compacting can be illustrated by considering the following input document in expanded form:

EXAMPLE 33: Expanded document used to illustrate compact IRI creation

```
[{
    "http://example.com/vocab/property": [{"@value": "property"}
    "http://example.com/vocab/propertyOne": [{"@value": "property
}]
```

Using the following context in the 1.0 <u>processing mode</u> will now select the term *vocab* rather than *property*, even though the <u>IRI</u> associated with *property* captures more of the original <u>IRI</u>.

Compacting using the previous context with the above expanded input document results in the following compacted result:

EXAMPLE 35: Compact IRI generation term selection (1.0)

```
Compacted (Result) Statements Turtle Open in playground

{
    "@context": {
        "vocab": "http://example.com/vocab/",
        "property": "http://example.com/vocab/property"
    },
    "property": "property",
    "vocab:propertyOne": "propertyOne"
}
```

In the original [JSON-LD10], the term selection algorithm would have selected *property*, creating the Compact IRI property:One. The original behavior can be made explicit using <code>@prefix</code>:

```
EXAMPLE 36: Compact IRI generation context (1.1)

{
    "@context": {
        "@version": 1.1,
        "vocab": "http://example.com/vocab/",
        "property": {
            "@id": "http://example.com/vocab/property",
            "@prefix": true
        }
    }
}
```

EXAMPLE 37: Compact IRI generation term selection (1.1)

```
Open in playground
 Compacted (Input)
                 Statements
                            Turtle
{
                                                                       Input
  "@context": {
    "@version": 1.1,
    "vocab": "http://example.com/vocab/",
    "property": {
       "@id": "http://example.com/vocab/property",
      "@prefix": true
    }
  },
  "property": "property",
  "property:One": "propertyOne"
}
```

In this case, the *property* term would not normally be usable as a prefix, both because it is defined with an <u>expanded term definition</u>, and because its <u>@id</u> does not end in a <u>gen-delim</u> character. Adding <u>"@prefix"</u>: true allows it to be used as the prefix portion of the <u>compact IRI</u> property:One.

§ 4.1.6 Aliasing Keywords

This section is non-normative.

Each of the JSON-LD <u>keywords</u>, except for <u>@context</u>, may be aliased to application-specific keywords. This feature allows legacy JSON content to be utilized by JSON-LD by re-using JSON keys that already exist in legacy documents. This feature also allows developers to design domain-specific implementations using only the JSON-LD context.

EXAMPLE 38: Aliasing keywords Compacted (Input) **Expanded (Result) Statements** Turtle Open in playground { Input "@context": { "url": "@id", "a": "@type", "name": "http://xmlns.com/foaf/0.1/name" }, "url": "http://example.com/about#gregg", "a": "http://xmlns.com/foaf/0.1/Person", "name": "Gregg Kellogg" }

In the example above, the @id and @type keywords have been given the aliases **url** and **a**, respectively.

Other than for <code>@type</code>, properties of <code>expanded term definitions</code> where the term is a <code>keyword</code> result in an error. Unless the processing mode is set to <code>json-ld-1.0</code>, there is also an exception for <code>@type</code>; see § 4.3.3 Using <code>@set with @type</code> for further details and usage examples.

Unless the processing mode is set to json-ld-1.0, aliases of <u>keywords</u> are either <u>simple term definitions</u>, where the value is a <u>keyword</u>, or a <u>expanded term definitions</u> with an <u>@id entry</u> and optionally an <u>@protected entry</u>; no other entries are allowed. There is also an exception for aliases of <u>@type</u>, as indicated above. See <u>§ 4.1.11 Protected Term Definitions</u> for further details of using <u>@protected</u>.

Since keywords cannot be redefined, they can also not be aliased to other keywords.

NOTE

Aliased keywords may not be used within a context, itself.

See § 9.16 Keywords for a normative definition of all keywords.

\S 4.1.7 <u>IRI</u> Expansion within a Context

This section is non-normative.

In general, normal <u>IRI</u> expansion rules apply anywhere an <u>IRI</u> is expected (see § 3.2 IRIs). Within a <u>context</u> definition, this can mean that terms defined within the context may also be used within that context as long as there are no circular dependencies. For example, it is common to use the xsd namespace when defining typed values:

```
EXAMPLE 39: IRI expansion within a context

{
    "@context": {
        "xsd": "http://www.w3.org/2001/XMLSchema#",
        "name": "http://xmlns.com/foaf/0.1/name",
        "age": {
            "@id": "http://xmlns.com/foaf/0.1/age",
            "@type": "xsd:integer"
        },
        "homepage": {
            "@id": "http://xmlns.com/foaf/0.1/homepage",
            "@type": "@id"
        }
    },
    ....
}
```

In this example, the xsd $\underline{\text{term}}$ is defined and used as a $\underline{\text{prefix}}$ for the $\underline{\text{otype}}$ coercion of the age property.

Terms may also be used when defining the <u>IRI</u> of another <u>term</u>:

EXAMPLE 40: Using a term to define the IRI of another term within a context { "@context": { "foaf": "http://xmlns.com/foaf/0.1/", "xsd": "http://www.w3.org/2001/XMLSchema#", "name": "foaf:name", "age": { "@id": "foaf:age", "@type": "xsd:integer" }, "homepage": { "@id": "foaf:homepage", "@type": "@id" } }, }

Compact IRIs and IRIs may be used on the left-hand side of a term definition.

```
EXAMPLE 41: Using a compact IRI as a term

{
    "@context": {
        "foaf": "http://xmlns.com/foaf/0.1/",
        "xsd": "http://www.w3.org/2001/XMLSchema#",
        "name": "foaf:name",
        "foaf:age": {
            "@id": "http://xmlns.com/foaf/0.1/age",
            "@type": "xsd:integer"
        },
        "foaf:homepage": {
            "@type": "@id"
        }
    },
    ....
}
```

In this example, the <u>compact IRI</u> form is used in two different ways. In the first approach, <u>foaf:age</u> declares both the <u>IRI</u> for the <u>term</u> (using short-form) as well as the <u>@type</u> associated with the <u>term</u>. In the second approach, only the <u>@type</u> associated with the <u>term</u> is specified. The full <u>IRI</u> for <u>foaf:homepage</u>

is determined by looking up the foaf prefix in the context.

If a <u>compact IRI</u> is used as a <u>term</u>, it must expand to the value that <u>compact IRI</u> would have on its own when expanded. This represents a change to the original 1.0 algorithm to prevent terms from expanding to a different <u>IRI</u>, which could lead to undesired results.

EXAMPLE 42: Illegal Aliasing of a compact IRI to a different IRI { "@context": { "foaf": "http://xmlns.com/foaf/0.1/", "xsd": "http://www.w3.org/2001/XMLSchema#", "name": "foaf:name", "foaf:age": { "@id": "http://xmlns.com/foaf/0.1/age", "@type": "xsd:integer" }, "foaf:homepage": { "@id": "http://schema.org/url", "@type": "@id" } }, }

IRIs may also be used in the key position in a context:

EXAMPLE 43: Associating context definitions with IRIs

```
{
   "@context": {
      "foaf": "http://xmlns.com/foaf/0.1/",
      "xsd": "http://www.w3.org/2001/XMLSchema#",
      "name": "foaf:name",
      "foaf:age": {
            "@id": "http://xmlns.com/foaf/0.1/age",
            "@type": "xsd:integer"
      },
      "http://xmlns.com/foaf/0.1/homepage": {
            "@type": "@id"
      }
   },
   ...
}
```

In order for the <u>IRI</u> to match above, the <u>IRI</u> needs to be used in the <u>JSON-LD</u> <u>document</u>. Also note that foaf:homepage will not use the { "@type": "@id" } declaration because foaf:homepage is not the same as http://xmlns.com/foaf/0.1/homepage. That is, <u>terms</u> are looked up in a <u>context</u> using direct string comparison before the <u>prefix</u> lookup mechanism is applied.

⚠ Warning

Neither an <u>IRI reference</u> nor a <u>compact IRI</u> may expand to some other unrelated <u>IRI</u>. This represents a change to the original 1.0 algorithm which allowed this behavior but discouraged it.

The only other exception for using terms in the <u>context</u> is that circular definitions are not allowed. That is, a definition of *term1* cannot depend on the definition of *term2* if *term2* also depends on *term1*. For example, the following <u>context</u> definition is illegal:

EXAMPLE 44: Illegal circular definition of terms within a context { "@context": { "term1": "term2:foo", "term2": "term1:bar" }, ... }

§ 4.1.8 Scoped Contexts

This section is non-normative.

An <u>expanded term definition</u> can include a <u>@context</u> property, which defines a <u>context</u> (a <u>scoped context</u>) for <u>values</u> of properties defined using that <u>term</u>. When used for a <u>property</u>, this is called a <u>property-scoped context</u>. This allows values to use <u>term definitions</u>, the <u>base IRI</u>, <u>vocabulary mappings</u> or the <u>default language</u> which are different from the <u>node object</u> they are contained in, as if the <u>context</u> was specified within the value itself.

```
EXAMPLE 45: Defining an @context within a term definition
 Compacted (Input)
                Expanded (Result)
                                          Turtle
                                                 Open in playground
                               Statements
{
  "@context": {
    "@version": 1.1,
    "name": "http://schema.org/name",
    "interest": {
      "@id": "http://xmlns.com/foaf/0.1/interest",
      "@context": {"@vocab": "http://xmlns.com/foaf/0.1/"}
    }
  },
  "name": "Manu Sporny",
  "interest": {
    "@id": "https://www.w3.org/TR/json-ld11/",
    "name": "JSON-LD",
    "topic": "Linking Data"
  }
}
```

In this case, the social profile is defined using the schema.org vocabulary, but

interest is imported from FOAF, and is used to define a node describing one of Manu's interests where those <u>properties</u> now come from the FOAF vocabulary.

Expanding this document, uses a combination of terms defined in the outer context, and those defined specifically for that term in a <u>property-scoped</u> context.

Scoping can also be performed using a term used as a value of @type:

EXAMPLE 46: Defining an @context within a term definition used on @type Open in playground Compacted (Input) **Expanded (Result)** Statements Turtle { Input "@context": { "@version": 1.1, "name": "http://schema.org/name", "interest": "http://xmlns.com/foaf/0.1/interest", "Person": "http://schema.org/Person", "Document": { "@id": "http://xmlns.com/foaf/0.1/Document", "@context": {"@vocab": "http://xmlns.com/foaf/0.1/"} } }, "@type": "Person", "name": "Manu Sporny", "interest": { "@id": "https://www.w3.org/TR/json-ld11/", "@type": "Document", "name": "JSON-LD", "topic": "Linking Data" } }

Scoping on <code>@type</code> is useful when common properties are used to relate things of different types, where the vocabularies in use within different entities calls for different context scoping. For example, <code>hasPart/partOf</code> may be common terms used in a document, but mean different things depending on the context. A <code>type-scoped context</code> is only in effect for the <code>node object</code> on which the type is used; the previous in-scope <code>contexts</code> are placed back into effect when traversing into another <code>node object</code>. As described further in § 4.1.9 Context Propagation, this may be controlled using the <code>@propagate</code> keyword.

NOTE

Any <u>property-scoped</u> or local <u>contexts</u> that were introduced in the <u>node</u> object would still be in effect when traversing into another node object.

When expanding, each value of <code>@type</code> is considered (ordering them lexicographically) where that value is also a <u>term</u> in the <u>active context</u> having its own <u>type-scoped context</u>. If so, that the <u>scoped context</u> is applied to the active context.

NOTE

The values of <code>@type</code> are unordered, so if multiple types are listed, the order that <code>type-scoped contexts</code> are applied is based on lexicographical ordering.

For example, consider the following semantically equivalent examples. The first example, shows how properties and types can define their own scoped contexts, which are included when expanding.

EXAMPLE 47: Expansion using embedded and scoped contexts

```
{
  "@context": {
    "@version": 1.1,
    "@vocab": "http://example.com/vocab/",
    "property": {
      "@id": "http://example.com/vocab/property",
      "@context": {
        "term1": "http://example.com/vocab/term1"
         ↑ Scoped context for "property" defines term1
      }
    },
    "Type1": {
      "@id": "http://example.com/vocab/Type1",
      "@context": {
        "term3": "http://example.com/vocab/term3"
         ↑ Scoped context for "Type1" defines term3
      }
    },
    "Type2": {
      "@id": "http://example.com/vocab/Type2",
      "@context": {
        "term4": "http://example.com/vocab/term4"
         ↑ Scoped context for "Type2" defines term4
      }
    }
  },
  "property": {
    "@context": {
      "term2": "http://example.com/vocab/term2"
         ↑ Embedded context defines term2
    },
    "@type": ["Type2", "Type1"],
    "term1": "a",
    "term2": "b",
    "term3": "c",
    "term4": "d"
  }
}
```

Contexts are processed depending on how they are defined. A <u>property-scoped context</u> is processed first, followed by any <u>embedded context</u>, followed lastly by the type-scoped contexts, in the appropriate order. The

previous example is logically equivalent to the following:

```
EXAMPLE 48: Expansion using embedded and scoped contexts
(embedding equivalent)
   "@context": {
     "@vocab": "http://example.com/vocab/",
     "property": "http://example.com/vocab/property",
     "Type1": "http://example.com/vocab/Type1",
     "Type2": "http://example.com/vocab/Type2"
   },
   "property": {
     "@context": [{
         "term1": "http://example.com/vocab/term1"
          ↑ Previously scoped context for "property" defines term1
       }, {
         "term2": "http://example.com/vocab/term2"
          ↑ Embedded context defines term2
       }, {
         "term3": "http://example.com/vocab/term3"
          ↑ Previously scoped context for "Type1" defines term3
       }, {
       "term4": "http://example.com/vocab/term4"
          ↑ Previously scoped context for "Type2" defines term4
     }],
     "@type": ["Type2", "Type1"],
     "term1": "a",
     "term2": "b",
     "term3": "c",
     "term4": "d"
  }
}
```

NOTE

If a <u>term</u> defines a <u>scoped context</u>, and then that term is later redefined, the association of the context defined in the earlier <u>expanded term</u> <u>definition</u> is lost within the scope of that redefinition. This is consistent with <u>term definitions</u> of a term overriding previous term definitions from earlier less deeply nested definitions, as discussed in § 4.1 Advanced Context Usage.

NOTE

Scoped Contexts are a new feature in JSON-LD 1.1.

§ 4.1.9 Context Propagation

This section is non-normative.

Once introduced, <u>contexts</u> remain in effect until a subsequent <u>context</u> removes it by setting <u>@context</u> to <u>null</u>, or by redefining terms, with the exception of <u>type-scoped contexts</u>, which limit the effect of that context until the next <u>node object</u> is entered. This behavior can be changed using the <u>@propagate</u> keyword.

The following example illustrates how terms defined in a context with opropagate set to false are effectively removed when descending into new node object.

```
EXAMPLE 49: Marking a context to not propagate
 Compacted (Input)
                Expanded (Result)
                                                 Open in playground
                               Statements
                                          Turtle
{
  "@context": {
    "@version": 1.1,
    "term": {
      "@id": "http://example.org/original",
      "@context": {
        "@propagate": false,
         ↑ Scoped context only lasts in one node-object
        "term": "http://example.org/non-propagated-term"
      }
    }
  },
  "term": {
   ↑ This term is the original
    "term": {
     ↑ This term is from the scoped context
      "term": "This term is from the first context"
       ↑ This term is the original again
    }
  }
}
```

NOTE

Contexts included within an array must all have the same value for <code>@propagate</code> due to the way that rollback is defined in <u>JSON-LD 1.1</u> Processing Algorithms and API.

§ 4.1.10 Imported Contexts

This section is non-normative.

JSON-LD 1.0 included mechanisms for modifying the <u>context</u> that is in effect. This included the capability to load and process a remote <u>context</u> and then apply further changes to it via new <u>contexts</u>.

However, with the introduction of JSON-LD 1.1, it is also desirable to be able to load a remote <u>context</u>, in particular an existing JSON-LD 1.0 <u>context</u>, and apply JSON-LD 1.1 features to it prior to processing.

By using the <code>@import</code> keyword in a <code>context</code>, another remote <code>context</code>, referred to as an imported <code>context</code>, can be loaded and modified prior to processing. The modifications are expressed in the <code>context</code> that includes the <code>@import</code> keyword, referred to as the wrapping <code>context</code>. Once an imported <code>context</code> is loaded, the contents of the wrapping <code>context</code> are merged into it prior to processing. The merge operation will cause each key-value pair in the wrapping <code>context</code> to be added to the loaded imported <code>context</code>, with the wrapping <code>context</code> key-value pairs taking precedence.

By enabling existing <u>contexts</u> to be reused and edited inline prior to processing, context-wide keywords can be applied to adjust all term definitions in the imported <u>context</u>. Similarly, term definitions can be replaced prior to processing, enabling adjustments that, for instance, ensure term definitions match previously protected terms or that they include additional type coercion information.

The following examples illustrate how @import can be used to express a <u>type-scoped context</u> that loads an imported <u>context</u> and sets @propagate to true, as a technique for making other similar modifications.

Suppose there was a <u>context</u> that could be referenced remotely via the URL https://json-ld.org/contexts/remote-context.jsonld:

EXAMPLE 50: A remote context to be imported in a type-scoped context { "@context": { "Type1": "http://example.com/vocab/Type1", "Type2": "http://example.com/vocab/Type2", "term1": "http://example.com/vocab#term1", "term2": "http://example.com/vocab#term2", ... } }

A wrapping context could be used to source it and modify it:

The effect would be the same as if the entire imported <u>context</u> had been copied into the type-scoped context:

<u>EXAMPLE 52</u>: Result of sourcing a context in a type-scoped context and setting it to propagate

```
{
  "@context": {
    "@version": 1.1,
    "MyType": {
      "@id": "http://example.com/vocab#MyType",
      "@context": {
        "@version": 1.1,
        "Type1": "http://example.com/vocab/Type1",
        "Type2": "http://example.com/vocab/Type2",
        "term1": "http://example.com/vocab#term1",
        "term2": "http://example.com/vocab#term2",
        "@propagate": true
      }
    }
 }
}
```

Similarly, the wrapping <u>context</u> may replace term definitions or set other context-wide keywords that may affect how the imported <u>context</u> term definitions will be processed:

Again, the effect would be the same as if the entire imported <u>context</u> had been copied into the <u>context</u>:

EXAMPLE 54: Result of sourcing a context to modify @vocab and a term definition

```
"@context": {
    "@version": 1.1,
    "Type1": "http://example.com/vocab/Type1",
    "Type2": "http://example.com/vocab/Type2",
    "term1": {
        "@id": "http://example.org/vocab#term1",
            "@type": "http://www.w3.org/2001/XMLSchema#integer"
    },
        ↑ Note term1 has been replaced prior to processing
    "term2": "http://example.com/vocab#term2",
        ...,
    "@vocab": "http://example.org/vocab#"
}
```

The result of loading imported <u>contexts</u> must be <u>context definition</u>, not an <u>IRI</u> or an <u>array</u>. Additionally, the imported context cannot include an @import entry.

§ 4.1.11 Protected Term Definitions

This section is non-normative.

JSON-LD is used in many specifications as the specified data format. However, there is also a desire to allow some JSON-LD contents to be processed as plain JSON, without using any of the JSON-LD algorithms. Because JSON-LD is very flexible, some terms from the original format may be locally overridden through the use of embedded contexts, and take a different meaning for JSON-LD based implementations. On the other hand, "plain JSON" implementations may not be able to interpret these embedded contexts, and hence will still interpret those terms with their original meaning. To prevent this divergence of interpretation, JSON-LD 1.1 allows term definitions to be protected.

A **protected term definition** is a term definition with an <u>entry</u> <u>@protected</u> set to <u>true</u>. It generally prevents further contexts from overriding this term definition, either through a new definition of the same term, or through clearing the context with "@context": null. Such attempts will raise an error

and abort the processing (except in some specific situations described below).

EXAMPLE 55: A protected term definition can generally not be overridden

```
"@context": [
    {
      "@version": 1.1,
      "Person": "http://xmlns.com/foaf/0.1/Person",
      "knows": "http://xmlns.com/foaf/0.1/knows",
      "name": {
        "@id": "http://xmlns.com/foaf/0.1/name",
        "@protected": true
      }
    },
      - this attempt will fail with an error
      "name": "http://schema.org/name"
    }
  ],
  "@type": "Person",
  "name": "Manu Sporny",
  "knows": {
    "@context": [
      - this attempt would also fail with an error
      null,
      "http://schema.org/"
    "name": "Gregg Kellogg"
  }
}
```

When all or most term definitions of a context need to be protected, it is possible to add an entry @protected set to true to the context itself. It has the same effect as protecting each of its term definitions individually. Exceptions can be made by adding an entry @protected set to false in some term definitions.

EXAMPLE 56: A protected @context with an exception

```
Compacted (Input)
                Expanded (Result)
                               Statements
                                          Turtle
                                                 Open in playground
{
                                                                     Input
  "@context": [
    {
      "@version": 1.1,
      "@protected": true,
      "name": "http://schema.org/name",
      "member": "http://schema.org/member",
      "Person": {
        "@id": "http://schema.org/Person",
        "@protected": false
      }
    }
  ],
  "name": "Digital Bazaar",
  "member": {
    "@context": {
      - name *is* protected, so the following would fail with an error
          "name": "http://xmlns.com/foaf/0.1/Person",
      - Person is *not* protected, and can be overridden
      "Person": "http://xmlns.com/foaf/0.1/Person"
    },
    "@type": "Person",
    "name": "Manu Sporny"
  }
}
```

While protected terms can in general not be overridden, there are two exceptions to this rule. The first exception is that a context is allowed to redefine a protected term if the new definition is identical to the protected term definition (modulo the <code>@protected</code> flag). The rationale is that the new definition does not violate the protection, as it does not change the semantics of the protected term. This is useful for widespread term definitions, such as aliasing <code>@type</code> to <code>type</code>, which may occur (including in a protected form) in several contexts.

EXAMPLE 57: Overriding permitted if both definitions are identical

```
Original
         Expanded
                   Statements
                             Turtle
                                    Open in playground
{
  "@context": [
    {
      "@version": 1.1,
      "@protected": true,
      "id": "@id",
      "type": "@type",
      "Organization": "http://example.org/orga/Organization",
      "member": {
        "@id": "http://example.org/orga/member",
        "@type": "@id"
      }
    },
    {
      "id": "@id",
      "type": "@type",
      - Those "redefinitions" do not raise an error.

    Note however that the terms are still protected

      "Person": "http://schema.org/Person",
      "name": "http://schema.org/name"
    }
  ],
  "id": "https://digitalbazaar.com/",
  "type": "Organization",
  "member" : {
    "id": "http://manu.sporny.org/about#manu",
    "type": "Person",
    "name": "Manu Sporny"
  }
}
```

The second exception is that a <u>property-scoped context</u> is not affected by protection, and can therefore override protected terms, either with a new term definition, or by clearing the context with "@context": null.

The rationale is that "plain JSON" implementations, relying on a given specification, will only traverse properties defined by that specification. Scoped contexts belonging to the specified properties are part of the specification, so the "plain JSON" implementations are expected to be aware of the change of semantics they induce. Scoped contexts belonging to other properties apply to parts of the document that "plain JSON" implementations

will ignore. In both cases, there is therefore no risk of diverging interpretations between JSON-LD-aware implementations and "plain JSON" implementations, so overriding is permitted.

EXAMPLE 58: overriding permitted in property scoped context

```
Turtle
                                                Open in playground
 Compacted (Input)
                Expanded (Result)
                              Statements
{
                                                                    Input
  "@context": [
      - This context reflects the specification used by "plain JSON" in
      "@version": 1.1,
      "@protected": true,
      "Organization": "http://schema.org/Organization",
      "name": "http://schema.org/name",
      "employee": {
        "@id": "http://schema.org/employee",
        "@context": {
          "@protected": true,
          "name": "http://schema.org/familyName"
        }
        ↑ overrides the definition of "name"
      }
    },
    {
      - This context extends the previous one,
      - only JSON-LD-aware implementations are expected to use it
      "location": {
        "@id": "http://xmlns.com/foaf/0.1/based near",
        "@context": [
          null.
          ↑ clears the context entirely, including all protected terms
          { "@vocab": "http://xmlns.com/foaf/0.1/" }
        ]
      }
    }
  1,
  "@type": "Organization",
  "name": "Digital Bazaar",
  "employee" : {
    "name": "Sporny",
    "location": {"name": "Blacksburg, Virginia"}
  }
}
```

NOTE

By preventing terms from being overridden, protection also prevents any adaptation of a term (e.g., defining a more precise datatype, restricting the term's use to lists, etc.). This kind of adaptation is frequent with some general purpose contexts, for which protection would therefore hinder their usability. As a consequence, context publishers should use this feature with care.

NOTE

Protected term definitions are a new feature in JSON-LD 1.1.

§ 4.2 Describing Values

This section is non-normative.

Values are leaf nodes in a graph associated with scalar values such as <u>strings</u>, dates, times, and other such atomic values.

§ 4.2.1 Typed Values

This section is non-normative.

A value with an associated type, also known as a <u>typed value</u>, is indicated by associating a value with an <u>IRI</u> which indicates the value's type. Typed values may be expressed in JSON-LD in three ways:

- 2. By utilizing a value object.
- 3. By using a native JSON type such as <u>number</u>, true, or false.

The first example uses the <code>@type</code> keyword to associate a type with a particular term in the <code>@context</code>:

EXAMPLE 59: Expanded term definition with type coercion

```
Compacted (Input)
                 Expanded (Result)
                                Statements
                                           Turtle
                                                   Open in playground
{
                                                                       Input
  "@context": {
    "modified": {
      "@id": "http://purl.org/dc/terms/modified",
      "@type": "http://www.w3.org/2001/XMLSchema#dateTime"
    }
  },
  "@id": "http://example.com/docs/1",
  "modified": "2010-05-29T14:17:39+02:00",
}
```

The *modified* key's value above is automatically interpreted as a *dateTime* value because of the information specified in the @context. The example tabs show how a JSON-LD processor will interpret the data.

The second example uses the expanded form of setting the type information in the body of a JSON-LD document:

```
EXAMPLE 60: Expanded value with type
 Compacted (Input)
                 Expanded (Result)
                                           Turtle
                                                  Open in playground
                                Statements
{
                                                                       Input
  "@context": {
    "modified": {
       "@id": "http://purl.org/dc/terms/modified"
    }
  },
  "modified": {
    "@value": "2010-05-29T14:17:39+02:00",
    "@type": "http://www.w3.org/2001/XMLSchema#dateTime"
  }
}
```

Both examples above would generate the value 2010-05-29T14:17:39+02:00 with the type http://www.w3.org/2001/XMLSchema#dateTime. Note that it is also possible to use a <u>term</u> or a <u>compact IRI</u> to express the value of a type.

NOTE

The etype is also used to associate a type with a node. The concept of a node type and a value type are distinct. For more on adding types to nodes, see § 3.5 Specifying the Type.

NOTE

When expanding, an <code>@type</code> defined within a <u>term definition</u> can be associated with a <u>string</u> value to create an expanded <u>value object</u>, which is described in § 4.2.3 Type Coercion. Type coercion only takes place on string values, not for values which are <u>maps</u>, such as <u>node objects</u> and <u>value objects</u> in their expanded form.

A *node type* specifies the type of thing that is being described, like a person, place, event, or web page. A *value type* specifies the data type of a particular value, such as an integer, a floating point number, or a date.

```
EXAMPLE 61: Example demonstrating the context-sensitivity for @type
{
    ...
    "@id": "http://example.org/posts#TripToWestVirginia",
    "@type": "http://schema.org/BlogPosting",     ← This is a node type
    "http://purl.org/dc/terms/modified": {
        "@value": "2010-05-29T14:17:39+02:00",
        "@type": "http://www.w3.org/2001/XMLSchema#dateTime"     ← This is a v
    }
    ...
}
```

The first use of @type associates a <u>node type</u> (http://schema.org/BlogPosting) with the <u>node</u>, which is expressed using the @id <u>keyword</u>. The second use of @type associates a <u>value type</u> (http://www.w3.org/2001/XMLSchema#dateTime) with the value expressed using the @value <u>keyword</u>. As a general rule, when @value and @type are used in the same <u>map</u>, the @type <u>keyword</u> is expressing a <u>value type</u>. Otherwise, the @type <u>keyword</u> is expressing a <u>node type</u>. The example above expresses the following data:

<u>EXAMPLE 62</u>: Example demonstrating the context-sensitivity for @type (statements)

Compacted (Input) Turtle Open in playground				
Subject	Property	Value		
http://example.org /posts#TripToWestVirginia	rdf:type	schema:BlogPosting		
http://example.org /posts#TripToWestVirginia	dcterms:modified	2010-05-29T14:17:39+02:0		

§ 4.2.2 JSON Literals

This section is non-normative.

At times, it is useful to include JSON within JSON-LD that is not interpreted as JSON-LD. Generally, a JSON-LD processor will ignore properties which don't map to <u>IRIs</u>, but this causes them to be excluded when performing various algorithmic transformations. But, when the data that is being described is, itself, JSON, it's important that it survive algorithmic transformations.

⚠ Warning

JSON-LD is intended to allow native JSON to be interpreted through the use of a <u>context</u>. The use of <u>JSON literals</u> creates blobs of data which are not available for interpretation. It is for use only in the rare cases that JSON cannot be represented as JSON-LD.

When a term is defined with <code>@type</code> set to <code>@json</code>, a JSON-LD processor will treat the value as a <u>JSON literal</u>, rather than interpreting it further as JSON-LD. In the <u>expanded document form</u>, such JSON will become the value of <code>@value</code> within a value object having <code>"@type": "@json"</code>.

When transformed into RDF, the JSON literal will have a lexical form based on a specific serialization of the JSON, as described in <u>Compaction algorithm</u> of [JSON-LD11-API] and the JSON datatype.

The following example shows an example of a <u>JSON Literal</u> contained as the value of a property. Note that the RDF results use a canonicalized form of the JSON to ensure interoperability between different processors. JSON

canonicalization is described in Data Round Tripping in [JSON-LD11-API].

```
EXAMPLE 63: JSON Literal
                                                    Open in playground
 Compacted (Input)
                 Expanded (Result)
                                 Statements
                                            Turtle
{
                                                                         Input
  "@context": {
    "@version": 1.1,
    "e": {"@id": "http://example.com/vocab/json", "@type": "@json"}
  },
  "e": [
    56.0,
       "d": true,
       "10": null,
       "1": [ ]
    }
  1
}
```

NOTE

Generally, when a JSON-LD processor encounters null, the associated <u>entry</u> or value is removed. However, null is a valid JSON token; when used as the value of a JSON literal, a null value will be preserved.

§ 4.2.3 Type Coercion

This section is non-normative.

JSON-LD supports the coercion of <u>string</u> values to particular data types. Type *coercion* allows someone deploying JSON-LD to use <u>string</u> property values and have those values be interpreted as <u>typed values</u> by associating an <u>IRI</u> with the value in the expanded <u>value object</u> representation. Using type coercion, <u>string</u> value representation can be used without requiring the data type to be specified explicitly with each piece of data.

Type coercion is specified within an <u>expanded term definition</u> using the <u>@type key</u>. The value of this key expands to an <u>IRI</u>. Alternatively, the <u>keyword @id or @vocab</u> may be used as value to indicate that within the body of a JSON-LD document, a string value of a term coerced to <u>@id or @vocab</u> is to be

interpreted as an <u>IRI</u>. The difference between <u>@id</u> and <u>@vocab</u> is how values are expanded to <u>IRIs</u>. <u>@vocab</u> first tries to expand the value by interpreting it as <u>term</u>. If no matching <u>term</u> is found in the <u>active context</u>, it tries to expand it as an <u>IRI</u> or a <u>compact IRI</u> if there's a colon in the value; otherwise, it will expand the value using the <u>active context's vocabulary mapping</u>, if present. Values coerced to <u>@id</u> in contrast are expanded as an <u>IRI</u> or a <u>compact IRI</u> if a colon is present; otherwise, they are interpreted as relative <u>IRI</u> references.

NOTE

The ability to coerce a value using a <u>term definition</u> is distinct from setting one or more types on a <u>node object</u>, as the former does not result in new data being added to the graph, while the later manages node types through adding additional relationships to the graph.

<u>Terms</u> or <u>compact IRIs</u> used as the value of a <u>@type</u> key may be defined within the same context. This means that one may specify a <u>term</u> like <u>xsd</u> and then use <u>xsd:integer</u> within the same context definition.

The example below demonstrates how a JSON-LD author can coerce values to typed values and IRIs.

EXAMPLE 64: Expanded term definition with types

```
Open in playground
 Compacted (Input)
                Expanded (Result)
                               Statements
                                          Turtle
{
                                                                     Input
  "@context": {
    "xsd": "http://www.w3.org/2001/XMLSchema#",
    "name": "http://xmlns.com/foaf/0.1/name",
    "age": {
      "@id": "http://xmlns.com/foaf/0.1/age",
      "@type": "xsd:integer"
    },
    "homepage": {
      "@id": "http://xmlns.com/foaf/0.1/homepage",
      "@type": "@id"
    }
  },
  "@id": "http://example.com/people#john",
  "name": "John Smith",
  "age": "41",
  "homepage": [
    "http://personal.example.org/",
    "http://work.example.com/jsmith/"
  1
}
```

It is important to note that <u>terms</u> are only used in expansion for vocabulary-relative positions, such as for keys and values of <u>map entries</u>. Values of <u>@id</u> are considered to be document-relative, and do not use term definitions for expansion. For example, consider the following:

EXAMPLE 65: Term expansion for values, not identifiers

```
Open in playground
 Compacted (Input)
                 Expanded (Result)
                                 Statements
                                            Turtle
{
                                                                        Input
  "@context": {
    "@base": "http://example1.com/",
    "@vocab": "http://example2.com/",
    "knows": {"@type": "@vocab"}
  },
  "@id": "fred",
  "knows": [
    {"@id": "barney", "mnemonic": "the sidekick"},
    "barney"
  ]
}
```

The unexpected result is that "barney" expands to both http://example2.com/barney, depending where it is encountered. String values interpreted as IRIs because of the associated term definitions are typically considered to be document-relative. In some cases, it makes sense to interpret these relative to the vocabulary, prescribed using <a href="@otype"@otype":"@otype":"@otype":"@otype":"@otype":"@otype":"@otype":"@otype":"@otype":"@otype":"@otype":"permitter definition, though this can lead to unexpected consequences such as these.

In the previous example, "barney" appears twice, once as the value of @id, which is always interpreted as a document-relative IRI, and once as the value of "fred", which is defined to be vocabulary-relative, thus the different expanded values.

For more on this see § 4.1.2 Default Vocabulary.

A variation on the previous example using "@type": "@id" instead of @vocab illustrates the behavior of interpreting "barney" relative to the document:

EXAMPLE 66: Terms not expanded when document-relative

```
Compacted (Input)
                 Expanded (Result)
                                                   Open in playground
                                Statements
                                           Turtle
{
                                                                       Input
  "@context": {
    "@base": "http://example1.com/",
    "@vocab": "http://example2.com/",
    "knows": {"@type": "@id"}
  },
  "@id": "fred",
  "knows": [
    {"@id": "barney", "mnemonic": "the sidekick"},
    "barney"
  ]
}
```

NOTE

The triple ex1:fred ex2:knows ex1:barney . is emitted twice, but exists only once in an output dataset, as it is a duplicate triple.

Terms may also be defined using \underline{IRIs} or $\underline{compact\ IRIs}$. This allows coercion rules to be applied to keys which are not represented as a simple \underline{term} . For example:

EXAMPLE 67: Term definitions using IRIs and compact IRIs

```
Compacted (Input)
                Expanded (Result)
                               Statements
                                          Turtle
                                                 Open in playground
{
                                                                     Input
  "@context": {
    "xsd": "http://www.w3.org/2001/XMLSchema#",
    "foaf": "http://xmlns.com/foaf/0.1/",
    "foaf:age": {
      "@id": "http://xmlns.com/foaf/0.1/age",
      "@type": "xsd:integer"
    },
    "http://xmlns.com/foaf/0.1/homepage": {
      "@type": "@id"
    }
  },
  "foaf:name": "John Smith",
  "foaf:age": "41",
  "http://xmlns.com/foaf/0.1/homepage": [
    "http://personal.example.org/",
    "http://work.example.com/jsmith/"
  1
}
```

In this case the <code>@id</code> definition in the term definition is optional. If it does exist, the <u>IRI</u> or <u>compact IRI</u> representing the term will always be expanded to <u>IRI</u> defined by the <code>@id</code> key—regardless of whether a prefix is defined or not.

Type coercion is always performed using the unexpanded value of the key. In the example above, that means that type coercion is done looking for foaf:age in the <u>active context</u> and not for the corresponding, expanded <u>IRI</u> http://xmlns.com/foaf/0.1/age.

NOTE

Keys in the context are treated as <u>terms</u> for the purpose of expansion and value coercion. At times, this may result in multiple representations for the same expanded <u>IRI</u>. For example, one could specify that <u>dog</u> and <u>cat</u> both expanded to http://example.com/vocab#animal. Doing this could be useful for establishing different type coercion or language specification rules.

§ 4.2.4 String Internationalization

This section is non-normative.

At times, it is important to annotate a <u>string</u> with its language. In JSON-LD this is possible in a variety of ways. First, it is possible to define a <u>default</u> <u>language</u> for a JSON-LD document by setting the <u>@language</u> key in the <u>context</u>:

EXAMPLE 68: Setting the default language of a JSON-LD document Compacted (Input) Expanded (Result) Statements Turtle Open in playground { Inpu "@context": { "name": "http://example.org/name", "occupation": "http://example.org/occupation", "@language": "ja" }, "name": "花澄", "occupation": "科学者" }

The example above would associate the ja language tag with the two <u>strings</u> 花澄 and 科学者 <u>Languages tags</u> are defined in [<u>BCP47</u>]. The <u>default language</u> applies to all string values that are not type coerced.

To clear the <u>default language</u> for a subtree, <u>@language</u> can be set to <u>null</u> in an intervening context, such as a <u>scoped</u> context as follows:

Second, it is possible to associate a language with a specific <u>term</u> using an expanded term definition:

```
EXAMPLE 70: Expanded term definition with language
{
  "@context": {
    "ex": "http://example.com/vocab/",
    "@language": "ja",
    "name": { "@id": "ex:name", "@language": null },
    "occupation": { "@id": "ex:occupation" },
    "occupation_en": { "@id": "ex:occupation", "@language": "en" },
    "occupation_cs": { "@id": "ex:occupation", "@language": "cs" }
  },
  "name": "Yagyū Muneyoshi",
  "occupation": "忍者",
  "occupation_en": "Ninja",
  "occupation_cs": "Nindža",
  . . .
}
```

The example above would associate $\mathbb{Z}^{\underline{Z}}$ with the specified default language tag ja, Ninja with the language tag en, and $Nind\check{z}a$ with the language tag cs. The value of name, $Yagy\bar{u}$ Muneyoshi wouldn't be associated with any language tag since @language was reset to \underline{null} in the $\underline{expanded term}$

definition.

NOTE

Language associations are only applied to plain <u>strings</u>. <u>Typed values</u> or values that are subject to type coercion are not language tagged.

Just as in the example above, systems often need to express the value of a property in multiple languages. Typically, such systems also try to ensure that developers have a programmatically easy way to navigate the data structures for the language-specific data. In this case, language maps may be utilized.

The example above expresses exactly the same information as the previous example but consolidates all values in a single property. To access the value in a specific language in a programming language supporting dot-notation accessors for object properties, a developer may use the property.language pattern (when languages are limited to the primary language sub-tag, and do not depend on other sub-tags, such as "en-us"). For example, to access the occupation in English, a developer would use the following code snippet: obj.occupation.en.

Third, it is possible to override the default language by using a value object:

EXAMPLE 72: Overriding default language using an expanded value

```
{
    "@context": {
        ...
        "@language": "ja"
    },
    "name": "花澄",
    "occupation": {
        "@value": "Scientist",
        "@language": "en"
    }
}
```

This makes it possible to specify a plain string by omitting the @language tag or setting it to null when expressing it using a value object:

EXAMPLE 73: Removing language information using an expanded value

```
{
    "@context": {
        ...
        "@language": "ja"
},
    "name": {
        "@value": "Frank"
},
    "occupation": {
        "@value": "Ninja",
        "@language": "en"
},
    "speciality": "手裏剣"
}
```

See § 9.8 <u>Language Maps</u> for a description of using <u>language maps</u> to set the language of mapped values.

§ 4.2.4.1 Base Direction

This section is non-normative.

It is also possible to annotate a <u>string</u>, or <u>language-tagged string</u>, with its <u>base direction</u>. As with language, it is possible to define a <u>default base</u>

<u>direction</u> for a JSON-LD document by setting the @direction key in the context:

EXAMPLE 74: Setting the default base direction of a JSON-LD document Expanded (Result) Compacted (Input) Statements Turtle (drops direction) Turtle (with datatype) Turtle (with bnode structure) Open in playground Input "@context": { "title": "http://example.org/title", "publisher": "http://example.org/publisher", "@language": "ar-EG", "@direction": "rtl" }, ,"تصميم و إنشاء مواقع الويب :css و title": "HTML" "publisher": "مكتبة }

The example above would associate the ar-EG language tag and "rtl" base direction with the two $\underline{\text{strings}}$ $\underline{\text{strings}}$ $\underline{\text{cCSS}}$ $\underline{\text{constant}}$ $\underline{\text{cCSS}}$ $\underline{\text{constant}}$ $\underline{\text{constant}}$. The default base direction applies to all string values that are not type coerced.

To clear the <u>default base direction</u> for a subtree, <u>@direction</u> can be set to <u>null</u> in an intervening context, such as a <u>scoped context</u> as follows:

```
EXAMPLE 75: Clearing default base direction
{
  "@context": {
    "@version": 1.1,
    "@vocab": "http://example.com/",
    "@language": "ar-EG",
    "@direction": "rtl",
    "details": {
      "@context": {
        "@direction": null
      }
    }
  },
  ,"تصميم و إنشاء مواقع الويب :CSS و title": "HTML",
  "details": {"genre": "Technical Publication"}
}
```

Second, it is possible to associate a base direction with a specific <u>term</u> using an expanded term definition:

EXAMPLE 76: Expanded term definition with language and direction { "@context": { ... "@version": 1.1, "@language": "ar-EG", "@direction": "rtl", "ex": "http://example.com/vocab/", "publisher": { "@id": "ex:publisher", "@direction": null }, "title": { "@id": "ex:title" }, "title_en": { "@id": "ex:title", "@language": "en", "@direction": " }, "publisher": "acria | CSS: Design and Build Websites", ... }

The example above would create three properties:

	Subject Property		Value	Language Direction	
	_:b0	http://example.com /vocab/publisher	مكتبة	ar-EG	
	_:b0	http://example.com /vocab/title	HTML و CSS: تصميم و إنشاء مواقع الويب	ar-EG	rtl
	_:b0	http://example.com /vocab/title	HTML and CSS: Design and Build Websites	en	ltr

NOTE

Base direction associations are only applied to plain <u>strings</u> and <u>language-tagged strings</u>. <u>Typed values</u> or values that are subject to <u>type coercion</u> are not given a base direction.

Third, it is possible to override the <u>default base direction</u> by using a <u>value</u> <u>object</u>:

EXAMPLE 77: Overriding default language and default base direction using an expanded value

```
{
    "@context": {
        ...
        "@language": "ar-EG",
        "@direction": "rtl"
    },
    "title": "HTML و CSS: و CSS: "تصميم و إنشاء مواقع الويب,
    "author": {
        "@value": "Jon Duckett",
        "@language": "en",
        "@direction": null
    }
}
```

See <u>Strings on the Web: Language and Direction Metadata</u> [string-meta] for a deeper discussion of base direction.

§ 4.3 Value Ordering

This section is non-normative.

A JSON-LD author can express multiple values in a compact way by using <u>arrays</u>. Since graphs do not describe ordering for links between nodes, arrays in JSON-LD do not convey any ordering of the contained elements by default. This is exactly the opposite from regular JSON arrays, which are ordered by default. For example, consider the following simple document:

EXAMPLE 78: Multiple values with no inherent order

Compacted (Input) Expanded (Result) Statements Turtle Open in playground

{
 "@context": {"foaf": "http://xmlns.com/foaf/0.1/"},
 ...
 "@id": "http://example.org/people#joebob",
 "foaf:nick": ["joe", "bob", "JB"],
 ...
}

Multiple values may also be expressed using the expanded form:

EXAMPLE 79: Using an expanded form to set multiple values

```
Open in playground
 Compacted (Input)
                 Expanded (Result)
                                Statements
                                            Turtle
{
                                                                       Input
  "@context": {"dcterms": "http://purl.org/dc/terms/"},
  "@id": "http://example.org/articles/8",
  "dcterms:title": [
    {
      "@value": "Das Kapital",
      "@language": "de"
    },
    {
      "@value": "Capital",
      "@language": "en"
  1
}
```

NOTE

The example shown above would generates statement, again with no inherent order.

Although multiple values of a property are typically of the same type, JSON-LD places no restriction on this, and a property may have values of different types:

EXAMPLE 80: Multiple array values of different types

```
Open in playground
 Compacted (Input)
                 Expanded (Result)
                                Statements
                                           Turtle
{
                                                                       Input
  "@context": {"ex": "http://example.org/"},
  "@id": "http://example.org/people#michael",
  "ex:name": [
    "Michael",
    {"@value": "Mike"},
    {"@value": "Miguel", "@language": "es"},
    { "@id": "https://www.wikidata.org/wiki/Q4927524" },
    42
  ]
}
```

NOTE

When viewed as statements, the values have no inherent order.

§ 4.3.1 Lists

This section is non-normative.

As the notion of ordered collections is rather important in data modeling, it is useful to have specific language support. In JSON-LD, a list may be represented using the <code>@list</code> keyword as follows:

This describes the use of this <u>array</u> as being ordered, and order is maintained when processing a document. If every use of a given multi-valued property is a list, this may be abbreviated by setting <u>@container</u> to <u>@list</u> in the <u>context</u>:

EXAMPLE 82: Specifying that a collection is ordered in the context

```
Open in playground
 Compacted (Input)
                 Expanded (Result)
                                 Statements
                                            Turtle
{
                                                                        Input
  "@context": {
    "nick": {
       "@id": "http://xmlns.com/foaf/0.1/nick",
      "@container": "@list"
    }
  },
  "@id": "http://example.org/people#joebob",
  "nick": [ "joe", "bob", "jaybee" ],
}
```

The implementation of <u>lists</u> in RDF depends on linking anonymous nodes together using the properties <u>rdf:first</u> and <u>rdf:rest</u>, with the end of the list defined as the resource <u>rdf:nil</u>, as the "statements" tab illustrates. This allows order to be represented within an unordered set of statements.

Both JSON-LD and Turtle provide shortcuts for representing ordered lists.

In JSON-LD 1.1, lists of lists, where the value of a <u>list object</u>, may itself be a list object, are fully supported.

Note that the "@container": "@list" definition recursively describes array values of lists as being, themselves, lists. For example, in <u>The GeoJSON</u> <u>Format</u> (see [RFC7946]), coordinates are an ordered list of positions, which are represented as an array of two or more numbers:

EXAMPLE 83: Coordinates expressed in GeoJSON

```
{
  "type": "Feature",
  "bbox": [-10.0, -10.0, 10.0, 10.0],
  "geometry": {
    "type": "Polygon",
    "coordinates": [
        [
             [-10.0, -10.0],
             [10.0, -10.0],
             [10.0, 10.0],
             [-10.0, -10.0]
        ]
    ]
  }
  //...
}
```

For these examples, it's important that values expressed within *bbox* and *coordinates* maintain their order, which requires the use of embedded list structures. In JSON-LD 1.1, we can express this using recursive lists, by simply adding the appropriate context definition:

EXAMPLE 84: Coordinates expressed in JSON-LD

```
Compacted (Input)
                Expanded (Result)
                               Statements
                                          Turtle
                                                  Open in playground
{
                                                                      Input
  "@context": {
    "@vocab": "https://purl.org/geojson/vocab#",
    "type": "@type",
    "bbox": {"@container": "@list"},
    "coordinates": {"@container": "@list"}
  },
  "type": "Feature",
  "bbox": [-10.0, -10.0, 10.0, 10.0],
  "geometry": {
    "type": "Polygon",
    "coordinates": [
         ſ
             [-10.0, -10.0],
             [10.0, -10.0],
             [10.0, 10.0],
             [-10.0, -10.0]
         1
    ]
  }
  //...
}
```

Note that *coordinates* includes three levels of lists.

Values of terms associated with an @list container are always represented in the form of an array, even if there is just a single value or no value at all.

§ 4.3.2 Sets

This section is non-normative.

While <code>@list</code> is used to describe *ordered lists*, the <code>@set</code> keyword is used to describe *unordered sets*. The use of <code>@set</code> in the body of a JSON-LD document is optimized away when processing the document, as it is just syntactic sugar. However, <code>@set</code> is helpful when used within the context of a document. Values of terms associated with an <code>@set</code> container are always represented in the form of an <code>array</code>, even if there is just a single value that would otherwise be optimized to a non-array form in compact form (see § 5.2 Compacted)

<u>Document Form</u>). This makes post-processing of JSON-LD documents easier as the data is always in array form, even if the array only contains a single value.

```
EXAMPLE 85: An unordered collection of values in JSON-LD

Compacted (Input) Expanded (Result) Statements Turtle Open in playground

{

    "@context": {"foaf": "http://xmlns.com/foaf/0.1/"},

    ...

    "@id": "http://example.org/people#joebob",

    "foaf:nick": {

        "@set": [ "joe", "bob", "jaybee" ]

     },

    ...
}
```

This describes the use of this <u>array</u> as being unordered, and order may change when processing a document. By default, arrays of values are unordered, but this may be made explicit by setting @container to @set in the context:

```
EXAMPLE 86: Specifying that a collection is unordered in the context
 Compacted (Input)
                 Expanded (Result)
                                           Turtle
                                                  Open in playground
                                Statements
{
                                                                       Inpu
  "@context": {
    "nick": {
      "@id": "http://xmlns.com/foaf/0.1/nick",
      "@container": "@set"
    }
  },
  "@id": "http://example.org/people#joebob",
  "nick": [ "joe", "bob", "jaybee" ],
}
```

Since JSON-LD 1.1, the @set keyword may be combined with other container specifications within an expanded term definition to similarly cause compacted values of indexes to be consistently represented using arrays. See § 4.6 Indexed Values for a further discussion.

§ 4.3.3 Using @set with @type

This section is non-normative.

Unless the <u>processing mode</u> is set to <u>json-ld-1.0</u>, <u>@type</u> may be used with an <u>expanded term definition</u> with <u>@container set</u> to <u>@set</u>; no other <u>entries</u> may be set within such an <u>expanded term definition</u>. This is used by the <u>Compaction algorithm</u> to ensure that the values of <u>@type</u> (or an alias) are always represented in an array.

```
EXAMPLE 87: Setting @container: @set on @type

{
    "@context": {
        "@version": 1.1,
        "@type": {"@container": "@set"}
    },
        "@type": ["http:/example.org/type"]
}
```

§ 4.4 Nested Properties

This section is non-normative.

Many JSON APIs separate properties from their entities using an intermediate object; in JSON-LD these are called <u>nested properties</u>. For example, a set of possible labels may be grouped under a common property:

EXAMPLE 88: Nested properties

```
Compacted (Input)
                Expanded (Result)
                               Statements
                                          Turtle
                                                 Open in playground
{
                                                                     Input
  "@context": {
    "@version": 1.1,
    "skos": "http://www.w3.org/2004/02/skos/core#",
    "labels": "@nest",
    "main label": {"@id": "skos:prefLabel"},
    "other_label": {"@id": "skos:altLabel"},
    "homepage": {"@id": "http://xmlns.com/foaf/0.1/homepage", "@type":
  },
  "@id": "http://example.org/myresource",
  "homepage": "http://example.org",
  "labels": {
     "main label": "This is the main label for my resource",
     "other label": "This is the other label"
  }
}
```

By defining *labels* using the <u>keyword</u> <u>@nest</u>, a <u>JSON-LD processor</u> will ignore the nesting created by using the *labels* property and process the contents as if it were declared directly within containing object. In this case, the *labels* property is semantically meaningless. Defining it as equivalent to <u>@nest</u> causes it to be ignored when expanding, making it equivalent to the following:

EXAMPLE 89: Nested properties folded into containing object

```
Compacted (Input)
                Expanded (Result)
                               Statements
                                          Turtle
                                                 Open in playground
{
                                                                    Input
  "@context": {
    "skos": "http://www.w3.org/2004/02/skos/core#",
    "main_label": {"@id": "skos:prefLabel"},
    "other_label": {"@id": "skos:altLabel"},
    "homepage": {"@id": "http://xmlns.com/foaf/0.1/homepage", "@type":
  },
  "@id": "http://example.org/myresource",
  "homepage": "http://example.org",
  "main label": "This is the main label for my resource",
  "other label": "This is the other label"
}
```

Similarly, <u>term definitions</u> may contain a <u>@nest property referencing</u> a term aliased to <u>@nest which will</u> cause such properties to be nested under that aliased term when compacting. In the example below, both <u>main_label</u> and <u>other_label</u> are defined with "<u>@nest</u>": "labels", which will cause them to be serialized under <u>labels</u> when compacting.

```
EXAMPLE 90: Defining property nesting - Expanded Input

[{
    "@id": "http://example.org/myresource",
    "http://xmlns.com/foaf/0.1/homepage": [
        {"@id": "http://example.org"}
],
    "http://www.w3.org/2004/02/skos/core#prefLabel": [
        {"@value": "This is the main label for my resource"}
],
    "http://www.w3.org/2004/02/skos/core#altLabel": [
        {"@value": "This is the other label"}
]
```

```
EXAMPLE 91: Defining property nesting - Context

{
    "@context": {
        "@version": 1.1,
        "skos": "http://www.w3.org/2004/02/skos/core#",
        "labels": "@nest",
        "main_label": {"@id": "skos:prefLabel", "@nest": "labels"},
        "other_label": {"@id": "skos:altLabel", "@nest": "labels"},
        "homepage": {"@id": "http://xmlns.com/foaf/0.1/homepage", "@type":
    }
}
```

EXAMPLE 92: Defining property nesting

```
Open in playground
 Compacted (Result)
                Statements
                           Turtle
{
                                                                 Result
  "@context": {
    "@version": 1.1,
    "skos": "http://www.w3.org/2004/02/skos/core#",
    "labels": "@nest",
    "main label": {"@id": "skos:prefLabel", "@nest": "labels"},
    "other_label": {"@id": "skos:altLabel", "@nest": "labels"},
    "homepage": {"@id": "http://xmlns.com/foaf/0.1/homepage", "@type":
  },
  "@id": "http://example.org/myresource",
  "homepage": "http://example.org",
  "labels": {
     "main label": "This is the main label for my resource",
     "other label": "This is the other label"
  }
}
```

NOTE

Nested properties are a new feature in JSON-LD 1.1.

§ 4.5 Embedding

This section is non-normative.

Embedding is a JSON-LD feature that allows an author to use <u>node objects</u> as <u>property</u> values. This is a commonly used mechanism for creating a parent-child relationship between two <u>nodes</u>.

Without embedding, <u>node objects</u> can be linked by referencing the identifier of another node object. For example:

EXAMPLE 93: Referencing node objects Compacted (Input) Expanded (Result) Statements Turtle Open in playground { Input "@context": { "@vocab": "http://xmlns.com/foaf/0.1/", "knows": {"@type": "@id"} }, "@graph": [{ "name": "Manu Sporny", "@type": "Person", "knows": "https://greggkellogg.net/foaf#me" }, { "@id": "https://greggkellogg.net/foaf#me", "@type": "Person", "name": "Gregg Kellogg" }] }

The previous example describes two <u>node objects</u>, for Manu and Gregg, with the <u>knows</u> property defined to treat string values as identifiers. <u>Embedding</u> allows the <u>node object</u> for Gregg to be *embedded* as a value of the <u>knows</u> property:

$\frac{\text{EXAMPLE 94}}{\text{object}} : \text{Embedding a node object as property value of another node}$

```
Open in playground
 Compacted (Input)
                                            Turtle
                 Expanded (Result)
                                Statements
{
                                                                        Input
  "@context": {
    "@vocab": "http://xmlns.com/foaf/0.1/"
  },
  "@type": "Person",
  "name": "Manu Sporny",
  "knows": {
    "@id": "https://greggkellogg.net/foaf#me",
    "@type": "Person",
    "name": "Gregg Kellogg"
  }
}
```

A <u>node object</u>, like the one used above, may be used in any value position in the body of a JSON-LD document.

While it is considered a best practice to identify nodes in a graph, at times this is impractical. In the data model, nodes without an explicit identifier are called <u>blank nodes</u>, which can be represented in a serialization such as JSON-LD using a <u>blank node identifier</u>. In the previous example, the top-level node for Manu does not have an identifier, and does not need one to describe it within the data model. However, if we were to want to describe a *knows* relationship from Gregg to Manu, we would need to introduce a <u>blank node</u> identifier (here <u>_:b0</u>).

```
EXAMPLE 95: Referencing an unidentified node
 Compacted (Input)
                Expanded (Result)
                                                  Open in playground
                                Statements
                                           Turtle
{
                                                                       Input
  "@context": {
    "@vocab": "http://xmlns.com/foaf/0.1/"
  },
  "@id": " :b0",
  "@type": "Person",
  "name": "Manu Sporny",
  "knows": {
    "@id": "https://greggkellogg.net/foaf#me",
    "@type": "Person",
    "name": "Gregg Kellogg",
    "knows": {"@id": " :b0"}
  }
}
```

<u>Blank node identifiers</u> may be automatically introduced by algorithms such as <u>flattening</u>, but they are also useful for authors to describe such relationships directly.

§ 4.5.1 Identifying Blank Nodes

This section is non-normative.

At times, it becomes necessary to be able to express information without being able to uniquely identify the <u>node</u> with an <u>IRI</u>. This type of node is called a <u>blank node</u>. JSON-LD does not require all nodes to be identified using <u>@id</u>. However, some graph topologies may require identifiers to be serializable. Graphs containing loops, e.g., cannot be serialized using <u>embedding</u> alone, <u>@id</u> must be used to connect the nodes. In these situations, one can use <u>blank node</u> identifiers, which look like IRIs using an underscore

(_) as scheme. This allows one to reference the node locally within the document, but makes it impossible to reference the node from an external document. The <u>blank node identifier</u> is scoped to the document in which it is used.

EXAMPLE 96: Specifying a local blank node identifier Open in playground Compacted (Input) **Expanded (Result)** Statements Turtle { Input "@context": "http://schema.org/", "@id": " :n1", "name": "Secret Agent 1", "knows": { "name": "Secret Agent 2", "knows": { "@id": " :n1" } } }

The example above contains information about two secret agents that cannot be identified with an <u>IRI</u>. While expressing that *agent 1* knows *agent 2* is possible without using <u>blank node identifiers</u>, it is necessary to assign *agent 1* an identifier so that it can be referenced from *agent 2*.

It is worth noting that blank node identifiers may be relabeled during processing. If a developer finds that they refer to the <u>blank node</u> more than once, they should consider naming the node using a dereferenceable <u>IRI</u> so that it can also be referenced from other documents.

§ 4.6 Indexed Values

This section is non-normative.

Sometimes multiple property values need to be accessed in a more direct fashion than iterating though multiple array values. JSON-LD provides an indexing mechanism to allow the use of an intermediate $\underline{\text{map}}$ to associate specific indexes with associated values.

Data Indexing

As described in $\S 4.6.1$ Data Indexing, data indexing allows an arbitrary key to reference a node or value.

Language Indexing

As described in § 4.6.2 <u>Language Indexing</u>, language indexing allows a language to reference a <u>string</u> and be interpreted as the language associated with that string.

Node Identifier Indexing

As described in § 4.6.3 Node Identifier Indexing, node identifier indexing allows an <u>IRI</u> to reference a <u>node</u> and be interpreted as the identifier of that node.

Node Type Indexing

As described in § 4.6.4 Node Type Indexing, node type indexing allows an IRI to reference a node and be interpreted as a type of that node.

See § 4.9 Named Graphs for other uses of indexing in JSON-LD.

§ 4.6.1 Data Indexing

This section is non-normative.

Databases are typically used to make access to data more efficient. Developers often extend this sort of functionality into their application data to deliver similar performance gains. This data may have no meaning from a Linked Data standpoint, but is still useful for an application.

JSON-LD introduces the notion of <u>index maps</u> that can be used to structure data into a form that is more efficient to access. The data indexing feature allows an author to structure data using a simple key-value map where the keys do not map to <u>IRIs</u>. This enables direct access to data instead of having to scan an array in search of a specific item. In JSON-LD such data can be specified by associating the <u>@index keyword</u> with a <u>@container</u> declaration in the context:

```
EXAMPLE 97: Indexing data in JSON-LD
 Compacted (Input)
                Expanded (Result)
                               Statements
                                          Turtle
                                                 Open in playground
{
                                                                     Input
  "@context": {
    "schema": "http://schema.org/",
    "name": "schema:name",
    "body": "schema:articleBody",
    "athletes": {
      "@id": "schema:athlete",
      "@container": "@index"
    },
    "position": "schema:jobTitle"
  },
  "@id": "http://example.com/",
  "@type": "schema:SportsTeam",
  "name": "San Franciso Giants",
  "athletes": {
    "catcher": {
      "@type": "schema:Person",
      "name": "Buster Posey",
      "position": "Catcher"
    },
    "pitcher": {
      "@type": "schema:Person",
      "name": "Madison Bumgarner",
      "position": "Starting Pitcher"
    },
  }
}
```

In the example above, the **athletes** <u>term</u> has been marked as an <u>index map</u>. The **catcher** and **pitcher** keys will be ignored semantically, but preserved syntactically, by the <u>JSON-LD Processor</u>. If used in JavaScript, this can allow a developer to access a particular athlete using the following code snippet: obj.athletes.pitcher.

The interpretation of the data is expressed in the statements table. **Note how the index keys do not appear in the statements**, but would continue to exist if the document were compacted or expanded (see § 5.2 Compacted Document Form and § 5.1 Expanded Document Form) using a JSON-LD processor.

△ Warning

As data indexes are not preserved when round-tripping to RDF; this feature should be used judiciously. Often, other indexing mechanisms, which are preserved, are more appropriate.

The value of <code>@container</code> can also be an array containing both <code>@index</code> and <code>@set</code>. When <code>compacting</code>, this ensures that a <code>JSON-LD Processor</code> will use the <code>array</code> form for all values of indexes.

Unless the <u>processing mode</u> is set to <u>json-ld-1.0</u>, the special index <u>@none</u> is used for indexing data which does not have an associated index, which is useful to maintain a normalized representation.

EXAMPLE 98: Indexing data using @none Open in playground Compacted (Input) Expanded (Result) Statements Turtle { Input "@context": { "@version": 1.1, "schema": "http://schema.org/", "name": "schema:name", "body": "schema:articleBody", "athletes": { "@id": "schema:athlete", "@container": "@index" }, "position": "schema:jobTitle" "@id": "http://example.com/", "@type": "schema:SportsTeam", "name": "San Franciso Giants", "athletes": { "catcher": { "@type": "schema:Person", "name": "Buster Posey", "position": "Catcher" }, "pitcher": { "@type": "schema:Person", "name": "Madison Bumgarner", "position": "Starting Pitcher" }, "@none": { "name": "Lou Seal", "position": "Mascot" }, } }

§ 4.6.1.1 Property-based data indexing

This section is non-normative.

In its simplest form (as in the examples above), data indexing assigns no semantics to the keys of an index map. However, in some situations, the keys

used to index objects are semantically linked to these objects, and should be preserved not only syntactically, but also semantically.

Unless the <u>processing mode</u> is set to json-ld-1.0, "@container": "@index" in a term description can be accompanied with an "@index" key. The value of that key must map to an <u>IRI</u>, which identifies the semantic property linking each object to its key.

EXAMPLE 99: Property-based data indexing **Expanded (Result)** Compacted (Input) Statements Turtle Open in playground { Input "@context": { "@version": 1.1, "schema": "http://schema.org/", "name": "schema:name", "body": "schema:articleBody", "athletes": { "@id": "schema:athlete", "@container": "@index", "@index": "schema:jobTitle" } }, "@id": "http://example.com/", "@type": "schema:SportsTeam", "name": "San Franciso Giants", "athletes": { "Catcher": { ↑ "Catcher" will add `"schema:jobTitle": "Catcher"` when expanded "@type": "schema:Person", "name": "Buster Posey" }, "Starting Pitcher": { "@type": "schema:Person", "name": "Madison Bumgarner" }, } }

NOTE

When using property-based data indexing, <u>index maps</u> can only be used on <u>node objects</u>, not <u>value objects</u> or <u>graph objects</u>. <u>Value objects</u> are restricted to have only certain keys and do not support arbitrary properties.

§ 4.6.2 Language Indexing

This section is non-normative.

JSON which includes string values in multiple languages may be represented using a <u>language map</u> to allow for easily indexing property values by <u>language tag</u>. This enables direct access to language values instead of having to scan an array in search of a specific item. In JSON-LD such data can be specified by associating the <u>@language keyword</u> with a <u>@container</u> declaration in the context:

EXAMPLE 100: Indexing languaged-tagged strings in JSON-LD Open in playground Compacted (Input) Expanded (Result) Statements Turtle { Inpui "@context": { "vocab": "http://example.com/vocab/", "label": { "@id": "vocab:label", "@container": "@language" } }, "@id": "http://example.com/queen", "label": { "en": "The Queen", "de": ["Die Königin", "Ihre Majestät"] } }

In the example above, the **label** <u>term</u> has been marked as a <u>language map</u>. The **en** and **de** keys are implicitly associated with their respective values by the <u>JSON-LD Processor</u>. This allows a developer to access the German version of the **label** using the following code snippet: <u>obj.label.de</u>, which, again, is only appropriate when languages are limited to the primary language sub-tag

and do not depend on other sub-tags, such as "de-at".

The value of <code>@container</code> can also be an array containing both <code>@language</code> and <code>@set</code>. When <code>compacting</code>, this ensures that a <code>JSON-LD Processor</code> will use the array form for all values of language tags.

 $\underline{\text{EXAMPLE 101:}} \ \text{Indexing languaged-tagged strings in JSON-LD with @set} \\ \underline{\text{representation}}$

```
Compacted (Input)
                 Expanded (Result)
                                                  Open in playground
                                Statements
                                           Turtle
{
                                                                       Inpui
  "@context": {
    "@version": 1.1,
    "vocab": "http://example.com/vocab/",
    "label": {
      "@id": "vocab:label",
      "@container": ["@language", "@set"]
    }
  },
  "@id": "http://example.com/queen",
  "label": {
    "en": ["The Queen"],
    "de": [ "Die Königin", "Ihre Majestät" ]
  }
}
```

Unless the <u>processing mode</u> is set to json-ld-1.0, the special index @none is used for indexing strings which do not have a language; this is useful to maintain a normalized representation for string values not having a datatype.

EXAMPLE 102: Indexing languaged-tagged strings using @none for no language

```
Open in playground
 Compacted (Input)
                 Expanded (Result)
                                Statements
                                           Turtle
{
                                                                       Input
  "@context": {
    "vocab": "http://example.com/vocab/",
    "label": {
      "@id": "vocab:label",
      "@container": "@language"
    }
  },
  "@id": "http://example.com/queen",
  "label": {
    "en": "The Queen",
    "de": [ "Die Königin", "Ihre Majestät" ],
    "@none": "The Queen"
  }
}
```

§ 4.6.3 Node Identifier Indexing

This section is non-normative.

In addition to <u>index maps</u>, JSON-LD introduces the notion of <u>id maps</u> for structuring data. The id indexing feature allows an author to structure data using a simple key-value map where the keys map to <u>IRIs</u>. This enables direct access to associated <u>node objects</u> instead of having to scan an array in search of a specific item. In JSON-LD such data can be specified by associating the <u>@id keyword</u> with a <u>@container</u> declaration in the context:

EXAMPLE 103: Indexing data in JSON-LD by node identifiers

```
Compacted (Input)
                Expanded (Result)
                               Statements
                                          Turtle
                                                 Open in playground
{
                                                                     Ingut
  "@context": {
    "@version": 1.1,
    "schema": "http://schema.org/",
    "name": "schema:name",
    "body": "schema:articleBody",
    "words": "schema:wordCount",
    "post": {
      "@id": "schema:blogPost",
      "@container": "@id",
      "@context": {
        "@base": "http://example.com/posts/"
      }
    }
  },
  "@id": "http://example.com/",
  "@type": "schema:Blog",
  "name": "World Financial News",
  "post": {
    "1/en": {
      "body": "World commodities were up today with heavy trading of cr
      "words": 1539
    },
    "1/de": {
      "body": "Die Werte an Warenbörsen stiegen im Sog eines starken Ha
      "words": 1204
    }
  }
}
```

In the example above, the post <u>term</u> has been marked as an <u>id map</u>. The http://example.com/posts/1/en and http://example.com/posts/1/de keys will be interpreted as the @id property of the node object value.

The interpretation of the data above is exactly the same as that in $\S 4.6.1$ Data Indexing using a JSON-LD processor.

The value of <code>@container</code> can also be an array containing both <code>@id</code> and <code>@set</code>. When <code>compacting</code>, this ensures that a <code>JSON-LD</code> processor will use the <code>array</code> form for all values of node identifiers.

EXAMPLE 104: Indexing data in JSON-LD by node identifiers with @set representation

```
Turtle
                                                 Open in playground
 Compacted (Input)
                Expanded (Result)
                               Statements
{
                                                                    Input
  "@context": {
    "@version": 1.1,
    "schema": "http://schema.org/",
    "name": "schema:name",
    "body": "schema:articleBody",
    "words": "schema:wordCount",
    "post": {
      "@id": "schema:blogPost",
      "@container": ["@id", "@set"]
    }
  },
  "@id": "http://example.com/",
  "@type": "schema:Blog",
  "name": "World Financial News",
  "post": {
    "http://example.com/posts/1/en": [{
      "body": "World commodities were up today with heavy trading of cr
      "words": 1539
    }],
    "http://example.com/posts/1/de": [{
      "body": "Die Werte an Warenbörsen stiegen im Sog eines starken Ha
      "words": 1204
    }]
  }
}
```

The special index <code>@none</code> is used for indexing <u>node objects</u> which do not have an <code>@id</code>, which is useful to maintain a normalized representation. The <code>@none</code> index may also be a term which expands to <code>@none</code>, such as the term *none* used in the example below.

EXAMPLE 105: Indexing data in JSON-LD by node identifiers using @none

```
Statements
                                                Open in playground
 Compacted (Input)
                Expanded (Result)
                                         Turtle
{
                                                                    Input
  "@context": {
    "@version": 1.1,
    "schema": "http://schema.org/",
    "name": "schema:name",
    "body": "schema:articleBody",
    "words": "schema:wordCount",
    "post": {
      "@id": "schema:blogPost",
      "@container": "@id"
    },
    "none": "@none"
  },
  "@id": "http://example.com/",
  "@type": "schema:Blog",
  "name": "World Financial News",
  "post": {
    "http://example.com/posts/1/en": {
      "body": "World commodities were up today with heavy trading of cr
      "words": 1539
    },
    "http://example.com/posts/1/de": {
      "body": "Die Werte an Warenbörsen stiegen im Sog eines starken Ha
      "words": 1204
    },
    "none": {
      "body": "Description for object without an @id",
      "words": 20
    }
  }
}
```

NOTE

<u>Id maps</u> are a new feature in JSON-LD 1.1.

§ 4.6.4 Node Type Indexing

This section is non-normative.

In addition to <u>id</u> and <u>index maps</u>, JSON-LD introduces the notion of <u>type maps</u> for structuring data. The type indexing feature allows an author to structure data using a simple key-value map where the keys map to <u>IRIs</u>. This enables data to be structured based on the <u>@type</u> of specific <u>node objects</u>. In JSON-LD such data can be specified by associating the <u>@type keyword</u> with a <u>@container</u> declaration in the context:



In the example above, the affiliation <u>term</u> has been marked as a <u>type map</u>. The <u>schema:Corporation</u> and <u>schema:ProfessionalService</u> keys will be interpreted as the <u>@type</u> property of the <u>node object</u> value.

The value of <code>@container</code> can also be an array containing both <code>@type</code> and <code>@set</code>. When <code>compacting</code>, this ensures that a <code>JSON-LD</code> processor will use the <code>array</code> form for all values of types.

$\underline{\text{EXAMPLE 107}}$: Indexing data in JSON-LD by type with @set

```
representation
 Compacted (Input)
                                          Turtle
                                                  Open in playground
                Expanded (Result)
                               Statements
{
                                                                      Input
  "@context": {
    "@version": 1.1,
    "schema": "http://schema.org/",
    "name": "schema:name",
    "affiliation": {
      "@id": "schema:affiliation",
      "@container": ["@type", "@set"]
    }
  },
  "name": "Manu Sporny",
  "affiliation": {
    "schema:Corporation": [{
      "@id": "https://digitalbazaar.com/",
      "name": "Digital Bazaar"
    }],
    "schema:ProfessionalService": [{
      "@id": "https://spec-ops.io",
      "name": "Spec-Ops"
    }]
  }
}
```

The special index <code>@none</code> is used for indexing <u>node objects</u> which do not have an <code>@type</code>, which is useful to maintain a normalized representation. The <code>@none</code> index may also be a term which expands to <code>@none</code>, such as the term *none* used in the example below.

EXAMPLE 108: Indexing data in JSON-LD by type using @none

```
Compacted (Input)
                Expanded (Result)
                               Statements
                                          Turtle
                                                 Open in playground
{
                                                                     Input
  "@context": {
    "@version": 1.1,
    "schema": "http://schema.org/",
    "name": "schema:name",
    "affiliation": {
      "@id": "schema:affiliation",
      "@container": "@type"
    },
    "none": "@none"
  },
  "name": "Manu Sporny",
  "affiliation": {
    "schema:Corporation": {
      "@id": "https://digitalbazaar.com/",
      "name": "Digital Bazaar"
    },
    "schema:ProfessionalService": {
      "@id": "https://spec-ops.io",
      "name": "Spec-Ops"
    },
    "none": {
      "@id": "https://greggkellogg.net/",
      "name": "Gregg Kellogg"
    }
  }
}
```

As with <u>id maps</u>, when used with <u>@type</u>, a container may also include <u>@set</u> to ensure that key values are always contained in an array.

NOTE

Type maps are a new feature in JSON-LD 1.1.

§ 4.7 Included Nodes

This section is non-normative.

Sometimes it is also useful to list node objects as part of another node object. For instance, to represent a set of resources which are used by some other resource. Included blocks may be also be used to collect such secondary node objects which can be referenced from a primary node object. For an example, consider a node object containing a list of different items, some of which share some common elements:

```
EXAMPLE 109: Included Blocks
{
                                                                  Input
  "@context": {
     "@version": 1.1,
     "@vocab": "http://example.org/",
     "classification": {"@type": "@vocab"},
     "service": {"@type": "@vocab"}
  },
   "@id": "http://example.org/base/1",
   "@type": "Thing-with-Items",
  "items": [{
     "@id":"http://example.org/base/2",
     "classification": "enum#c6",
     "service": "enum#s2"
     "@id": "http://example.org/base/3",
     "classification": "enum#c6"
  }],
  "@included": [{
     "@id": "http://example.org/enum#c6",
     "@type": "Type",
     "label": "Classification 6"
     "@id": "http://example.org/enum#s2",
     "@type": "Service",
     "label": "Login Service"
  }]
}
```

When <u>flattened</u>, this will move the enum: c6 and enum: s2 elements from the included block into the outer array.

EXAMPLE 110: Flattened form for included blocks

Flattened (Result) Statements Turtle Open in playground Result [{ "@id": "http://example.org/base/1", "@type": ["http://example.org/Thing-with-Items"], "http://example.org/items": [{"@id": "http://example.org/base/2"}, {"@id": "http://example.org/base/3"} 1 }, { "@id": "http://example.org/enum#c6", "@type": ["http://example.org/Type"], "http://example.org/label": [{"@value": "Classification 6 }, { "@id": "http://example.org/enum#s2", "@type": ["http://example.org/Service"], "http://example.org/label": [{"@value": "Login Service"}] }, { "@id": "http://example.org/base/2", "http://example.org/classification": [{"@id": "http://example.org/enum#c6"}], "http://example.org/service": [{"@id": "http://example.org/enum#s2"} 1 }, { "@id": "http://example.org/base/3", "http://example.org/classification": [{"@id": "http://example.org/enum#c6"}] }]

Included resources are described in <u>Inclusion of Related Resources</u> of <u>JSON</u> <u>API</u> [JSON.API] as a way to include related resources associated with some primary resource; <u>@included</u> provides an analogous possibility in JSON-LD.

As a by product of the use of @included within $\underline{node\ objects}$, a $\underline{map}\ may$ contain only @included, to provide a feature similar to that described in § $\underline{4.1}$ $\underline{Advanced\ Context\ Usage}$, where @graph is used to described disconnected nodes.

EXAMPLE 111: Describing disconnected nodes with @included

```
Compacted (Input)
                Expanded (Result)
                               Flattened
                                        Statements
                                                   Turtle
Open in playground
                                                                     Input
  "@context": {
    "Person": "http://xmlns.com/foaf/0.1/Person",
    "name": "http://xmlns.com/foaf/0.1/name",
    "knows": {"@id": "http://xmlns.com/foaf/0.1/knows", "@type": "@id"}
  },
  "@included": [{
    "@id": "http://manu.sporny.org/about#manu",
    "@type": "Person",
    "name": "Manu Sporny",
    "knows": "https://greggkellogg.net/foaf#me"
    "@id": "https://greggkellogg.net/foaf#me",
    "@type": "Person",
    "name": "Gregg Kellogg",
    "knows": "http://manu.sporny.org/about#manu"
  }]
}
```

However, in contrast to $\underline{\mathtt{@graph}}$, $\underline{\mathtt{@included}}$ does not interact with other $\underline{\mathtt{properties}}$ contained within the same $\underline{\mathtt{map}}$, a feature discussed further in § 4.9 Named Graphs.

§ 4.8 Reverse Properties

This section is non-normative.

JSON-LD serializes directed <u>graphs</u>. That means that every <u>property</u> points from a <u>node</u> to another <u>node</u> or <u>value</u>. However, in some cases, it is desirable to serialize in the reverse direction. Consider for example the case where a person and its children should be described in a document. If the used vocabulary does not provide a *children* <u>property</u> but just a <u>parent</u> <u>property</u>, every <u>node</u> representing a child would have to be expressed with a <u>property</u> pointing to the parent as in the following example.

EXAMPLE 112: A document with children linking to their parent

```
Open in playground
 Compacted (Input)
                Expanded (Result)
                               Statements
                                          Turtle
[
                                                                      Input
  {
    "@id": "#homer",
    "http://example.com/vocab#name": "Homer"
    "@id": "#bart",
    "http://example.com/vocab#name": "Bart",
    "http://example.com/vocab#parent": { "@id": "#homer" }
  }, {
    "@id": "#lisa",
    "http://example.com/vocab#name": "Lisa",
    "http://example.com/vocab#parent": { "@id": "#homer" }
  }
]
```

Expressing such data is much simpler by using JSON-LD's @reverse keyword:

EXAMPLE 113: A person and its children using a reverse property Compacted (Input) Expanded (Result) Flattened **Statements** Turtle Open in playground "@id": "#homer", "http://example.com/vocab#name": "Homer", "@reverse": { "http://example.com/vocab#parent": ["@id": "#bart", "http://example.com/vocab#name": "Bart" }, { "@id": "#lisa", "http://example.com/vocab#name": "Lisa" }] } }

The <u>@reverse keyword</u> can also be used in <u>expanded term definitions</u> to create reverse properties as shown in the following example:

EXAMPLE 114: Using @reverse to define reverse properties

```
Compacted (Input)
                 Expanded (Result)
                                 Flattened
                                                     Turtle
                                          Statements
Open in playground
                                                                        Input
  "@context": { "name": "http://example.com/vocab#name",
    "children": { "@reverse": "http://example.com/vocab#parent" }
  },
  "@id": "#homer",
  "name": "Homer",
  "children": [
    {
       "@id": "#bart",
       "name": "Bart"
    }, {
       "@id": "#lisa",
      "name": "Lisa"
    }
  ]
}
```

§ 4.9 Named Graphs

This section is non-normative.

At times, it is necessary to make statements about a <u>graph</u> itself, rather than just a single <u>node</u>. This can be done by grouping a set of <u>nodes</u> using the <u>@graph keyword</u>. A developer may also name data expressed using the <u>@graph keyword</u> by pairing it with an <u>@id keyword</u> as shown in the following example:

EXAMPLE 115: Identifying and making statements about a graph

```
Open in playground
 Compacted (Input)
                Expanded (Result)
                               Statements
                                          TriG
{
                                                                    Input
  "@context": {
    "generatedAt": {
      "@id": "http://www.w3.org/ns/prov#generatedAtTime",
      "@type": "http://www.w3.org/2001/XMLSchema#dateTime"
    },
    "Person": "http://xmlns.com/foaf/0.1/Person",
    "name": "http://xmlns.com/foaf/0.1/name",
    "knows": {"@id": "http://xmlns.com/foaf/0.1/knows", "@type": "@id"}
  },
  "@id": "http://example.org/foaf-graph",
  "generatedAt": "2012-04-09T00:00:00",
  "@graph": [
    {
      "@id": "http://manu.sporny.org/about#manu",
      "@type": "Person",
      "name": "Manu Sporny",
      "knows": "https://greggkellogg.net/foaf#me"
    }, {
      "@id": "https://greggkellogg.net/foaf#me",
      "@type": "Person",
      "name": "Gregg Kellogg",
      "knows": "http://manu.sporny.org/about#manu"
    }
  ]
}
```

The example above expresses a <u>named graph</u> that is identified by the <u>IRI</u> http://example.org/foaf-graph. That graph is composed of the statements about Manu and Gregg. Metadata about the graph itself is expressed via the generatedAt property, which specifies when the graph was generated.

When a JSON-LD document's top-level structure is a <u>map</u> that contains no other keys than <u>@graph</u> and optionally <u>@context</u> (properties that are not mapped to an <u>IRI</u> or a <u>keyword</u> are ignored), <u>@graph</u> is considered to express the otherwise implicit <u>default graph</u>. This mechanism can be useful when a number of <u>nodes</u> exist at the document's top level that share the same <u>context</u>, which is, e.g., the case when a document is <u>flattened</u>. The <u>@graph</u> keyword collects such nodes in an <u>array</u> and allows the use of a shared context.

EXAMPLE 116: Using @graph to explicitly express the default graph

```
Open in playground
 Compacted (Input)
                 Expanded (Result)
                                            TriG
                                Statements
{
                                                                      Input
  "@context": {
    "@vocab": "http://xmlns.com/foaf/0.1/"
  },
  "@graph": [
    {
      "@id": "http://manu.sporny.org/about#manu",
      "@type": "Person",
      "name": "Manu Sporny"
    }, {
       "@id": "https://greggkellogg.net/foaf#me",
      "@type": "Person",
      "name": "Gregg Kellogg"
    }
  ]
}
```

In this case, <u>embedding</u> can not be used as the graph contains unrelated nodes. This is equivalent to using multiple <u>node objects</u> in array and defining the <u>@context</u> within each node object:

EXAMPLE 117: Context needs to be duplicated if @graph is not used

```
Compacted (Input)
                Expanded (Result)
                               Statements
                                          TriG
                                                 Open in playground
[
                                                                    Input
 {
    "@context": {
      "@vocab": "http://xmlns.com/foaf/0.1/",
      "knows": {"@type": "@id"}
    },
    "@id": "http://manu.sporny.org/about#manu",
    "@type": "Person",
    "name": "Manu Sporny",
    "knows": "https://greggkellogg.net/foaf#me"
 },
 {
    "@context": {
      "@vocab": "http://xmlns.com/foaf/0.1/",
      "knows": {"@type": "@id"}
    "@id": "https://greggkellogg.net/foaf#me",
    "@type": "Person",
    "name": "Gregg Kellogg",
    "knows": "http://manu.sporny.org/about#manu"
 }
]
```

§ 4.9.1 Graph Containers

This section is non-normative.

In some cases, it is useful to logically partition data into separate graphs, without making this explicit within the JSON expression. For example, a JSON document may contain data against which other metadata is asserted and it is useful to separate this data in the data model using the notion of named graphs, without the syntactic overhead associated with the ggraph keyword.

An <u>expanded term definition</u> can use <u>@graph</u> as the value of <u>@container</u>. This indicates that values of this <u>term</u> should be considered to be <u>named graphs</u>, where the <u>graph name</u> is an automatically assigned <u>blank node identifier</u> creating an <u>implicitly named graph</u>. When expanded, these become <u>simple</u> graph objects.

A different example uses an anonymously named graph as follows:

EXAMPLE 118: Implicitly named graph

```
Compacted (Input)
                Expanded (Result)
                                Statements
                                           TriG
                                                  Open in playground
{
                                                                      Input
  "@context": {
    "@version": 1.1,
    "@base": "http://dbpedia.org/resource/",
    "said": "http://example.com/said",
    "wrote": {"@id": "http://example.com/wrote", "@container": "@graph"
  },
  "@id": "William Shakespeare",
  "wrote": {
    "@id": "Richard III of England",
    "said": "My kingdom for a horse"
  }
}
```

The example above expresses an anonymously <u>named graph</u> making a statement. The <u>default graph</u> includes a statement saying that the <u>subject</u> wrote that statement. This is an example of separating statements into a <u>named graph</u>, and then making assertions about the statements contained within that named graph.

NOTE

Strictly speaking, the value of such a <u>term</u> is not a <u>named graph</u>, rather it is the <u>graph name</u> associated with the <u>named graph</u>, which exists separately within the dataset.

NOTE

Graph Containers are a new feature in JSON-LD 1.1.

§ 4.9.2 Named Graph Data Indexing

This section is non-normative.

In addition to indexing <u>node objects</u> by index, <u>graph objects</u> may also be indexed by an index. By using the <u>@graph</u> container type, introduced in <u>§ 4.9.1</u> <u>Graph Containers</u> in addition to <u>@index</u>, an object value of such a property is

treated as a key-value map where the keys do not map to <u>IRIs</u>, but are taken from an <u>@index</u> property associated with <u>named graphs</u> which are their values. When expanded, these must be simple graph objects

The following example describes a <u>default graph</u> referencing multiple named graphs using an index map.

EXAMPLE 119: Indexing graph data in JSON-LD Expanded (Result) Open in playground Compacted (Input) Statements TriG { Inpui "@context": { "@version": 1.1, "schema": "http://schema.org/", "name": "schema:name", "body": "schema:articleBody", "words": "schema:wordCount", "post": { "@id": "schema:blogPost", "@container": ["@graph", "@index"] } }, "@id": "http://example.com/", "@type": "schema:Blog", "name": "World Financial News", "post": { "en": { "@id": "http://example.com/posts/1/en", "body": "World commodities were up today with heavy trading of c "words": 1539 }, "de": { "@id": "http://example.com/posts/1/de", "body": "Die Werte an Warenbörsen stiegen im Sog eines starken H "words": 1204 } } }

As with <u>index maps</u>, when used with <u>@graph</u>, a container may also include <u>@set</u> to ensure that key values are always contained in an array.

The special index @none is used for indexing graphs which do not have an @index key, which is useful to maintain a normalized representation. Note, however, that compacting a document where multiple unidentified named

graphs are compacted using the <code>@none</code> index will result in the content of those graphs being merged. To prevent this, give each graph a distinct <code>@index</code> key.

EXAMPLE 120: Indexing graphs using @none for no index

```
Open in playground
 Compacted (Input)
                Expanded (Result)
                                          TriG
                               Statements
{
                                                                    Input
  "@context": {
     "@version": 1.1,
     "schema": "http://schema.org/",
     "name": "schema:name",
     "body": "schema:articleBody",
     "words": "schema:wordCount",
     "post": {
       "@id": "schema:blogPost",
       "@container": ["@graph", "@index"]
     }
  },
  "@id": "http://example.com/",
  "@type": "schema:Blog",
  "name": "World Financial News",
  "post": {
     "en": {
       "@id": "http://example.com/posts/1/en",
       "body": "World commodities were up today with heavy trading of c
       "words": 1539
     },
     "@none": {
       "@id": "http://example.com/posts/1/no-language",
       "body": "Die Werte an Warenbörsen stiegen im Sog eines starken F
       "words": 1204
     }
  }
}
```

NOTE

Named Graph Data Indexing is a new feature in JSON-LD 1.1.

§ 4.9.3 Named Graph Indexing

This section is non-normative.

In addition to indexing <u>node objects</u> by identifier, <u>graph objects</u> may also be indexed by their <u>graph name</u>. By using the <u>@graph</u> container type, introduced in § 4.9.1 <u>Graph Containers</u> in addition to <u>@id</u>, an object value of such a property is treated as a key-value map where the keys represent the identifiers of <u>named graphs</u> which are their values.

The following example describes a $\underline{\text{default graph}}$ referencing multiple named graphs using an id map.

EXAMPLE 121: Referencing named graphs using an id map

```
Compacted (Input)
                Expanded (Result)
                              Statements
                                          TriG
                                                Open in playground
{
                                                                    Ingut
  "@context": {
    "@version": 1.1,
    "generatedAt": {
      "@id": "http://www.w3.org/ns/prov#generatedAtTime",
      "@type": "http://www.w3.org/2001/XMLSchema#dateTime"
    },
    "Person": "http://xmlns.com/foaf/0.1/Person",
    "name": "http://xmlns.com/foaf/0.1/name",
    "knows": {
      "@id": "http://xmlns.com/foaf/0.1/knows",
      "@type": "@id"
    },
    "graphMap": {
      "@id": "http://example.org/graphMap",
      "@container": ["@graph", "@id"]
    }
  },
  "@id": "http://example.org/foaf-graph",
  "generatedAt": "2012-04-09T00:00:00",
  "graphMap": {
    "http://manu.sporny.org/about": {
      "@id": "http://manu.sporny.org/about#manu",
      "@type": "Person",
      "name": "Manu Sporny",
      "knows": "https://greggkellogg.net/foaf#me"
    },
    "https://greggkellogg.net/foaf": {
      "@id": "https://greggkellogg.net/foaf#me",
      "@type": "Person",
      "name": "Gregg Kellogg",
      "knows": "http://manu.sporny.org/about#manu"
    }
  }
}
```

As with <u>id maps</u>, when used with <u>@graph</u>, a container may also include <u>@set</u> to ensure that key values are always contained in an array.

As with <u>id maps</u>, the special index <u>@none</u> is used for indexing <u>named graphs</u> which do not have an <u>@id</u>, which is useful to maintain a normalized representation. The <u>@none</u> index may also be a term which expands to <u>@none</u>.

Note, however, that if multiple graphs are represented without an @id, they will be merged on expansion. To prevent this, use @none judiciously, and consider giving graphs their own distinct identifier.

EXAMPLE 122: Referencing named graphs using an id map with @none

```
Compacted (Input)
                Expanded (Result)
                                          TriG
                                                Open in playground
                              Statements
{
                                                                    Input
  "@context": {
    "@version": 1.1,
    "generatedAt": {
      "@id": "http://www.w3.org/ns/prov#generatedAtTime",
      "@type": "http://www.w3.org/2001/XMLSchema#dateTime"
    },
    "Person": "http://xmlns.com/foaf/0.1/Person",
    "name": "http://xmlns.com/foaf/0.1/name",
    "knows": {"@id": "http://xmlns.com/foaf/0.1/knows", "@type": "@id"}
    "graphMap": {
      "@id": "http://example.org/graphMap",
      "@container": ["@graph", "@id"]
    }
  },
  "@id": "http://example.org/foaf-graph",
  "generatedAt": "2012-04-09T00:00:00",
  "graphMap": {
    "@none": [{
      "@id": "http://manu.sporny.org/about#manu",
      "@type": "Person",
      "name": "Manu Sporny",
      "knows": "https://greggkellogg.net/foaf#me"
    }, {
      "@id": "https://greggkellogg.net/foaf#me",
      "@type": "Person",
      "name": "Gregg Kellogg",
      "knows": "http://manu.sporny.org/about#manu"
    }]
  }
}
```

NOTE

Graph Containers are a new feature in JSON-LD 1.1.

§ 4.10 Loading Documents

This section is non-normative.

The JSON-LD 1.1 Processing Algorithms and API specification [JSON-LD11-API] defines the interface to a JSON-LD Processor and includes a number of methods used for manipulating different forms of JSON-LD (see § 5. Forms of JSON-LD). This includes a general mechanism for loading remote documents, including referenced JSON-LD documents and remote contexts, and potentially extracting embedded JSON-LD from other formats such as [HTML]. This is more fully described in Remote Document and Context Retrieval in [JSON-LD11-API].

A <u>documentLoader</u> can be useful in a number of contexts where loading remote documents can be problematic:

- Remote context documents should be cached to prevent overloading the location of the remote context for each request. Normally, an HTTP caching infrastructure might be expected to handle this, but in some contexts this might not be feasible. A <u>documentLoader</u> implementation might provide separate logic for performing such caching.
- Non-standard URL schemes may not be widely implemented, or may have behavior specific to a given application domain. A <u>documentLoader</u> can be defined to implement document retrieval semantics.
- Certain well-known contexts may be statically cached within a
 <u>documentLoader</u> implementation. This might be particularly useful in
 embedded applications, where it is not feasible, or even possible, to
 access remote documents.
- For security purposes, the act of remotely retrieving a document may provide a signal of application behavior. The judicious use of a <u>documentLoader</u> can isolate the application and reduce its online fingerprint.

§ 5. Forms of JSON-LD

This section is non-normative.

As with many data formats, there is no single correct way to describe data in JSON-LD. However, as JSON-LD is used for describing graphs, certain transformations can be used to change the shape of the data, without changing its meaning as Linked Data.

Expanded Document Form

<u>Expansion</u> is the process of taking a JSON-LD document and applying a <u>context</u> so that the <u>@context</u> is no longer necessary. This process is described further in § 5.1 Expanded Document Form.

Compacted Document Form

<u>Compaction</u> is the process of applying a provided <u>context</u> to an existing JSON-LD document. This process is described further in § 5.2 Compacted Document Form.

Flattened Document Form

<u>Flattening</u> is the process of extracting embedded nodes to the top level of the JSON tree, and replacing the embedded node with a reference, creating blank node identifiers as necessary. This process is described further in § 5.3 Flattened Document Form.

Framed Document Form

<u>Framing</u> is used to shape the data in a JSON-LD document, using an example <u>frame</u> document which is used to both match the <u>flattened</u> data and show an example of how the resulting data should be shaped. This process is described further in § 5.4 Framed Document Form.

§ 5.1 Expanded Document Form

This section is non-normative.

The JSON-LD 1.1 Processing Algorithms and API specification [JSON-LD11-API] defines a method for *expanding* a JSON-LD document. *Expansion* is the process of taking a JSON-LD document and applying a <u>context</u> such that all IRIs, types, and values are expanded so that the @context is no longer necessary.

For example, assume the following ISON-LD input document:

Input

EXAMPLE 123: Sample JSON-LD document to be expanded

```
"@context": {
    "name": "http://xmlns.com/foaf/0.1/name",
    "homepage": {
        "@id": "http://xmlns.com/foaf/0.1/homepage",
        "@type": "@id"
     }
},
"name": "Manu Sporny",
"homepage": "http://manu.sporny.org/"
}
```

Running the JSON-LD <u>Expansion algorithm</u> against the JSON-LD input document provided above would result in the following output:

EXAMPLE 124: Expanded form for the previous example

JSON-LD's media type defines a profile parameter which can be used to signal or request *expanded document form*. The profile URI identifying <u>expanded document form</u> is http://www.w3.org/ns/json-ld#expanded.

§ 5.2 Compacted Document Form

This section is non-normative.

The JSON-LD 1.1 Processing Algorithms and API specification [JSON-LD11-API] defines a method for *compacting* a JSON-LD document. *Compaction* is

the process of applying a developer-supplied <u>context</u> to shorten <u>IRIs</u> to <u>terms</u> or <u>compact IRIs</u> and JSON-LD values expressed in expanded form to simple values such as <u>strings</u> or <u>numbers</u>. Often this makes it simpler to work with document as the data is expressed in application-specific terms. Compacted documents are also typically easier to read for humans.

For example, assume the following JSON-LD input document:

Additionally, assume the following developer-supplied JSON-LD context:

```
EXAMPLE 126: Sample context

{
    "@context": {
        "name": "http://xmlns.com/foaf/0.1/name",
        "homepage": {
            "@id": "http://xmlns.com/foaf/0.1/homepage",
            "@type": "@id"
        }
    }
}
```

Running the JSON-LD <u>Compaction algorithm</u> given the <u>context</u> supplied above against the JSON-LD input document provided above would result in the following output:

EXAMPLE 127: Compact form of the sample document once sample context has been applied

```
{
  "@context": {
    "name": "http://xmlns.com/foaf/0.1/name",
    "homepage": {
        "@id": "http://xmlns.com/foaf/0.1/homepage",
        "@type": "@id"
     }
},
  "name": "Manu Sporny",
  "homepage": "http://manu.sporny.org/"
}
```

<u>JSON-LD's media type</u> defines a <u>profile</u> parameter which can be used to signal or request *compacted document form*. The profile URI identifying compacted document form is http://www.w3.org/ns/json-ld#compacted.

The details of Compaction are described in the <u>Compaction algorithm</u> in <u>[JSON-LD11-API]</u>. This section provides a short description of how the algorithm operates as a guide to authors creating <u>contexts</u> to be used for *compacting* JSON-LD documents.

The purpose of compaction is to apply the <u>term definitions</u>, <u>vocabulary mapping</u>, <u>default language</u>, and <u>base IRI</u> to an existing JSON-LD document to cause it to be represented in a form that is tailored to the use of the JSON-LD document directly as JSON. This includes representing values as <u>strings</u>, rather than <u>value objects</u>, where possible, shortening the use of <u>list objects</u> into simple <u>arrays</u>, reversing the relationship between <u>nodes</u>, and using data maps to index into multiple values instead of representing them as an array of values.

§ 5.2.1 Shortening IRIs

This section is non-normative.

In an expanded JSON-LD document, <u>IRIs</u> are always represented as absolute <u>IRIs</u>. In many cases, it is preferable to use a shorter version, either a <u>relative IRI</u> reference, <u>compact IRI</u>, or <u>term</u>. Compaction uses a combination of elements in a context to create a shorter form of these IRIs. See § 4.1.2

<u>Default Vocabulary</u>, § 4.1.3 Base <u>IRI</u>, and § 4.1.5 Compact IRIs for more details.

The <u>vocabulary mapping</u> can be used to shorten IRIs that may be *vocabulary relative* by removing the <u>IRI</u> prefix that matches the <u>vocabulary mapping</u>.

This is done whenever an <u>IRI</u> is determined to be vocabulary relative, i.e., used as a <u>property</u>, or a value of <u>@type</u>, or as the value of a <u>term</u> described as "@type": "@vocab".

EXAMPLE 128: Compacting using a default vocabulary

Given the following expanded document:

}

```
[{
    "@id": "http://example.org/places#BrewEats",
    "@type": ["http://example.org/Restaurant"],
    "http://example.org/name": [{"@value": "Brew Eats"}]
}]
And the following context:
{
    "@context": {
    "@vocab": "http://example.org/"
}
Context
```

The compaction algorithm will shorten all vocabulary-relative IRIs that begin with http://xmlns.com/foaf/0.1/:

```
{
   "@context": {
      "@vocab": "http://example.org/"
},
   "@id": "http://example.org/places#BrewEats",
   "@type": "Restaurant",
   "name": "Brew Eats"
}
```

Result

Note that two IRIs were shortened, unnecessary arrays are removed, and simple string values are replaced with the string.

See <u>Security Considerations</u> in § C. IANA Considerations for a discussion on how string vocabulary-relative <u>IRI</u> resolution via concatenation.

EXAMPLE 129: Compacting using a base IRI

Given the following expanded document:

```
[{
                                                                      Input
   "@id": "http://example.com/document.jsonld",
   "http://www.w3.org/2000/01/rdf-schema#label": [{"@value": "Ju
 }]
And the following context:
{
                                                                   Context
  "@context": {
    "@base": "http://example.com/",
    "label": "http://www.w3.org/2000/01/rdf-schema#label"
  }
}
The compaction algorithm will shorten all document-relative IRIs that
begin with <a href="http://example.com/">http://example.com/</a>:
{
                                                                    Result
  "@context": {
    "@base": "http://example.com/",
    "label": "http://www.w3.org/2000/01/rdf-schema#label"
  },
  "@id": "document.jsonld",
  "label": "Just a simple document"
}
```

§ 5.2.2 Representing Values as Strings

This section is non-normative.

To be unambiguous, the <u>expanded document form</u> always represents <u>nodes</u> and values using <u>node objects</u> and <u>value objects</u>. Moreover, property values are always contained within an array, even when there is only one value. Sometimes this is useful to maintain a uniformity of access, but most JSON data use the simplest possible representation, meaning that <u>properties</u> have single values, which are represented as <u>strings</u> or as structured values such as <u>node objects</u>. By default, <u>compaction</u> will represent values which are simple strings as <u>strings</u>, but sometimes a value is an <u>IRI</u>, a date, or some other typed value for which a simple string representation would loose

information. By specifying this within a <u>term definition</u>, the semantics of a string value can be inferred from the definition of the <u>term</u> used as a property. See § 4.2 Describing Values for more details.

EXAMPLE 130: Coercing Values to Strings

Given the following expanded document:

```
[{
                                                                  Input
   "http://example.com/plain": [
     {"@value": "string"},
     {"@value": true},
     {"@value": 1}
   ],
   "http://example.com/date": [
       "@value": "2018-02-16",
       "@type": "http://www.w3.org/2001/XMLSchema#date"
     }
   ],
   "http://example.com/en": [
     {"@value": "English", "@language": "en"}
   ],
   "http://example.com/iri": [
     {"@id": "http://example.com/some-location"}
   ]
}]
And the following context:
{
                                                              Context
   "@context": {
     "@vocab": "http://example.com/",
     "date": {"@type": "http://www.w3.org/2001/XMLSchema#dat
     "en": {"@language": "en"},
     "iri": {"@type": "@id"}
   }
}
```

The compacted version will use string values for the defined terms when the values match the <u>term definition</u>. Note that there is no term defined for "plain", that is created automatically using the <u>vocabulary mapping</u>. Also, the other native values, 1 and <u>true</u>, can be represented without defining a specific type mapping.

```
{
   "@context": {
      "@vocab": "http://example.com/",
      "date": {"@type": "http://www.w3.org/2001/XMLSchema#date"},
      "en": {"@language": "en"},
      "iri": {"@type": "@id"}
},
   "plain": ["string", true, 1],
   "date": "2018-02-16",
   "en": "English",
   "iri": "http://example.com/some-location"
}
```

§ 5.2.3 Representing Lists as Arrays

This section is non-normative.

As described in § 4.3.1 Lists, JSON-LD has an expanded syntax for representing ordered values, using the <code>@list</code> keyword. To simplify the representation in JSON-LD, a term can be defined with "@container": "@list" which causes all values of a property using such a term to be considered ordered.

EXAMPLE 131: Using Arrays for Lists

```
Given the following expanded document:
```

```
[{
                                                                   Input
   "http://xmlns.com/foaf/0.1/nick": [{
     "@list": [
       {"@value": "joe"},
       {"@value": "bob"},
       {"@value": "jaybee"}
  }]
}]
And the following context:
{
                                                               Context
  "@context": {
    "nick": {
      "@id": "http://xmlns.com/foaf/0.1/nick",
      "@container": "@list"
    }
  }
}
The compacted version eliminates the explicit list object.
   "@context": {
     "nick": {
       "@id": "http://xmlns.com/foaf/0.1/nick",
       "@container": "@list"
     }
   },
   "nick": [ "joe", "bob", "jaybee" ]
}
```

§ 5.2.4 Reversing Node Relationships

This section is non-normative.

In some cases, the property used to relate two nodes may be better expressed if the nodes have a reverse direction, for example, when describing a

relationship between two people and a common parent. See § 4.8 Reverse Properties for more details.

EXAMPLE 132: Reversing Node Relationships

Given the following expanded document:

```
[{
                                                                  Input
   "@id": "http://example.org/#homer",
   "http://example.com/vocab#name": [{"@value": "Homer"}],
   "@reverse": {
     "http://example.com/vocab#parent": [{
       "@id": "http://example.org/#bart",
       "http://example.com/vocab#name": [{"@value": "Bart"}]
     }, {
       "@id": "http://example.org/#lisa",
       "http://example.com/vocab#name": [{"@value": "Lisa"}]
     }]
   }
}]
And the following context:
                                                              Contex
   "@context": {
     "name": "http://example.com/vocab#name",
     "children": { "@reverse": "http://example.com/vocab#par
   }
}
The compacted version eliminates the @reverse property by describing
"children" as the reverse of "parent".
   "@context": {
     "name": "http://example.com/vocab#name",
     "children": { "@reverse": "http://example.com/vocab#parent" }
   "@id": "#homer",
   "name": "Homer",
   "children": [
     { "@id": "#bart", "name": "Bart"},
     { "@id": "#lisa", "name": "Lisa"}
   ]
}
```

Reverse properties can be even more useful when combined with framing,

which can actually make <u>node objects</u> defined at the top-level of a document to become embedded nodes. JSON-LD provides a means to index such values, by defining an appropriate @container definition within a term definition.

§ 5.2.5 Indexing Values

This section is non-normative.

Properties with multiple values are typically represented using an unordered <u>array</u>. This means that an application working on an internalized representation of that JSON would need to iterate through the values of the array to find a value matching a particular pattern, such as a <u>language</u>tagged string using the language en.

EXAMPLE 133: Indexing language-tagged strings

Given the following expanded document:

```
[{
                                                                  Input
   "@id": "http://example.com/queen",
   "http://example.com/vocab/label": [
     {"@value": "The Queen", "@language": "en"},
     {"@value": "Die Königin", "@language": "de"},
     {"@value": "Ihre Majestät", "@language": "de"}
   ]
}]
And the following context:
{
                                                              Context
   "@context": {
     "vocab": "http://example.com/vocab/",
     "label": {
       "@id": "vocab:label",
       "@container": "@language"
     }
   }
}
```

The compacted version uses a <u>map</u> value for "label", with the keys representing the <u>language tag</u> and the values are the <u>strings</u> associated with the relevant <u>language tag</u>.

```
{
  "@context": {
    "vocab": "http://example.com/vocab/",
    "label": {
        "@id": "vocab:label",
        "@container": "@language"
    }
},
  "@id": "http://example.com/queen",
  "label": {
        "en": "The Queen",
        "de": [ "Die Königin", "Ihre Majestät" ]
}
```

Data can be indexed on a number of different keys, including @id, @type, @language, @index and more. See § 4.6 Indexed Values and § 4.9 Named Graphs for more details.

§ 5.2.6 Normalizing Values as Objects

This section is non-normative.

Sometimes it's useful to compact a document, but keep the node object and value object representations. For this, a term definition can set "@type": "@none". This causes the <u>Value Compaction</u> algorithm to always use the object form of values, although components of that value may be compacted.

EXAMPLE 134: Forcing Object Values

Given the following expanded document:

And the following context:

```
{
   "@context": {
     "@version": 1.1,
     "xsd": "http://www.w3.org/2001/XMLSchema#",
     "notype": {"@id": "http://example.com/notype", "@type":
   }
}
```

The compacted version will use string values for the defined terms when the values match the <u>term definition</u>. Also, the other native values, 1 and <u>true</u>, can be represented without defining a specific type mapping.

```
{
  "@context": {
    "@version": 1.1,
    "xsd": "http://www.w3.org/2001/XMLSchema#",
    "notype": {"@id": "http://example.com/notype", "@type": "@none"}
  },
  "notype": [
    {"@value": "string"},
    {"@value": true},
    {"@value": false},
    {"@value": 1},
    {"@value": 10.0},
    {"@value": "plain"},
    {"@value": "false", "@type": "xsd:boolean"},
    {"@value": "english", "@language": "en"},
    {"@value": "2018-02-17", "@type": "xsd:date"},
    {"@id": "http://example.com/iri"}
  1
}
```

§ 5.2.7 Representing Singular Values as Arrays

This section is non-normative.

Generally, when compacting, properties having only one value are represented as strings or maps, while properties having multiple values are represented as an array of strings or maps. This means that applications accessing such properties need to be prepared to accept either representation. To force all values to be represented using an array, a term definition can set "@container": "@set". Moreover, @set can be used in combination with other container settings, for example looking at our language-map example from § 5.2.5 Indexing Values:

EXAMPLE 135: Indexing language-tagged strings and @set

Given the following expanded document:

```
[{
                                                                  Input
   "@id": "http://example.com/gueen",
   "http://example.com/vocab/label": [
     {"@value": "The Queen", "@language": "en"},
     {"@value": "Die Königin", "@language": "de"},
     {"@value": "Ihre Majestät", "@language": "de"}
   ]
}]
And the following context:
{
                                                              Context
   "@context": {
     "@version": 1.1,
     "@vocab": "http://example.com/vocab/",
     "label": {
       "@container": ["@language", "@set"]
     }
   }
}
```

The compacted version uses a \underline{map} value for "label" as before. and the values are the relevant $\underline{strings}$ but always represented using an \underline{array} .

```
{
  "@context": {
    "@version": 1.1,
    "@vocab": "http://example.com/vocab/",
    "label": {
        "@container": ["@language", "@set"]
     }
},
  "@id": "http://example.com/queen",
  "label": {
        "en": ["The Queen"],
        "de": [ "Die Königin", "Ihre Majestät" ]
}
```

Result

§ 5.2.8 Term Selection

This section is non-normative.

When compacting, the <u>Compaction algorithm</u> will compact using a term for a property only when the values of that property match the <u>@container</u>, <u>@type</u>, and <u>@language</u> specifications for that <u>term definition</u>. This can actually split values between different properties, all of which have the same <u>IRI</u>. In case there is no matching <u>term definition</u>, the compaction algorithm will compact using the absolute <u>IRI</u> of the property.

EXAMPLE 136: Term Selection

} }

Given the following expanded document:

```
[{
                                                                Input
   "http://example.com/vocab/property": [
    {"@value": "string"},
    {"@value": true},
    {"@value": 1},
    {"@value": "false", "@type": "http://www.w3.org/2001/XMLScl
    {"@value": "10", "@type": "http://www.w3.org/2001/XMLSchema
    {"@value": "english", "@language": "en"},
    {"@value": "2018-02-17", "@type": "http://www.w3.org/2001/
    {"@id": "http://example.com/some-location"}
   ]
}]
And the following context:
{
                                                            Context
   "@context": {
    "vocab":
               "http://example.com/vocab/",
              "http://www.w3.org/2001/XMLSchema#",
    "xsd":
    "integer": {"@id": "vocab:property", "@type": "xsd:inte
    "date":
              {"@id": "vocab:property", "@type": "xsd:date
    "english": {"@id": "vocab:property", "@language": "en"}
              {"@id": "vocab:property", "@container": "@li
    "list":
               {"@id": "vocab:property", "@type": "@id"}
    "iri":
```

Note that the values that match the "integer", "english", "date", and "iri" terms are properly matched, and that everything that does not explicitly match is added to a property created using a compact <u>IRI</u>.

```
{
                                                              Result
  "@context": {
              "http://example.com/vocab/",
    "vocab":
    "xsd": "http://www.w3.org/2001/XMLSchema#",
    "integer": {"@id": "vocab:property", "@type": "xsd:intege
             {"@id": "vocab:property", "@type": "xsd:date"}
    "english": {"@id": "vocab:property", "@language": "en"},
              {"@id": "vocab:property", "@container": "@list
    "list":
              {"@id": "vocab:property", "@type": "@id"}
    "iri":
  },
  "vocab:property": [
    "string", true, 1,
    {"@value": "false", "@type": "xsd:boolean"}
  ],
  "integer": "10",
  "english": "english",
  "date": "2018-02-17",
  "iri": "http://example.com/some-location"
}
```

§ 5.3 Flattened Document Form

This section is non-normative.

The JSON-LD 1.1 Processing Algorithms and API specification [JSON-LD11-API] defines a method for *flattening* a JSON-LD document. *Flattening* collects all properties of a <u>node</u> in a single <u>map</u> and labels all <u>blank nodes</u> with <u>blank node identifiers</u>. This ensures a shape of the data and consequently may drastically simplify the code required to process JSON-LD in certain applications.

For example, assume the following JSON-LD input document:

EXAMPLE 137: Sample JSON-LD document to be flattened

```
{
   "@context": {
      "name": "http://xmlns.com/foaf/0.1/name",
      "knows": "http://xmlns.com/foaf/0.1/knows"
},
   "@id": "http://me.markus-lanthaler.com/",
   "name": "Markus Lanthaler",
   "knows": [
      {
            "@id": "http://manu.sporny.org/about#manu",
            "name": "Manu Sporny"
      }, {
            "name": "Dave Longley"
      }
   ]
}
```

Input

Running the JSON-LD <u>Flattening algorithm</u> against the JSON-LD input document in the example above and using the same context would result in the following output:

EXAMPLE 138: Flattened and compacted form for the previous example

Open in playground

```
{
  "@context": {
    "name": "http://xmlns.com/foaf/0.1/name",
    "knows": "http://xmlns.com/foaf/0.1/knows"
  },
  "@graph": [{
    "@id": "http://me.markus-lanthaler.com/",
    "name": "Markus Lanthaler",
    "knows": [
      { "@id": "http://manu.sporny.org/about#manu" },
      { "@id": " :b0" }
    1
    "@id": "http://manu.sporny.org/about#manu",
    "name": "Manu Sporny"
  }, {
    "@id": ":b0",
    "name": "Dave Longley"
  }]
}
```

JSON-LD's media type defines a profile parameter which can be used to signal or request *flattened document form*. The profile URI identifying <u>flattened document form</u> is http://www.w3.org/ns/json-ld#flattened. It can be combined with the profile URI identifying <u>expanded document form</u> or compacted document form.

§ 5.4 Framed Document Form

This section is non-normative.

The JSON-LD 1.1 Framing specification [JSON-LD11-FRAMING] defines a method for *framing* a JSON-LD document. <u>Framing</u> is used to shape the data in a JSON-LD document, using an example <u>frame</u> document which is used to both match the <u>flattened</u> data and show an example of how the resulting data should be shaped.

For example, assume the following JSON-LD frame:

EXAMPLE 139: Sample library frame

```
{
    "@context": {
        "@version": 1.1,
        "@vocab": "http://example.org/"
    },
    "@type": "Library",
    "contains": {
        "@type": "Book",
        "contains": {
            "@type": "Chapter"
        }
    }
}
```

Frame

This <u>frame</u> document describes an embedding structure that would place objects with type *Library* at the top, with objects of type *Book* that were linked to the library object using the *contains* property embedded as property values. It also places objects of type *Chapter* within the referencing *Book* object as embedded values of the *Book* object.

When using a flattened set of objects that match the frame components:

EXAMPLE 140: Flattened library objects

```
{
                                                                Input
  "@context": {
    "@vocab": "http://example.org/",
    "contains": {"@type": "@id"}
  },
  "@graph": [{
    "@id": "http://example.org/library",
    "@type": "Library",
    "contains": "http://example.org/library/the-republic"
    "@id": "http://example.org/library/the-republic",
    "@type": "Book",
    "creator": "Plato",
    "title": "The Republic",
    "contains": "http://example.org/library/the-republic#intro
  }, {
    "@id": "http://example.org/library/the-republic#introduction
    "@type": "Chapter",
    "description": "An introductory chapter on The Republic.",
    "title": "The Introduction"
 }]
}
```

The Frame Algorithm can create a new document which follows the structure of the frame:

EXAMPLE 141: Framed library objects

Open in playground

```
{
  "@context": {
    "@version": 1.1,
    "@vocab": "http://example.org/"
  "@id": "http://example.org/library",
  "@type": "Library",
  "contains": {
    "@id": "http://example.org/library/the-republic",
    "@type": "Book",
    "contains": {
      "@id": "http://example.org/library/the-republic#introduction",
      "@type": "Chapter",
      "description": "An introductory chapter on The Republic.",
      "title": "The Introduction"
    "creator": "Plato",
    "title": "The Republic"
  }
}
```

<u>JSON-LD's media type</u> defines a profile parameter which can be used to signal or request *framed document form*. The profile URI identifying framed document form is http://www.w3.org/ns/json-ld#framed.

<u>JSON-LD's media type</u> also defines a profile parameter which can be used to identify a <u>script element</u> in an HTML document containing a frame. The first <u>script element</u> of type <u>application/ld+json;profile=http://www.w3.org/ns/json-ld#frame</u> will be used to find a frame..

§ 6. Modifying Behavior with Link Relationships

Certain aspects of JSON-LD processing can be modified using <u>HTTP Link</u> <u>Headers</u> [RFC8288]. These can be used when retrieving resources that are not, themselves, JSON-LD, but can be interpreted as JSON-LD by using information in a Link Relation.

When processing normal JSON documents, a link relation can be specified using the HTTP_Link_Header returned when fetching a remote document, as described in § 6.1 Interpreting JSON as JSON-LD.

In other cases, a resource may be returned using a representation that cannot easily be interpreted as JSON-LD. Normally, HTTP content negotiation would be used to allow a client to specify a preference for JSON-LD over another representation, but in certain situations, it is not possible or practical for a server to respond appropriately to such requests. For this, an HTTP Link Header can be used to provide an alternate location for a document to be used in place of the originally requested resource, as described in § 6.2 Alternate Document Location.

§ 6.1 Interpreting JSON as JSON-LD

Ordinary JSON documents can be interpreted as JSON-LD by providing an explicit JSON-LD <u>context</u> document. One way to provide this is by using referencing a JSON-LD <u>context</u> document in an <u>HTTP Link Header</u>. Doing so allows JSON to be unambiguously machine-readable without requiring developers to drastically change their documents and provides an upgrade path for existing infrastructure without breaking existing clients that rely on the application/json media type or a media type with a +json suffix as defined in [RFC6839].

In order to use an external context with an ordinary JSON document, when retrieving an ordinary JSON document via HTTP, processors *MUST* attempt to retrieve any JSON-LD document referenced by a Link Header with:

- rel="http://www.w3.org/ns/json-ld#context", and
- type="application/ld+json".

The referenced document *MUST* have a top-level <u>JSON object</u>. The @context <u>entry</u> within that object is added to the top-level <u>JSON object</u> of the referencing document. If an <u>array</u> is at the top-level of the referencing document and its items are <u>JSON objects</u>, the @context subtree is added to all <u>array</u> items. All extra information located outside of the @context subtree in the referenced document *MUST* be discarded. Effectively this means that the <u>active context</u> is initialized with the referenced external <u>context</u>. A response <u>MUST NOT</u> contain more than one <u>HTTP Link Header</u> using the http://www.w3.org/ns/json-ld#context link relation.

Other mechanisms for providing a JSON-LD Context *MAY* be described for other URI schemes.

The JSON-LD 1.1 Processing Algorithms and API specification [JSON-LD11-API] provides for an expandContext option for specifying a context to use

when expanding JSON documents programmatically.

The following example demonstrates the use of an external context with an ordinary JSON document over HTTP:

Please note that JSON-LD documents served with the application/ld+json media type *MUST* have all context information, including references to external contexts, within the body of the document. Contexts linked via a http://www.w3.org/ns/json-ld#context HTTP Link Header MUST be ignored for such documents.

§ 6.2 Alternate Document Location

Documents which can't be directly interpreted as JSON-LD can provide an alternate location containing JSON-LD. One way to provide this is by referencing a JSON-LD document in an <a href="https://example.com/https://example.com

To specify an alternate location, a non-JSON resource (i.e., one using a media type other than application/json or a derivative) can return the alternate location using a Link Header with:

- rel="alternate", and
- type="application/ld+json".

A response *MUST NOT* contain more than one <u>HTTP Link Header</u> using the alternate link relation with type="application/ld+json".

Other mechanisms for providing an alternate location *MAY* be described for other URI schemes.

The following example demonstrates the use of an alternate location with an ordinary HTTP document over HTTP:

```
EXAMPLE 143: Specifying an alternate location via an HTTP Link Header
GET /index.html HTTP/1.1
Host: example.com
Accept: application/ld+json,application/json,*/*;q=0.1
_____
HTTP/1.1 200 OK
Content-Type: text/html
Link: <alternate.jsonld>; rel="alternate"; type="application/ld+json"
<html>
 <head>
   <title>Primary Entrypoint</title>
 </head>
 <body>
   This is the primary entrypoint for a vocabulary
 </body>
</html>
```

A processor seeing a non-JSON result will note the presence of the link header and load that document instead.

§ 7. Embedding JSON-LD in HTML Documents

NOTE

This section describes features available with a <u>documentLoader</u> supporting <u>HTML script extraction</u>. See <u>Remote Document and Context</u> Retrieval for more information.

JSON-LD content can be easily embedded in HTML [HTML] by placing it in a script element with the type attribute set to application/ld+json. Doing so creates a data block.

Defining how such data may be used is beyond the scope of this specification. The embedded JSON-LD document might be extracted as is or, e.g., be interpreted as RDF.

If JSON-LD content is extracted as RDF [RDF11-CONCEPTS], it MUST be expanded into an RDF Dataset using the Deserialize JSON-LD to RDF Algorithm [JSON-LD11-API]. Unless a specific script is targeted (see § 7.3 Locating a Specific JSON-LD Script Element), all script elements with type application/ld+json MUST be processed and merged into a single dataset with equivalent blank node identifiers contained in separate script elements treated as if they were in a single document (i.e., blank nodes are shared between different JSON-LD script elements).

EXAMPLE 145: Combining multiple JSON-LD script elements into a single dataset

```
HTML Embedded (Input)
                  Statements
                            Turtle (Result)
Data describing Dave
                                                                 Input
<script type="application/ld+json">
{
  "@context": "http://schema.org/",
  "@id": "https://digitalbazaar.com/author/dlongley/",
  "@type": "Person",
  "name": "Dave Longley"
}
</script>
Data describing Gregg
<script type="application/ld+json">
  "@context": "http://schema.org/",
  "@id": "https://greggkellogg.net/foaf#me",
  "@type": "Person",
  "name": "Gregg Kellogg"
}
</script>
```

§ 7.1 Inheriting base IRI from HTML's base element

When processing a JSON-LD <u>script element</u>, the <u>Document Base URL</u> of the containing HTML document, as defined in [<u>HTML</u>], is used to establish the default base <u>IRL</u> of the enclosed JSON-LD content.

EXAMPLE 146: Using the document base URL to establish the default base IRI

```
Compacted (Input)
               Expanded (Result)
                               Statements
                                          Turtle
<html>
                                                                     Input
  <head>
    <base href="http://dbpedia.org/resource/"/>
    <script type="application/ld+json">
      "@context": "https://json-ld.org/contexts/person.jsonld"
      "@id": "John Lennon",
      "name": "John Lennon",
      "born": "1940-10-09",
      "spouse": "Cynthia Lennon"
    </script>
  </head>
</html>
```

HTML allows for <u>Dynamic changes to base URLs</u>. This specification does not require any specific behavior, and to ensure that all systems process the <u>base IRI</u> equivalently, authors SHOULD either use <u>IRIs</u>, or explicitly as defined in § 4.1.3 <u>Base IRI</u>. Implementations (particularly those natively operating in the [DOM]) MAY take into consideration Dynamic changes to base URLs.

§ 7.2 Restrictions for contents of JSON-LD script elements

This section is non-normative.

Due to the HTML Restrictions for contents of <script> elements additional encoding restrictions are placed on JSON-LD data contained in script elements.

Authors should avoid using character sequences in scripts embedded in HTML which may be confused with a *comment-open, script-open, comment-close*, or *script-close*.

NOTE

Such content should be escaped as indicated below, however the content will remain escaped after processing through the JSON-LD API [JSON-LD11-API].

```
& → & (ampersand, U+0026)
< → < (less-than sign, U+003C)</li>
&gt; → > (greater-than sign, U+003E)
&quot; → " (quotation mark, U+0022)
&apos; → ' (apostrophe, U+0027)
```

EXAMPLE 147: Embedding JSON-LD containing HTML in HTML

§ 7.3 Locating a Specific JSON-LD Script Element

A specific <u>script element</u> within an HTML document may be located using a fragment identifier matching the <u>unique identifier</u> of the script element within the HTML document located by a URL (see [<u>DOM</u>]). A <u>JSON-LD</u> <u>processor</u> <u>MUST</u> extract only the specified data block's contents parsing it as a standalone <u>JSON-LD</u> document and <u>MUST NOT</u> merge the result with any other markup from the same HTML document.

For example, given an HTML document located at http://example.com/document, a script element identified by "dave" can be targeted using the URL http://example.com/document#dave.

EXAMPLE 148: Targeting a specific script element by id

Compacted (Input) **Statements** Turtle Targeting a script element with id "gregg" Data describing Dave Input <script id="dave" type="application/ld+json"> "@context": "http://schema.org/", "@id": "https://digitalbazaar.com/author/dlongley/", "@type": "Person", "name": "Dave Longley" } </script> Data describing Gregg <script id="gregg" type="application/ld+json"> { "@context": "http://schema.org/", "@id": "https://greggkellogg.net/foaf#me", "@type": "Person", "name": "Gregg Kellogg"

§ 8. Data Model

</script>

JSON-LD is a serialization format for Linked Data based on JSON. It is therefore important to distinguish between the syntax, which is defined by JSON in [RFC8259], and the *data model* which is an extension of the RDF data model [RDF11-CONCEPTS]. The precise details of how JSON-LD relates to the RDF data model are given in § 10. Relationship to RDF.

To ease understanding for developers unfamiliar with the RDF model, the following summary is provided:

- A JSON-LD document serializes a RDF Dataset [RDF11-CONCEPTS], which is a collection of graphs that comprises exactly one default graph and zero or more named graphs.
- The <u>default graph</u> does not have a name and *MAY* be empty.
- Each <u>named graph</u> is a pair consisting of an <u>IRI</u> or <u>blank node identifier</u> (the <u>graph name</u>) and a graph. Whenever practical, the <u>graph name</u>

SHOULD be an IRI.

- A <u>graph</u> is a labeled directed graph, i.e., a set of <u>nodes</u> connected by directed-arcs.
- Every directed-arc is labeled with an <u>IRI</u> or a <u>blank node identifier</u>. Within the JSON-LD syntax these arc labels are called <u>properties</u>. Whenever practical, a directed-arc *SHOULD* be labeled with an <u>IRI</u>.

NOTE

The use of <u>blank node identifiers</u> to label properties is obsolete, and may be removed in a future version of JSON-LD. Consider using a document-relative IRI, instead, such as #.

- Every <u>node</u> is an <u>IRI</u>, a <u>blank node</u>, or a <u>literal</u>, although syntactically <u>lists</u> and native JSON values may be represented directly.
- A node having an outgoing edge *MUST* be an <u>IRI</u> or a blank node.
- A <u>graph MUST NOT</u> contain unconnected <u>nodes</u>, i.e., nodes which are not connected by an property to any other node.

```
EXAMPLE 149: Illegal Unconnected Node
{
    "@id": "http://example.org/1"
}
```

NOTE

This effectively just prohibits unnested, empty <u>node objects</u> and unnested <u>node objects</u> that contain only an <u>@id</u>. A document may have <u>nodes</u> which are unrelated, as long as one or more properties are defined, or the <u>node</u> is referenced from another <u>node object</u>.

- An <u>IRI</u> (Internationalized Resource Identifier) is a string that conforms to the syntax defined in [<u>RFC3987</u>]. <u>IRIs</u> used within a <u>graph</u> *SHOULD* return a Linked Data document describing the resource denoted by that <u>IRI</u> when being dereferenced.
- A <u>blank node</u> is a <u>node</u> which is neither an <u>IRI</u>, nor a <u>JSON-LD value</u>, nor a <u>list</u>. A blank node is identified using a <u>blank node</u> identifier.
- A <u>blank node identifier</u> is a string that can be used as an identifier for a <u>blank node</u> within the scope of a <u>JSON-LD document</u>. Blank node identifiers begin with :.

- A JSON-LD value is a typed value, a string (which is interpreted as a typed value with type xsd:string), a number (numbers with a non-zero fractional part, i.e., the result of a modulo-1 operation, or which are too large to represent as integers (see Data Round Tripping) in [JSON-LD11-API]), are interpreted as typed values with type xsd:double, all other numbers are interpreted as typed values with type xsd:integer), true or false (which are interpreted as typed values with type xsd:boolean), or a language-tagged string.
- A <u>typed value</u> consists of a value, which is a string, and a type, which is an <u>IRI</u>.
- A <u>language-tagged string</u> consists of a string and a non-empty <u>language tag</u> as defined by [<u>BCP47</u>]. The language tag *MUST* be well-formed according to section <u>2.2.9 Classes of Conformance</u> of [<u>BCP47</u>].
 Processors *MAY* normalize language tags to lowercase.
- Either <u>strings</u>, or <u>language-tagged strings</u> may include a <u>base direction</u>, which represents an extension to the underlying <u>RDF</u> data model.
- A <u>list</u> is a sequence of zero or more <u>IRIs</u>, <u>blank nodes</u>, and <u>JSON-LD</u> values. Lists are interpreted as *RDF list structures* [RDF11-MT].

<u>JSON-LD documents</u> *MAY* contain data that cannot be represented by the <u>data model</u> defined above. Unless otherwise specified, such data is ignored when a <u>JSON-LD document</u> is being processed. One result of this rule is that properties which are not mapped to an <u>IRI</u>, a <u>blank node</u>, or <u>keyword</u> will be ignored.

Additionally, the JSON serialization format is internally represented using the <u>JSON-LD internal representation</u>, which uses the generic concepts of <u>lists</u>, <u>maps</u>, <u>strings</u>, <u>numbers</u>, <u>booleans</u>, and <u>null</u> to describe the data represented by a JSON document.

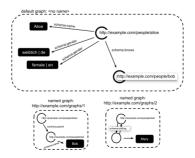


Figure 1 An illustration of a linked data dataset.

A <u>description of the linked data dataset diagram</u> is available in the Appendix. Image available in <u>SVG</u> and <u>PNG</u> formats.

Input

The dataset described in this figure can be represented as follows:

EXAMPLE 150: Linked Data Dataset

```
Compacted (Input)
               Expanded (Result)
                                         TriG
                              Statements
{
  "@context": [
    "http://schema.org/",
    {"@base": "http://example.com/"}
  ],
  "@graph": [{
    "@id": "people/alice",
    "gender": [
      {"@value": "weiblich", "@language": "de"},
                            "@language": "en"}
      {"@value": "female",
    ],
    "knows": {"@id": "people/bob"},
    "name": "Alice"
  }, {
    "@id": "graphs/1",
    "@graph": {
      "@id": "people/alice",
      "parent": {
        "@id": "people/bob",
        "name": "Bob"
      }
    }
  }, {
    "@id": "graphs/2",
    "@graph": {
      "@id": "people/bob",
      "sibling": {
        "name": "Mary",
        "sibling": {"@id": "people/bob"}
      }
    }
  }]
}
```

NOTE

Note the use of <code>@graph</code> at the outer-most level to describe three top-level resources (two of them <code>named graphs</code>). The named graphs use <code>@graph</code> in addition to <code>@id</code> to provide the name for each graph.

§ 9. JSON-LD Grammar

This section restates the syntactic conventions described in the previous sections more formally.

A <u>JSON-LD</u> document <u>MUST</u> be valid <u>JSON text</u> as described in [<u>RFC8259</u>], or some format that can be represented in the <u>JSON-LD internal</u> representation that is equivalent to valid <u>JSON text</u>.

A JSON-LD document MUST be a single <u>node object</u>, a <u>map</u> consisting of only the entries <u>@context</u> and/or <u>@graph</u>, or an array of zero or more node objects.

In contrast to JSON, in JSON-LD the keys in objects *MUST* be unique.

Whenever a <u>keyword</u> is discussed in this grammar, the statements also apply to an alias for that keyword.

NOTE

JSON-LD allows <u>keywords</u> to be aliased (see § 4.1.6 Aliasing Keywords for details). For example, if the <u>active context</u> defines the <u>term</u> <u>id</u> as an alias for @id, that alias may be legitimately used as a substitution for @id. Note that keyword aliases are not expanded during context processing.

§ 9.1 Terms

A $\underline{\text{term}}$ is a short-hand $\underline{\text{string}}$ that expands to an $\underline{\underline{\text{IRI}}}$, $\underline{\text{blank node identifier}}$, or keyword.

A $\underline{\text{term}}$ MUST NOT equal any of the JSON-LD $\underline{\text{keywords}}$, other than $\underline{\text{otype}}$.

When used as the <u>prefix</u> in a <u>Compact IRI</u>, to avoid the potential ambiguity of a <u>prefix</u> being confused with an <u>IRI</u> scheme, <u>terms</u> *SHOULD NOT* come from the list of URI schemes as defined in [IANA-URI-SCHEMES]. Similarly, to

avoid confusion between a <u>Compact IRI</u> and a <u>term</u>, terms <u>SHOULD NOT</u> include a colon (:) and <u>SHOULD</u> be restricted to the form of <u>isegment-nz-nc</u> as defined in [RFC3987].

To avoid forward-compatibility issues, a <u>term</u> *SHOULD NOT* start with an @ character followed exclusively by one or more *ALPHA* characters (see [RFC5234]) as future versions of JSON-LD may introduce additional <u>keywords</u>. Furthermore, the term *MUST NOT* be an empty <u>string</u> ("") as not all programming languages are able to handle empty JSON keys.

See § 3.1 The Context and § 3.2 IRIs for further discussion on mapping terms to IRIs.

§ 9.2 Node Objects

A <u>node object</u> represents zero or more properties of a <u>node</u> in the <u>graph</u> serialized by the <u>JSON-LD document</u>. A <u>map</u> is a <u>node object</u> if it exists outside of a JSON-LD context and:

- it is not the top-most <u>map</u> in the JSON-LD document consisting of no other entries than <u>@graph</u> and <u>@context</u>,
- it does not contain the @value, @list, or @set keywords, and
- it is not a graph object.

The <u>properties</u> of a <u>node</u> in a <u>graph</u> may be spread among different <u>node</u> <u>objects</u> within a document. When that happens, the keys of the different <u>node</u> <u>objects</u> need to be merged to create the properties of the resulting <u>node</u>.

A <u>node object</u> *MUST* be a <u>map</u>. All keys which are not <u>IRIs</u>, <u>compact IRIs</u>, <u>terms</u> valid in the <u>active context</u>, or one of the following <u>keywords</u> (or alias of such a keyword) *MUST* be ignored when processed:

- @context,
- @id,
- @included,
- @graph,
- @nest,
- @type,
- @reverse, or
- @index

If the <u>node object</u> contains the <u>@context</u> key, its value <u>MUST</u> be <u>null</u>, an <u>IRI</u> reference, a context definition, or an array composed of any of these.

If the <u>node object</u> contains the <u>@id</u> key, its value <u>MUST</u> be an <u>IRI</u> reference, or a <u>compact IRI</u> (including blank node identifiers). See § 3.3 Node Identifiers, § 4.1.5 Compact IRIs, and § 4.5.1 Identifying Blank Nodes for further discussion on <u>@id</u> values.

If the <u>node object</u> contains the <u>@graph</u> key, its value <u>MUST</u> be a <u>node object</u> or an <u>array</u> of zero or more <u>node objects</u>. If the <u>node object</u> also contains an <u>@id</u> keyword, its value is used as the <u>graph name</u> of a <u>named graph</u>. See § 4.9 Named Graphs for further discussion on <u>@graph</u> values. As a special case, if a <u>map</u> contains no keys other than <u>@graph</u> and <u>@context</u>, and the <u>map</u> is the root of the JSON-LD document, the <u>map</u> is not treated as a <u>node object</u>; this is used as a way of defining <u>node objects</u> that may not form a connected graph. This allows a <u>context</u> to be defined which is shared by all of the constituent node objects.

If the <u>node object</u> contains the <u>@type</u> key, its value <u>MUST</u> be either an <u>IRI</u> reference, a <u>compact IRI</u> (including <u>blank node identifiers</u>), a <u>term</u> defined in the <u>active context</u> expanding into an <u>IRI</u>, or an <u>array</u> of any of these. See <u>§ 3.5</u> Specifying the Type for further discussion on <u>@type</u> values.

If the <u>node object</u> contains the <u>@reverse</u> key, its value <u>MUST</u> be a <u>map</u> containing <u>entries</u> representing reverse properties. Each value of such a reverse property <u>MUST</u> be an <u>IRI reference</u>, a <u>compact IRI</u>, a <u>blank node</u> identifier, a <u>node object</u> or an array containing a combination of these.

If the <u>node object</u> contains the <u>@included</u> key, its value *MUST* be an <u>included</u> block. See § 9.13 Included Blocks for further discussion on included blocks.

If the <u>node object</u> contains the <u>@index</u> key, its value *MUST* be a <u>string</u>. See § 4.6.1 Data Indexing for further discussion on <u>@index</u> values.

If the <u>node object</u> contains the <u>@nest key</u>, its value <u>MUST</u> be a <u>map</u> or an <u>array of map</u> which <u>MUST NOT</u> include a <u>value object</u>. See § 9.14 Property Nesting for further discussion on <u>@nest values</u>.

Keys in a <u>node object</u> that are not <u>keywords</u> *MAY* expand to an <u>IRI</u> using the <u>active context</u>. The values associated with keys that expand to an <u>IRI</u> *MUST* be one of the following:

- string,
- number,

- true,
- false,
- null,
- node object,
- graph object,
- value object,
- list object,
- set object,
- an array of zero or more of any of the possibilities above,
- a language map,
- an index map,
- an included block
- an id map, or
- a type map

§ 9.3 Frame Objects

When <u>framing</u>, a <u>frame object</u> extends a <u>node object</u> to allow <u>entries</u> used specifically for framing.

- A <u>frame object</u> <u>MAY</u> include a <u>default object</u> as the value of any key which is not a <u>keyword</u>. Values of <u>@default MAY</u> include the value <u>@null</u>, or an <u>array</u> containing only <u>@null</u>, in addition to other values allowed in the grammar for values of entry keys expanding to IRIs.
- The values of @id and @type MAY additionally be an empty map (wildcard), an array containing only an empty map, an empty array (match none) an array of IRIs.
- A <u>frame object</u> *MAY* include an <u>entry</u> with the key @embed with any value from @always, @list, and @never.
- A <u>frame object</u> MAY include <u>entries</u> with the boolean valued keys @explicit, @omitDefault, or @requireAll
- In addition to other property values, a property of a <u>frame object</u> *MAY* include a value pattern (See § 9.6 Value Patterns).

See [JSON-LD11-FRAMING] for a description of how frame objects are used.

§ 9.4 Graph Objects

A <u>graph object</u> represents a <u>named graph</u>, which *MAY* include an explicit <u>graph name</u>. A <u>map</u> is a <u>graph object</u> if it exists outside of a JSON-LD <u>context</u>, it contains an <u>@graph entry</u> (or an alias of that <u>keyword</u>), it is not the top-most <u>map</u> in the JSON-LD document, and it consists of no <u>entries</u> other than <u>@graph</u>, <u>@index</u>, <u>@id</u> and <u>@context</u>, or an alias of one of these keywords.

If the <u>graph object</u> contains the <u>@context</u> key, its value <u>MUST</u> be <u>null</u>, an <u>IRI</u> reference, a context definition, or an array composed of any of these.

If the <u>graph object</u> contains the <u>@id</u> key, its value is used as the identifier (<u>graph name</u>) of a <u>named graph</u>, and <u>MUST</u> be an <u>IRI</u> reference, or a <u>compact IRI</u> (including <u>blank node identifiers</u>). See § 3.3 Node Identifiers, § 4.1.5 Compact IRIs, and § 4.5.1 Identifying Blank Nodes for further discussion on <u>@id</u> values.

A <u>graph object</u> without an <u>@id entry</u> is also a <u>simple graph object</u> and represents a <u>named graph</u> without an explicit identifier, although in the data model it still has a <u>graph name</u>, which is an implicitly allocated <u>blank node</u> identifier.

The value of the <code>@graph</code> key MUST be a <u>node object</u> or an <u>array</u> of zero or more <u>node objects</u>. See § 4.9 Named Graphs for further discussion on <code>@graph</code> values..

§ 9.5 Value Objects

A <u>value object</u> is used to explicitly associate a type or a language with a value to create a <u>typed value</u> or a <u>language-tagged string</u> and possibly associate a base direction.

A <u>value object</u> *MUST* be a <u>map</u> containing the @value key. It *MAY* also contain an @type, an @language, an @direction, an @index, or an @context key but *MUST NOT* contain both an @type and either @language or @direction keys at the same time. A <u>value object</u> *MUST NOT* contain any other keys that expand to an <u>IRI</u> or keyword.

The value associated with the <code>@value</code> key MUST be either a <u>string</u>, a <u>number</u>, true, false or <u>null</u>. If the value associated with the <code>@type</code> key is <code>@json</code>, the value MAY be either an array or an object.

The value associated with the <code>@type</code> key MUST be a term, an <u>IRI</u>, a compact

 $\underline{\underline{IRI}}$, a string which can be turned into an $\underline{\underline{IRI}}$ using the <u>vocabulary mapping</u>, @json, or null.

The value associated with the @language key *MUST* have the <u>lexical form</u> described in [BCP47], or be null.

The value associated with the <code>@direction</code> key MUST be one of "ltr" or "rtl", or be null.

The value associated with the @index key MUST be a string.

See § 4.2.1 Typed Values and § 4.2.4 String Internationalization for more information on value objects.

§ 9.6 Value Patterns

When <u>framing</u>, a <u>value pattern</u> extends a <u>value object</u> to allow <u>entries</u> used specifically for framing.

• The values of @value, @language, @direction and @type MAY additionally be an empty map (wildcard), an array containing only an empty map, an empty array (match none), an array of strings.

§ 9.7 Lists and Sets

A <u>list</u> represents an *ordered* set of values. A set represents an *unordered* set of values. Unless otherwise specified, <u>arrays</u> are unordered in JSON-LD. As such, the <u>@set</u> keyword, when used in the body of a JSON-LD document, represents just syntactic sugar which is optimized away when processing the document. However, it is very helpful when used within the context of a document. Values of terms associated with an <u>@set</u> or <u>@list</u> container will always be represented in the form of an <u>array</u> when a document is processed—even if there is just a single value that would otherwise be optimized to a non-array form in <u>compacted document form</u>. This simplifies post-processing of the data as the data is always in a deterministic form.

A <u>list object</u> MUST be a <u>map</u> that contains no keys that expand to an <u>IRI</u> or keyword other than <u>@list</u> and <u>@index</u>.

A <u>set object</u> *MUST* be a <u>map</u> that contains no keys that expand to an <u>IRI</u> or <u>keyword</u> other than <u>@set</u> and <u>@index</u>. Please note that the <u>@index</u> key will be ignored when being processed.

In both cases, the value associated with the keys @list and @set MUST be one of the following types:

- string,
- number,
- true,
- false.
- null,
- node object,
- value object, or
- an array of zero or more of the above possibilities

See § 4.3 Value Ordering for further discussion on sets and lists.

§ 9.8 Language Maps

A <u>language map</u> is used to associate a language with a value in a way that allows easy programmatic access. A <u>language map</u> may be used as a term value within a <u>node object</u> if the <u>term</u> is defined with <u>@container</u> set to <u>@language</u>, or an array containing both <u>@language</u> and <u>@set</u>. The keys of a <u>language map</u> MUST be <u>strings</u> representing [<u>BCP47</u>] language tags, the <u>keyword @none</u>, or a <u>term</u> which expands to <u>@none</u>, and the values MUST be any of the following types:

- null,
- string, or
- an array of zero or more of the strings

See § 4.2.4 String Internationalization for further discussion on language maps.

§ 9.9 Index Maps

An <u>index map</u> allows keys that have no semantic meaning, but should be preserved regardless, to be used in JSON-LD documents. An <u>index map</u> may be used as a <u>term</u> value within a <u>node object</u> if the term is defined with <u>@container</u> set to <u>@index</u>, or an array containing both <u>@index</u> and <u>@set</u>. The values of the entries of an index map MUST be one of the following types:

- string,
- number,
- true,
- false,
- null,
- node object,
- value object,
- list object,
- set object,
- an array of zero or more of the above possibilities

See § 4.6.1 Data Indexing for further information on this topic.

<u>Index Maps</u> may also be used to map indexes to associated <u>named graphs</u>, if the term is defined with <u>@container</u> set to an array containing both <u>@graph</u> and <u>@index</u>, and optionally including <u>@set</u>. The value consists of the <u>node objects</u> contained within the <u>named graph</u> which is indexed using the referencing key, which can be represented as a <u>simple graph object</u> if the value does not include <u>@id</u>, or a <u>named graph</u> if it includes <u>@id</u>.

§ 9.10 Property-based Index Maps

A property-based <u>index map</u> is a variant of <u>index map</u> were indexes are semantically preserved in the graph as property values. A property-based <u>index map</u> may be used as a term value within a <u>node object</u> if the <u>term</u> is defined with <u>@container</u> set to <u>@index</u>, or an array containing both <u>@index</u> and <u>@set</u>, and with <u>@index</u> set to a <u>string</u>. The values of a property-based <u>index</u> map <u>MUST</u> be node objects or strings which expand to node objects.

When expanding, if the <u>active context</u> contains a <u>term definition</u> for the value of <u>@index</u>, this <u>term definition</u> will be used to expand the keys of the <u>index map</u>. Otherwise, the keys will be expanded as simple <u>value objects</u>. Each <u>node object</u> in the expanded values of the <u>index map</u> will be added an additional property value, where the property is the expanded value of <u>@index</u>, and the value is the expanded referencing key.

See § 4.6.1.1 Property-based data indexing for further information on this topic.

§ 9.11 Id Maps

An <u>id map</u> is used to associate an <u>IRI</u> with a value that allows easy programmatic access. An <u>id map</u> may be used as a term value within a <u>node</u> <u>object</u> if the <u>term</u> is defined with <u>@container</u> set to <u>@id</u>, or an array containing both <u>@id</u> and <u>@set</u>. The keys of an <u>id map</u> <u>MUST</u> be <u>IRIs</u> (<u>IRI</u> references or <u>compact IRIs</u> (including <u>blank node identifiers</u>)), the <u>keyword</u> <u>@none</u>, or a <u>term</u> which expands to <u>@none</u>, and the values <u>MUST</u> be node objects.

If the value contains a property expanding to <code>@id</code>, its value MUST be equivalent to the referencing key. Otherwise, the property from the value is used as the <code>@id</code> of the node object value when expanding.

Id Maps may also be used to map <u>graph names</u> to their <u>named graphs</u>, if the term is defined with <u>@container</u> set to an array containing both <u>@graph</u> and <u>@id</u>, and optionally including <u>@set</u>. The value consists of the <u>node objects</u> contained within the <u>named graph</u> which is named using the referencing key.

§ 9.12 Type Maps

A <u>type map</u> is used to associate an <u>IRI</u> with a value that allows easy programmatic access. A <u>type map</u> may be used as a term value within a <u>node</u> <u>object</u> if the <u>term</u> is defined with <u>@container</u> set to <u>@type</u>, or an array containing both <u>@type</u> and <u>@set</u>. The keys of a <u>type map</u> <u>MUST</u> be <u>IRIs</u> (<u>IRI</u> references or <u>compact IRI</u> (including <u>blank node identifiers</u>)), <u>terms</u>, or the <u>keyword @none</u>, and the values <u>MUST</u> be <u>node objects</u> or <u>strings</u> which expand to node objects.

If the value contains a property expanding to <code>@type</code>, and its value is contains the referencing key after suitable expansion of both the referencing key and the value, then the <code>node object</code> already contains the type. Otherwise, the property from the value is added as a <code>@type</code> of the <code>node object</code> value when expanding.

§ 9.13 Included Blocks

An <u>included block</u> is used to provide a set of <u>node objects</u>. An <u>included block</u> *MAY* appear as the value of a member of a node object with either the key of <u>@included</u> or an alias of <u>@included</u>. An <u>included block</u> is either a <u>node object</u> or an array of <u>node objects</u>.

When expanding, multiple included blocks will be coalesced into a single

included block.

§ 9.14 Property Nesting

A <u>nested property</u> is used to gather <u>properties</u> of a <u>node object</u> in a separate <u>map</u>, or <u>array</u> of <u>maps</u> which are not <u>value objects</u>. It is semantically transparent and is removed during the process of <u>expansion</u>. Property nesting is recursive, and collections of nested properties may contain further nesting.

Semantically, nesting is treated as if the properties and values were declared directly within the containing node object.

§ 9.15 Context Definitions

A *context definition* defines a local context in a node object.

A <u>context definition</u> *MUST* be a <u>map</u> whose keys *MUST* be either <u>terms</u>, <u>compact IRIs</u>, <u>IRIs</u>, or one of the <u>keywords</u> @base, @import, @language, @propagate, @protected, @type, @version, or @vocab.

If the <u>context definition</u> has an <u>@base key</u>, its value *MUST* be an <u>IRI reference</u>, or null.

If the <u>context definition</u> has an <u>@direction</u> key, its value *MUST* be one of "ltr" or "rtl", or be null.

If the <u>context definition</u> contains the <u>@import keyword</u>, its value *MUST* be an <u>IRI reference</u>. When used as a reference from an <u>@import</u>, the referenced <u>context definition</u> *MUST NOT* include an <u>@import</u> key, itself.

If the <u>context definition</u> has an <u>@language</u> key, its value *MUST* have the <u>lexical</u> form described in [BCP47] or be null.

If the <u>context definition</u> has an <u>@propagate</u> key, its value <u>MUST</u> be true or false.

If the <u>context definition</u> has an <u>@protected</u> key, its value *MUST* be true or false.

If the <u>context definition</u> has an <u>@type</u> key, its value <u>MUST</u> be a <u>map</u> with only the <u>entry @container</u> set to <u>@set</u>, and optionally an entry <u>@protected</u>.

If the <u>context definition</u> has an <u>@version</u> key, its value <u>MUST</u> be a <u>number</u> with the value 1.1.

If the <u>context definition</u> has an <u>@vocab</u> key, its value <u>MUST</u> be an <u>IRI</u> reference, a compact <u>IRI</u>, a blank node identifier, a term, or null.

The value of keys that are not <u>keywords</u> *MUST* be either an <u>IRI</u>, a <u>compact</u> <u>IRI</u>, a <u>term</u>, a <u>blank node identifier</u>, a <u>keyword</u>, <u>null</u>, or an <u>expanded term</u> definition.

§ 9.15.1 Expanded term definition

An <u>expanded term definition</u> is used to describe the mapping between a <u>term</u> and its expanded identifier, as well as other properties of the value associated with the term when it is used as key in a node object.

An <u>expanded term definition</u> *MUST* be a <u>map</u> composed of zero or more keys from @id, @reverse, @type, @language, @container, @context, @prefix, @propagate, or @protected. An <u>expanded term definition</u> *SHOULD NOT* contain any other keys.

When the associated term is @type, the <u>expanded term definition</u> *MUST NOT* contain keys other than @container and @protected. The value of @container is limited to the single value @set.

If the term being defined is not an <u>IRI</u> or a <u>compact IRI</u> and the <u>active context</u> does not have an <u>@vocab</u> mapping, the <u>expanded term definition</u> *MUST* include the <u>@id</u> key.

<u>Term definitions</u> with keys which are of the form of an <u>IRI</u> or a <u>compact IRI</u> *MUST NOT* expand to an <u>IRI</u> other than the expansion of the key itself.

If the <u>expanded term definition</u> contains the <u>@id keyword</u>, its value *MUST* be null, an <u>IRI</u>, a blank node identifier, a compact <u>IRI</u>, a term, or a keyword.

If an <u>expanded term definition</u> has an <u>@reverse entry</u>, it <u>MUST NOT</u> have <u>@id</u> or <u>@nest entries</u> at the same time, its value <u>MUST</u> be an <u>IRI</u>, a <u>blank node</u> <u>identifier</u>, a <u>compact IRI</u>, or a <u>term</u>. If an <u>@container entry</u> exists, its value <u>MUST</u> be null, <u>@set</u>, or <u>@index</u>.

If the <u>expanded term definition</u> contains the <u>@type keyword</u>, its value *MUST* be an <u>IRI</u>, a <u>compact IRI</u>, a <u>term</u>, <u>null</u>, or one of the <u>keywords @id</u>, @json, @none, or @vocab.

If the <u>expanded term definition</u> contains the <u>@language keyword</u>, its value MUST have the lexical form described in [BCP47] or be null.

If the <u>expanded term definition</u> contains the @container <u>keyword</u>, its value *MUST* be either @list, @set, @language, @index, @id, @graph, @type, or be <u>null</u> or an <u>array</u> containing exactly any one of those keywords, or a combination of @set and any of @index, @id, @graph, @type, @language in any order . @container may also be an array containing @graph along with either @id or @index and also optionally including @set. If the value is @language, when the <u>term</u> is used outside of the @context, the associated value *MUST* be a <u>language map</u>. If the value is @index, when the <u>term</u> is used outside of the @context, the associated value *MUST* be an index map.

If an <u>expanded term definition</u> has an <u>@context entry</u>, it *MUST* be a valid context <u>definition</u>.

If the <u>expanded term definition</u> contains the <u>@nest keyword</u>, its value *MUST* be either <u>@nest</u>, or a term which expands to <u>@nest</u>.

If the <u>expanded term definition</u> contains the <u>@prefix keyword</u>, its value *MUST* be true or false.

If the $\underline{\text{expanded term definition}}$ contains the $\underline{\text{opropagate keyword}}$, its value \underline{MUST} be true or false.

If the <u>expanded term definition</u> contains the <u>@protected keyword</u>, its value MUST be true or false.

<u>Terms</u> *MUST NOT* be used in a circular manner. That is, the definition of a term cannot depend on the definition of another term if that other term also depends on the first term.

See § 3.1 The Context for further discussion on contexts.

§ 9.16 Keywords

JSON-LD <u>keywords</u> are described in § 1.7 Syntax Tokens and Keywords, this section describes where each <u>keyword</u> may appear within different JSON-LD structures.

Within node objects, value objects, graph objects, list objects, set objects, and nested properties keyword aliases *MAY* be used instead of the corresponding keyword, except for @context. The @context keyword *MUST NOT* bee aliased. Within local contexts and expanded term definitions, keyword aliases *MAY*

NOT used.

@base

The unaliased @base keyword MAY be used as a key in a $\underline{\text{context}}$ definition. Its value MUST be an \underline{IRI} reference, or $\underline{\text{null}}$.

@container

The unaliased @container keyword MAY be used as a key in an <u>expanded term definition</u>. Its value MUST be either @list, @set, @language, @index, @id, @graph, @type, or be <u>null</u>, or an <u>array</u> containing exactly any one of those keywords, or a combination of @set and any of @index, @id, @graph, @type, @language in any order. The value may also be an array containing @graph along with either @id or @index and also optionally including @set.

@context

The @context keyword *MUST NOT* be aliased, and *MAY* be used as a key in the following objects:

- node objects (see § 9.2 Node Objects),
- value objects (see § 9.5 Value Objects),
- graph objects (see § 9.4 Graph Objects),
- list objects (see § 9.7 Lists and Sets),
- set objects (see § 9.7 Lists and Sets),
- nested properties (see § 9.14 Property Nesting), and
- expanded term definitions (see § 9.15 Context Definitions).

The value of @context *MUST* be <u>null</u>, an <u>IRI</u> reference, a <u>context</u> definition, or an array composed of any of these.

@direction

The @direction keyword MAY be aliased and MAY be used as a key in a value object. Its value MUST be one of "ltr" or "rtl", or be null.

The unaliased @direction MAY be used as a key in a context definition.

See § 4.2.4.1 Base Direction for a further discussion.

@graph

The @graph keyword MAY be aliased and MAY be used as a key in a <u>node</u> <u>object</u> or a <u>graph object</u>, where its value MUST be a <u>value object</u>, <u>node</u> <u>object</u>, or an array of either <u>value objects</u> or <u>node objects</u>.

The unaliased $@graph\ MAY$ be used as the value of the @container key within an expanded term definition.

See § 4.9 Named Graphs.

@id

The @id keyword MAY be aliased and MAY be used as a key in a <u>node</u> <u>object</u> or a <u>graph object</u>.

The unaliased <code>@id</code> *MAY* be used as a key in an <u>expanded term definition</u>, or as the value of the <code>@container</code> key within an <u>expanded term definition</u>.

The value of the @id key *MUST* be an <u>IRI</u> reference, or a <u>compact IRI</u> (including blank node identifiers).

See § 3.3 Node Identifiers, § 4.1.5 Compact IRIs, and § 4.5.1 Identifying Blank Nodes for further discussion on @id values.

@import

The unaliased @import keyword MAY be used in a <u>context definition</u>. Its value MUST be an <u>IRI</u> reference. See § 4.1.10 Imported Contexts for a further discussion.

@included

The @included keyword MAY be aliased and its value MUST be an included block. This keyword is described further in § 4.7 Included Nodes, and § 9.13 Included Blocks.

@index

The @index keyword *MAY* be aliased and *MAY* be used as a key in a <u>node</u> object, <u>value object</u>, <u>graph object</u>, <u>set object</u>, or <u>list object</u>. Its value *MUST* be a string.

The unaliased @index MAY be used as the value of the @container key within an expanded term definition.

See § 9.9 Index Maps for a further discussion.

@json

The @json keyword MAY be aliased and MAY be used as the value of the @type key within a value object or an expanded term definition.

See § 4.2.2 JSON Literals.

@language

The <u>@language</u> keyword *MAY* be aliased and *MAY* be used as a key in a <u>value object</u>. Its value *MUST* be a <u>string</u> with the <u>lexical form</u> described in [BCP47] or be null.

The unaliased @language MAY be used as a key in a <u>context definition</u>, or as the value of the @container key within an <u>expanded term definition</u>.

See § 4.2.4 String Internationalization, § 9.8 Language Maps.

@list

The <code>@list</code> keyword MAY be aliased and MUST be used as a key in a <u>list</u> <u>object</u>. The unaliased <code>@list</code> MAY be used as the value of the <code>@container</code> key within an <u>expanded term definition</u>. Its value MUST be one of the following:

- string,
- <u>number</u>,
- true,
- false,
- null,
- node object,
- value object, or
- an array of zero or more of the above possibilities

See § 4.3 Value Ordering for further discussion on sets and lists.

@nest

The @nest keyword MAY be aliased and MAY be used as a key in a <u>node</u> object, where its value must be a <u>map</u>.

The unaliased @nest MAY be used as the value of a simple term definition, or as a key in an expanded term definition, where its value MUST be a string expanding to @nest.

See § 9.14 Property Nesting for a further discussion.

@none

The @none keyword MAY be aliased and MAY be used as a key in an index map, id map, language map, type map. See § 4.6.1 Data Indexing, § 4.6.2 Language Indexing, § 4.6.3 Node Identifier Indexing, § 4.6.4 Node Type Indexing, § 4.9.3 Named Graph Indexing, or § 4.9.2 Named Graph Data Indexing for a further discussion.

@prefix

The unaliased <code>@prefix</code> keyword MAY be used as a key in an <u>expanded</u> term definition. Its value MUST be true or false. See § 4.1.5 Compact IRIs and § 9.15 Context Definitions for a further discussion.

@propagate

The unaliased @propagate keyword MAY be used in a <u>context definition</u>. Its value MUST be true or false. See § 4.1.9 <u>Context Propagation</u> for a further discussion.

@protected

The unaliased @protected keyword MAY be used in a context definition, or an expanded term definition. Its value MUST be true or false. See § 4.1.11 Protected Term Definitions for a further discussion.

@reverse

The @reverse keyword *MAY* be aliased and *MAY* be used as a key in a node object.

The unaliased @reverse *MAY* be used as a key in an <u>expanded term</u> definition.

The value of the @reverse key MUST be an \underline{IRI} reference, or a $\underline{compact}$ \underline{IRI} (including blank node identifiers).

See § 4.8 Reverse Properties and § 9.15 Context Definitions for further discussion.

@set

The @set keyword MAY be aliased and MUST be used as a key in a set object. Its value MUST be one of the following:

- string,
- number,
- true,
- false,
- null,
- node object,
- value object, or
- an array of zero or more of the above possibilities

The unaliased @set *MAY* be used as the value of the @container key within an expanded term definition.

See § 4.3 Value Ordering for further discussion on sets and lists.

@type

The <code>@type</code> keyword MAY be aliased and MAY be used as a key in a <u>node</u> <u>object</u> or a <u>value object</u>, where its value MUST be a <u>term</u>, <u>IRI</u> reference, or a compact <u>IRI</u> (including blank node identifiers).

The unaliased <code>@type</code> MAY be used as a key in an <u>expanded term definition</u>, where its value may also be either <code>@id</code> or <code>@vocab</code>, or as the value of the <code>@container</code> key within an expanded term definition.

Within a context, <code>@type</code> may be used as the key for an <code>expanded term</code> definition, whose entries are limited to <code>@container</code> and <code>@protected</code>.

This keyword is described further in § 3.5 Specifying the Type and § 4.2.1 Typed Values.

@value

The @value keyword MAY be aliased and MUST be used as a key in a value object. Its value key MUST be either a string, a number, true, false or null. This keyword is described further in § 9.5 Value Objects.

@version

The unaliased @version keyword *MAY* be used as a key in a <u>context</u> <u>definition</u>. Its value *MUST* be a <u>number</u> with the value 1.1. This keyword is described further in § 9.15 Context Definitions.

@vocab

The unaliased @vocab keyword MAY be used as a key in a <u>context</u> <u>definition</u> or as the value of @type in an <u>expanded term definition</u>. Its value MUST be an <u>IRI</u> reference, a <u>compact IRI</u>, a <u>blank node identifier</u>, a <u>term</u>, or <u>null</u>. This keyword is described further in § 9.15 Context <u>Definitions</u>, and § 4.1.2 Default Vocabulary.

§ 10. Relationship to RDF

JSON-LD is a <u>concrete RDF syntax</u> as described in [<u>RDF11-CONCEPTS</u>]. Hence, a JSON-LD document is both an RDF document <u>and</u> a JSON document and correspondingly represents an instance of an <u>RDF data model</u>. However, JSON-LD also extends the RDF data model to optionally allow JSON-LD to serialize <u>generalized RDF Datasets</u>. The JSON-LD extensions to the RDF data model are:

- In JSON-LD <u>properties</u> can be <u>IRIs</u> or <u>blank nodes</u> whereas in RDF properties (<u>predicates</u>) have to be <u>IRIs</u>. This means that JSON-LD serializes <u>generalized RDF Datasets</u>.
- In JSON-LD <u>lists</u> use native JSON syntax, either contained in a list object, or described as such within a context. Consequently, developers using the JSON representation can access list elements directly rather than using the vocabulary for collections described in [<u>RDF-SCHEMA</u>].
- RDF values are either typed *literals* (typed values) or <u>language-tagged</u> strings whereas JSON-LD also supports JSON's native data types, i.e., <u>number</u>, <u>strings</u>, and the boolean values <u>true</u> and <u>false</u>. The JSON-LD 1.1 Processing Algorithms and API specification [JSON-LD11-API] defines the

<u>conversion rules</u> between JSON's native data types and RDF's counterparts to allow round-tripping.

• As an extension to the <u>RDF data model</u>, literals without an explicit datatype *MAY* include a <u>base direction</u>. As there is currently no standardized mechanism for representing the <u>base direction</u> of <u>RDF literals</u>, the JSON-LD to standard RDF transformation loses the base direction. However, the <u>Deserialize JSON-LD to RDF Algorithm</u> provides a means of representing <u>base direction</u> using mechanisms which will preserve round-tripping through non-standard RDF.

NOTE

The use of <u>blank node identifiers</u> to label properties is obsolete, and may be removed in a future version of JSON-LD, as is the support for generalized RDF Datasets.

Summarized, these differences mean that JSON-LD is capable of serializing any RDF <u>graph</u> or <u>dataset</u> and most, but not all, JSON-LD documents can be directly interpreted as RDF as described in RDF 1.1 Concepts [<u>RDF11-CONCEPTS</u>].

Authors are strongly encouraged to avoid labeling properties using $\underline{\text{blank}}$ node identifiers, instead, consider one of the following mechanisms:

- a <u>relative IRI</u> reference, either relative to the document or the vocabulary (see § 4.1.4 Using the Document Base for the Default Vocabulary for a discussion on using the document base as part of the <u>vocabulary</u> mapping),
- a URN such as urn:example:1, see [URN], or
- a "Skolem <u>IRI</u>" as per <u>Replacing Blank Nodes with IRIs</u> of [<u>RDF11-CONCEPTS</u>].

The normative algorithms for interpreting JSON-LD as RDF and serializing RDF as JSON-LD are specified in the JSON-LD 1.1 Processing Algorithms and API specification [JSON-LD11-API].

Even though JSON-LD serializes <u>RDF Datasets</u>, it can also be used as a *graph source*. In that case, a consumer *MUST* only use the <u>default graph</u> and ignore all <u>named graphs</u>. This allows servers to expose data in languages such as Turtle and JSON-LD using HTTP content negotiation.

NOTE

Publishers supporting both <u>dataset</u> and <u>graph</u> syntaxes have to ensure that the primary data is stored in the <u>default graph</u> to enable consumers that do not support <u>datasets</u> to process the information.

§ 10.1 Serializing/Deserializing RDF

This section is non-normative.

The process of serializing RDF as JSON-LD and deserializing JSON-LD to RDF depends on executing the algorithms defined in RDF Serialization—

Deserialization Algorithms in the JSON-LD 1.1 Processing Algorithms and API specification [JSON-LD11-API]. It is beyond the scope of this document to detail these algorithms any further, but a summary of the necessary operations is provided to illustrate the process.

The procedure to deserialize a JSON-LD document to RDF involves the following steps:

- 1. Expand the JSON-LD document, removing any context; this ensures that properties, types, and values are given their full representation as <u>IRIs</u> and expanded values. <u>Expansion</u> is discussed further in § 5.1 Expanded Document Form.
- 2. Flatten the document, which turns the document into an array of <u>node</u> <u>objects</u>. Flattening is discussed further in § 5.3 Flattened Document Form.
- 3. Turn each <u>node object</u> into a series of <u>triples</u>.

For example, consider the following JSON-LD document in compact form:

EXAMPLE 151: Sample JSON-LD document { "@context": { "name": "http://xmlns.com/foaf/0.1/name", "knows": "http://xmlns.com/foaf/0.1/knows" }, "@id": "http://me.markus-lanthaler.com/", "name": "Markus Lanthaler", "knows": [{ "@id": "http://manu.sporny.org/about#manu", "name": "Manu Sporny" }, { "name": "Dave Longley"] }

Running the JSON-LD <u>Expansion</u> and <u>Flattening</u> algorithms against the JSON-LD input document in the example above would result in the following output:

```
EXAMPLE 152: Flattened and expanded form for the previous example
 [
   {
     "@id": ":b0",
     "http://xmlns.com/foaf/0.1/name": "Dave Longley"
     "@id": "http://manu.sporny.org/about#manu",
     "http://xmlns.com/foaf/0.1/name": "Manu Sporny"
  }, {
     "@id": "http://me.markus-lanthaler.com/",
     "http://xmlns.com/foaf/0.1/name": "Markus Lanthaler",
     "http://xmlns.com/foaf/0.1/knows": [
       { "@id": "http://manu.sporny.org/about#manu" },
       { "@id": "_:b0" }
     1
  }
]
```

Deserializing this to RDF now is a straightforward process of turning each

 $\underline{\text{node object}}$ into one or more $\underline{\text{triples}}$. This can be expressed in Turtle as follows:

EXAMPLE 153: Turtle representation of expanded/flattened document @prefix foaf: <http://xmlns.com/foaf/0.1/> . _:b0 foaf:name "Dave Longley" . <http://manu.sporny.org/about#manu> foaf:name "Manu Sporny" . <http://me.markus-lanthaler.com/> foaf:name "Markus Lanthaler" ; foaf:knows <http://manu.sporny.org/about#manu>, _:b0 .

The process of serializing RDF as JSON-LD can be thought of as the inverse of this last step, creating an expanded JSON-LD document closely matching the triples from RDF, using a single node object for all triples having a common subject, and a single property for those triples also having a common predicate. The result may then be framed by using the Framing Algorithm described in IJSON-LD11-FRAMING] to create the desired object embedding.

§ 10.2 The rdf:JSON Datatype

RDF provides for JSON content as a possible <u>literal value</u>. This allows markup in literal values. Such content is indicated in a <u>graph</u> using a <u>literal</u> whose datatype is set to <u>rdf:JSON</u>.

The rdf:JSON datatype is defined as follows:

The IRI denoting this datatype

is http://www.w3.org/1999/02/22-rdf-syntax-ns#JSON.

The lexical space

is the set of UNICODE [<u>UNICODE</u>] strings which conform to the <u>JSON</u> <u>Grammar</u> as described in <u>Section 2 JSON Grammar</u> of [<u>RFC8259</u>].

The value space

is the union of the four primitive types (<u>strings</u>, <u>numbers</u>, <u>booleans</u>, and <u>null</u>) and two structured types (<u>objects</u> and <u>arrays</u>) from [<u>ECMASCRIPT</u>]. Two JSON values *A* and *B* are considered equal if and only if the following is true:

1. If A and B are both objects, both A and B have the same number of

entries, and each entry in A is equal to a corresponding entry in B where

- the keys are equal (as defined in <u>Section 7.2.12, step 5.a</u> in [ECMASCRIPT]), and
- the values are considered equal through applying this comparison recursively.
- 2. Otherwise, if A and B are both <u>arrays</u>, both A and B have the same number of elements, and each element A_i is considered equal to the corresponding element B_i through applying this comparison recursively.
- 3. Otherwise, if *A* and *B* satisfy the <u>Strict Equality Comparison</u> defined in Section 7.2.15 in [ECMASCRIPT].
- 4. Otherwise, *A* and *B* are not equal.

The lexical-to-value mapping

is the result of parsing the lexical representation into an internal representation consistent with [<u>ECMASCRIPT</u>] representation created by using the JSON.parse function as defined in <u>Section 24.5 The JSON Object</u> of [ECMASCRIPT].

The canonical mapping

is non-normative, as a normative recommendation for JSON canonicalization is not yet defined. Implementations SHOULD use the following guidelines when creating the lexical representation of a \underline{JSON} literal:

- Serialize JSON using no unnecessary whitespace,
- Keys in objects *SHOULD* be ordered lexicographically,
- Native Numeric values *SHOULD* be serialized according to <u>Section</u> 7.1.12.1 of [ECMASCRIPT],
- Strings SHOULD be serialized with Unicode codepoints from U+0000 through U+001F using lower case hexadecimal Unicode notation (\u00e4uhhhh) unless in the set of predefined JSON control characters U+0008, U+0009, U+000A, U+000C or U+000D which SHOULD be serialized as \u00e4b, \u00e4t, \u00e4n, \u00e4f and \u00e4r respectively. All other Unicode characters SHOULD be serialized "as is", other than U+005C (\u00e4) and U+0022 (") which SHOULD be serialized as \u00e4\u00e4 and \u00e4" respectively.

ISSUE

The JSON Canonicalization Scheme [JCS] is an emerging standard for JSON canonicalization not yet ready to be referenced. When a JSON canonicalization standard becomes available, this specification will likely be updated to require such a canonical representation. Users are cautioned from depending on the JSON literal lexical representation as an RDF literal, as the specifics of serialization may change in a future revision of this document.

§ 10.3 The i18n Namespace

This section is non-normative.

The i18n namespace is used for describing combinations of <u>language tag</u> and <u>base direction</u> in <u>RDF literals</u>. It is used as an alternative mechanism for describing the [<u>BCP47</u>] <u>language tag</u> and <u>base direction</u> of <u>RDF literals</u> that would otherwise use the <u>xsd:string</u> or <u>rdf:langString</u> datatypes.

Datatypes based on this namespace allow round-tripping of JSON-LD documents using base direction, although the mechanism is not otherwise standardized.

The <u>Descrialize JSON-LD to RDF Algorithm</u> can be used with the <u>rdfDirection</u> option set to <u>i18n-datatype</u> to generate <u>RDF literals</u> using the <u>i18n</u> base to create an <u>IRI</u> encoding the <u>base direction</u> along with optional <u>language tag</u> from value objects containing <u>@direction</u> by appending to https://www.w3.org/ns/i18n# the value of <u>@direction</u> any, followed by an underscore (" ") followed by the value of <u>@direction</u>.

(FEATURE AT RISK) ISSUE

This feature is experimental, as RDF does not have a standard way to represent base direction in <u>RDF literals</u>. A future RDF Working Group may support base direction differently. The JSON-LD Working Group solicits feedback from the community on the usefulness of these transformations.

The following example shows two statements with literal values of i18n:ar-EG_rtl, which encodes the language tag ar-EG and the base direction rtl.

```
@prefix ex: <http://example.org/> .
@prefix i18n: <https://www.w3.org/ns/i18n#> .

# Note that this version preserves the base direction using a non-standarc
[
    ex:title "HTML و CSS: "تصميم و إنشاء مواقع الويب "^i18n:ar-EG_rtl;
    ex:publisher "مكتبة" acide "i18n:ar-EG_rtl] .
```

See § 4.2.4.1 Base Direction for more details on using <u>base direction</u> for strings.

§ 10.4 The rdf:CompoundLiteral class and the rdf:language and rdf:direction properties

This section is non-normative.

This specification defines the rdf:CompoundLiteral class, which is in the domain of rdf:language and rdf:direction to be used for describing RDF literal values containing base direction and a possible language tag to be associated with the string value of rdf:value on the same subject.

rdf:CompoundLiteral

A class representing a compound literal.

rdf:language

An RDF property. The range of the property is an rdfs:Literal, whose value *MUST* be a well-formed [<u>BCP47</u>] <u>language tag</u>. The domain of the property is rdf:CompoundLiteral.

rdf:direction

An RDF <u>property</u>. The range of the property is an <u>rdfs:Literal</u>, whose value *MUST* be either "ltr" or "rtl". The domain of the property is <u>rdf:CompoundLiteral</u>.

The <u>Descrialize JSON-LD</u> to <u>RDF Algorithm</u> can be used with the <u>rdfDirection</u> option set to <u>compound-literal</u> to generate <u>RDF literals</u> using these properties to describe the <u>base direction</u> and optional <u>language tag</u> from value objects containing <u>@direction</u> and optionally <u>@language</u>.

(FEATURE AT RISK) ISSUE

This feature is experimental, as RDF does not have a standard way to represent base direction in <u>RDF literals</u>. A future RDF Working Group may support base direction differently. The JSON-LD Working Group solicits feedback from the community on the usefulness of these transformations.

The following example shows two statements with compoud literals representing strings with the language tag ar-EG and base direction rtl.

```
@prefix ex: <http://example.org/> .

# Note that this version preserves the base direction using a bnode struct
[
    ex:title [
        rdf:value "HTML و CSS: و الشاء مواقع الويب ",
        rdf:language "ar-EG",
        rdf:direction "rtl"
];
    ex:publisher [
    rdf:value "مكتبة" ,
    rdf:language "ar-EG",
    rdf:direction "rtl"
]
```

See § 4.2.4.1 Base Direction for more details on using <u>base direction</u> for strings.

§ 11. Security Considerations

See, Security Considerations in § C. IANA Considerations.

NOTE

Future versions of this specification may incorporate subresource integrity [SRI] as a means of ensuring that cached and retrieved content matches data retrieved from remote servers; see issue 86.

§ 12. Privacy Considerations

The retrieval of external contexts can expose the operation of a JSON-LD processor, allow intermediate nodes to fingerprint the client application through introspection of retrieved resources (see [fingerprinting-guidance]), and provide an opportunity for a man-in-the-middle attack. To protect against this, publishers should consider caching remote contexts for future use, or use the documentLoader to maintain a local version of such contexts.

§ 13. Internationalization Considerations

As JSON-LD uses the RDF data model, it is restricted by design in its ability to properly record <u>JSON-LD Values</u> which are <u>strings</u> with left-to-right or right-to-left direction indicators. Both JSON-LD and RDF provide a mechanism for specifying the language associated with a string (<u>language-tagged string</u>), but do not provide a means of indicating the <u>base direction</u> of the string.

Unicode provides a mechanism for signaling direction within a string (see <u>Unicode Bidirectional Algorithm</u> [<u>UAX9</u>]), however, when a string has an overall <u>base direction</u> which cannot be determined by the beginning of the string, an external indicator is required, such as the [<u>HTML</u>] <u>dir attribute</u>, which currently has no counterpart for RDF literals.

The issue of properly representing <u>base direction</u> in RDF is not something that this Working Group can handle, as it is a limitation or the core RDF data model. This Working Group expects that a future RDF Working Group will consider the matter and add the ability to specify the base direction of <u>language-tagged strings</u>.

Until a more comprehensive solution can be addressed in a future version of this specification, publishers should consider this issue when representing strings where the <u>base direction</u> of the string cannot otherwise be correctly inferred based on the content of the string. See [<u>string-meta</u>] for a discussion best practices for identifying language and base direction for strings used on the Web.

§ A. Image Descriptions

This section is non-normative.

§ A.1 Linked Data Dataset

This section is non-normative.

This section describes the Linked Data Dataset figure in § 8. Data Model.

The image consists of three dashed boxes, each describing a different <u>linked</u> <u>data graph</u>. Each box consists of shapes linked with arrows describing the linked data relationships.

The first box is titled "default graph: <no name>" describes two resources: http://example.com/people/alice and http://example.com/people/bob (denoting "Alice" and "Bob" respectively), which are connected by an arrow labeled schema:knows which describes the knows relationship between the two resources. Additionally, the "Alice" resource is related to three different literals:

Alice

an RDF literal with no datatype or language.

weiblich | de

an language-tagged string with the value "weiblich" and $\underline{\text{language tag}}$ "de".

female | en

an language-tagged string with the value "female" and language tag "en".

The second and third boxes describe two <u>named graphs</u>, with the graph names "http://example.com/graphs/1" and "http://example.com/graphs/1", respectively.

The second box consists of two resources: http://example.com/people/alice and http://example.com/people/bob related by the schema:parent relationship, and names the http://example.com/people/bob "Bob".

The third box consists of two resources, one named http://example.com/people/bob and the other unnamed. The two resources related to each other using schema:sibling relationship with the second named "Mary".

§ B. Relationship to Other Linked Data Formats

This section is non-normative.

The JSON-LD examples below demonstrate how JSON-LD can be used to express semantic data marked up in other linked data formats such as Turtle, RDFa, and Microdata. These sections are merely provided as evidence that JSON-LD is very flexible in what it can express across different Linked Data

approaches.

§ B.1 Turtle

This section is non-normative.

The following are examples of transforming RDF expressed in [<u>Turtle</u>] into JSON-LD.

§ B.1.1 Prefix definitions

The JSON-LD context has direct equivalents for the Turtle @prefix declaration:

```
EXAMPLE 154: A set of statements serialized in Turtle
```

```
@prefix foaf: <http://xmlns.com/foaf/0.1/> .
<http://manu.sporny.org/about#manu> a foaf:Person;
  foaf:name "Manu Sporny";
  foaf:homepage <http://manu.sporny.org/> .
```

EXAMPLE 155: The same set of statements serialized in JSON-LD

```
{
   "@context": {
      "foaf": "http://xmlns.com/foaf/0.1/"
   },
   "@id": "http://manu.sporny.org/about#manu",
   "@type": "foaf:Person",
   "foaf:name": "Manu Sporny",
   "foaf:homepage": { "@id": "http://manu.sporny.org/" }
}
```

§ B.1.2 Embedding

Both [<u>Turtle</u>] and JSON-LD allow embedding, although [<u>Turtle</u>] only allows embedding of <u>blank nodes</u>.

EXAMPLE 156: Embedding in Turtle

```
@prefix foaf: <http://xmlns.com/foaf/0.1/> .
<http://manu.sporny.org/about#manu>
    a foaf:Person;
    foaf:name "Manu Sporny";
    foaf:knows [ a foaf:Person; foaf:name "Gregg Kellogg" ] .
```

EXAMPLE 157: Same embedding example in JSON-LD

```
{
   "@context": {
      "foaf": "http://xmlns.com/foaf/0.1/"
   },
   "@id": "http://manu.sporny.org/about#manu",
   "@type": "foaf:Person",
   "foaf:name": "Manu Sporny",
   "foaf:knows": {
      "@type": "foaf:Person",
      "foaf:name": "Gregg Kellogg"
   }
}
```

§ B.1.3 Conversion of native data types

In JSON-LD numbers and boolean values are native data types. While [Turtle] has a shorthand syntax to express such values, RDF's abstract syntax requires that numbers and boolean values are represented as typed literals. Thus, to allow full round-tripping, the JSON-LD 1.1 Processing Algorithms and API specification [JSON-LD11-API] defines conversion rules between JSON-LD's native data types and RDF's counterparts. Numbers without fractions are converted to xsd:integer-typed literals, numbers with fractions to xsd:double-typed literals and the two boolean values true and false to a xsd:boolean-typed literal. All typed literals are in canonical lexical form.

EXAMPLE 158: JSON-LD using native data types for numbers and boolean values

```
"@context": {
    "ex": "http://example.com/vocab#"
},
    "@id": "http://example.com/",
    "ex:numbers": [ 14, 2.78 ],
    "ex:booleans": [ true, false ]
}
```

EXAMPLE 159: Same example in Turtle using typed literals

```
@prefix ex: <http://example.com/vocab#> .
@prefix xsd: <http://www.w3.org/2001/XMLSchema#> .

<http://example.com/>
    ex:numbers "14"^^xsd:integer, "2.78E0"^^xsd:double ;
    ex:booleans "true"^^xsd:boolean, "false"^^xsd:boolean .
```

§ B.1.4 Lists

Both JSON-LD and [Turtle] can represent sequential lists of values.

EXAMPLE 160: A list of values in Turtle

```
@prefix foaf: <http://xmlns.com/foaf/0.1/> .

<http://example.org/people#joebob> a foaf:Person;
  foaf:name "Joe Bob";
  foaf:nick ( "joe" "bob" "jaybee" ) .
```

EXAMPLE 161: Same example with a list of values in JSON-LD

```
{
   "@context": {
      "foaf": "http://xmlns.com/foaf/0.1/"
   },
   "@id": "http://example.org/people#joebob",
   "@type": "foaf:Person",
   "foaf:name": "Joe Bob",
   "foaf:nick": {
      "@list": [ "joe", "bob", "jaybee" ]
   }
}
```

§ B.2 RDFa

This section is non-normative.

The following example describes three people with their respective names and homepages in RDFa [RDFA-CORE].

EXAMPLE 162: RDFa fragment that describes three people

```
<div prefix="foaf: http://xmlns.com/foaf/0.1/">
  ul>
     typeof="foaf:Person">
       <a property="foaf:homepage" href="http://example.com/bob/">
         <span property="foaf:name">Bob</span>
       </a>
     typeof="foaf:Person">
       <a property="foaf:homepage" href="http://example.com/eve/">
        <span property="foaf:name">Eve</span>
       </a>
     typeof="foaf:Person">
       <a property="foaf:homepage" href="http://example.com/manu/">
         <span property="foaf:name">Manu</span>
       </a>
     </div>
```

An example JSON-LD implementation using a single <u>context</u> is described below.

```
EXAMPLE 163: Same description in JSON-LD (context shared among node
objects)
{
   "@context": {
     "foaf": "http://xmlns.com/foaf/0.1/",
     "foaf:homepage": {"@type": "@id"}
   },
   "@graph": [
    {
       "@type": "foaf:Person",
       "foaf:homepage": "http://example.com/bob/",
       "foaf:name": "Bob"
    }, {
       "@type": "foaf:Person",
       "foaf:homepage": "http://example.com/eve/",
       "foaf:name": "Eve"
    }, {
       "@type": "foaf:Person",
       "foaf:homepage": "http://example.com/manu/",
       "foaf:name": "Manu"
    }
   ]
}
```

§ B.3 Microdata

This section is non-normative.

The HTML Microdata [MICRODATA] example below expresses book information as a Microdata Work item.

EXAMPLE 164: HTML that describes a book using microdata

```
<dl itemscope
    itemtype="http://purl.org/vocab/frbr/core#Work"
    itemid="http://purl.oreilly.com/works/45U8QJGZSQKDH8N">
<dt>Title</dt>
<dd><cite itemprop="http://purl.org/dc/elements/1.1/title">Just a Gee
<dt>By</dt>
<dd><span itemprop="http://purl.org/dc/elements/1.1/creator">Wil Whea
<dt>Format</dt>
<dd itemprop="http://purl.org/vocab/frbr/core#realization"</pre>
     itemscope
     itemtype="http://purl.org/vocab/frbr/core#Expression"
     itemid="http://purl.oreilly.com/products/9780596007683.B00K">
  <link itemprop="http://purl.org/dc/elements/1.1/type" href="http://p</pre>
 Print
</dd>
<dd itemprop="http://purl.org/vocab/frbr/core#realization"</pre>
     itemscope
     itemtype="http://purl.org/vocab/frbr/core#Expression"
     itemid="http://purl.oreilly.com/products/9780596802189.EB00K">
  <link itemprop="http://purl.org/dc/elements/1.1/type" href="http://p</pre>
  Ebook
</dd>
</dl>
```

Note that the JSON-LD representation of the Microdata information stays true to the desires of the Microdata community to avoid contexts and instead refer to items by their full <u>IRI</u>.

EXAMPLE 165: Same book description in JSON-LD (avoiding contexts)

```
[
  {
    "@id": "http://purl.oreilly.com/works/45U8QJGZSQKDH8N",
    "@type": "http://purl.org/vocab/frbr/core#Work",
    "http://purl.org/dc/elements/1.1/title": "Just a Geek",
    "http://purl.org/dc/elements/1.1/creator": "Wil Wheaton",
    "http://purl.org/vocab/frbr/core#realization":
      {"@id": "http://purl.oreilly.com/products/9780596007683.B00K"},
      {"@id": "http://purl.oreilly.com/products/9780596802189.EB00K"}
    ]
  }, {
    "@id": "http://purl.oreilly.com/products/9780596007683.BOOK",
    "@type": "http://purl.org/vocab/frbr/core#Expression",
    "http://purl.org/dc/elements/1.1/type": {"@id": "http://purl.oreil
  }, {
    "@id": "http://purl.oreilly.com/products/9780596802189.EB00K",
    "@type": "http://purl.org/vocab/frbr/core#Expression",
    "http://purl.org/dc/elements/1.1/type": {"@id": "http://purl.oreil
  }
]
```

§ C. IANA Considerations

This section has been submitted to the Internet Engineering Steering Group (IESG) for review, approval, and registration with IANA.

§ application/ld+json

Type name:

application

Subtype name:

ld+json

Required parameters:

None

Optional parameters:

profile

A non-empty list of space-separated URIs identifying specific

constraints or conventions that apply to a JSON-LD document according to [RFC6906]. A profile does not change the semantics of the resource representation when processed without profile knowledge, so that clients both with and without knowledge of a profiled resource can safely use the same representation. The profile parameter MAY be used by clients to express their preferences in the content negotiation process. If the profile parameter is given, a server SHOULD return a document that honors the profiles in the list which it recognizes, and MUST ignore the profiles in the list which it does not recognize. It is RECOMMENDED that profile URIs are dereferenceable and provide useful documentation at that URI. For more information and background please refer to [RFC6906].

This specification defines six values for the profile parameter.

```
http://www.w3.org/ns/json-ld#expanded
To request or specify expanded JSON-LD document form.
http://www.w3.org/ns/json-ld#compacted
To request or specify compacted JSON-LD document form.
http://www.w3.org/ns/json-ld#context
To request or specify a JSON-LD context document.
http://www.w3.org/ns/json-ld#flattened
To request or specify flattened JSON-LD document form.
http://www.w3.org/ns/json-ld#frame
To request or specify a JSON-LD frame document.
```

http://www.w3.org/ns/json-ld#framed

To request or specify <u>framed JSON-LD document form.</u>

All other URIs starting with http://www.w3.org/ns/json-ld are reserved for future use by JSON-LD specifications.

Other specifications *MAY* create further structured subtypes by using +ld+json as a suffix for a new base subtype, as in application/example+ld+json. Unless defined otherwise, such subtypes use the same fragment identifier behavior as application/ld+json.

Other specifications may publish additional profile parameter URIs with their own defined semantics. This includes the ability to associate a file extension with a profile parameter.

When used as a <u>media type parameter [RFC4288]</u> in an <u>HTTP Accept header [RFC7231]</u>, the value of the <u>profile</u> parameter *MUST* be

enclosed in quotes (") if it contains special characters such as whitespace, which is required when multiple profile URIs are combined.

When processing the "profile" media type parameter, it is important to note that its value contains one or more URIs and not IRIs. In some cases it might therefore be necessary to convert between IRIs and URIs as specified in section 3 Relationship between IRIs and URIs of [RFC3987].

Encoding considerations:

See RFC 8259, section 11.

Security considerations:

See RFC 8259, section 12 [RFC8259]

Since JSON-LD is intended to be a pure data exchange format for directed graphs, the serialization *SHOULD NOT* be passed through a code execution mechanism such as JavaScript's eval() function to be parsed. An (invalid) document may contain code that, when executed, could lead to unexpected side effects compromising the security of a system.

When processing JSON-LD documents, links to remote contexts and frames are typically followed automatically, resulting in the transfer of files without the explicit request of the user for each one. If remote contexts are served by third parties, it may allow them to gather usage patterns or similar information leading to privacy concerns. Specific implementations, such as the API defined in the JSON-LD 1.1 Processing Algorithms and API specification [JSON-LD11-API], may provide fine-grained mechanisms to control this behavior.

JSON-LD contexts that are loaded from the Web over non-secure connections, such as HTTP, run the risk of being altered by an attacker such that they may modify the JSON-LD <u>active context</u> in a way that could compromise security. It is advised that any application that depends on a remote context for mission critical purposes vet and cache the remote context before allowing the system to use it.

Given that JSON-LD allows the substitution of long IRIs with short terms, JSON-LD documents may expand considerably when processed and, in the worst case, the resulting data might consume all of the recipient's resources. Applications should treat any data with due skepticism.

As JSON-LD places no limits on the IRI schemes that may be used, and

vocabulary-relative IRIs use string concatenation rather than <u>IRI</u> resolution, it is possible to construct IRIs that may be used maliciously, if dereferenced.

Interoperability considerations:

Not Applicable

Published specification:

http://www.w3.org/TR/json-ld

Applications that use this media type:

Any programming environment that requires the exchange of directed graphs. Implementations of JSON-LD have been created for JavaScript, Python, Ruby, PHP, and C++.

Additional information:

Magic number(s):

Not Applicable

File extension(s):

.jsonld

Macintosh file type code(s):

TEXT

Person & email address to contact for further information:

Ivan Herman <ivan@w3.org>

Intended usage:

Common

Restrictions on usage:

None

Author(s):

Manu Sporny, Dave Longley, Gregg Kellogg, Markus Lanthaler, Niklas Lindström

Change controller:

W3C

Fragment identifiers used with <u>application/ld+json</u> are treated as in RDF syntaxes, as per RDF 1.1 Concepts and Abstract Syntax [RDF11-CONCEPTS].

§ C.1 Examples

This section is non-normative.

The following examples illustrate different ways in which the profile parameter may be used to describe different acceptable responses.

EXAMPLE 166: HTTP Request with profile requesting an expanded document

```
GET /ordinary-json-document.json HTTP/1.1
Host: example.com
Accept: application/ld+json;profile=http://www.w3.org/ns/json-ld#expan
```

Requests the server to return the requested resource as JSON-LD in expanded document form.

EXAMPLE 167: HTTP Request with profile requesting a compacted document

```
GET /ordinary-json-document.json HTTP/1.1
Host: example.com
Accept: application/ld+json;profile=http://www.w3.org/ns/json-ld#compa
```

Requests the server to return the requested resource as JSON-LD in <u>compacted document form</u>. As no explicit context resource is specified, the server compacts using an application-specific default context.

EXAMPLE 168: HTTP Request with profile requesting a compacted document with a reference to a compaction context

```
GET /ordinary-json-document.json HTTP/1.1
Host: example.com
Accept: application/ld+json;profile="http://www.w3.org/ns/json-ld#flat"
```

Requests the server to return the requested resource as JSON-LD in both <u>compacted document form</u> and <u>flattened document form</u>. Note that as whitespace is used to separate the two URIs, they are enclosed in double quotes (").

§ D. Open Issues

This section is non-normative.

The following is a list of issues open at the time of publication.

ISSUE 108: Consider context by reference with metadata defer-future-version hr:privacy hr:security

Consider context by reference with metadata.

ISSUE 191: Compact IRI expansion support for non-trivial prefix term definitions defer-future-version spec:enhancement

Compact **IRI** expansion support for non-trivial prefix term definitions.

<u>ISSUE 280</u>: language-maps don't allow separate base direction deferfuture-version

Language-maps don't allow separate base direction.

§ E. Changes since 1.0 Recommendation of 16 January 2014

This section is non-normative.

- A context may contain a @version entry which is used to set the processing mode.
- An <u>expanded term definition</u> can now have an <u>@context</u> property, which defines a <u>context</u> used for values of a <u>property</u> identified with such a term.
- @container values within an <u>expanded term definition</u> may now include @id, @graph and @type, corresponding to id maps and type maps.
- An <u>expanded term definition</u> can now have an <u>@nest property</u>, which
 identifies a term expanding to <u>@nest which</u> is used for containing
 properties using the same <u>@nest mapping</u>. When expanding, the values of
 a property expanding to <u>@nest are treated as if they were contained</u>
 within the enclosing node object directly.
- The JSON syntax has been abstracted into an <u>internal representation</u> to allow for other serializations that are functionally equivalent to JSON.
- Added § 4.6.3 Node Identifier Indexing and § 4.6.4 Node Type Indexing.
- Both language maps and index maps may legitimately have an @none key,

but <u>JSON-LD 1.0</u> only allowed <u>string</u> keys. This has been updated to allow <u>@none</u> keys.

- The value for @container in an <u>expanded term definition</u> can also be an <u>array</u> containing any appropriate container keyword along with @set (other than @list). This allows a way to ensure that such property values will always be expressed in array form.
- In JSON-LD 1.1, terms will be chosen as <u>compact IRI</u> prefixes when compacting only if a <u>simple term definition</u> is used where the value ends with a URI <u>gen-delim</u> character, or if their <u>expanded term definition</u> contains a <u>@prefix entry</u> with the value <u>true</u>. The 1.0 algorithm has been updated to only consider terms that map to a value that ends with a URI <u>gen-delim</u> character.
- Values of properties where the associated <u>term definition</u> has <u>@container</u> set to <u>@graph</u> are interpreted as <u>implicitly named graphs</u>, where the associated graph name is assigned from a new <u>blank node identifier</u>.

 Other combinations include ["@container", "@id"], ["@container", "@index"] each also may include "@set", which create maps from the graph identifier or index value similar to <u>index maps</u> and <u>id maps</u>.

Additionally, see § F. Changes since JSON-LD Community Group Final Report.

§ F. Changes since JSON-LD Community Group Final Report

This section is non-normative.

- <u>Lists</u> may now have items which are themselves <u>lists</u>.
- Values of @type, or an alias of @type, may now have their @container set to
 @set to ensure that @type entries are always represented as an array. This
 also allows a term to be defined for @type, where the value MUST be a
 map with @container set to @set.
- The use of <u>blank node identifiers</u> to label properties is obsolete, and may be removed in a future version of JSON-LD, as is the support for generalized RDF Datasets.
- The <u>vocabulary mapping</u> can be a <u>relative IRI</u> reference, which is evaluated either against an existing default vocabulary, or against the document base. This allows vocabulary-relative IRIs, such as the keys of <u>node objects</u>, are expanded or compacted relative to the document base. (See Security Considerations in § C. IANA Considerations for a discussion

- on how string vocabulary-relative IRI resolution via concatenation.)
- Added support for "@type": "@none" in a <u>term definition</u> to prevent value compaction. Define the rdf:JSON datatype.
- <u>Term definitions</u> with keys which are of the form of an <u>IRI</u> <u>reference</u> or a <u>compact IRI</u> <u>MUST NOT</u> expand to an <u>IRI</u> other than the expansion of the key itself.
- A <u>frame</u> may also be located within an HTML document, identified using type application/ld+json;profile=http://www.w3.org/ns/json-ld#frame.
- Term definitions can now be <u>protected</u>, to limit the ability of other contexts to override them.
- A <u>context</u> defined in an <u>expanded term definition</u> may also be used for values of otto:otto:otto:otto:@type, which defines a <u>context</u> to use for <u>node objects</u> including the associated type.
- By default, all contexts are propagated when traversing <u>node objects</u>, other than <u>type-scoped contexts</u>. This can be controlled using the <u>Opropagate entry</u> in a local context.
- A context may contain an @import entry used to reference a remote context within a context, allowing JSON-LD 1.1 features to be added to contexts originally authored for JSON-LD 1.0.
- A <u>node object</u> may include an <u>included block</u>, which is used to contain a set of <u>node objects</u> which are treated exactly as if they were <u>node objects</u> defined in an <u>array</u> including the containing <u>node object</u>. This allows the use of the object form of a JSON-LD document when there is more than one <u>node object</u> being defined, and where those <u>node objects</u> are not embedded as values of the containing <u>node objects</u>.
- The alternate link relation can be used to supply an alternate location for retrieving a JSON-LD document when the returned document is not JSON.
- <u>Value objects</u>, and associated <u>context</u> and <u>term definitions</u> have been updated to support <u>@direction</u> for setting the base direction of strings.
- The processing mode is now implicitly json-ld-1.1, unless set explicitly to json-ld-1.0.
- Improve notation using IRI, IRI reference, and relative IRI reference.
- Allow further structured subtypes of application/ld+json by using +ld+json as a suffix for a new base type.
- Warn about forward-compatibility issues for terms of the form ("@"1*ALPHA).

§ G. Acknowledgements

This section is non-normative.

The editors would like to specially thank the following individuals for making significant contributions to the authoring and editing of this specification:

- Timothy Cole (University of Illinois at Urbana-Champaign)
- Ivan Herman (W3C Staff)
- Jeff Mixter (OCLC (Online Computer Library Center, Inc.))
- David Lehn (Digital Bazaar)
- David Newbury (J. Paul Getty Trust)
- Robert Sanderson (J. Paul Getty Trust, chair)
- Harold Solbrig (Johns Hopkins Institute for Clinical and Translational Research)
- Simon Steyskal (WU (Wirschaftsuniversität Wien) Vienna University of Economics and Business)
- A Soroka (Apache Software Foundation)
- Ruben Taelman (Imec vzw)
- Benjamin Young (Wiley, chair)

Additionally, the following people were members of the Working Group at the time of publication:

- Steve Blackmon (Apache Software Foundation)
- Dan Brickley (Google, Inc.)
- Newton Calegari (NIC.br Brazilian Network Information Center)
- Victor Charpenay (Siemens AG)
- Sebastian Käbisch (Siemens AG)
- Axel Polleres (WU (Wirschaftsuniversität Wien) Vienna University of Economics and Business)
- Leonard Rosenthol (Adobe)
- Jean-Yves ROSSI (CANTON CONSULTING)
- Antoine Roulin (CANTON CONSULTING)
- Manu Sporny (Digital Bazaar)
- Clément Warnier de Wailly (CANTON CONSULTING)

A large amount of thanks goes out to the JSON-LD Community Group participants who worked through many of the technical issues on the mailing list and the weekly telecons: Chris Webber, David Wood, Drummond Reed, Eleanor Joslin, Fabien Gandon, Herm Fisher, Jamie Pitts, Kim Hamilton Duffy, Niklas Lindström, Paolo Ciccarese, Paul Frazze, Paul Warren, Reto Gmür, Rob Trainer, Ted Thibodeau Jr., and Victor Charpenay.

§ H. References

§ H.1 Normative references

[BCP47]

Tags for Identifying Languages. A. Phillips; M. Davis. IETF. September 2009. IETF Best Current Practice. URL: https://tools.ietf.org/html/bcp47

[DOM]

<u>DOM Standard</u>. Anne van Kesteren. WHATWG. Living Standard. URL: https://dom.spec.whatwg.org/

[ECMASCRIPT]

<u>ECMAScript Language Specification</u>. Ecma International. URL: https://tc39.es/ecma262/

[HTML]

<u>HTML Standard</u>. Anne van Kesteren; Domenic Denicola; Ian Hickson; Philip Jägenstedt; Simon Pieters. WHATWG. Living Standard. URL: https://html.spec.whatwg.org/multipage/

[IANA-URI-SCHEMES]

<u>Uniform Resource Identifier (URI) Schemes</u>. IANA. URL: https://www.iana.org/assignments/uri-schemes/uri-schemes.xhtml

[ISON]

The application/json Media Type for JavaScript Object Notation (JSON).

D. Crockford. IETF. July 2006. Informational. URL: https://tools.ietf.org
/html/rfc4627

[JSON-LD11-API]

JSON-LD 1.1 Processing Algorithms and API. Gregg Kellogg; Dave Longley; Pierre-Antoine Champin. W3C. 18 October 2019. W3C Working Draft. URL: https://www.w3.org/TR/json-ld11-api/

[ISON-LD11-FRAMING]

JSON-LD 1.1 Framing. Dave Longley; Gregg Kellogg; Pierre-Antoine Champin. W3C. 18 October 2019. W3C Working Draft. URL: https://www.w3.org/TR/json-ld11-framing/

[RDF-SCHEMA]

RDF Schema 1.1. Dan Brickley; Ramanathan Guha. W3C. 25 February 2014. W3C Recommendation. URL: https://www.w3.org/TR/rdf-schema/

[RDF11-CONCEPTS]

RDF 1.1 Concepts and Abstract Syntax. Richard Cyganiak; David Wood; Markus Lanthaler. W3C. 25 February 2014. W3C Recommendation. URL: https://www.w3.org/TR/rdf11-concepts/

[RDF11-MT]

<u>RDF 1.1 Semantics</u>. Patrick Hayes; Peter Patel-Schneider. W3C. 25 February 2014. W3C Recommendation. URL: https://www.w3.org /TR/rdf11-mt/

[RFC2119]

Key words for use in RFCs to Indicate Requirement Levels. S. Bradner. IETF. March 1997. Best Current Practice. URL: https://tools.ietf.org /html/rfc2119

[RFC3986]

Uniform Resource Identifier (URI): Generic Syntax. T. Berners-Lee; R. Fielding; L. Masinter. IETF. January 2005. Internet Standard. URL: https://tools.ietf.org/html/rfc3986

[RFC3987]

<u>Internationalized Resource Identifiers (IRIs)</u>. M. Duerst; M. Suignard. IETF. January 2005. Proposed Standard. URL: https://tools.ietf.org/html/rfc3987

[RFC4288]

<u>Media Type Specifications and Registration Procedures</u>. N. Freed; J. Klensin. IETF. December 2005. Best Current Practice. URL: https://tools.ietf.org/html/rfc4288

[RFC5234]

<u>Augmented BNF for Syntax Specifications: ABNF.</u> D. Crocker, Ed.; P. Overell. IETF. January 2008. Internet Standard. URL: https://tools.ietf.org/html/rfc5234

[RFC6839]

<u>Additional Media Type Structured Syntax Suffixes.</u> T. Hansen; A. Melnikov. IETF. January 2013. Informational. URL: https://tools.ietf.org/html/rfc6839

[RFC6906]

The 'profile' Link Relation Type. E. Wilde. IETF. March 2013. Informational. URL: https://tools.ietf.org/html/rfc6906

[RFC7231]

Hypertext Transfer Protocol (HTTP/1.1): Semantics and Content. R.

Fielding, Ed.; J. Reschke, Ed. June 2014. Proposed Standard. URL: https://tools.ietf.org/html/rfc7231

[RFC8174]

<u>Ambiguity of Uppercase vs Lowercase in RFC 2119 Key Words</u>. B. Leiba. IETF. May 2017. Best Current Practice. URL: https://tools.ietf.org /html/rfc8174

[RFC8259]

The JavaScript Object Notation (JSON) Data Interchange Format. T. Bray, Ed.. IETF. December 2017. Internet Standard. URL: https://tools.ietf.org/html/rfc8259

[RFC8288]

Web Linking. M. Nottingham. October 2017. Proposed Standard. URL: https://tools.ietf.org/html/rfc8288

[UAX9]

<u>Unicode Bidirectional Algorithm</u>. Mark Davis; Aharon Lanin; Andrew Glass. Unicode Consortium. 4 February 2019. Unicode Standard Annex #9. URL: https://www.unicode.org/reports/tr9/tr9-41.html

[UNICODE]

<u>The Unicode Standard</u>. Unicode Consortium. URL: https://www.unicode.org/versions/latest/

§ H.2 Informative references

[fingerprinting-guidance]

<u>Mitigating Browser Fingerprinting in Web Specifications</u>. Nick Doty. W3C. 28 March 2019. W3C Note. URL: https://www.w3.org/TR/fingerprinting-guidance/

[INFRA]

<u>Infra Standard</u>. Anne van Kesteren; Domenic Denicola. WHATWG. Living Standard. URL: https://infra.spec.whatwg.org/

[JCS]

JSON Canonicalization Scheme (JCS). A. Rundgren; B. Jordan; S. Erdtman. Network Working Group. February 16, 2019. Internet-Draft. URL: https://tools.ietf.org/html/draft-rundgren-json-canonicalization-scheme-05

[JSON-LD10]

JSON-LD 1.0. Manu Sporny; Gregg Kellogg; Marcus Langhaler. W3C. 16 January 2014. W3C Recommendation. URL: https://www.w3.org/TR/2014/REC-json-ld-20140116/

[JSON.API]

<u>JSON API</u>. Steve Klabnik; Yehuda Katz; Dan Gebhardt; Tyler Kellen; Ethan Resnick. 29 May 2015. unofficial. URL: https://jsonapi.org/format/

[ld-glossary]

<u>Linked Data Glossary</u>. Bernadette Hyland; Ghislain Auguste Atemezing; Michael Pendleton; Biplav Srivastava. W3C. 27 June 2013. W3C Note. URL: https://www.w3.org/TR/ld-glossary/

[LINKED-DATA]

<u>Linked Data Design Issues</u>. Tim Berners-Lee. W3C. 27 July 2006. W3C-Internal Document. URL: https://www.w3.org/DesignIssues/ /LinkedData.html

[MICRODATA]

<u>HTML Microdata</u>. Charles 'chaals' (McCathie) Nevile; Dan Brickley; Ian Hickson. W3C. 26 April 2018. W3C Working Draft. URL: https://www.w3.org/TR/microdata/

[RDFA-CORE]

<u>RDFa Core 1.1 - Third Edition</u>. Ben Adida; Mark Birbeck; Shane McCarron; Ivan Herman et al. W3C. 17 March 2015. W3C Recommendation. URL: https://www.w3.org/TR/rdfa-core/

[rfc4122]

<u>A Universally Unique IDentifier (UUID) URN Namespace</u>. P. Leach; M. Mealling; R. Salz. IETF. July 2005. Proposed Standard. URL: https://tools.ietf.org/html/rfc4122

[RFC70491

Concise Binary Object Representation (CBOR). C. Bormann; P. Hoffman. IETF. October 2013. Proposed Standard. URL: https://tools.ietf.org/html/rfc7049

[RFC7946]

<u>The GeoJSON Format</u>. H. Butler; M. Daly; A. Doyle; S. Gillies; S. Hagen; T. Schaub. IETF. August 2016. Proposed Standard. URL: https://tools.ietf.org/html/rfc7946

[SPARQL11-OVERVIEW]

<u>SPARQL 1.1 Overview</u>. The W3C SPARQL Working Group. W3C. 21 March 2013. W3C Recommendation. URL: https://www.w3.org/TR/sparql11-overview/

[SRI]

<u>Subresource Integrity</u>. Devdatta Akhawe; Frederik Braun; Francois Marier; Joel Weinberger. W3C. 23 June 2016. W3C Recommendation. URL: https://www.w3.org/TR/SRI/

[string-meta]

Strings on the Web: Language and Direction Metadata. Addison Phillips;

Richard Ishida. W3C. 11 June 2019. W3C Working Draft. URL: https://www.w3.org/TR/string-meta/

[TriG]

<u>RDF 1.1 TriG</u>. Gavin Carothers; Andy Seaborne. W3C. 25 February 2014. W3C Recommendation. URL: https://www.w3.org/TR/trig/

[Turtle]

<u>RDF 1.1 Turtle</u>. Eric Prud'hommeaux; Gavin Carothers. W3C. 25 February 2014. W3C Recommendation. URL: https://www.w3.org/TR/turtle/

[URN]

<u>URN Syntax</u>. R. Moats. IETF. May 1997. Proposed Standard. URL: https://tools.ietf.org/html/rfc2141

[WEBIDL]

<u>Web IDL</u>. Boris Zbarsky. W3C. 15 December 2016. W3C Editor's Draft. URL: https://heycam.github.io/webidl/

[YAML]

YAML Ain't Markup Language (YAML™) Version 1.2. Oren Ben-Kiki; Clark Evans; Ingy döt Net. 1 October 2009. URL: http://yaml.org/spec/1.2 /spec.html

<u>____</u>