

Quantitative linearization results for the Monge-Ampère equation

Michael Goldman, Martin Huesmann, Felix Otto

▶ To cite this version:

Michael Goldman, Martin Huesmann, Felix Otto. Quantitative linearization results for the Monge-Ampère equation. Communications on Pure and Applied Mathematics, In press. hal-02137730v3

HAL Id: hal-02137730 https://hal.science/hal-02137730v3

Submitted on 4 Nov 2020 (v3), last revised 30 Apr 2021 (v4)

HAL is a multi-disciplinary open access archive for the deposit and dissemination of scientific research documents, whether they are published or not. The documents may come from teaching and research institutions in France or abroad, or from public or private research centers. L'archive ouverte pluridisciplinaire **HAL**, est destinée au dépôt et à la diffusion de documents scientifiques de niveau recherche, publiés ou non, émanant des établissements d'enseignement et de recherche français ou étrangers, des laboratoires publics ou privés.

Quantitative linearization results for the Monge-Ampère equation

Michael Goldman^{*} Martin Huesmann[†] Felix Otto[‡]

September 3, 2020

Abstract

This paper is about quantitative linearization results for the Monge-Ampère equation with rough data. We develop a large-scale regularity theory and prove that if a measure μ is close to the Lebesgue measure in Wasserstein distance at all scales, then the displacement of the macroscopic optimal coupling is quantitatively close at all scales to the gradient of the solution of the corresponding Poisson equation. The main ingredient we use is a harmonic approximation result for the optimal transport plan between arbitrary measures. This is used in a Campanato iteration which transfers the information through the scales.

Contents

1	Intr	roduction	2
	1.1	Strategy of the proofs	7
		1.1.1 The harmonic approximation theorem	7
		1.1.2 Proof of Theorem 1.2	10
	1.2	Comparison with the first part of $[25]$	14
2	2 Preliminaries		15
	2.1	Notation	15
	2.2	Elliptic estimates	16
	2.3	The optimal transport problem	21
		2.3.1 A few technical results	24
		2.3.2 An L^{∞} bound on the displacement	25
		2.3.3 A localization result	27
Jnive	ersité	de Paris, CNRS, Sorbonne-Université, Laboratoire Jacques-Louis Lions (LJLL), F-75005

*Université de Paris, CNRS, Sorbonne-Université, Laboratoire Jacques-Louis Lions (LJLL), H Paris, France, michael.goldman@u-paris.fr

[†]Martin Huesmann, Universität Münster, Einsteinstraße 62, 48149 Münster, Germany, martin.huesmann@uni-muenster.de

[‡]Max Planck Institute for Mathematics in the Sciences, 04103 Leipzig, Germany, Felix.Otto@mis.mpg.de

3	\mathbf{The}	harmonic approximation result	31
	3.1	Choice of a good radius	31
		3.1.1 Unregularized fluxes	31
		3.1.2 Regularized fluxes and good radius for the approximate orthog-	
		$onality \ldots \ldots$	34
		3.1.3 Good radius for the construction	37
		3.1.4 Choice of the good radius and definition of Φ and ϕ	41
	3.2	Eulerian version of the harmonic approximation result	43
		3.2.1 Approximate orthogonality	44
		3.2.2 The construction \ldots	48
	3.3	Proof of the harmonic approximation result	53
4	Qua	ntitative bounds on the displacement	54
	4.1	The Campanato iteration	55
	4.2	Choosing good radii	57
	4.3	Flux of solutions to Poisson equations on concentric annuli	60
	4.4	Linearization on nearby scales	62
	4.5	Representation of the cumulative shift	66
	4.6	Proof of Theorem 1.2	68

1 Introduction

Motivated by the optimal matching problem (see for instance [33, 11, 6, 29]), we develop a large-scale regularity theory for optimal couplings between an arbitrary measure and the Lebesgue measure. We start by giving a simplified version of our main result which already gives a good idea of what we achieved. For this we fix a radial cutoff function

$$\eta \in C_c^{\infty}(B_1) \text{ with } \int_{\mathbb{R}^d} \eta = 1, \quad \text{and set } \eta_R := \frac{1}{R^d} \eta\left(\frac{\cdot}{R}\right).$$
 (1.1)

We will work under the assumption that $\sup |\nabla^2 \eta| \leq C$ for some fixed universal constant C > 0 depending only on the dimension. We introduce the following notation: for R > 0 and μ a positive measure on \mathbb{R}^d , $W^2_{B_R}(\mu, \kappa) := W^2(\mu \sqcup B_R, \kappa dx \sqcup B_R)$ where W is the 2–Wasserstein distance (see (2.17) for a definition) and $\kappa = \frac{\mu(B_R)}{|B_R|}$ is the generic constant for which this makes sense.

Corollary 1.1. For every $0 \le \alpha < 1$, there is a constant C > 0 depending only on the dimension d and α such that the following holds: consider $\overline{R} \ge C$ and a positive measure μ on $B_{\overline{R}}$ with $\mu(B_{\overline{R}}) = |B_{\overline{R}}|$ and such that

$$\frac{1}{|B_R|} W_{B_R}^2(\mu, \kappa) \le R^{\alpha} \qquad \forall R \in [1, \overline{R}].$$
(1.2)

Let u be a (distributional) solution of the Poisson equation (here ν denotes the exterior normal to $\partial B_{\overline{R}}$)

 $\Delta u = \mu - 1 \quad in \ B_{\overline{R}} \qquad and \qquad \nu \cdot \nabla u = 0 \quad on \ \partial B_{\overline{R}}.$

Then, if π is the optimal coupling for $W_{B_{\overline{R}}}(\mu, 1)$, for $\overline{R} \geq R \geq C$,

$$\left| \int_{\mathbb{R}^d \times \mathbb{R}^d} \eta_R(x) (y - x - \int_{\mathbb{R}^d} \eta_R \nabla u) d\pi \right| \le \frac{C}{R^{1 - \alpha}}.$$
 (1.3)

This result gives a precise and quantitative description of the well-known fact that the Monge-Ampère equation linearizes to the Poisson equation around the Lebesgue measure (see for instance [6, 14]). Indeed, (1.3) shows that provided the measure μ is close to the Lebesgue measure at every scale in the sense of (1.2), then the displacement y - x is close to ∇u on average, that is, in a weak topology.

Let us comment on the scaling in (1.3). As discussed above, (1.3) amounts to the estimate of a linearization error. Since the left-hand side obviously is linear in the displacement, one would generically expect the right-hand side to be quadratic in the displacement. Obviously, $\frac{1}{|B_R|}W_{B_R}^2(\mu,\kappa)$ is also a quadratic expression in the displacement. However, in terms of dimensions, the left-hand side of (1.3) has units of length, so also the right-hand side has to have units of length. This leaves only the expression $\frac{1}{R|B_R|}W_{B_R}^2(\mu,\kappa)$, which is consistent with (1.2). Setting $\beta(R) := R^{\alpha}$, another way to read (1.3) is to divide it by the displacement scale $\sqrt{\beta(R)}$, so that the left-hand side turns into the relative linearization error and the right-hand side assumes the non-dimensional form $\frac{\sqrt{\beta(R)}}{R} \ll 1$. However, in proving this, it is crucial that the dimensional quantity $\frac{\beta(R)}{R}$ is decreasing with increasing R, to the point that the sum over $\frac{\beta(R_k)}{R_k}$ for geometrically decaying $(R_k)_{1\leq k\leq K}$ is dominated by the smallest scale, see (1.7) below. This explains why we require $\beta(R) \ll R$ (i.e. $\alpha < 1$) rather than the dimensionally more natural $\beta(R) \ll R^2$.

Let us now introduce some notation and state our first main result. Let π be a measure on $\mathbb{R}^d \times \mathbb{R}^d$ with cyclically monotone support. For a given $\overline{R} > 0$, let $\mu := \pi_1 \sqcup B_{\overline{R}}$ and assume that $\pi_2 \sqcup B_{\overline{R}} = dx$, where we denoted by π_i the marginals of π . For $t \in [0, 1]$, $\zeta \in C_c^0(\mathbb{R}^d)$, and $\xi \in C_c^0(\mathbb{R}^d)^d$, define the flux-density pair

$$\int_{\mathbb{R}^d} \zeta d\rho_t = \int_{\mathbb{R}^d \times \mathbb{R}^d} \zeta((1-t)x + ty) d\pi$$

and
$$\int_{\mathbb{R}^d} \xi \cdot dj_t = \int_{\mathbb{R}^d \times \mathbb{R}^d} \xi((1-t)x + ty) \cdot (y-x) d\pi. \quad (1.4)$$

We then let

$$\bar{j} := \int_0^1 dj(\cdot, t) \tag{1.5}$$

be the time integral (see (2.1)) of the flux j. Notice that (ρ, j) solves in a distributional sense the continuity equation

$$\partial_t \rho + \nabla \cdot j = 0$$
 and $\rho_0 = \mu, \ \rho_1 = 1.$ (1.6)

We will fix for the whole paper a nonnegative rate function $\beta(R)$ satisfying the following hypothesis: it is increasing, $R \mapsto \frac{\beta(R)}{R}$ is decreasing, and there exists a

constant $C_{\beta} > 0$ such that

$$\sum_{\ell \ge 0} \frac{\beta(2^{\ell}R)}{2^{\ell}R} \le C_{\beta} \frac{\beta(R)}{R} \quad \text{for every } R \ge 1 \qquad \text{and} \qquad \beta(1) \le C_{\beta}.$$
(1.7)

We do not claim optimality of these conditions. They are rather made to include both the choices $\beta(R) = R^{\alpha}$ for $0 \leq \alpha < 1$ and $\beta(R) = \log(R + C)$ (for $R \gg 1$).

Theorem 1.2. Let μ be a positive measure on \mathbb{R}^d such that for some $\overline{R} \gg 1$, $\mu(B_{\overline{R}}) = |B_{\overline{R}}|$,

$$\frac{1}{|B_{\overline{R}}|} \int_{(B_{\overline{R}} \times \mathbb{R}^d) \cup (\mathbb{R}^d \times B_{\overline{R}})} |x - y|^2 d\pi \le \beta(\overline{R})$$
(1.8)

and

$$\frac{1}{|B_R|} W_{B_R}^2(\mu, \kappa) \le \beta(R) \qquad \forall R \in [1, \overline{R}].$$
(1.9)

Then there exists $\overline{R}' \sim \overline{R}$ such that letting u be a (distributional) solution of the Poisson equation (recall the definition (1.5) of \overline{j})

$$\Delta u = \mu - 1 \quad in \ B_{\overline{R}'} \qquad and \qquad \nu \cdot \nabla u = \nu \cdot \overline{j} \quad on \ \partial B_{\overline{R}'} \tag{1.10}$$

and for R > 0 (recall the definition (1.1) of η_R),

$$h_R := \int_{\mathbb{R}^d} \eta_R \nabla u,$$

there holds for $\overline{R} \gtrsim R \gtrsim 1$,

$$\left| \int_{\mathbb{R}^d \times \mathbb{R}^d} \eta_R(x) (y - x - h_R) d\pi \right| + \left| \int_{\mathbb{R}^d \times \mathbb{R}^d} \eta_R(y - h_R) (y - x - h_R) d\pi \right| \\ \lesssim \frac{\beta(R)}{R}, \quad (1.11)$$

and

$$\sup\left\{ |y - x - h_R| : (x, y) \in \operatorname{Spt} \pi \cap \left((B_R \times \mathbb{R}^d) \cup (\mathbb{R}^d \times B_R(h_R)) \right) \right\}$$
$$\lesssim R \left(\frac{\beta(R)}{R^2} \right)^{\frac{1}{d+2}}. \quad (1.12)$$

For our future work on the optimal matching problem, the following observations will be useful:

ⁱThe notation $A \ll 1$, which we only use in assumptions, means that there exists an $\varepsilon > 0$ only depending on the dimension and on C_{β} , such that if $A \leq \varepsilon$ then the conclusion holds. Similarly, the notation $A \leq B$, which we use in output statements, means that there exists a global constant C > 0 depending on the dimension and on C_{β} such that $A \leq CB$.

- **Remark 1.3.** (i) It will be clear from the proof of Theorem 1.2 that we do not need the hypothesis (1.9) to hold for every radius $R \in [1, \overline{R}]$ but that it is enough to have it for a sequence of approximately geometrically decaying radii i.e. for a sequence $R_0 = \overline{R} \ge \cdots \ge R_K \gg 1$ with $R_{k-1} \ge 2R_k \gtrsim R_{k-1}$;
- (ii) in the statement of Theorem 1.2, we have set the 'small' scale to be equal to one. By scaling, we see that for every $\underline{R} > 0$, letting $\underline{\beta}(R) := \underline{R}^2 \beta(R/\underline{R})$, if hypothesis (1.8)&(1.9) hold with $\underline{\beta}$ instead of β and for $R \in [\underline{R}, \overline{R}]$ for some $\overline{R} \gg \underline{R}$, then the conclusions (1.11)&(1.12) also hold for $\overline{R} \gtrsim R \gtrsim \underline{R}$ (still with β instead of β).

As Corollary 1.1 does, Theorem 1.2 states that if the averaged square displacement is small in the sense of (1.8) at the macroscopic scale \overline{R} and if the measure μ is close to the Lebesgue measure in the sense of (1.9) at every scale from the macroscopic one \overline{R} to the microscopic one which is set to unity, then the displacement is quantitatively close to ∇u both in a weak sense (see (1.11)) and in a strong sense (see (1.12)).

As mentioned above, our motivation for proving Theorem 1.2 comes from the optimal matching problem. When μ is given by a Poisson point process, it is known since [1] (see also [6] and [25]) that for d = 2, (1.9) holds with $\beta(R) = \log(R + C)$ with very high probability while for $d \geq 3$, (1.9) holds for $\beta(R) = C$ also with very high probability. As will be shown in a future work, (1.11) gives a rigorous validation, at the level of the displacement and down to the microscopic scale, of the ansatz used by Caracciolo et al. in [17]. From this point of view, (1.11) should be seen as a quenched result separating the deterministic from the stochastic part of the analysis. We refer to [6] and the recent paper [5] for a justification of this ansatz at the macroscopic scale on the level of the transport cost respectively the transport map (and to [28, 29] for application of these ideas in the case of Gaussian matching).

In a future work we will also prove that for d = 2, $|h_R|^2 \sim \log \overline{R}$ for $R \sim 1$ (notice that $\log \overline{R} \gg 1$) with very high probability and thus (1.12) gives the expected deviation for the transport from the identity plus a shift. In higher dimension, since $|h_R| \sim 1$ for $R \sim 1$ this estimate is less meaningful (see [27]). In another future work, we would also like to address the thermodynamic limit in the matching problem; this will require controlling how the optimal coupling depends on changing the positions of (distant) points. This relates to the question of how sensitively, in terms of a Hölder modulus of continuity, the coupling depends on the measure (see [5, 12, 30]). In our setting, we hope that our large-scale regularity theory might lead to more precise statements.

Before explaining the strategy/main ideas for the proof of Theorem 1.2 we would like to single out one ingredient which can be seen as our second main result. It is a quantitative harmonic approximation result for the displacement y - x under the optimal coupling between two *arbitrary measures*.

Let μ and λ be two positive measures on \mathbb{R}^d and let π be a coupling between μ and λ with monotone support. For a given scale R, we introduce the local energy

$$E(R) := \frac{1}{|B_{6R}|} \int_{(B_{6R} \times \mathbb{R}^d) \cup (\mathbb{R}^d \times B_{6R})} |x - y|^2 d\pi$$
(1.13)

and the local measure of the squared distance between the data and the Lebesgue measure

$$D(R) := \frac{1}{|B_{6R}|} W_{B_{6R}}^2(\mu,\kappa_{\mu}) + \frac{R^2}{\kappa_{\mu}} (\kappa_{\mu} - 1)^2 + \frac{1}{|B_{6R}|} W_{B_{6R}}^2(\lambda,\kappa_{\lambda}) + \frac{R^2}{\kappa_{\lambda}} (\kappa_{\lambda} - 1)^2.$$
(1.14)

The harmonic approximation theorem states that provided these two quantities are small (at the natural scale, i.e. in a dimensionless sense) for some radius $\overline{R} > 0$, then there exists a harmonic gradient field $\nabla \Phi$ such that the displacement y - x is very close to $\nabla \Phi$ in $B_{\overline{R}}$.

Theorem 1.4. For every $0 < \tau \ll 1$, there exist $\varepsilon(\tau) > 0$ and $C(\tau) > 0$ such that provided $\frac{1}{\overline{R}^2}E(\overline{R}) + \frac{1}{\overline{R}^2}D(\overline{R}) \leq \varepsilon$ the following holds. There exists a radius $R \in (3\overline{R}, 4\overline{R})$ such that if Φ is the up to an additive constant unique (distributional) solution of

$$\Delta \Phi = c \quad in \ B_R \qquad and \qquad \nu \cdot \nabla \Phi = \nu \cdot \overline{j} \quad on \ \partial B_R, \tag{1.15}$$

where \overline{j} is defined in (1.5) and c is the generic constant for which this equation is solvable, then

$$\frac{1}{|B_{\overline{R}}|} \int_{(B_{\overline{R}} \times \mathbb{R}^d) \cup (\mathbb{R}^d \times B_{\overline{R}})} |x - y + \nabla \Phi(x)|^2 d\pi \le \tau E(\overline{R}) + CD(\overline{R})$$
(1.16)

and

$$\overline{R}^2 \sup_{B_{2\overline{R}}} |\nabla^2 \Phi|^2 + \sup_{B_{2\overline{R}}} |\nabla \Phi|^2 \lesssim E(\overline{R}) + D(\overline{R}).$$
(1.17)

Remark 1.5. If one of the two measures, say the target measure λ , is the Lebesgue measure, then the same conclusion holds replacing the definition (1.14) of D(R) by $D'(R) := \frac{1}{|B_{6R}|} W_{B_{6R}}^2(\mu, \kappa)$, see Remark 2.11 for more details.

Most of the paper is dedicated to the proof of this far-reaching generalization of [26, Prop. 4.7]. Let us stress that since $E(\overline{R})$ behaves like a squared H^1 norm in terms of the Kantorovich potentials and since the squared Wasserstein distance $D(\overline{R})$ behaves like a squared H^{-1} norm (cf. [35, Sec. 7.6]), all quantities occur in the estimate (1.16) as if we were dealing with a second order linear elliptic equation and looking at squared L^2 -based quantities. Anticipating a bit, we point out that having as boundary flux $\nu \cdot \overline{j}$ on ∂B_R for $\nabla \Phi$ will play a crucial role in the derivation of Theorem 1.2 from Theorem 1.4. For other applications, such as the small-scale regularity theory developped in [26], it only matters that $\nabla \Phi$ is harmonic and that (1.16) and (1.17) hold (in fact we need also an estimate on $\sup_{B_{\overline{R}}} |\nabla^3 \Phi|$ but this follows from harmonicity).

We would also like to comment on the fact that the right-hand side of (1.15) is a constant and not $\mu - \lambda$ as could be expected from (1.10) (see also [26]). This is due to the fact that we need (interior) L^2 bounds on $\nabla \Phi$ which are generally not true for solutions of the Poisson equation with rough right-hand side. Similar issues were tackled in [6, 28] by mollification with smooth kernels (the heat and the Mehler kernel respectively).

Finally, we should say that while [26, Prop. 4.7] served the purpose of an alternative proof for the partial regularity result of [22] (see also [20]), it is not clear to us that the approach therein based on Caffarelli's regularity theory (see [16, 15]) could also be used in the present context.

1.1 Strategy of the proofs

In this section, we will explain the key ideas for the proofs of our two main theorems. The rough picture is as follows: The first step in the proof of Theorem 1.2 is the harmonic approximation result Theorem 1.4 itself. As in [26], this allows to run a Campanato-style iteration scheme which transfers the information (1.8), namely that the displacement is controlled at the macroscopic scale (here \overline{R}) down to the microscopic scale (here 1), provided the data are well-behaved in the sense of (1.9). Due to the iterative application of Theorem 1.4 this results into a cumulative shift. The last ingredient for the proof of Theorem 1.2 is the fact that to leading order, this shift is equal to the flux averaged over a microscopic region of the solution of the linearized equation i.e. the Poisson equation, at the macroscopic scale.

This is inspired by the approach of Avellaneda and Lin [10] to a regularity theory for (linear) elliptic equations with periodic coefficients: The good regularity theory of the homogenized operator, i.e. the regularity theory on the thermodynamic scale, is passed down to the scale of the periodicity. This approach has been converted from a qualitative to a quantitative one in the seminal work of Armstrong and Smart [9], in the context of stochastic homogenization. It has been further refined in this context, for instance by Gloria, Neukamm and the last author [24] (see also [8]).

The Campanato iteration driving the approach of Avellaneda and Lin was originally devised for comparing a nonlinear variational problem to its linearization across scales, like the minimal surface problem. Thus not surprisingly, large-scale regularity has been applied also to nonlinear problems in homogenization, see [7, 23] for recent work.

Let us now describe the different steps for the proofs of Theorems 1.4 and 1.2 in more detail. We start with the harmonic approximation result.

1.1.1 The harmonic approximation theorem

Since all the quantities appearing in Theorem 1.4 have the same scaling, it is enough to prove it for $\overline{R} = 1$. We use here the short-hand notation

$$E := E(1) = \frac{1}{|B_6|} \int_{(B_6 \times \mathbb{R}^d) \cup (\mathbb{R}^d \times B_6)} |x - y|^2 d\pi$$

and

$$D := D(1) = \frac{1}{|B_6|} W_{B_6}^2(\mu, \kappa_{\mu}) + \frac{1}{\kappa_{\mu}} (\kappa_{\mu} - 1)^2 + \frac{1}{|B_6|} W_{B_6}^2(\lambda, \kappa_{\lambda}) + \frac{1}{\kappa_{\lambda}} (\kappa_{\lambda} - 1)^2.$$

As in [26], the proof is done at the Eulerian (or Benamou-Brenier) level. Notice that this is somewhat reminiscent of the regularity theory for the pressure field in incompressible Euler equations [2, 13, 32]. Recalling the definition (1.4) of the density-flux pair (ρ, j) , we will show the following

Proposition 1.6. For every $0 < \tau \ll 1$, there exist positive constants $\varepsilon(\tau) > 0$ and $C(\tau) > 0$ such that if $E + D \leq \varepsilon$, then there exists $R \in (3, 4)$ such that if Φ solves,

 $\Delta \Phi = c \quad in \ B_R \qquad and \qquad \nu \cdot \nabla \Phi = \nu \cdot \overline{j} \quad on \ \partial B_R,$

then

$$\int_{B_2} \int_0^1 \frac{1}{\rho} |j - \rho \nabla \Phi|^2 \le \tau E + CD.$$
 (1.18)

Moreover,

$$\sup_{B_2} |\nabla^2 \Phi|^2 + \sup_{B_2} |\nabla \Phi|^2 \lesssim E + D.$$
 (1.19)

To ease notation, let $f := \nu \cdot j$ and $\bar{f} := \int_0^1 f = \nu \cdot \bar{j}$. Notice that (ρ, j) solves the local version of (1.6):

$$\begin{cases} \partial_t \rho + \nabla \cdot j = 0 & \text{in } B_R, \\ \rho_0 = \mu, \ \rho_1 = \lambda & \text{in } B_R, \\ \nu \cdot j = f & \text{on } \partial B_R \times (0, 1). \end{cases}$$
(1.20)

The strategy of the proof of Proposition 1.6 is the same as for [26, Prop. 3.3], namely to choose first a good radius R for which the flux \overline{f} is well behaved on ∂B_R and then rely on an almost orthogonality property (see Lemma 1.7 below) in order to be able to use the minimization properties of (ρ, j) and finally obtain the desired estimates through the construction of a competitor (see Lemma 1.8). However, each of these steps is considerably harder than in [26]. Indeed, since our analysis is at the L^2 level, to obtain L^2 bounds on $\nabla \Phi$, we would need L^2 bounds on \overline{f} (or at least $L^{\frac{2(d-1)}{d}}$ bounds by the Sobolev trace embedding). However since in general j is just a measure, there is no hope in this setting to obtain such bounds. In order to solve this issue, we first prove an analog of Proposition 1.6 but with Φ replaced by ϕ , which is a solution of

$$\Delta \phi = c \quad \text{in } B_R \qquad \text{and} \qquad \nu \cdot \nabla \phi = \hat{g} \quad \text{on } \partial B_R, \tag{1.21}$$

where \hat{g} is a regularization through rearrangement of \bar{f} with good L^2 bounds. More specifically, treating separately incoming and outgoing fluxes \bar{f}_{\pm} (so that $\bar{f} = \bar{f}_{+} - \bar{f}_{-}$ and similarly $\hat{g} = \hat{g}_{+} - \hat{g}_{-}$), we construct in Lemma 3.2 densities \hat{g}_{\pm} on ∂B_R with (we refer to (2.25) for the definition of $W_{\partial B_R}$)

$$\int_{\partial B_R} \hat{g}_{\pm}^2 \lesssim E + D \quad \text{and} \quad W_{\partial B_R}^2(\bar{f}_{\pm}, \hat{g}_{\pm}) \lesssim (E + D)^{\frac{d+3}{d+2}}. \tag{1.22}$$

In order to construct \hat{g}_{\pm} , we consider the time dependent version of the Lagrangian problem and couple it with the data to the effect of having trajectories connecting the constant density κ_{μ} at time t = -1, the measure μ at time t = 0, the measure λ at time t = 1 and finally the constant density κ_{λ} at time t = 2 (see Figure 1).

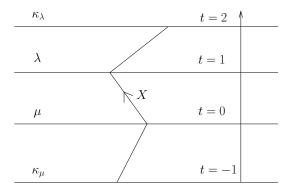


Figure 1: The trajectories X.

Since $E + D \ll 1$, thanks to the L^{∞} bound on the displacement proven in Lemma 2.9, particles hitting $\partial B_R \times (0,1)$ must come from (respectively end in) a small neighborhood of ∂B_R at time t = -1 (respectively at time t = 2). A key point in deriving (1.22) is that at time t = -1 and t = 2, the densities are well-behaved (being constant) and thus the number of particles coming from such a small neighborhood is under control.

Once the good radius R is chosen, the second step in the proof of Proposition 1.6 is the following approximate orthogonality result (cf. [26, Rem. 3.4] for an explanation of the name).

Lemma 1.7 (Orthogonality). For every $0 < r \ll 1$, there exist $\varepsilon(r) > 0$ and C(r) > 0 such that if $E + D \le \varepsilon$,

$$\int_{B_2} \int_0^1 \frac{1}{\rho} |j - \rho \nabla \phi|^2 - \left(\int_{B_R} \int_0^1 \frac{1}{\rho} |j|^2 - \int_{B_R} |\nabla \phi|^2 \right) \le rE + CD.$$
(1.23)

In order to prove Lemma 1.7, we consider \hat{g}_r the convolution at scale r (on ∂B_R) of \hat{g} and show that for ϕ^r the solution of (1.21) but with the (further) regularized flux \hat{g}_r instead of \hat{g} ,

$$\int_{B_R} \int_0^1 \frac{1}{\rho} |j - \rho \nabla \phi^r|^2 = \int_{B_R} \int_0^1 \frac{1}{\rho} |j|^2 - \int_{B_R} |\nabla \phi^r|^2 + 2 \int_{B_R} \phi^r d(\mu - \lambda) + 2 \int_{\partial B_R} \phi^r d(\hat{g}_r - \bar{f}) + \int_{B_R} \int_0^1 |\nabla \phi^r|^2 (d\rho - dx)$$

and estimate the three error terms in the second line. The first term is estimated using that μ and λ are very close in Wasserstein distance. The second term is estimated using the second part of (1.22). While in [26], the last error term was easily estimated since in that case $\rho \leq 1$ (up to a small error) by McCann's displacement convexity, we need here a more delicate argument based on elliptic regularity and the fact that

$$W_{B_R}^2\left(\int_0^1 \rho, \kappa\right) \lesssim E + D.$$

This estimate is a consequence of a restriction result for the Wasserstein distance (see Lemma 2.10). It is here that we need the further regularization \hat{g}_r of \hat{g} . The proof of (1.23) is concluded using that $\nabla \phi$ and $\nabla \phi^r$ are very close in B_2 .

In the third step we construct a competitor for the variational problem solved by (ρ, j) :

Lemma 1.8. For every $0 < \tau \ll 1$, there exist $\varepsilon(\tau) > 0$ and $C(\tau) > 0$ such that if $E + D \leq \varepsilon$, then there exists a density-flux pair $(\tilde{\rho}, \tilde{j})$ satisfying (1.20) and such that

$$\int \int_0^1 \frac{1}{\tilde{\rho}} |\tilde{j}|^2 - \int_{B_R} |\nabla \phi|^2 \le \tau E + CD.$$
(1.24)

Choosing $r = \tau$, Lemma 1.8 together with (1.23) and the fact that (ρ, j) is minimizing concludes the proof of (1.18) (with $\nabla \phi$ instead of $\nabla \Phi$).

To show Lemma 1.8 we introduce a small time like parameter $0 < \tau \ll 1$ and work separately in the initial layer $(0, \tau)$, in $(\tau, 1 - \tau)$ and in the final layer $(1 - \tau, 1)$ (this can again be compared with the approach of [6, 28]). We need to separately treat a small set of exceptional trajectories which either enter B_R too early or exit too late. Even though this leads to some non trivial complications (see Section 3.1.3), we will ignore this issue here to keep the discussion simpler and assume that the flux f is supported in $\partial B_R \times (3\tau, 1 - 3\tau)$. Using that the data term D is small, we connect the measure μ to a constant κ_{μ} in $(0, \tau)$ and another constant κ_{λ} to λ in $(1 - \tau, 1)$. The leading order construction in $B_R \times (\tau, 1 - \tau)$ is given by

$$\widetilde{\rho}_t := \frac{t-\tau}{1-2\tau} \kappa_\lambda + \frac{1-\tau-t}{1-2\tau} \kappa_\mu, \qquad \widetilde{j}_t := \frac{1}{1-2\tau} \nabla \phi,$$

which connect the two constants but has the flux boundary condition \hat{g} instead of f. To correct the boundary condition, we first make a construction in the boundary layer $B_R \setminus \bar{B}_{R-r} \times (\tau, 1-\tau)$ with $0 < r \ll 1$, using [26, Lem. 2.4] to connect the constant-in-t density \hat{g} to

$$\widetilde{g} := \begin{cases} \frac{1}{\tau} \widehat{g}_+ & \text{for } t \in (\tau, 2\tau) \\ -\frac{1}{\tau} \widehat{g}_- & \text{for } t \in (1 - 2\tau, 1 - \tau). \end{cases}$$

Since \tilde{g} is supported in $(\tau, 2\tau) \cup (1 - 2\tau, 1 - \tau)$ and f is supported in $(3\tau, 1 - 3\tau)$, we can then use the second estimate in (1.22) to connect \tilde{g} to f in $\partial B_R \times [0, 1]$ with cost $\frac{1}{\tau}(E+D)^{\frac{d+3}{d+2}}$ (see Lemma 3.5).

In a a final step, we conclude the proof of (1.18) using that by elliptic regularity and (1.22), $\nabla \phi$ and $\nabla \Phi$ are very close in B_2 ,

1.1.2 Proof of Theorem 1.2

Let us recall that from now on, we assume that the target measure is the Lebesgue measure. The reason for this is that we will heavily use its invariance properties under shifts.

The first step in the proof of Theorem 1.2 is a Campanato iteration scheme based on Theorem 1.4. To state the result we need to fix some notation. For a sequence of approximately geometric radii i.e.

$$\overline{R} \ge R_0 \ge \dots \ge R_K \ge C$$
 with $R_{k-1} \ge 2R_k \ge \frac{1}{C}R_{k-1}$

with $\overline{R} \sim R_0$ and $R_K \sim 1$, we set (recall (1.14))

$$E_k := E(R_k) = \frac{1}{|B_{6R_k}|} \int_{(B_{6R_k} \times \mathbb{R}^d) \cup (\mathbb{R}^d \times B_{6R_k})} |x - y|^2 d\pi_k,$$

where π_k is the coupling recursively defined by $\pi_0 := \pi$ and

$$\pi_k := (\mathrm{id}, \mathrm{id} - \nabla \Phi_{k-1}(0)) \# \pi_{k-1}, \qquad (1.25)$$

where Φ_k solves the Poisson equation

$$\Delta \Phi_k = c \text{ in } B_{R_k} \qquad \text{and} \qquad \nu \cdot \nabla \Phi_k = \nu \cdot \overline{j}_k \text{ on } \partial B_{R_k}. \tag{1.26}$$

The flux j_k is defined as in (1.4) with π_k playing the role of π and \bar{j}_k is then obtained by integrating in time.

Proposition 1.9. Assume that

$$\begin{split} \frac{1}{|B_{\overline{R}}|} \int_{(B_{\overline{R}} \times \mathbb{R}^d) \cup (\mathbb{R}^d \times B_{\overline{R}})} |x - y|^2 d\pi &\leq \beta(\overline{R}) \\ and \quad \frac{1}{|B_R|} W_{B_R}^2(\mu, \kappa) \leq \beta(R) \qquad \forall R \in [1, \overline{R}]. \end{split}$$

Then, there exists a sequence of approximately geometric radii $(R_k)_{0 \le k \le K}$ such that

$$E_k \lesssim \beta(R_k),\tag{1.27}$$

and

$$|\nabla \Phi_k(0)|^2 \lesssim \beta(R_k). \tag{1.28}$$

Assuming that $\beta(R) = R^{\alpha}$, we can see that we are performing here a Campanato iteration at the $C^{0,\frac{\alpha}{2}}$ level for the displacement rather than at the $C^{1,\frac{\alpha}{2}}$ level as in [26]. In fact, we can run the iteration as long as $\frac{1}{R_k^2}E_k + \frac{1}{R_k^2}D(R_k) \ll 1$. For large scales $R_k \gg 1$ this holds for $\alpha < 2$ (and notice that Proposition 1.9 actually would hold under this weaker assumption on α), while for small scales $R_k \ll 1$ it would require $\alpha > 2$ (and this would be inconsistent).

From (1.27) and the iterative definition (1.25), we obtain an estimate in the strong L^2 topology of the deviation of the displacement y - x from the cumulated shift $\tilde{h} := \sum_{k=0}^{K-1} \nabla \Phi_k(0)$. The main ingredient to upgrade this into the statement of Theorem 1.2 is a better identification of the shift, taking into account cancellation effects. Indeed, a naive computation gives

$$|\widetilde{h}| \le \sum_{k=0}^{K-1} |\nabla \Phi_k(0)| \stackrel{(1.28)}{\lesssim} K\beta^{\frac{1}{2}}(R_0) \lesssim (\log \overline{R}) \beta^{\frac{1}{2}}(\overline{R}), \tag{1.29}$$

which fails by $\log \overline{R}$ the expected estimate $|\tilde{h}| \leq \beta^{\frac{1}{2}}(\overline{R})$.

To state the identification result let $(R_k)_k$ be the sequence of radii from Proposition 1.9 and for each $k \in [0, K]$, let u_k be the (distributional) solution to

$$\Delta u_k = \mu - 1 \quad \text{in } B_{R_k} \qquad \text{and} \qquad \nu \cdot \nabla u_k = \nu \cdot \overline{j}_k \quad \text{on } \partial B_{R_k}. \tag{1.30}$$

Then we have

Proposition 1.10. For every $k \in [0, K-1]$ and $R \in [R_{k+1}, R_k]$, we have the two estimates on the cumulative flux

$$\left|\sum_{\ell=0}^{k} \nabla \Phi_{\ell}(0) - \frac{1}{|B_{R_{k}}|} \int_{\partial B_{R_{k}}} x\nu \cdot \nabla u_{0}\right| \lesssim \frac{\beta(R_{k})}{R_{k}}$$
(1.31)

and

$$\left|\sum_{\ell=0}^{k-1} \nabla \Phi_{\ell}(0) + \int \eta_R \nabla u_k - \int \eta_R \nabla u_0 \right| \lesssim \frac{\beta(R_k)}{R_k}, \tag{1.32}$$

where η_R is as in (1.1).

Since (1.32) is a fairly direct consequence of (1.31), we will just comment on the proof of the latter. For each $k \in [0, K]$ let v_k be the distributional solution to

$$\Delta v_k = \mu - 1 - c \quad \text{in } B_{R_k} \qquad \text{and} \qquad \nu \cdot \nabla v_k = 0 \quad \text{on } \partial B_{R_k} \tag{1.33}$$

so that $u_k = v_k + \Phi_k$. The first ingredient for the proof of (1.31) is the following estimate for fixed k.

Lemma 1.11. For every $k \in [1, K - 1]$,

$$\left| \nabla \Phi_k(0) - \frac{1}{|B_{R_k}|} \int_{\partial B_{R_k}} x\nu \cdot \nabla v_{k-1} \right| \lesssim \frac{\beta(R_k)}{R_k}.$$
(1.34)

This result is in itself quite remarkable since it proves that the local shift $\nabla \Phi_k(0)$ depends (to leading order) only on the local structure of μ in $B_{R_{k-1}}$ (since v_{k-1} only depends on $\mu \sqcup B_{R_{k-1}}$).

Lemma 1.11 follows itself from the combination of two facts. The first is that the shift $\nabla \Phi_{k-1}(0)$, cf. (1.25), which is additive in the displacement retains an almost additive effect on the Eulerian flux:

Lemma 1.12. For every $k \in [1, K]$,

$$\left|\frac{1}{|B_{R_k}|} \int_{B_{R_k}} (\bar{j}_k + \nabla \Phi_{k-1}(0) - \bar{j}_{k-1}) \right| \lesssim \frac{\beta(R_k)}{R_k}.$$
 (1.35)

This is proven using that R_k is a good radius. The second, and more substantial result leading to Lemma 1.11 is a linearization result at the level of the Eulerian flux:

Lemma 1.13. Recall the definition (1.30) of u_k . For $R \in [R_{k+1}, R_k]$, there holds

$$\left| \int \eta_R(\bar{j}_k - \nabla u_k) \right| \lesssim \frac{E_k}{R_k},\tag{1.36}$$

$$\frac{1}{|B_{R_{k+1}}|} \left| \int_{B_{R_{k+1}}} (\bar{j}_k - \nabla u_k) \right| \lesssim \frac{E_k}{R_k}.$$
(1.37)

While (1.36) is very important in combination with (1.32) to obtain estimate (1.11), we are mainly interested in (1.37) for this discussion. Both estimates are obtained by proving that the divergence free vector field $\bar{j}_k - \nabla u_k$ is weakly close on large scale to a gradient field, namely the gradient of $\frac{1}{2}|y|^2 - \psi_k - u_k$, where ψ_k is the Kantorovich potential of π_k .

Since it is at the basis of our argument, let us derive Lemma 1.11 from Lemma 1.12 and Lemma 1.13 $\,$

Proof of Lemma 1.11. The starting point is that since $\nabla \Phi_k$ is harmonic and thus satisfies the mean-value property and since, concentrating for instance on the first variable, $\nabla \cdot (x_1 \nabla \Phi_k) = \partial_1 \Phi_k + x_1 c$, we have by the divergence theorem

$$\nabla \Phi_k(0) = \frac{1}{|B_{R_k}|} \int_{B_{R_k}} \nabla \Phi_k = \frac{1}{|B_{R_k}|} \int_{\partial B_{R_k}} x\nu \cdot \nabla \Phi_k.$$
(1.38)

Observe that by (1.6) $\nabla \cdot \overline{j}_k = \mu - 1$ in B_{R_k} . Combining this with (1.33) implies that $\nabla \cdot (\overline{j}_k - \nabla v_{k-1}) = c$ in B_{R_k} . Hence, we have again by the divergence theorem

$$\nabla \Phi_{k}(0) - \frac{1}{|B_{R_{k}}|} \int_{\partial B_{R_{k}}} x\nu \cdot \nabla v_{k-1} = \frac{1}{|B_{R_{k}}|} \int_{\partial B_{R_{k}}} x\nu \cdot (\nabla \Phi_{k} - \nabla v_{k-1})$$
$$\stackrel{(1.26)}{=} \frac{1}{|B_{R_{k}}|} \int_{\partial B_{R_{k}}} x\nu \cdot (\bar{j}_{k} - \nabla v_{k-1})$$
$$= \frac{1}{|B_{R_{k}}|} \int_{B_{R_{k}}} (\bar{j}_{k} - \nabla v_{k-1}).$$

Writing

$$\bar{j}_k - \nabla v_{k-1} = (\bar{j}_k + \nabla \Phi_{k-1}(0) - \bar{j}_{k-1}) + (\bar{j}_{k-1} - \nabla \Phi_{k-1}(0) - \nabla v_{k-1}),$$

using (1.38) for $\nabla \Phi_{k-1}$ and the fact that $u_{k-1} = \Phi_{k-1} + v_{k-1}$, we obtain as desired

$$\begin{split} \left| \nabla \Phi_{k}(0) - \frac{1}{|B_{R_{k}}|} \int_{\partial B_{R_{k}}} x\nu \cdot \nabla v_{k-1} \right| \\ &\leq \left| \frac{1}{|B_{R_{k}}|} \int_{B_{R_{k}}} (\bar{j}_{k} + \nabla \Phi_{k-1}(0) - \bar{j}_{k-1}) \right| + \left| \frac{1}{|B_{R_{k}}|} \int_{B_{R_{k}}} (\bar{j}_{k-1} - \nabla u_{k-1}) \right| \\ &\stackrel{(1.35)\&(1.37)}{\lesssim} \frac{\beta(R_{k})}{R_{k}} + \frac{E_{k-1}}{R_{k-1}} \\ &\stackrel{(1.27)}{\lesssim} \frac{\beta(R_{k})}{R_{k}}. \end{split}$$

Besides Lemma 1.11, the second main ingredient for the proof of (1.31) is a summation formula for the fluxes of v_k .

Lemma 1.14. For every $k \in [1, K]$,

$$\frac{1}{|B_{R_k}|} \int_{\partial B_{R_k}} x\nu \cdot \nabla v_0 = \sum_{\ell=1}^k \frac{1}{|B_{R_\ell}|} \int_{\partial B_{R_\ell}} x\nu \cdot \nabla v_{\ell-1}.$$
(1.39)

The proof of (1.39) is based on the fact that each v_k type of solves the same equation (see (1.33)) and that we may find an explicit formula relating the flux $\frac{1}{|B_{R_k}|} \int_{\partial B_{R_k}} x\nu \cdot \nabla v_{k-1}$ and the measure μ .

Let us point out that (1.31) is a direct consequence of (1.34), (1.39) and hypothesis (1.7) on β , once observed that by (1.38), and since $u_0 = v_0 + \Phi_0$,

$$\nabla \Phi_0(0) - \frac{1}{|B_{R_k}|} \int_{\partial B_{R_k}} x\nu \cdot \nabla u_0 = -\frac{1}{|B_{R_k}|} \int_{\partial B_{R_k}} x\nu \cdot \nabla v_0.$$

1.2 Comparison with the first part of [25]

We close this introduction by stressing the connection and differences between this paper and [25]. This paper replaces and supersedes the first (deterministic) part of [25] (which will thus not be submitted anywhere). The second part containing the application to the optimal matching problem will appear elsewhere. A first main difference with [25] is that we are able here to directly relate the displacements to the flux given by the Poisson equation (see (1.11)) and thus confirming the linearization ansatz by Caracciolo and al. from [17]. As a by-product, we obtain optimal estimates for the shift h in (1.12) while [25, Th. 1.1] was only optimal up to a logarithmic factor in the system size i.e $|h_R| \leq \log^{\frac{3}{2}} \overline{R}$ in dimension d = 2 and $|h_R| \leq \log \overline{R}$ in higher dimension (see (1.29)). Another main difference is in the statement and proofs of the harmonic approximation result (see Theorem 1.4). Compared with [25, Prop. 1.5], where the source was given by the Lebesgue measure, it is stated here for general source and target measures. While this might look like a minor point, it actually means that we cannot rely at all on McCann's interpolation convexity estimate to obtain an L^{∞} bound on the Eulerian density ρ (since in general it is only a measure), see for instance [25, Lem.2.4]. Having to go around this relatively rigid argument actually led to a completely revised, simpler and hopefully more flexible proof. Let us point out that having to connect arbitrary source and target measures also called for a new proof of the L^{∞} bound on the displacement (compare the proofs of Lemma 2.9 and [26, Lem. 4.1]). A last difference, more on the technical side, is that we substantially simplified the Camapanato iteration with respect to [25, Th. 1.1].

Acknowledgements

MH gratefully acknowledges partial support by the DFG through the CRC 1060 "The Mathematics of Emerging Effects" and by the Hausdorff Center for Mathematics during the first part of this project. During the second part of this work MH has been funded by the Vienna Science and Technology Fund (WWTF) through project VRG17-005. In the final part MH has been funded by the Deutsche Forschungsgemeinschaft (DFG, German Research Foundation) under Germany's Excellence Strategy EXC 2044 -390685587, Mathematics Münster: Dynamics-Geometry-Structure MG acknowledges partial support from the ANR project SHAPO. MG and MH thank the Max Planck Institute MIS for its warm hospitality.

2 Preliminaries

2.1 Notation

In this paper we will use the following notation. We recall from the introduction that the symbols \sim, \gtrsim, \lesssim indicate estimates that hold up to a global constant C, which typically only depends on the dimension d. For instance, $f \leq g$ means that there exists such a constant with $f \leq Cg$, $f \sim g$ means $f \leq g$ and $g \leq f$. An assumption of the form $f \ll 1$ means that there exists $\varepsilon > 0$, typically only depending on dimension, such that if $f \leq \varepsilon$, then the conclusion holds. We write log for the natural logarithm. We denote by \mathcal{H}^k the k-dimensional Hausdorff measure. For a set E, ν_E will always denote the external normal to E. When clear from the context we will drop the explicit dependence on the set. We write |E| for the Lebesgue measure of a set E and I(E) for the indicator function of E. When no confusion is possible, we will drop the integration measures in the integrals as well as the domain of integration. Similarly, we will often identify, if possible, measures with their densities with respect to the Lebesgue measure. For R > 0 and $x_0 \in \mathbb{R}^d$, $B_R(x_0)$ denotes the ball of radius R centered in x_0 . When $x_0 = 0$, we will simply write B_R for $B_R(0)$. We denote the gradient on ∂B_R by ∇_{tan} . For a measure ρ on $\mathbb{R}^d \times [0,1]$, we denote by $\bar{\rho}$ its time integral i.e., the measure defined for $\zeta \in C_c^0(\mathbb{R}^d)$ as

$$\int_{\mathbb{R}^d} \zeta d\bar{\rho} = \int_{\mathbb{R}^d} \int_0^1 \zeta d\rho.$$
(2.1)

From now on, we use the letter ζ for a generic real-valued test function and ξ for a generic vector-valued test function, that is $\xi \in C_c^0(\mathbb{R}^d)^d$. For a given radius R > 0, we let $\Pi_R(x) := R \frac{x}{|x|}$ be the projection on ∂B_R and define for every measure ρ on \mathbb{R}^d , the projected measure on ∂B_R , $\hat{\rho} := \Pi_R \# \rho$, that is

$$\int \zeta d\hat{\rho} = \int \zeta \left(R \frac{x}{|x|} \right) d\rho(x). \tag{2.2}$$

For given f and g (potentially measures), we let c be the generic constant such that the Poisson equation

$$\Delta \varphi = g + c$$
 in B_R and $\nu \cdot \nabla \varphi = f$ on ∂B_R

is solvable i.e

$$c = \frac{1}{|B_R|} \left(\int_{\partial B_R} df - \int_{B_R} dg \right).$$

We use W^2 for the squared 2–Wasserstein distance (see Section 2.3 for more details). For a (positive) measure μ and a set $O \subset \mathbb{R}^d$, we define $\kappa := \frac{\mu(O)}{|O|}$ the generic constant such that

$$W_O^2(\mu,\kappa) := W^2(\mu \bigsqcup O, \kappa dx \bigsqcup O)$$
(2.3)

is finite. For ζ a function on $\mathbb{R}^d \times \mathbb{R}$ and $t \in \mathbb{R}$, we will often use the short-hand notation $\zeta_t := \zeta(\cdot, t)$.

2.2 Elliptic estimates

We gather in this section a few technical lemmas giving more or less standard estimates for solutions of the Poisson equation.

Lemma 2.1. Let $R \in (3,4)$ and $0 \le r \ll 1$ be fixed. Letting f_r denote the convolution at scale r on ∂B_R (with the convention that $f_0 = f$) and then φ^r with $\int_{B_R} \varphi^r = 0$ be the solution of

$$\Delta \varphi^r = c \quad in \ B_R \qquad and \qquad \nu \cdot \nabla \varphi^r = f_r \quad on \ \partial B_R.$$

Then φ^r is regular up to the boundary with

$$r^{2} \sup_{B_{R}} |\nabla^{3} \varphi^{r}| + r \sup_{B_{R}} |\nabla^{2} \varphi^{r}| + \sup_{B_{R}} |\nabla \varphi^{r}| \lesssim \left(\frac{1}{r^{d-1}} \int_{\partial B_{R}} f^{2}\right)^{\frac{1}{2}}, \qquad (2.4)$$

is close to φ in the interior

$$\sup_{B_2} |\nabla(\varphi^r - \varphi)| \lesssim r \left(\int_{\partial B_R} f^2\right)^{\frac{1}{2}}$$
(2.5)

and satisfies the uniform-in-r regularity estimates both up to the boundary

$$\left(\int_{\partial B_s} |\nabla \varphi^r|^2\right)^{\frac{1}{2}} \lesssim \left(\int_{\partial B_R} f_r^2\right)^{\frac{1}{2}} \qquad \forall \ 0 < s \le R,\tag{2.6}$$

and in the interior

$$\sup_{B_2} |\nabla^2 \varphi^r| + \sup_{B_2} |\nabla \varphi^r| \lesssim \left(\int_{B_R} |\nabla \varphi^r|^2 \right)^{\frac{1}{2}} \lesssim \left(\int_{\partial B_R} f_r^2 \right)^{\frac{1}{2}}.$$
 (2.7)

Proof. A proof of (2.6) and (2.7) can be found for instance in [26, Lem. 2.1], so we are left to show (2.4) and (2.5).

Up to subtracting a quadratic function to φ^r , we may assume without loss of generality that c = 0 (and thus φ^r is harmonic in B_R). We start by the argument for (2.4) and restrict to the (more involved) estimate on $\nabla^3 \varphi^r$. By the maximum principle for the component-wise harmonic $\nabla^3 \varphi^r$, it is enough to establish

$$r^2 \sup_{\partial B_R} |\nabla^3 \varphi^r| \lesssim \left(\frac{1}{r^{d-1}} \int_{\partial B_R} f^2\right)^{\frac{1}{2}}$$

Fixing an integer $n > \frac{d-1}{2}$, we first claim that for $r \in (0, 1]$,

$$\sup_{\partial B_R} |\zeta| \lesssim r^n \left(\frac{1}{r^{d-1}} \int_{\partial B_R} |\nabla_{tan}^n \zeta|^2 \right)^{\frac{1}{2}} + \left(\frac{1}{r^{d-1}} \int_{\partial B_R} |\zeta|^2 \right)^{\frac{1}{2}}.$$
 (2.8)

To prove (2.8), we start with the standard Sobolev embedding on \mathbb{R}^{d-1} , $\sup_{\mathbb{R}^{d-1}} |\zeta|^2 \lesssim \int_{\mathbb{R}^d} (|\nabla^n \zeta|^2 + \zeta^2)$, which by scaling turns into

$$\sup_{\mathbb{R}^{d-1}} |\zeta|^2 \lesssim r^{2n-(d-1)} \int_{\mathbb{R}^d} |\nabla^n \zeta|^2 + \frac{1}{r^{d-1}} \int_{\mathbb{R}^{d-1}} \zeta^2 dz^{d-1} dz^{d-1}$$

This can easily be localized (with help of an extension operator) to

$$\sup_{[0,1]^{d-1}} |\zeta|^2 \lesssim r^{2n-(d-1)} \int_{[0,1]^{d-1}} |\nabla^n \zeta|^2 + \frac{1}{r^{d-1}} \int_{[0,1]^{d-1}} \zeta^2.$$

Covering ∂B_R by finitely many patches that are diffeomorphic to $[0,1]^{d-1}$, we conclude the proof of (2.8).

Applying (2.8) to $\zeta = \nabla^3 \varphi^r$, we are left with the proof of

$$r^{n+2} \left(\int_{\partial B_R} |\nabla_{tan}^n \nabla^3 \varphi^r|^2 \right)^{\frac{1}{2}} + r^2 \left(\int_{\partial B_R} |\nabla^3 \varphi^r|^2 \right)^{\frac{1}{2}} \lesssim \left(\int_{\partial B_R} f^2 \right)^{\frac{1}{2}}.$$

This is a direct consequence of the estimate

$$\int_{\partial B_R} |\nabla_{tan}^m \nabla^3 \varphi^r|^2 \lesssim \int_{\partial B_R} |\nabla_{tan}^{m+2} f_r|^2, \qquad (2.9)$$

which will be shown to hold for every $m \in \mathbb{N}$, and the fact that

$$r^{m+2} \left(\int_{\partial B_R} |\nabla_{tan}^{m+2} f_r|^2 \right)^{\frac{1}{2}} \lesssim \left(\int_{\partial B_R} f^2 \right)^{\frac{1}{2}},$$

which follows from the properties of the convolution.

Let us prove (2.9) and fix $m \in \mathbb{N}$. By Pohozaev identity (see [21, Lem. 8.3.2]) we have for every harmonic function ζ in B_R ,

$$\int_{\partial B_R} |\nabla \zeta|^2 \lesssim \int_{\partial B_R} |\nabla_{tan} \zeta|^2 \lesssim \int_{\partial B_R} |\nu \cdot \nabla \zeta|^2.$$
(2.10)

In particular, the Dirichlet-to-Neumann map $\zeta \mapsto \nabla \zeta$ is bounded from $H^1(\partial B_R)$ into $L^2(\partial B_R)$. As the map commutes with rotations, it also commutes with their infinitesimal generators $\{x_i\partial_j - x_j\partial_i\}_{i \neq j=1,\dots,d}$, which in turn span the tangent space of ∂B_R . Hence, for $k \in \mathbb{N}$, the map is also bounded from $H^{k+1}(\partial B_R)$ to $H^k(\partial B_R)$. Applying this first to $\zeta = \nabla^2 \varphi^r$ and k = m and then to $\zeta = \nabla \varphi^r$ and k = m + 1, we get

$$\int_{\partial B_R} |\nabla^m_{tan} \nabla^3 \varphi^r|^2 \lesssim \int_{\partial B_R} |\nabla^{m+2}_{tan} \nabla \varphi^r|^2.$$

Arguing as above we obtain that also the Neumann-to-Dirichlet map $\nu \cdot \nabla \zeta \to \zeta$ is bounded from $H^k(\partial B_R)$ to $H^{k+1}(\partial B_R)$ for $k \in \mathbb{N}$. Applying this to $\zeta = \varphi^r$ and k = m + 2, we conclude the proof of (2.9).

We finally prove (2.5). By interior regularity for the harmonic $\varphi^r - \varphi$, we have

$$\sup_{B_2} |\nabla(\varphi^r - \varphi)| \lesssim \left(\int_{\partial B_R} (\varphi^r - \varphi)^2 \right)^{\frac{1}{2}} \lesssim r \left(\int_{\partial B_R} |\nabla_{tan} \varphi|^2 \right)^{\frac{1}{2}} \lesssim r \left(\int_{\partial B_R} |f|^2 \right)^{\frac{1}{2}},$$

where in the last inequality we used that φ is harmonic to apply (2.10).

where in the last inequality we used that φ is harmonic to apply (2.10).

Lemma 2.2. For R > 0, recall that $\Pi_R(x) = R \frac{x}{|x|}$. For every (f,g), with $g \ge 0$ and Spt $g \subset \overline{B}_R \setminus B_{\frac{R}{2}}$, letting $\hat{g} := \prod_R \# g$ (see (2.2)), the unique solution φ (up to additive constants) of

$$\Delta \varphi = g + c \text{ in } B_R \quad and \quad \nu \cdot \nabla \varphi = f \text{ on } \partial B_R$$

satisfies

$$\int_{B_R} |\nabla \varphi|^2 \lesssim R\left(\int_{\partial B_R} f^2 + \int_{\partial B_R} \hat{g}^2\right).$$
(2.11)

Proof. By scaling, we may assume that R = 1. Without loss of generality, we may also assume that $\int_{B_1} \varphi = 0$ and that $\int_{\partial B_1} f^2 + \int_{\partial B_1} \hat{g}^2 < \infty$, otherwise there is nothing to prove. Using integration by parts, the trace inequality for Sobolev functions together with the Poincaré inequality for functions of mean zero,

$$\begin{split} \int_{B_1} |\nabla \varphi|^2 &= \int_{\partial B_1} \varphi f - \int_{B_1} \varphi \Delta \varphi \\ &\leq \left(\int_{\partial B_1} \varphi^2 \right)^{\frac{1}{2}} \left(\int_{\partial B_1} f^2 \right)^{\frac{1}{2}} + \left| \int_{B_1} g \varphi \right| \\ &\lesssim \left(\int_{B_1} |\nabla \varphi|^2 \right)^{\frac{1}{2}} \left(\int_{\partial B_1} f^2 \right)^{\frac{1}{2}} + \left| \int_{B_1} g \varphi \right|. \end{split}$$

Hence, it is now enough to prove that

$$\left| \int_{B_1} g\varphi \right| \lesssim \left(\int_{B_1} |\nabla \varphi|^2 \right)^{\frac{1}{2}} \left(\int_{\partial B_1} \hat{g}^2 \right)^{\frac{1}{2}}.$$
 (2.12)

Using that by hypothesis $\operatorname{Spt} g \subset \overline{B}_1 \setminus B_{\frac{1}{2}}$, we can write by definition (2.2)

$$\begin{split} \left| \int_{B_1} g\varphi \right| &\leq \left| \int_{\partial B_1} \varphi \hat{g} \right| + \left| \int_{\partial B_1} \int_{\frac{1}{2}}^1 (\varphi(r\omega) - \varphi(\omega))g(r\omega)r^{d-1}drd\omega \right| \\ &\lesssim \left(\int_{\partial B_1} \varphi^2 \right)^{\frac{1}{2}} \left(\int_{\partial B_1} \hat{g}^2 \right)^{\frac{1}{2}} + \int_{\partial B_1} \int_{\frac{1}{2}}^1 |\varphi(r\omega) - \varphi(\omega)|g(r\omega)r^{d-1}drd\omega \\ &\lesssim \left(\int_{B_1} |\nabla \varphi|^2 \right)^{\frac{1}{2}} \left(\int_{\partial B_1} \hat{g}^2 \right)^{\frac{1}{2}} + \int_{\partial B_1} \int_{\frac{1}{2}}^1 |\varphi(r\omega) - \varphi(\omega)|g(r\omega)r^{d-1}drd\omega, \end{split}$$

where in the last line we used once more that $\int_{\partial B_1} \varphi^2 \lesssim \int_{B_1} |\nabla \varphi|^2$. Since for $r \in (\frac{1}{2}, 1)$

$$|\varphi(r\omega) - \varphi(\omega)| \le \left(\int_{\frac{1}{2}}^{1} |\partial_r \varphi(s\omega)|^2 ds\right)^{\frac{1}{2}} \lesssim \left(\int_{0}^{1} |\partial_r \varphi(s\omega)|^2 s^{d-1} ds\right)^{\frac{1}{2}},$$

estimate (2.12) follows from

$$\begin{split} &\int_{\partial B_1} \int_{\frac{1}{2}}^{1} |\varphi(r\omega) - \varphi(\omega)| g(r\omega) r^{d-1} dr d\omega \\ &\lesssim \int_{\partial B_1} \int_{\frac{1}{2}}^{1} \left(\int_{0}^{1} |\partial_r \varphi(s\omega)|^2 s^{d-1} ds \right)^{\frac{1}{2}} g(r\omega) r^{d-1} dr d\omega \\ &\stackrel{(2.2)}{=} \int_{\partial B_1} \left(\int_{0}^{1} |\partial_r \varphi(s\omega)|^2 s^{d-1} ds \right)^{\frac{1}{2}} \hat{g}(\omega) d\omega \\ &\leq \left(\int_{\partial B_1} \int_{0}^{1} |\partial_r \varphi(s\omega)|^2 s^{d-1} ds \right)^{\frac{1}{2}} \left(\int_{\partial B_1} \hat{g}^2 \right)^{\frac{1}{2}}. \end{split}$$

Lemma 2.2 will often be used in combination with the following elementary estimate.

Lemma 2.3. For R > 0, recall that $\Pi_R(x) = R \frac{x}{|x|}$ denotes the projection on ∂B_R . There exists $1 \ge \varepsilon(d) > 0$ (depending only on the dimension) such that for every $g \ge 0$ with $\operatorname{Spt} g \subset B_{(1+\varepsilon)R} \setminus B_{(1-\varepsilon)R}$, setting $\hat{g} := \Pi_R \# g$ (see (2.2)), we have

$$R^{1-d} \left(\int g\right)^2 \lesssim \int_{\partial B_R} \hat{g}^2 \lesssim \sup g \int |R - |x||g.$$
(2.13)

Proof. By scaling we may assume that $R = \sup g = 1$. The first inequality is a direct consequence of Cauchy-Schwarz inequality in the form

$$\left(\int g\right)^2 = \left(\int_{\partial B_1} \hat{g}\right)^2 \lesssim \int_{\partial B_1} \hat{g}^2.$$

We now turn to the second inequality. Let us first point out that if $\varepsilon \ll 1$, we have $\sup_{\partial B_1} |\hat{g}| \ll 1$ since $\operatorname{Spt} g \subset B_{1+\varepsilon} \setminus B_{1-\varepsilon}$. Momentarily fixing $\omega \in \partial B_1$ and setting $\psi(r) := r^{d-1}g(r\omega)$ for r > 0, we have $0 \le \psi \le (1+\varepsilon)^{d-1} \le 2$ and

$$\int_0^\infty \psi = \hat{g}(\omega),$$

so that for $\omega \in \partial B_1$,

$$\int_0^\infty |1-r| r^{d-1} g(r\omega) \ge \min_{\substack{0 \le \tilde{\psi} \le 2\\ \int \tilde{\psi} = \hat{g}(\omega)}} \int_0^\infty |1-r| \widetilde{\psi}(r) \gtrsim \hat{g}(\omega),$$

where the last inequality follows since the minimizer of

$$\min_{\substack{0 \le \tilde{\psi} \le 2\\ \tilde{\psi} = \hat{g}(\omega)}} \int_0^\infty |1 - r| \tilde{\psi}(r)$$

is given by $2I(|r-1| \le \frac{1}{4}\hat{g}(\omega))$ (which is admissible since $|\hat{g}(\omega)| \ll 1$).

Lemma 2.4. For every $R \in (3,4)$, every positive measures f and g on ∂B_R with $f(\partial B_R) = g(\partial B_R)$ and every $0 < \alpha < 1$, the solution φ with $\int_{B_R} \varphi = 0$ of

$$\Delta \varphi = 0$$
 in B_R and $\nu \cdot \nabla \varphi = f - g$ on ∂B_R

satisfies

$$\sup_{B_2} |\nabla^2 \varphi| + \sup_{B_2} |\nabla \varphi| \lesssim W^{\alpha}_{\partial B_R}(f,g) \left[g(\partial B_R)\right]^{1-\frac{\alpha}{2}}, \qquad (2.14)$$

where the implicit constant depends on α .

Proof. Let $1 be defined by <math>\frac{1}{p} = \frac{\alpha}{d} + \frac{d-1}{d}$. By the mean value formula,

$$\sup_{B_2} |\nabla^2 \varphi| + \sup_{B_2} |\nabla \varphi| \lesssim \left(\int_{B_R} |\nabla \varphi|^p \right)^{\frac{1}{p}}$$

and it is therefore enough to prove that

$$\left(\int_{B_R} |\nabla \varphi|^p\right)^{\frac{1}{p}} \lesssim W^{\alpha}_{\partial B_R}(f,g) \left[g(\partial B_R)\right]^{1-\frac{\alpha}{2}}.$$
(2.15)

We prove this estimate by duality. Consider q the dual exponent of p, i.e. $\frac{1}{p} + \frac{1}{q} = 1$, and for arbitrary ξ smooth and compactly supported in B_R denote by ω the solution of the (dual) problem

$$\Delta \omega = \nabla \cdot \xi \quad \text{in } B_R \qquad \text{and} \qquad \nu \cdot \nabla \omega = 0 \quad \text{on } \partial B_R \tag{2.16}$$

with $\int_{B_R} \omega = 0$. Noting that q > d and $\alpha = 1 - \frac{d}{q}$, Sobolev's embedding followed by Calderón-Zygmund estimates for the Neumann-Laplacian (see for instance [34, Th. 3.16]) yields

$$[\omega]_{\alpha,B_R} \lesssim \left(\int_{B_R} |\nabla \omega|^q \right)^{\frac{1}{q}} \lesssim \left(\int_{B_R} |\xi|^q \right)^{\frac{1}{q}}.$$

Let π be an optimal transference plan between f and g. Using integration by parts we obtain

$$\begin{split} \int_{B_R} \nabla \varphi \cdot \xi &= -\int_{B_R} \varphi \, \nabla \cdot \xi = \int_{\partial B_R} \omega d(f-g) \\ &= \int_{\partial B_R \times \partial B_R} (\omega(x) - \omega(y)) d\pi(x,y) \\ &\lesssim [\omega]_{\alpha,B_R} \int_{\partial B_R \times \partial B_R} |x-y|^{\alpha} d\pi \\ & \overset{\text{H\"older}}{\lesssim} \left(\int_{B_R} |\xi|^q \right)^{\frac{1}{q}} W^{\alpha}(f,g) \, [g(\partial B_R)]^{1-\frac{\alpha}{2}} \\ &\lesssim \left(\int_{B_R} |\xi|^q \right)^{\frac{1}{q}} W^{\alpha}_{\partial B_R}(f,g) \, [g(\partial B_R)]^{1-\frac{\alpha}{2}} \, . \end{split}$$

This concludes the proof of (2.15).

Arguing along the same lines, we may also prove:

Lemma 2.5. For R > 0, let μ be a signed measure on B_R and f be a signed measure on ∂B_R , both with finite total variation. Then, if φ solves

$$\Delta \varphi = \mu \quad in \ B_R \qquad and \qquad \nu \cdot \nabla \varphi = f \quad on \ \partial B_R,$$

we have $\nabla \varphi \in L^p(B_R)$ for each exponent $1 \leq p < \frac{d}{d-1}$.

2.3 The optimal transport problem

To fix notation, let us recall a few definitions and well-known facts about optimal transportation. Much more may be found for instance in the books [35, 31].

For a measure π on $\mathbb{R}^d \times \mathbb{R}^d$, we denote its marginals by π_1 and π_2 i.e. $\pi_1(A) = \pi(A \times \mathbb{R}^d)$ and $\pi_2(A) = \pi(\mathbb{R}^d \times A)$. For μ and λ two positive measures with compact support and equal mass, we define the Wasserstein distance between μ and λ as

$$W^{2}(\mu,\lambda) := \min_{\pi_{1}=\mu,\pi_{2}=\lambda} \int |x-y|^{2} d\pi.$$
(2.17)

Under our hypothesis, an optimal coupling always exists. By the Knott-Smith optimality criterion (see [35, Th. 2.12]), the coupling π is optimal if and only if its support is cyclically monotone, i.e. there exists a convex lower semi-continuous function ψ such that $\operatorname{Spt} \pi \subset \operatorname{Graph}(\partial \psi)$. Moreover, if μ does not give mass to Lebesgue negligible sets, by Brenier's Theorem (see [35, Th. 2.12] again), π is optimal if and only if $\pi = (id \times \nabla \psi) \# \mu$, where $\nabla \psi$ is the unique gradient of a convex function with $\nabla \psi \# \mu = \lambda$.

For $O \subset \mathbb{R}^d$, we denote $W_O(\mu, \lambda) := W(\mu \sqcup O, \lambda \sqcup O)$ and we recall that we let κ be the generic constant such that $W_O(\mu, \kappa)$ is well-definedⁱⁱ (see (2.3)). As in [26], a central point for our analysis is the Eulerian version of optimal transportation, also known as the Benamou-Brenier formulation (see for instance [35, Th. 8.1] or [4, Ch. 8]). It states that

$$W^{2}(\mu,\lambda) = \min_{(\rho,j)} \left\{ \int_{\mathbb{R}^{d}} \int_{0}^{1} \frac{1}{\rho} |j|^{2} : \partial_{t}\rho + \nabla \cdot j = 0, \ \rho_{0} = \mu \text{ and } \rho_{1} = \lambda \right\}, \quad (2.18)$$

where the continuity equation and the boundary data are understood in the distributional sense, i.e. for every $\zeta \in C_c^1(\mathbb{R}^d \times [0,1])$,

$$\int_{\mathbb{R}^d} \int_0^1 \partial_t \zeta d\rho + \nabla \zeta \cdot dj = \int_{\mathbb{R}^d} \zeta_1 d\lambda - \int_{\mathbb{R}^d} \zeta_0 d\mu, \qquad (2.19)$$

(recall that $\zeta_t = \zeta(\cdot, t)$) and where

$$\int_{\mathbb{R}^d} \int_0^1 \frac{1}{\rho} |j|^2 = \int_{\mathbb{R}^d} \int_0^1 |v|^2 d\rho$$

if $j \ll \rho$ with $\frac{dj}{d\rho} = v$ and infinity otherwise (see [3, Th. 2.34]). Let us point out that in particular, the admissible measures for (2.18) are allowed to contain singular parts with respect to the Lebesgue measure. We also recall that for every R > 0 we have the following dual definition of the Eulerian energy (see [31, Prop. 5.18])

$$\frac{1}{2} \int_{B_R} \int_0^1 \frac{1}{\rho} |j|^2 = \sup_{\xi \in C_c^0(B_R \times [0,1])^d} \int_{B_R} \int_0^1 \xi \cdot dj - \frac{|\xi|^2}{2} d\rho.$$
(2.20)

We also note that if π is optimal for $W^2(\mu, \lambda)$, then defining for $t \in [0, 1]$,

$$\int \zeta d\rho_t = \int \zeta ((1-t)x + ty) d\pi \quad \text{and} \quad \int \xi \cdot dj_t = \int \xi ((1-t)x + ty) \cdot (y-x) d\pi, \quad (2.21)$$

the couple $(\rho, j) = (\rho_t dt, j_t dt)$ is optimal for (2.18). Using (2.21) in combination with (2.20) and (2.18), we obtainⁱⁱⁱ the localized counterpart of (2.18)

$$\int_{B_R} \int_0^1 \frac{1}{\rho} |j|^2 = \int \int_0^1 I(|(1-t)x + ty| < R)|x - y|^2 d\pi.$$
(2.22)

We notice that since any admissible (ρ, j) for (2.18) is divergence free (in (t, x)), for every R > 0 it admits internal (and external) traces on $\partial(B_R \times (0, 1))$ (see [19]) i.e. there exists a measure f on $\partial B_R \times (0, 1)$ such that

$$\int_{B_R} \int_0^1 \partial_t \zeta d\rho + \nabla \zeta \cdot dj = \int_{B_R} \zeta_1 d\lambda - \int_{B_R} \zeta_0 d\mu + \int_{\partial B_R} \int_0^1 \zeta df.$$
(2.23)

ⁱⁱhere we identified the measure κdx with κ

ⁱⁱⁱIndeed, from (2.21) and (2.20), together with $\xi \cdot (y-x) - \frac{1}{2}|\xi|^2 \leq \frac{1}{2}|x-y|^2$ for every $\xi \in \mathbb{R}^d$, we have that $\int_{B_R} \int_0^1 \frac{1}{\rho} |j|^2 \leq \int I(|(1-t)x+ty| < R)|x-y|^2 d\pi$ and the other inequality then follows from (2.18) and another application of (2.20) with B_R replaced by B_R^c to rule out strict inequality.

Moreover, recalling that $\overline{j} = \int_0^1 dj_t$ (see (2.1)), we have

$$\nabla \cdot \bar{j} = \mu - \lambda \tag{2.24}$$

and also \bar{j} has internal^{iv} (and external) traces on ∂B_R which agree for every R such that $|\bar{j}|(\partial B_R) = \mu(\partial B_R) = \lambda(\partial B_R) = 0$.

For R > 0, μ and λ positive measures on ∂B_R with equal mass, we denote (with a slight abuse of notation)

$$W_{\partial B_R}^2(\mu,\lambda) := \min_{\pi_1 = \mu, \pi_2 = \lambda} \int_{\partial B_R \times \partial B_R} d_{\partial B_R}^2(x,y) d\pi,$$

where $d_{\partial B_R}$ denotes the geodesic distance on ∂B_R . Notice that $W^2_{\partial B_R}(\mu, \lambda)$ is comparable with the Euclidean Wasserstein distance $W^2(\mu, \lambda)$ and that the analog of the Benamou-Brenier formulation (2.18) holds (see [36, Th. 13.8])

$$W_{\partial B_R}^2(\mu,\lambda) = \min_{(\rho,j)} \left\{ \int_{\partial B_R} \int_0^1 \frac{1}{\rho} |j|^2 : \partial_t \rho + \nabla_{\tan} \cdot j = 0, \rho_0 = \mu \text{ and } \rho_1 = \lambda \right\}$$
(2.25)

The following lemma will be useful in the construction part of the proof of the harmonic approximation result.

Lemma 2.6. Let f and g be two positive measures on $\partial B_R \times [0,1]$ such that $\operatorname{Spt} f \subset \partial B_R \times [0,t_-]$, $\operatorname{Spt} g \subset \partial B_R \times [t_+,1]$ with $\tau := t_+ - t_- > 0$ and $\overline{f}(\partial B_R) = \overline{g}(\partial B_R)$ (where $\overline{f} := \int_0^1 f$, see (2.1)). Then, there exists a density-flux pair (ρ, j) on $\partial B_R \times [0,1]$ such that

$$\int_{\partial B_R} \int_0^1 \partial_t \zeta d\rho + \nabla_{tan} \zeta \cdot dj = \int_{\partial B_R} \int_0^1 \zeta d(g - f)$$
(2.26)

and

$$\int_{\partial B_R} \int_0^1 \frac{1}{\rho} |j|^2 = \frac{1}{\tau} W_{\partial B_R}^2(\bar{f}, \bar{g}).$$
(2.27)

Proof. We first connect in $(0, t_{-})$, the density f to \bar{f} (at no cost), then in (t_{-}, t_{+}) we connect \bar{f} to \bar{g} (at cost $\frac{1}{\tau} W^2_{\partial B_R}(\bar{f}, \bar{g})$) and finally connect in $(t_{+}, 1]$, \bar{g} to g (again at no cost).

More precisely, for $t \in [0, a]$, let

$$\int \zeta d\rho_t = \int_{\partial B_R} \int_0^t \zeta(x) df(x,s) \quad \text{and} \quad j_t := 0$$

so that

$$\int_{\partial B_R} \int_0^{t_-} \partial_t \zeta d\rho + \nabla_{tan} \zeta \cdot dj = \int_{\partial B_R} \zeta_{t_-} d\bar{f} - \int_{\partial B_R} \int_0^1 \zeta df.$$
(2.28)

^{iv}and of course the internal trace coincides with $\bar{f} = \int_0^1 f$.

Let then $(\tilde{\rho}, \tilde{j})$ be a minimizer of the Benamou-Brenier version (2.25) of $W_{\partial B_R}(\bar{f}, \bar{g})$ and consider for $t \in (t_-, t_+)$ the rescaling

$$(\rho_t, j_t) := \left(\widetilde{\rho}_{\frac{t-t_-}{\tau}}, \frac{1}{\tau} \widetilde{j}_{\frac{t-t_-}{\tau}}\right),$$

so that

$$\int_{\partial B_R} \int_{t_-}^{t_+} \partial_t \zeta d\rho + \nabla_{tan} \zeta \cdot dj = \int_{\partial B_R} \zeta_{t_+} d\bar{g} - \int_{\partial B_R} \zeta_{t_-} d\bar{f}$$
(2.29)

and

$$\int_{\partial B_R} \int_{t_-}^{t_+} \frac{1}{\rho} |j|^2 = \frac{1}{\tau} W_{\partial B_R}^2(\bar{f}, \bar{g}).$$

Finally for $t \in (t_+, 1)$, we let

$$\int \zeta d\rho_t = \int_{\partial B_R} \int_t^1 \zeta(x) dg(x,s) \quad \text{and} \quad j_t := 0$$

so that

$$\int_{\partial B_R} \int_{t_+}^1 \partial_t \zeta d\rho + \nabla_{tan} \zeta \cdot dj = \int_{\partial B_R} \int_0^1 \zeta dg - \int_{\partial B_R} \zeta_{t_+} d\bar{g}.$$
(2.30)
her (2.28), (2.29) and (2.30), we get (2.26).

Putting together (2.28), (2.29) and (2.30), we get (2.26).

2.3.1A few technical results

We collect in this section a couple of technical results which will be useful later on.

Lemma 2.7. For every R > 0 and every measure μ on B_R ,

$$W_{B_R}(\mu,\kappa) \lesssim W_{B_R}(\mu + \kappa dx, 2\kappa). \tag{2.31}$$

Proof. By the triangle inequality and the monotonicity of W_{B_R} ,

$$\begin{split} W_{B_R}(\mu,\kappa) &\leq W_{B_R}\left(\mu,\frac{1}{2}(\mu+\kappa dx)\right) + W_{B_R}\left(\frac{1}{2}(\mu+\kappa dx),\kappa\right) \\ &\leq W_{B_R}\left(\frac{1}{2}\mu,\frac{1}{2}\kappa\right) + W_{B_R}\left(\frac{1}{2}(\mu+\kappa dx),\kappa\right) \\ &= \frac{1}{\sqrt{2}}\left(W_{B_R}(\mu,\kappa) + W_{B_R}(\mu+\kappa dx,2\kappa)\right), \end{split}$$

which concludes the proof of (2.31).

Lemma 2.8. For every R > 0, $\zeta \in C^{\infty}(B_R)$, and μ supported in B_R ,

$$\left| \int_{B_R} \zeta(d\mu - \kappa dx) \right| \le \left(\kappa \int_{B_R} |\nabla \zeta|^2 \right)^{\frac{1}{2}} W_{B_R}(\mu, \kappa) + \frac{1}{2} \sup_{B_R} |\nabla^2 \zeta| W_{B_R}^2(\mu, \kappa).$$
(2.32)

Proof. Integrating the Taylor expansion $|\zeta(x) - \zeta(y) - \nabla \zeta(y) \cdot (x-y)| \leq \frac{1}{2} \sup_{B_R} |\nabla^2 \zeta| |x-y|^2$ against an optimal transport plan between μ and κdx gives (2.32) after an application of Cauchy-Schwarz.

2.3.2 An L^{∞} bound on the displacement

We now prove an L^{∞} bound on the transport. This is one of the fundamental ingredients for the proof of Theorem 1.4. It is similar to [26, Lem. 3.1] with the technical difference that we consider here couplings between arbitrary measures.

Lemma 2.9. Let π be a coupling between two measures μ and λ . Assume that Spt π is monotone and that for some R > 0, $\frac{1}{R^2}E + \frac{1}{R^2}D \ll 1$ where

$$E := \frac{1}{|B_{6R}|} \int_{(B_{6R} \times \mathbb{R}^d) \cup (\mathbb{R}^d \times B_{6R})} |x - y|^2 d\pi$$

and

$$D := \frac{1}{|B_{6R}|} W_{B_{6R}}^2(\mu, \kappa_{\mu}) + \frac{R^2}{\kappa_{\mu}} (\kappa_{\mu} - 1)^2 + \frac{1}{|B_{6R}|} W_{B_{6R}}^2(\lambda, \kappa_{\lambda}) + \frac{R^2}{\kappa_{\lambda}} (\kappa_{\lambda} - 1)^2.$$

Then, for every $(x, y) \in \operatorname{Spt} \pi \cap \left((B_{5R} \times \mathbb{R}^d) \cup (\mathbb{R}^d \times B_{5R}) \right)$

$$|x-y| \lesssim R\left(\frac{1}{R^2}E + \frac{1}{R^2}D\right)^{\frac{1}{d+2}} =: RM.$$
 (2.33)

As a consequence, for $(x, y) \in \operatorname{Spt} \pi$ and $t \in [0, 1]$,

$$(1-t)x + ty \in B_{2R} \implies x \in B_{3R} \text{ or } y \in B_{3R}$$
 (2.34)

and

$$x \in B_R \quad or \quad y \in B_R \implies (1-t)x + ty \in B_{2R}.$$
 (2.35)

Moreover,

$$\frac{1}{|B_{5R}|} \int_{(B_{5R} \times \mathbb{R}^d) \cup (\mathbb{R}^d \times B_{5R})} d\pi \lesssim 1.$$
(2.36)

Proof. By scaling we may assume that R = 1. We first prove (2.33). Fix $(x, y) \in$ Spt $\pi \cap ((B_5 \times \mathbb{R}^d) \cup (\mathbb{R}^d \times B_5))$. Without loss of generality, we may assume that $(x, y) \in B_5 \times \mathbb{R}^d$. By monotonicity, we then have for every $(x', y') \in$ Spt π that $(y - y') \cdot (x - x') \geq 0$. Writing y - y' = (y - x) + (x - x') + (x' - y') this may be rewritten as

$$\begin{aligned} (x-y)\cdot(x-x') &\leq |x-x'|^2 + (x-x')\cdot(x'-y') \\ &\leq \frac{3}{2}|x-x'|^2 + \frac{1}{2}|x'-y'|^2. \end{aligned}$$

Integrating this inequality against the measure $\eta(x')d\pi(x', y')$ for some smooth function $\eta \in [0, 1]$ supported in B_6 we get

$$(x-y) \cdot \int (x-x')\eta(x')d\mu(x') \lesssim \int |x-x'|^2 \eta(x')d\mu(x') + \int_{B_6 \times \mathbb{R}^d} |x'-y'|^2 d\pi$$
$$\lesssim \int |x-x'|^2 \eta(x')d\mu(x') + E. \quad (2.37)$$

We now fix an arbitrary unit vector e and a radius $0 < r \ll 1$ and assume that η is supported in $B_r(x - re)$ (which is contained in B_6 since $x \in B_5$) with $r \sup |\nabla \eta| + r^2 |\nabla^2 \eta| \leq 1$. We want to replace the measure μ by the Lebesgue measure and for this use (2.32) and $\kappa_{\mu} \sim 1$ to get

$$\left| \int (x - x')\eta(x')d\mu(x') - \kappa_{\mu} \int (x - x')\eta(x')dx' \right| \lesssim (r^{d}D)^{\frac{1}{2}} + \frac{1}{r}D$$
(2.38)

and

$$\left| \int |x - x'|^2 \eta(x') d\mu(x') - \kappa_{\mu} \int |x - x'|^2 \eta(x') dx' \right| \lesssim (r^{d+2}D)^{\frac{1}{2}} + D.$$
 (2.39)

Appropriately normalizing η and choosing it to be radially symmetric around x - re we have

$$\int (x-x')\eta(x')dx' = r^{d+1}e \quad \text{and} \quad \int |x-x'|^2\eta(x')dx' \lesssim r^{d+2}.$$

Using again that $\kappa_{\mu} \sim 1$, (2.38) and (2.39), (2.37) becomes

$$r^{d+1}(x-y) \cdot e \lesssim \left((r^d D)^{\frac{1}{2}} + \frac{1}{r} D \right) |x-y| + r^{d+2} + (r^{d+2} D)^{\frac{1}{2}} + D + E.$$

Since e is arbitrary, using Young's inequality i.e. $(r^d D)^{\frac{1}{2}} \lesssim \varepsilon r^{d+1} + \frac{1}{r\varepsilon} D$, this yields

$$r^{d+1}|x-y| \lesssim \frac{1}{r}D|x-y| + r^{d+2} + D + E.$$

Choosing r to be a large multiple of $(E + D)^{\frac{1}{d+2}}$, we conclude the proof of (2.33). To show (2.36) we estimate

$$\frac{1}{|B_5|} \int_{(B_5 \times \mathbb{R}^d) \cup (\mathbb{R}^d \times B_5)} d\pi \le \frac{1}{|B_5|} \int_{B_6 \times \mathbb{R}^d} d\pi + \frac{1}{|B_5|} \int_{\mathbb{R}^d \times B_6} d\pi = \frac{\mu(B_6) + \lambda(B_6)}{|B_5|} \lesssim \kappa_{\mu} + \kappa_{\lambda}$$

so that (2.36) follows from $\kappa_{\mu} + \kappa_{\lambda} \sim 1$. Since (2.35) is a direct consequence of (2.33), we are left with the proof of (2.34). Since $E + D \ll 1$, there exists $(x', y') \in \text{Spt } \pi$ with $|x'| + |y'| \ll 1$. By monotonicity of $\text{Spt } \pi$, we then have

$$\begin{aligned} 4+o(1) &\geq |(1-t)x+ty-(1-t)x'-ty'|^2 \\ &= (1-t)^2|x-x'|^2+2t(1-t)(x-x')\cdot(y-y')+t^2|y-y'|^2 \\ &\geq (1-t)^2|x-x'|^2+t^2|y-y'|^2 \\ &\geq \frac{1}{2}\min(|x-x'|^2,|y-y'|^2) \geq \frac{1}{2}\min(|x|^2,|y|^2)-o(1), \end{aligned}$$

which concludes the proof.

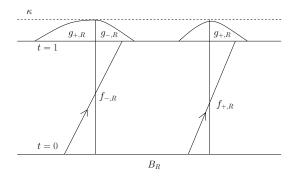


Figure 2: The definition of $g_{\pm,R}$.

2.3.3 A localization result

Our next lemma shows that the quantity $W_{B_5}^2(\mu,\kappa) + \frac{1}{\kappa}(\kappa-1)^2$, which captures the (squared) distance of a measure μ to the Lebesgue measure, is well behaved under restricting μ to balls B_R with $R \sim 1$. However, this seems true only on average in R. Since in the application to the matching problem we will need the lemma for cubes instead of balls, we will state it in a general form.

Lemma 2.10. We have for any positive measure μ

$$\int_{3}^{4} \left(W_{B_R}^2(\mu, \kappa_R) + \frac{1}{\kappa_R} (\kappa_R - 1)^2 \right) dR \lesssim D,$$

provided

$$D := W_O^2(\mu, \kappa) + \frac{1}{\kappa} (\kappa - 1)^2 \ll 1, \qquad (2.40)$$

for some set $O \supset B_5$.

Before starting the proof, let us point out that the proofs in Section 3.1 use similar ideas and techniques in a slightly more complicated setup. Hence, inside the proof we use similar notation.

Proof. Let π denote the optimal transference plan for $W_O^2(\mu, \kappa)$. It is convenient to introduce the corresponding (non-normalized) measure $\mathbb{P} \geq 0$ on straight trajectories $[0,1] \ni t \mapsto X(t)$: It is the push-forward of π under X(t) = ty + (1-t)x. For given $R \in (0,5)$ consider the set of exiting and entering trajectories, respectively (see Figure 2),

$$\Omega_{+,R} := \{ X \mid |X(0)| < R, |X(1)| \ge R \},
\Omega_{-,R} := \{ X \mid |X(0)| \ge R, |X(1)| < R \}.$$
(2.41)

We define the measures $0 \le g_{+,R} \le \kappa$ on B_R^c and $0 \le g_{-,R} \le \kappa$ on B_R which record where exiting and entering trajectories end up:

$$\int \zeta dg_{\pm,R} := \int_{\Omega_{\pm,R}} \zeta(X(1)) d\mathbb{P}.$$
(2.42)

We claim that these measures are, on average in R, concentrated close to ∂B_R :

$$\int_{3}^{4} \left(\int (|x| - R) dg_{+,R} + \int (R - |x|) dg_{-,R} \right) dR \le W_{O}^{2}(\mu, \kappa).$$
(2.43)

Indeed, by definition (2.42) of $g_{\pm,R}$, we have

$$\begin{split} &\int (|x| - R) dg_{+,R} + \int (R - |x|) dg_{-,R} \\ &= \int_{|X(0)| < R \le |X(1)|} (|X(1)| - R) d\mathbb{P} + \int_{|X(1)| < R \le |X(0)|} (R - |X(1)|) d\mathbb{P} \\ &\le \int_{\min\{|X(0)|, |X(1)|\} < R \le \max\{|X(0)|, |X(1)|\}} ||X(1)| - |X(0)|| d\mathbb{P}, \end{split}$$

so that

$$\begin{split} &\int_{3}^{4} \left(\int (|x| - R) dg_{+,R} + \int (R - |x|) dg_{-,R} \right) dR \\ &\leq \int |\max\{|X(0)|, |X(1)|\} - \min\{|X(0)|, |X(1)|\} ||X(1)| - |X(0)|| d\mathbb{P} \\ &\leq \int |X(1) - X(0)|^2 d\mathbb{P} = W_O^2(\mu, \kappa). \end{split}$$

Momentarily fixing R and setting

$$\kappa_{+,R} := \frac{1}{|B_R|} g_{+,R}(\mathbb{R}^d), \quad \kappa_{-,R} := \frac{1}{|B_R|} g_{-,R}(\mathbb{R}^d), \tag{2.44}$$

we claim that for every $R \in (3, 4)$ with $\mu(\partial B_R) = 0$,

$$W_{B_R}^2(\mu,\kappa_R) \lesssim W_O^2(\mu,\kappa) + \int (|x|-R)dg_{+,R} + \int (R-|x|)dg_{-,R}, \qquad (2.45)$$

 $where^{v}$

$$\kappa_R := \kappa - \kappa_{-,R} + \kappa_{+,R}. \tag{2.46}$$

We first notice that thanks to the L^{∞} bound (2.33), and the definitions (2.41), (2.42) and (2.44), for any $R \in (3, 4)$,

$$\kappa_{\pm,R} = \frac{1}{|B_R|} \mathbb{P}(\Omega_{\pm,R}) \stackrel{(2.33)}{\lesssim} \mathbb{P}(||X(1)| - R| \lesssim D^{\frac{1}{d+2}}) \stackrel{(2.40)}{\ll} \kappa.$$
(2.47)

^vNotice that by (2.41) (while the test function I(|x| < R) is not continuous, a simple approximation argument shows that this is actually not an issue),

$$\mu(B_R) = \mathbb{P}(|X(0)| < R) = \mathbb{P}(|X(1)| < R) - \mathbb{P}(\Omega_{-,R}) + \mathbb{P}(\Omega_{+,R}) = |B_R|(\kappa - \kappa_{-,R} + \kappa_{+,R}) + \mathbb{P}(\Omega_{-,R}) = |B_R|(\kappa - \kappa_{-,R}) + \mathbb{P}(\Omega_{-,R}) + \mathbb{P}(\Omega_{-,R}) = |B_R|(\kappa - \kappa_{-,R}) + \mathbb{P}(\Omega_{-,R}) = |B_R|(\kappa - \kappa_{-,R}) + \mathbb{P}(\Omega_{-,R}) + \mathbb{P}(\Omega_{-,R}) = |B_R|(\kappa - \kappa_{-,R}) + \mathbb{P}(\Omega_{-,R}) + \mathbb{P}(\Omega_{-,R}) = |B_R|(\kappa - \kappa_{-,R}) + \mathbb{P}(\Omega_{-,R}) + \mathbb{P}(\Omega_{-,R}) + \mathbb{P}(\Omega_{-,R}) + \mathbb{P}(\Omega_{-,R}) = |B_R|(\kappa - \kappa_{-,R}) + \mathbb{P}(\Omega_{-,R}) + \mathbb{P}(\Omega_{-,R})$$

We now turn to (2.45) and to this purpose introduce the measure $f_{+,R} \ge 0$ on $\partial B_R \times [0,1]$ that keeps track of where and when trajectories exit (see Figure 2)

$$\int \zeta df_{+,R} := \int_{\Omega_{+,R}} \zeta(X(t_+), t_+) d\mathbb{P},$$

here t_+ denotes the unique $t_+ \in (0, 1]$ such that $|X(t_+)| = R$. We also introduce the measures $\hat{g}_{\pm,R} \ge 0$ and $\bar{f}_{+,R} \ge 0$ on ∂B_R by projection (note that $\hat{g}_{\pm,R}$ has a density)

$$\int \zeta d\hat{g}_{\pm,R} := \int \zeta \left(R \frac{x}{|x|} \right) dg_{\pm,R}(x), \quad \int \zeta d\bar{f}_{+,R} := \int \zeta(x) df_{+,R}(x,t). \tag{2.48}$$

We now use the triangle inequality for W_{B_R} and to split the estimate (2.45) into

$$W_{B_{R}}^{2}(\mu,\kappa_{R}) \lesssim W_{\bar{B}_{R}}^{2}(\mu,\kappa dx - g_{-,R} + \bar{f}_{+,R}) + W_{\bar{B}_{R}}^{2}(\kappa dx - g_{-,R} + \bar{f}_{+,R},(\kappa - \kappa_{-,R})dx + \hat{g}_{+,R}) + W_{\bar{B}_{R}}^{2}((\kappa - \kappa_{-,R})dx + \hat{g}_{+,R},\kappa_{R}),$$
(2.49)

and then the sub-additivity of $W^2_{\bar{B}_R}$ to split the middle term further into

$$W_{\bar{B}_R}^2(\kappa dx - g_{-,R} + \bar{f}_{+,R}, (\kappa - \kappa_{-,R})dx + \hat{g}_{+,R}) \\ \leq W_{B_R}^2(\kappa dx - g_{-,R}, \kappa - \kappa_{-,R}) + W_{\partial B_R}^2(\bar{f}_{+,R}, \hat{g}_{+,R}).$$
(2.50)

We start with the two easier terms. We claim that the first right-hand side term in (2.49) is estimated as follows

$$W^2_{\bar{B}_R}(\mu, \kappa dx - g_{-,R} + \bar{f}_{+,R}) \le W^2_O(\mu, \kappa).$$

Indeed, an admissible transference plan π_R is given by restricting the plan π

$$\int \zeta d\pi_R = \int_{|X(0)| < R, |X(1)| < R} \zeta(X(0), X(1)) d\mathbb{P} + \int_{\Omega_{+,R}} \zeta(X(0), X(t_+)) d\mathbb{P}.$$

Likewise, the second right-hand side term of (2.50) is estimated in the same way:

$$W_{\partial B_R}^2(\bar{f}_{+,R},\hat{g}_{+,R}) \le W_O^2(\mu,\kappa).$$

Again, an admissible transference plan $\pi_{+,R}$ is given by

$$\int \zeta d\pi_{+,R} = \int_{\Omega_{+,R}} \zeta \left(X(t_+), R \frac{X(1)}{|X(1)|} \right) d\mathbb{P}.$$

We now turn to the remaining two more subtle terms. For the last right-hand side term in (2.49) we claim that

$$W_{\bar{B}_R}^2((\kappa - \kappa_{-,R})dx + \hat{g}_{+,R}, \kappa_R) \lesssim \int (|x| - R)dg_{+,R}.$$
 (2.51)

Indeed, recalling the definition (2.46) of κ_R , an admissible density-flux pair (ρ, j) for the Benamou-Brenier formulation (2.18) is given by

$$\rho_t := (\kappa - \kappa_{-,R} + t\kappa_{+,R})dx + (1-t)\hat{g}_{+,R}, \qquad j_t := \left\{ \begin{array}{cc} \nabla\varphi & \text{in } B_R \\ 0 & \text{else} \end{array} \right\},$$

where φ is a solution of

$$\Delta \varphi = -\kappa_{+,R} \text{ in } B_R \qquad \text{and} \qquad \nu \cdot \nabla \varphi = -\hat{g}_{+,R} \text{ on } \partial B_R,$$

so that we have

$$W_{\bar{B}_R}^2((\kappa - \kappa_{-,R})dx + \hat{g}_{+,R}, \kappa_R) \le \frac{1}{\kappa - \kappa_{-,R}} \int_{B_R} |\nabla \varphi|^2.$$

Combining this with the energy estimate (2.11) (applied to $f = \hat{g}_{+,R}$ and g = 0), (2.33) to be able to apply (2.13) and (2.47), this concludes the proof of (2.51).

Likewise, the first right-hand side term in (2.50) is estimated as

$$W_{B_R}^2(\kappa dx - g_{-,R}, \kappa - \kappa_{-,R}) \lesssim \int (R - |x|) dg_{-,R}$$

Indeed, by (2.31) it is a consequence of

$$W_{B_R}^2((2\kappa - \kappa_{-,R})dx - g_{-,R}, 2(\kappa - \kappa_{-,R})) \lesssim \int (R - |x|)dg_{-,R}.$$

In turn, this follows arguing as in (2.51) and using as admissible density-flux pair (ρ, j)

$$\rho_t := 2\kappa - \kappa_{-,R} - t\kappa_{-,R} - (1-t)g_{-,R}, \qquad j_t := \left\{ \begin{array}{cc} \nabla \varphi & \text{in } B_R \\ 0 & \text{else} \end{array} \right\},$$

where φ is a solution of

$$\Delta \varphi = \kappa_{-,R} - g_{-,R} \text{ in } B_R \qquad \text{and} \qquad \nu \cdot \nabla \varphi = 0 \text{ on } \partial B_R.$$

This concludes the proof of (2.45).

Finally, by the definition (2.46) of κ_R and (2.47),

$$\frac{1}{\kappa_R} (1 - \kappa_R)^2 \lesssim \frac{1}{\kappa} (1 - \kappa)^2 + \kappa_{-,R}^2 + \kappa_{+,R}^2.$$

Combining this with $\kappa_{\pm,R} = \frac{1}{|B_R|} g_{\pm,R}(\mathbb{R}^d)$ (cf. (2.44)) and (2.13), we obtain

$$\frac{1}{\kappa_R}(1-\kappa_R)^2 \lesssim \frac{1}{\kappa}(1-\kappa)^2 + \int (|x|-R)dg_{+,R} + \int (R-|x|)dg_{-,R},$$

which together with (2.45) and (2.43) concludes the proof of the lemma.

Remark 2.11. Let us point out that with a very similar proof, it may be shown that if π is the optimal coupling between a measure μ and the Lebesgue measure for which $E + D \ll 1$ where

$$E := \frac{1}{|B_5|} \int_{(B_5 \times \mathbb{R}^d) \cup (\mathbb{R}^d \times B_5)} |x - y|^2 d\pi \qquad and \qquad D := \frac{1}{|B_5|} W_{B_5}^2(\mu, \kappa),$$

then

$$\int_{3}^{4} \left(W_{B_R}^2(\mu, \kappa_R) + \frac{1}{\kappa_R} (\kappa_R - 1)^2 \right) dR \lesssim E + D.$$

In particular, this means that when the target measure is the Lebesgue measure, up to choosing a good radius, we have a good control on $\frac{1}{\kappa}(\kappa-1)^2$).

3 The harmonic approximation result

In this section, which is the core of the paper, we prove Theorem 1.4. As already explained, by scaling we will prove it on the unit scale. For π an optimal coupling between two measures μ and λ , we recall that we set

$$E = \frac{1}{|B_6|} \int_{(B_6 \times \mathbb{R}^d) \cup (\mathbb{R}^d \times B_6)} |x - y|^2 d\pi,$$

$$D = \frac{1}{|B_6|} W_{B_6}^2(\mu, \kappa_\mu) + \frac{1}{\kappa_\mu} (\kappa_\mu - 1)^2 + \frac{1}{|B_6|} W_{B_6}^2(\lambda, \kappa_\lambda) + \frac{1}{\kappa_\lambda} (\kappa_\lambda - 1)^2$$

and work under the hypothesis that $E + D \ll 1$. As explained in the introduction, the strategy of the proof is to argue at the Eulerian level and first choose a good radius $R \in (3, 4)$ for which the solution Φ (respectively ϕ) of the Poisson equation in B_R with Neumann boundary condition given by the Eulerian flux (respectively a regularized version of) \bar{j} on ∂B_R is 'well-behaved'. This is done in Section 3.1. Then, we prove in Section 3.2.1 an approximate orthogonality result, which combined with the construction of a competitor with controlled energy in Section 3.2.2 and the minimality of the density-flux pair (ρ, j) yields Theorem 1.4.

3.1 Choice of a good radius

In this section we define the main densities and fluxes which will appear in the proof of Theorem 1.4 and prove that we may choose a good radius for which they are well-behaved.

3.1.1 Unregularized fluxes

Using the Gluing Lemma (see [35, Lem. 7.6]) and disintegration, we couple the optimal transport between μ and λ on the time interval $t \in (0,1)$ to the optimal transport between κ_{μ} and μ (restricted to $B_6 \times B_6$) in the interval (-1,0) and to the optimal transport between λ and κ_{λ} (restricted to $B_6 \times B_6$) in the interval (1,2). In view of Lemma 2.9, there exists a (not normalized) measure \mathbb{P} on continuous

trajectories $[-1, 2] \ni t \mapsto X(t) \in \mathbb{R}^d$ that couples $\kappa_{\mu} dx$, μ , λ , and $\kappa_{\lambda} dx$ in the sense that for any $\zeta \in C_c^0(B_5)$ (see Figure 1)

$$\int \zeta(X(-1))d\mathbb{P} = \int \zeta \kappa_{\mu} dx,
\int \zeta(X(0))d\mathbb{P} = \int \zeta d\mu,
\int \zeta(X(1))d\mathbb{P} = \int \zeta d\lambda,
\int \zeta(X(2))d\mathbb{P} = \int \zeta \kappa_{\lambda} dx.$$
(3.1)

Moreover, the trajectories are piecewise affine on $(-1,0) \cup (0,1) \cup (1,2)$ and optimal in the sense that

$$\int |X(0) - X(-1)|^2 d\mathbb{P} \leq W_{B_6}^2(\mu, \kappa_{\mu}) \leq |B_6|D,
\int |X(1) - X(0)|^2 d\mathbb{P} \leq |B_6|E,
\int |X(2) - X(1)|^2 d\mathbb{P} \leq W_{B_6}^2(\lambda, \kappa_{\lambda}) \leq |B_6|D.$$
(3.2)

Finally, by (2.21) and (3.1), the density/flux pair ($\rho = \rho_t dt$, $j = j_t dt$) can be recovered from \mathbb{P} on $B_5 \times (0, 1)$ in the sense that for $t \in [0, 1]$, $\zeta \in C_c^0(B_5)$, and $\xi \in C_c^0(B_5)^d$

$$\int \zeta(X(t))d\mathbb{P} = \int \zeta d\rho_t,$$

$$\int \xi(X(t)) \cdot \dot{X}(t)d\mathbb{P} = \int \xi \cdot dj_t.$$
(3.3)

We then recall the definitions of the time integrated fluxes (see (2.1))

$$\bar{\rho} = \int_0^1 \rho_t dt$$
 and $\bar{j} = \int_0^1 j_t dt$ (3.4)

Let us notice that using (2.34) (in combination with $E + D \ll 1$) on the one hand and (3.2) together with (3.3) on the other hand, we have

$$\int_{B_2} d\bar{\rho} \lesssim 1 \qquad \text{and} \qquad \int_{B_5} \int_0^1 \frac{1}{\rho} |j|^2 \le E.$$
(3.5)

In the upcoming Lemma 3.1, we derive that for any radius R, the (inner) flux boundary data f_R of j on $\partial B_R \times [0, 1]$ admit a representation in terms of \mathbb{P} . Indeed, consider the set $\Omega_{+,R}$ of trajectories that exit B_R and the set $\Omega_{-,R}$ of those that enter:

$$\Omega_{+,R} := \{ X \mid |X(1)| \ge R \text{ and } |X(t)| < R \text{ for some } t \in [0,1] \},
\Omega_{-,R} := \{ X \mid |X(0)| \ge R \text{ and } |X(t)| < R \text{ for some } t \in [0,1] \}.$$
(3.6)

We notice that these sets are not necessarily disjoint. We also define the set of trajectories Ω_R which enter, exit or are entirely contained in B_R :

$$\Omega_R := \{ X \mid |X(t)| < R \text{ for some } t \in [0, 1] \}$$
(3.7)

and point out that by the L^{∞} bound (2.33), if $E + D \ll 1$ then for $R \leq 5, X \in \Omega_R$ and $(s,t) \in [-1,2]$,

$$|X(t) - X(s)| \lesssim M,\tag{3.8}$$

where we recall that $M = (E + D)^{\frac{1}{d+2}}$. We associate exiting and entering times to the trajectories that spend time in B_R :

$$t_{+} := \sup\{t \in [0,1] || X(t)| < R\} \in (0,1] \\ t_{-} := \inf\{t \in [0,1] || X(t)| < R\} \in [0,1) \} \text{ for } X \in \Omega_{R};$$
(3.9)

note that $t_{+} = 1$ if the trajectory ends in \bar{B}_{R} , and $t_{-} = 0$ if the trajectory starts in \bar{B}_{R} . We introduce the non-negative measures $f_{\pm,R}$ on $\partial B_{R} \times [0,1]$ that keep track of where in space-time trajectories exit and enter:

$$\int \zeta df_{\pm,R} = \int_{\Omega_{\pm,R}} \zeta(X(t_{\pm}), t_{\pm}) d\mathbb{P}.$$
(3.10)

We are now in the position to introduce signed measure on $\partial B_R \times [0, 1]$:

$$f_R := f_{+,R} - f_{-,R}. \tag{3.11}$$

Lemma 3.1. For every $R \in (0,5)$, the measure f_R coincides with the inner trace of j on $\partial B_R \times (0,1)$ in the sense of (2.23) i.e. for every $\zeta \in C_c^1(\mathbb{R}^d \times [0,1])$

$$\int_{B_R} \int_0^1 \partial_t \zeta d\rho + \nabla \zeta \cdot dj = \int_{B_R} (\zeta_1 d\lambda - \zeta_0 d\mu) + \int_{\partial B_R} \int_0^1 \zeta df_R.$$
(3.12)

As a consequence, for every pair $(\widetilde{\rho}, \widetilde{j})$ satisfying

$$\int \int_0^1 \partial_t \zeta d\widetilde{\rho} + \nabla \zeta \cdot d\widetilde{j} = \int_{B_R} (\zeta_1 d\lambda - \zeta_0 d\mu) + \int_{\partial B_R} \int_0^1 \zeta df_R, \qquad (3.13)$$

there holds,

$$\int_{B_R} \int_0^1 \frac{1}{\rho} |j|^2 \le \int \int_0^1 \frac{1}{\tilde{\rho}} |\tilde{j}|^2.$$
(3.14)

Proof. We first prove (3.12). For $\zeta \in C_c^1(\mathbb{R}^d \times [0,1])$, by definition (3.3) of $(\rho, j)^{\text{vi}}$

$$\begin{split} &\int_{B_R} \int_0^1 \partial_t \zeta d\rho + \nabla \zeta \cdot dj \\ &= \int \int_0^1 \left[\partial_t \zeta(X(t), t) + \nabla \zeta(X(t), t) \cdot \dot{X}(t) \right] I(|X(t)| < R) dt d\mathbb{P} \\ &= \int_{\Omega_R} \left(\zeta(X(t_+), t_+) - \zeta(X(t_-), t_-) \right) d\mathbb{P}. \end{split}$$

^{vi}as in the proof of Lemma 2.10, it can be seen that we may use the (discontinuous) test functions $I(|x| < R)\partial_t \zeta$ and $I(|x| < R)\nabla \zeta$.

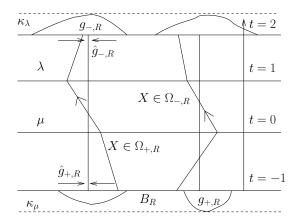


Figure 3: The regularized fluxes \hat{g}_{\pm} .

Now by (3.6), $\Omega_{+,R} = \Omega_R \cap \{X \mid |X(1)| \ge R\}$ and thus,

$$\begin{split} \int_{\Omega_R} \zeta(X(t_+), t_+) d\mathbb{P} &= \int_{\Omega_R} \zeta(X(1), 1) I(|X(1)| < R) d\mathbb{P} \\ &+ \int_{\Omega_R} \zeta(X(t_+), t_+) I(|X(1)| \ge R) d\mathbb{P} \\ &\stackrel{(3.1)\&(3.10)}{=} \int_{B_R} \zeta_1 d\lambda + \int_{\partial B_R} \int_0^1 \zeta df_{+,R}. \end{split}$$

Analogously,

$$\int_{\Omega_R} \zeta(X(t_-), t_-) d\mathbb{P} = \int_{B_R} \zeta_0 d\mu + \int_{\partial B_R} \int_0^1 \zeta df_{-,R},$$

which concludes the proof of (3.12). Let now $(\tilde{\rho}, \tilde{j})$ be a pair satisfying (3.13). The pair $(\check{\rho}, \check{j}) := (\tilde{\rho}, \tilde{j}) + (\rho, j) \sqcup B_R^c$ is then a competitor for (2.18) so that by subadditivity of $\int \frac{1}{\rho} |j|^2$ (which follows from (2.20)),

$$\int \frac{1}{\rho} |j|^2 \le \int \frac{1}{\check{\rho}} |\check{j}|^2 \le \int \frac{1}{\check{\rho}} |\check{j}|^2 + \int_{B_R^c} \int_0^1 \frac{1}{\rho} |j|^2,$$

from which (3.14) follows.

3.1.2Regularized fluxes and good radius for the approximate orthogonality

We now introduce the regularized boundary flux (see Figure 3)

$$\hat{g}_R := \hat{g}_{+,R} - \hat{g}_{-,R} \tag{3.15}$$

where $\hat{g}_{+,R} \geq 0$ and $\hat{g}_{-,R} \geq 0$ on ∂B_R are defined through the projection onto ∂B_R of where these trajectories started and ended, respectively,

$$\int \zeta d\hat{g}_{+,R} := \int_{\Omega_{+,R}} \zeta \left(R \frac{X(-1)}{|X(-1)|} \right) d\mathbb{P}, \quad \int \zeta d\hat{g}_{-,R} := \int_{\Omega_{-,R}} \zeta \left(R \frac{X(2)}{|X(2)|} \right) d\mathbb{P}.$$

$$(3.16)$$

From the definition it follows that these measures have densities. We will show that these densities are square integrable and $\hat{g}_{\pm,R}$ are close to the following non-negative measures on ∂B_R :

$$\int \zeta d\bar{f}_{\pm,R} := \int_{\Omega_{\pm,R}} \zeta(X(t_{\pm})) d\mathbb{P}.$$
(3.17)

For later reference, we also introduce the notation

$$\bar{f}_R := \bar{f}_{+,R} - \bar{f}_{-,R}.$$
(3.18)

Lemma 3.2 (Approximation). With $M = (E+D)^{\frac{1}{d+2}}$ we have

$$\int_{3}^{4} \int_{\partial B_R} \hat{g}_{\pm,R}^2 \, dR \lesssim E + D, \tag{3.19}$$

$$\int_{3}^{4} W_{\partial B_{R}}^{2}(\hat{g}_{\pm,R}, \bar{f}_{\pm,R}) dR \lesssim M(E+D).$$
(3.20)

Proof. By symmetry, we can focus on the case with the +-sign (exiting trajectories). We consider the measure $0 \leq g_{+,R} \leq \kappa_{\mu}$ on \mathbb{R}^d where trajectories in $\Omega_{+,R}$ initially started (so that in particular $\hat{g}_{+,R} = \Pi_R \# g_{+,R}$, where Π_R is the projection on ∂B_R)

$$\int \zeta dg_{+,R} = \int_{\Omega_{+,R}} \zeta(X(-1)) d\mathbb{P}$$
(3.21)

and claim that it is concentrated near ∂B_R in the sense that

$$\int_{3}^{4} \int |R - |x|| dg_{+,R} dR \lesssim E + D.$$
(3.22)

Then, (3.19) would follow from (2.13).

By definition (3.21) of $g_{+,R}$ and definition (3.9) of t_+ on $\Omega_{+,R}$ we have

$$\int |R - |x|| dg_{+,R} = \int_{\Omega_{+,R}} ||X(t_{+})| - |X(-1)|| d\mathbb{P}$$

and thus by the triangle inequality and the straightness of trajectories on (0, 1)

$$\int |R - |x|| dg_{+,R} \le \int_{\Omega_{+,R}} (|X(1) - X(0)| + |X(0) - X(-1)|) d\mathbb{P}.$$
 (3.23)

Furthermore, since by definition (3.6), for $X \in \Omega_{+,R}$ we have $|X(1)| \ge R \ge \min_{[0,1]} |X|$ and thus

$$\int_0^\infty I(X \in \Omega_{+,R}) dR = |X(1)| - \min_{[0,1]} |X| \le |X(1) - X(0)|.$$
(3.24)

Combining (3.23) with (3.24) we obtain

$$\int_{3}^{4} \int |R - |x|| dg_{+,R} dR$$

$$\leq \int |X(1) - X(0)| (|X(1) - X(0)| + |X(0) - X(-1)|) d\mathbb{P}$$

By Cauchy-Schwarz and (3.2) this yields as desired $\int_3^4 \int (R - |x|) dg_{+,R} dR \leq E + (ED)^{\frac{1}{2}}$.

We now turn to (3.20). It follows from the definitions (3.16) and (3.17) that

$$\int \zeta(x,y) d\pi_R(x,y) = \int_{\Omega_{+,R}} \zeta\left(X(t_+), R\frac{X(-1)}{|X(-1)|}\right) d\mathbb{P}$$

defines a coupling π_R between $\bar{f}_{+,R}$ and $\hat{g}_{+,R}$ so that in particular

$$W_{\partial B_R}^2(\bar{f}_{+,R},\hat{g}_{+,R}) \lesssim W^2(\bar{f}_{+,R},\hat{g}_{+,R}) \le \int_{\Omega_{+,R}} \left| X(t_+) - R\frac{X(-1)}{|X(-1)|} \right|^2 d\mathbb{P}.$$

Given $X \in \Omega_{+,R}$ note that since $|X(t_+)| = R$ we have (recall $R \in (3,4)$)

$$\left|X(t_{+}) - R\frac{X(-1)}{|X(-1)|}\right| = R\left|\frac{X(t_{+})}{|X(t_{+})|} - \frac{X(-1)}{|X(-1)|}\right| \le 4\left|\frac{X(t_{+})}{|X(t_{+})|} - \frac{X(-1)}{|X(-1)|}\right|$$

and since by (3.8) and $M \ll 1$,

$$|X(-1)| \ge |X(t_+)| - |X(t_+) - X(0)| - |X(0) - X(-1)| \ge 3 - CM \ge 2,$$

we thus get $|X(t_+) - R \frac{X(-1)}{|X(-1)|}| \lesssim |X(t_+) - X(-1)|$, so that

$$W^2_{\partial B_R}(\bar{f}_{+,R},\hat{g}_{+,R}) \lesssim \int_{\Omega_{+,R}} |X(t_+) - X(-1)|^2 d\mathbb{P}.$$

By the triangle inequality and the straightness of trajectories X on (0, 1) this yields

$$W^2_{\partial B_R}(\bar{f}_{+,R},\hat{g}_{+,R}) \lesssim \int_{\Omega_{+,R}} (|X(1) - X(0)|^2 + |X(0) - X(-1)|^2) d\mathbb{P}.$$

By (3.24) this upgrades to

$$\begin{split} &\int_{3}^{4} W_{\partial B_{R}}^{2}(\bar{f}_{+,R},\hat{g}_{+,R})dR \\ &\lesssim \int_{\Omega_{5}} |X(1) - X(0)| (|X(1) - X(0)|^{2} + |X(0) - X(-1)|^{2})d\mathbb{P} \\ &\stackrel{(3.8)}{\lesssim} M(E+D). \end{split}$$

Using Lemma 2.10, we now show that we can choose R such that $\bar{\rho}$ (recall (3.4)) is close to the Lebesgue measure in Wasserstein distance.

Lemma 3.3. We have

$$\int_{3}^{4} (W_{B_R}^2(\bar{\rho},\kappa_R) + \frac{1}{\kappa_R}(\kappa_R - 1)^2) dR \lesssim E + D.$$
 (3.25)

Proof. From the first item in (3.1) and from (3.2) we have for all $t \in [0, 1]$ that

$$W_{B_5}^2(\rho_t', \kappa_\mu) \le E + D,$$

where the measure $0 \le \rho'_t \le \rho_t$ is defined via

$$\int \zeta d\rho'_t = \int \zeta(X(t))I(|X(-1)| < 5)d\mathbb{P}.$$

By (3.8), we obtain from (3.3) that $\rho'_t = \rho_t$ on B_4 . Hence, applying Lemma 2.10 with ρ'_t playing the role of μ yields (recall (2.3))

$$\int_{3}^{4} \left(W_{B_R}^2(\rho_t, \kappa_t) + \frac{1}{\kappa_t} (\kappa_t - 1)^2 \right) dR \lesssim E + D,$$

which once integrated in time and thanks to the sub-additivity of W^2 gives the claim.

3.1.3 Good radius for the construction

For the construction part of the proof, we will need to introduce initial/terminal layers of size (multiples of) $\tau \ll 1$. We will treat a class of exceptional trajectories separately, namely exiting trajectories that exit too early and entering trajectories that enter too late:

$$\delta\Omega_R := (\Omega_{+,R} \cap \{t_+ \le 3\tau\}) \cup (\Omega_{-,R} \cap \{t_- \ge 1 - 3\tau\}).$$
(3.26)

These trajectories will be inserted into our construction of a competitor.

This means that we will have to pass (however only inside the construction part of the proof) to modified versions of the fluxes. We thus introduce the reduced sets of trajectories

$$\Omega'_{+,R} := \Omega_{+,R} \setminus \delta\Omega_R, \qquad \Omega'_{-,R} := \Omega_{-,R} \setminus \delta\Omega_R \tag{3.27}$$

and then the reduced fluxes on $\partial B_R \times [0, 1]$

$$\int \zeta df'_{\pm,R} = \int_{\Omega'_{\pm,R}} \zeta(X(t_{\pm}), t_{\pm}) d\mathbb{P} \quad \text{and} \quad f'_R := f'_{+,R} - f'_{-,R}, \quad (3.28)$$

from which $\bar{f}'_{\pm,R}$ and \bar{f}'_R are naturally defined as their time integral. Notice that f'_R is the flux created by all the trajectories which are not in $\delta\Omega_R$. We finally introduce the corresponding (constant in time) regularized fluxes:

$$\int \zeta d\hat{g}'_{+,R} = \int_{\Omega'_{+,R}} \zeta \left(R \frac{X(-1)}{|X(-1)|} \right) d\mathbb{P}, \quad \int \zeta d\hat{g}'_{-,R} = \int_{\Omega'_{-,R}} \zeta \left(R \frac{X(2)}{|X(2)|} \right) d\mathbb{P} \quad (3.29)$$

and

$$\hat{g}'_R := \hat{g}'_{+,R} - \hat{g}'_{-,R}. \tag{3.30}$$

Arguing as in Lemma 3.2, we obtain the following analogous estimates:

Lemma 3.4. With $M = (E + D)^{\frac{1}{d+2}}$, we have

$$\int_{3}^{4} \int_{\partial B_R} (\hat{g}'_{\pm,R})^2 dR \lesssim E + D, \qquad (3.31)$$

$$\int_{3}^{4} W_{\partial B_{R}}^{2}(\hat{g}'_{\pm,R}, \bar{f}'_{\pm,R}) dR \lesssim M(E+D).$$
(3.32)

Moreover,

$$\int_{3}^{4} \int_{\partial B_{R}} (\hat{g}'_{\pm,R} - \hat{g}_{\pm,R})^{2} dR \lesssim \tau^{2} E + D, \qquad (3.33)$$

Proof. The proofs of (3.31) and (3.32) are the same as the proofs of (3.19) and (3.20) so that we only need to comment on (3.33). The proof follows the lines of (3.19). We focus once again only on the case with +-sign. Recall the definition (3.21) of $g_{+,R}$ and analogously define $g'_{+,R}$ so that

$$\int \zeta d(g_{+,R} - g'_{+,R}) = \int_{\Omega_{+,R} \cap \delta \Omega_R} \zeta(X(-1)) d\mathbb{P}.$$

Since by definition (3.26) of $\delta\Omega_R$

$$\Omega_{+,R} \cap \delta\Omega_R = (\Omega_{+,R} \cap \{t_+ \le 3\tau\}) \cup (\Omega_{+,R} \cap \{t_- \ge 1 - 3\tau\}),$$

using the piecewise straightness of trajecteries in form of $|X(t_+) - X(0)| \le 3\tau |X(1) - X(0)|$, the analog of (3.23) becomes

$$\int |R - |x|| d(g_{+,R} - g'_{+,R}) \leq \int_{\Omega_{+,R} \cap \{t_+ \leq 3\tau\}} (3\tau |X(1) - X(0)| + |X(0) - X(-1)|) d\mathbb{P} + \int_{\Omega_{+,R} \cap \{t_- \geq 1-3\tau\}} (|X(1) - X(0)| + |X(0) - X(-1)|) d\mathbb{P}.$$

Since for $X \in \Omega_{+,R} \cap \{t_+ \leq 3\tau\}$ we have $\min_{[0,3\tau]} |X| < R \leq |X(3\tau)|$ and therefore, the analog of (3.24) for the first term on the right-hand side turns into

$$\int_0^\infty I(X \in \Omega_{+,R} \cap \{t_+ \le 3\tau\}) dR \lesssim \tau |X(1) - X(0)|.$$

We now estimate the second term on the right-hand side and note that for $X \in \Omega_{+,R} \cap \{t_- \ge 1-3\tau\}$ we have by definitions (3.6) and (3.9) that $|X(1)|, |X(1-3\tau)| \ge R$ while $\min_{[1-3\tau,1]} |X| < R$. By the straightness of trajectories and the L^{∞} bound (3.8) in form of

$$\max_{t \in [1-3\tau,1]} |X(1) - X(t)| \le 3\tau |X(1) - X(0)| \le 3\tau M$$
(3.34)

in conjunction with $R \ge 3$, we always have $\min_{[1-3\tau,1]} |X| \ge 2$. Hence the elementary inequality $\min\{|X(1)|, |X(1-3\tau)|\} - \min_{[1-3\tau,1]} |X| \le \frac{|X(1)-X(1-3\tau)|^2}{8\min_{[1-3\tau,1]} |X|}$ implies

$$\int_{3}^{4} I(X \in \Omega_{+,R} \cap \{t_{-} \ge 1 - 3\tau\}) dR \le \frac{1}{16} |X(1) - X(1 - 3\tau)|^{2}$$

$$\stackrel{(3.34)}{\le} \frac{3}{16} \tau^{2} M |X(1) - X(0)| \ll \tau^{2} |X(1) - X(0)|,$$

(in fact, this contribution will be of higher order). Summing up, we obtain

$$\begin{split} &\int_{3}^{4} \int (R - |x|) d(g_{+,R} - g_{+,R}') d\mathbb{P} \\ &\lesssim \int \tau |X(1) - X(0)| (\tau |X(1) - X(0)| + |X(0) - X(-1)|) d\mathbb{P} \\ &+ \int \tau^{2} |X(1) - X(0)| (|X(1) - X(0)| + |X(0) - X(-1)|) d\mathbb{P}, \end{split}$$

so that (3.33) follows from Young's inequality in form of $2\tau |X(1) - X(0)| |X(0) - X(-1)| \le \tau^2 |X(1) - X(0)|^2 + |X(0) - X(-1)|^2$ and (3.2).

Define the sets of generic trajectories (recall (3.7) and (3.26)) that on [0, 1] start in B_R and do not exit too early or that end in B_R and do not enter too late, respectively,

$$\Omega_{0,R} := (\Omega_R \setminus \delta\Omega_R) \cap \{ |X(0)| < R \} = \{ |X(0)| < R \text{ and } t_+ > 3\tau \},
\Omega_{1,R} := (\Omega_R \setminus \delta\Omega_R) \cap \{ |X(1)| < R \} = \{ |X(1)| < R \text{ and } t_- < 1 - 3\tau \}.$$
(3.35)

In line with (3.1), we define the measures in B_R

$$\int \zeta d\mu'_R = \int_{\Omega_{0,R}} \zeta(X(0)) d\mathbb{P}, \qquad \int \zeta d\lambda'_R = \int_{\Omega_{1,R}} \zeta(X(1)) d\mathbb{P}, \qquad (3.36)$$

which correspond to where the trajectories which are not in $\delta\Omega_R$ start and end provided they start or end in B_R . An important step in the construction is to connect over a time τ the measure $0 \leq \mu'_R \leq \mu$ to a constant $\kappa_{\mu'_R}$ and the measure $0 \leq \lambda'_R \leq \lambda$ to another constant $\kappa_{\lambda'_R}$.

Lemma 3.5. We have

$$\int_{3}^{4} \left(W_{B_{R}}^{2}(\mu_{R}^{\prime},\kappa_{\mu_{R}^{\prime}}) + \frac{1}{\kappa_{\mu_{R}^{\prime}}}(\kappa_{\mu_{R}^{\prime}}-1)^{2} + W_{B_{R}}^{2}(\lambda_{R}^{\prime},\kappa_{\lambda_{R}^{\prime}}) + \frac{1}{\kappa_{\lambda_{R}^{\prime}}}(\kappa_{\lambda_{R}^{\prime}}-1)^{2} \right) dR \\ \lesssim \tau^{2}E + D. \quad (3.37)$$

Proof. By symmetry, we may restrict to μ'_R . The statement follows from combining the outcome of the four steps below.

STEP 1. Introducing the measure $0 \leq g_{0,R} \leq \kappa_{\mu}$ that captures where the generic trajectories $X \in \Omega_{0,R}$ start at time t = -1, that is,

$$\int \zeta dg_{0,R} = \int_{\Omega_{0,R}} \zeta(X(-1)) d\mathbb{P}, \qquad (3.38)$$

we claim that its deviation from the characteristic function $\kappa_{\mu}I(B_R)$ is small (on average in $R \in (3, 4)$):

$$\int_{3}^{4} \int_{B_{R}} (R - |x|) d(\kappa_{\mu} - g_{0,R}) + \int_{B_{R}^{c}} (|x| - R) dg_{0,R} dR$$

$$\lesssim \tau^{2} E + D.$$
(3.39)

The argument is a refinement of (3.22) in Lemma 3.2. By $\Omega_{0,R} \subset \{|X(0)| < R\}$, cf. (3.35), we have on the one hand

$$\int_{B_R^c} (|x| - R) dg_{0,R} \le \int_{|X(0)| < R \le |X(-1)|} |X(-1)| - |X(0)| d\mathbb{P}.$$

Note that by (3.1) and (3.38), we have on the other hand

$$\int_{B_R} (R - |x|) d(\kappa_\mu - g_{0,R}) = \int_{\Omega_{0,R}^c} (R - |X(-1)|)_+ d\mathbb{P}$$

and thus, since $\Omega_{0,R}^c \subset \{|X(0)| \ge R\} \cup \{t_+ \le 3\tau\} \subset \{\max(|X(0)|, |X(3\tau)|) \ge R\},$ cf. (3.35) and (3.9),

$$\begin{split} &\int_{B_R} (R - |x|) d(\kappa_\mu - g_{0,R}) \\ &\leq \int_{|X(-1)| < R \le \max(|X(0)|, |X(3\tau)|)} \max(|X(0)|, |X(3\tau)|) - |X(-1)| d\mathbb{P}. \end{split}$$

Integrating these two estimates in R and using the straightness of X on [0, 1] in form of

$$\max(|X(0)|, |X(3\tau)|) - |X(-1)| \le 3\tau |X(1) - X(0)| + |X(0) - X(-1)|,$$

obtain (3.30)

we obtain (3.39).

STEP 2. We claim that the total mass density $\kappa_{\mu'_R} = \frac{\mu'_R(B_R)}{|B_R|}$ is close to 1 on average:

$$\int_{3}^{4} \frac{1}{\kappa_{\mu_{R}'}} (\kappa_{\mu_{R}'} - 1)^{2} dR \lesssim \tau^{2} E + D.$$
(3.40)

Indeed, from definitions (3.36) and (3.38) we obtain $\mu'_R(B_R) = \mathbb{P}(\Omega_{0,R}) = \int dg_{0,R}$ which we write as

$$|B_R|(\kappa_{\mu'_R} - \kappa_{\mu}) = \int_{B_R} (g_{0,R} - \kappa_{\mu}) + \int_{B_R^c} g_{0,R}.$$

We now appeal to (2.13) in Lemma 2.3, and use $0 \le g_{0,R} \le \kappa_{\mu} \sim 1$ to obtain

$$(\kappa_{\mu_R'} - \kappa_{\mu})^2 \lesssim \int_{B_R} (R - |x|)(\kappa_{\mu} - g_{0,R}) + \int_{B_R^c} (|x| - R)g_{0,R}.$$

Thus (3.40) follows from (3.39), $\frac{1}{\kappa_{\mu}}(\kappa_{\mu}-1)^2 \leq D \ll 1$ and the fact that by (3.8)

$$\kappa_{\mu_R'} \sim 1 \qquad \forall R \in (3,4). \tag{3.41}$$

STEP 3. We claim the inequality

$$W_{B_R}(\mu'_R, \kappa_{\mu'_R}) \le D^{\frac{1}{2}} + \left(M \int_{B_R^c} (|x| - R) dg_{0,R} \right)^{\frac{1}{2}} + W_{\bar{B}_R}(g_{0,R} + \hat{g}_{0,R}, \kappa_{\mu'_R}), \quad (3.42)$$

where in line with (3.29), $\hat{g}_{0,R}$ is defined as the projection of $g_{0,R}$ from B_R^c onto ∂B_R , that is,

$$\int \zeta d\hat{g}_{0,R} = \int_{B_R^c} \zeta \left(R \frac{x}{|x|} \right) dg_{0,R}.$$
(3.43)

Indeed, we start from the triangle inequality

$$W_{B_R}(\mu'_R, \kappa_{\mu'_R})$$

$$\leq W(\mu'_R, g_{0,R}) + W(g_{0,R}, g_{0,R}I(B_R) + \hat{g}_{0,R}) + W_{\bar{B}_R}(g_{0,R} + \hat{g}_{0,R}, \kappa_{\mu'_R})$$

Clearly, by the definitions (3.36) and (3.38), it follows from (3.2) that $W(\mu'_R, g_{0,R}) \leq D^{\frac{1}{2}}$. By monotonicity, $W(g_{0,R}, g_{0,R}I(B_R) + \hat{g}_{0,R}) \leq W(g_{0,R}I(B_R^c), \hat{g}_{0,R})$; in view of definition (3.43) and a purely radial coupling we obtain $W^2(g_{0,R}I(B_R^c), \hat{g}_{0,R}) \leq \int_{B_R^c} (|x| - R)^2 dg_{0,R}$; by definition (3.38) and the L^{∞} -bound (3.8), $g_{0,R}$ is supported in B_{R+M} , so that we obtain the claimed inequality on this term, too.

STEP 4. We claim that the last term in (3.42) is controlled as follows

$$\begin{split} W_{\bar{B}_R}^2(g_{0,R} + \hat{g}_{0,R}, \kappa_{\mu_R'}) \\ \lesssim \int_{B_R} (R - |x|) d(\kappa_\mu - g_{0,R}) + \int_{B_R^c} (|x| - R) dg_{0,R} \end{split}$$

We follow the argument from Lemma 2.10. We first appeal to (2.31) in Lemma 2.7 to reduce to an estimate of $W_{\bar{B}_R}^2(g_{0,R} + \hat{g}_{0,R} + \kappa_{\mu'_R}, 2\kappa_{\mu'_R})$. We then argue as for (2.51) to reduce further to an estimate of $\frac{1}{\kappa_{\mu'_R}} \int_{B_R} |\nabla \varphi|^2$, where $\nabla \varphi$ is determined through

$$\Delta \varphi = c - g_{0,R}$$
 in B_R and $\nu \cdot \nabla \varphi = \hat{g}_{0,R}$ on ∂B_R ,

and c is such that the problem is solvable. By (3.41) we just need to control $\int_{B_R} |\nabla \varphi|^2$, for which we appeal to the energy estimate (2.11) in conjunction with (2.13).

3.1.4 Choice of the good radius and definition of Φ and ϕ

We can finally choose a good radius. We refer to (3.4) for the definition of $\bar{\rho}$, to (3.16) for the definition of $\hat{g}_{\pm,R}$, to (3.17) for the definition of $\bar{f}_{\pm,R}$, to (3.26) for the definition of $\delta\Omega_R$, to (3.28) for the definition of $\bar{f}'_{\pm,R}$, to (3.29) for the definition of $\hat{g}'_{\pm,R}$, and to (3.36) for the definitions of μ'_R and λ'_R .

Proposition 3.6. Let π be an optimal coupling between μ and λ such that $E+D \ll 1$. Recall the definition $M = (E+D)^{\frac{1}{d+2}}$. Then, there exists a set of radii $R \in (3,4)$ of positive measure such that we have on the one hand:

$$W_{B_R}^2(\mu,\kappa_{\mu,R}) + W_{B_R}^2(\lambda,\kappa_{\lambda,R}) \lesssim D, \qquad (3.44)$$

$$W_{B_R}^2(\bar{\rho},\kappa) + \frac{1}{\kappa}(\kappa-1)^2 \lesssim E + D, \qquad (3.45)$$

$$W_{\partial B_R}^2(\bar{f}_{\pm,R}, \hat{g}_{\pm,R}) \lesssim M(E+D), \qquad (3.46)$$

$$\int_{\partial B_R} \hat{g}_{\pm,R}^2 \lesssim E + D \tag{3.47}$$

and on the other hand:

$$\int_{\partial B_R} (\hat{g}'_{\pm,R})^2 \lesssim E + D, \tag{3.48}$$

$$W^2_{\partial B_R}(\hat{g}'_{\pm,R}, \bar{f}'_{\pm,R}) \lesssim M(E+D), \tag{3.49}$$

$$\int_{\partial B_R} (\hat{g}'_{\pm,R} - \hat{g}_{\pm})^2 \lesssim \tau^2 E + D, \qquad (3.50)$$

$$W_{B_R}^2(\mu'_R, \kappa_{\mu'_R}) + \frac{1}{\kappa_{\mu'_R}} (\kappa_{\mu'_R} - 1)^2 + W_{B_R}^2(\lambda'_R, \kappa_{\lambda'_R}) + \frac{1}{\kappa_{\lambda'_R}} (\kappa_{\lambda'_R} - 1)^2 \lesssim \tau^2 E + D.$$
(3.51)

Proof. Estimate (3.44) follows from an application of Lemma 2.10 both to μ and λ ; (3.45) is obtained from (3.25) of Lemma 3.3; (3.46) and (3.47) follow from Lemma 3.2; (3.48), (3.49) and (3.50) are a by-product of Lemma 3.4 and (3.51) follows from Lemma 3.5.

From now on we fix a radius $R \in (3, 4)$ satisfying all the conditions of Proposition 3.6.

Convention: we drop the notational dependence in R when it does not lead to confusion (and write in particular f for f_R , \hat{g} for \hat{g}_R etc...).

We recall the definition of Φ from (1.15), the solution to the Poisson equation with non-regularized flux boundary conditions (recall the definition (3.18) of \bar{f})

$$\Delta \Phi = c \text{ in } B_R \qquad \nu \cdot \nabla \Phi = \bar{f} \text{ on } \partial B_R \tag{3.52}$$

and define the function ϕ , which is the solution to the same Poisson equation but with regularized flux boundary conditions

$$\Delta \phi = c \text{ in } B_R \qquad \nu \cdot \nabla \phi = \hat{g} \text{ on } \partial B_R. \tag{3.53}$$

We normalize Φ and ϕ by imposing $\int_{B_R} \Phi = \int_{B_R} \phi = 0$. As already explained, we will first prove the harmonic approximation result with the function ϕ and then prove that we can replace it by the function Φ .

3.2 Eulerian version of the harmonic approximation result

The aim of this section is to prove the Eulerian version of the harmonic approximation result, that is Proposition 1.6, which we recall for the reader's convenience:

Proposition 1.6. For every $0 < \tau \ll 1$, there exist positive constants $\varepsilon(\tau) > 0$ and $C(\tau) > 0$ such that if $E + D \leq \varepsilon(\tau)$, then there exists $R \in (3, 4)$ such that if Φ is defined through (3.52),

$$\int_{B_2} \int_0^1 \frac{1}{\rho} |j - \rho \nabla \Phi|^2 \le \tau E + C(\tau) D.$$
(3.54)

Moreover,

$$\sup_{B_2} |\nabla^2 \Phi|^2 + \sup_{B_2} |\nabla \Phi|^2 \lesssim E + D.$$
 (3.55)

Most of the work will be devoted to the proof of the analog statement but with Φ replaced by ϕ .

Proposition 3.7. For every $0 < \tau \ll 1$, there exist positive constants $\varepsilon(\tau) > 0$ and $C(\tau) > 0$ such that if $E + D \leq \varepsilon(\tau)$, then there exists $R \in (3, 4)$ such that if ϕ is defined through (3.53),

$$\int_{B_2} \int_0^1 \frac{1}{\rho} |j - \rho \nabla \phi|^2 \le \tau E + C(\tau) D.$$
(3.56)

Proof. The proof is a direct combination of the orthogonality Lemma 1.7 and the construction Lemma 1.8 which are contained in the next two subsections together with (3.14) and the choice of parameters $r = \tau$.

Before coming to the proof of Lemma 1.7 and Lemma 1.8, let us derive Proposition 1.6 from Proposition 3.7.

Proof of Proposition 1.6. Let φ_{\pm} be the solution of

$$\Delta \varphi_{\pm} = 0$$
 in B_R and $\nu \cdot \nabla \varphi_{\pm} = \bar{f}_{\pm} - \hat{g}_{\pm}$ on ∂B_R

with $\int_{B_R} \varphi_{\pm} = 0$ so that $\Phi - \phi = \varphi_+ - \varphi_-$. Applying Lemma 2.4 to φ_{\pm} , we find that for every $0 < \alpha < 1$,

$$\sup_{B_{2}} |\nabla^{2}(\Phi - \phi)| + \sup_{B_{2}} |\nabla(\Phi - \phi)| \lesssim W^{\alpha}_{\partial B_{R}}(\bar{f}_{\pm}, \hat{g}_{\pm}) [\hat{g}_{\pm}(\partial B_{R})]^{1 - \frac{\alpha}{2}}$$

$$\stackrel{(3.46)}{\lesssim} (M(E + D))^{\frac{\alpha}{2}} \left(\int_{\partial B_{R}} \hat{g}_{\pm}^{2}\right)^{\frac{1}{2} - \frac{\alpha}{4}}$$

$$\stackrel{(3.47)}{\lesssim} (M(E + D))^{\frac{\alpha}{2}} (E + D)^{\frac{1}{2} - \frac{\alpha}{4}}$$

$$\lesssim M^{\frac{\alpha}{2}} (E + D)^{\frac{1}{2} + \frac{\alpha}{4}}.$$

Combining this with (2.7) applied to ϕ and (3.47) we first obtain (3.55). This also yields

$$\int_{B_2} \int_0^1 \frac{1}{\rho} |j - \rho \nabla \Phi|^2 \lesssim \int_{B_2} \int_0^1 \frac{1}{\rho} |j - \rho \nabla \phi|^2 + \int_{B_2} |\nabla \Phi - \nabla \phi|^2 d\bar{\rho}$$

$$\stackrel{(3.56)}{\lesssim} \tau E + C(\tau)D + M^{\alpha}(E+D)^{1+\frac{\alpha}{2}} \int_{B_2} d\bar{\rho}$$

$$\stackrel{(3.5)}{\lesssim} \tau E + C(\tau)D + M^{\alpha}(E+D)^{1+\frac{\alpha}{2}},$$

which concludes the proof of (3.54).

In this section we prove the approximate orthogonality property, that is Lemma 1.7, which we recall for the reader's convenience^{vii} :

Lemma 1.7 (Orthogonality). For every $0 < r \ll 1$, there exist $\varepsilon(r) > 0$ and C(r) > 0 such that if $E + D \le \varepsilon$,

$$\int_{B_2} \int_0^1 \frac{1}{\rho} |j - \rho \nabla \phi|^2 - \left(\int_{B_R} \int_0^1 \frac{1}{\rho} |j|^2 - \int_{B_R} |\nabla \phi|^2 \right) \le rE + CD.$$
(3.57)

Proof. Let $0 < r \ll 1$ be given and let us recall the notation from Lemma 2.1. If \hat{g} is given by (3.15), we let \hat{g}_r be the convolution with a smooth convolution kernel at scale r (on ∂B_R) of \hat{g} . We then let ϕ^r with $\int_{B_R} \phi^r = 0$ be the solution of

$$\Delta \phi^r = c \text{ in } B_R \quad \text{and} \quad \nu \cdot \nabla \phi^r = \hat{g}_r \text{ on } \partial B_R.$$
 (3.58)

We first prove (3.57) with ϕ^r instead of ϕ and then get rid of this regularization.

STEP 1. We prove that

$$\int_{B_R} \int_0^1 \frac{1}{\rho} |j - \rho \nabla \phi^r|^2 - \left(\int_{B_R} \int_0^1 \frac{1}{\rho} |j|^2 - \int_{B_R} |\nabla \phi^r|^2 \right) \\ \lesssim rE + \frac{1}{r}D + \frac{1}{r^{d+2}}D^2 + \frac{1}{r^{d+1}}E^2 + \frac{1}{r^{\frac{d+1}{2}}}M^{\frac{1}{2}}(E+D)^{\frac{5}{4}}.$$
(3.59)

Our argument relies on the formula

$$\begin{split} \int_{B_R} \int_0^1 \frac{1}{\rho} |j - \rho \nabla \phi^r|^2 &= \int_{B_R} \int_0^1 \frac{1}{\rho} |j|^2 - \int_{B_R} |\nabla \phi^r|^2 \\ &+ 2 \int_{B_R} \phi^r d(\mu - \lambda) + 2 \int_{\partial B_R} \phi^r d(\hat{g}_r - \bar{f}) \\ &+ \int_{B_R} |\nabla \phi^r|^2 (d\bar{\rho} - dx), \end{split}$$

^{vii}Notice that since in the second step of the proof we appeal to interior regularity estimates, we need to go from B_R in the term between parenthesis on the left-hand side of (3.57) to the smaller ball B_2 for the first term on the left-hand side of (3.57)

where we recall the definitions of \bar{f} in (3.18) and $\bar{\rho}$ in (3.4). This formula is obtained by expanding the square and combining (3.12) with (3.58), both tested with ϕ^r (which is smooth), and using that $\int_{B_R} \phi^r = 0$.

STEP 1.1. We first estimate $\int_{B_R} \phi^r d(\mu - \lambda)$. For this, using again $\int_{B_R} \phi^r = 0$, we write it as (recall (3.44) for the definition of $\kappa_{\mu,R}$ and $\kappa_{\lambda,R}$)

$$\int_{B_R} \phi^r d(\mu - \lambda) = \int_{B_R} \phi^r (d\mu - \kappa_{\mu,R} dx) + \int_{B_R} \phi^r (d\lambda - \kappa_{\lambda,R} dx)$$

and estimate using $\kappa_{\mu,R} \sim 1$ in the second step

$$\begin{split} \left| \int_{B_R} \phi^r (d\mu - \kappa_{\mu,R} dx) \right| \\ \stackrel{(2.32)}{\leq} \left(\kappa_{\mu,R} \int_{B_R} |\nabla \phi^r|^2 \right)^{\frac{1}{2}} W_{B_R}(\mu, \kappa_{\mu,R}) + \frac{1}{2} \sup_{B_R} |\nabla^2 \phi^r| W_{B_R}^2(\mu, \kappa_{\mu,R}) \\ \stackrel{(2.7)\&(2.4)}{\lesssim} \left(\int_{\partial B_R} \hat{g}_r^2 \right)^{\frac{1}{2}} W_{B_R}(\mu, \kappa_{\mu,R}) + \frac{1}{r} \left(\frac{1}{r^{d-1}} \int_{\partial B_R} \hat{g}_r^2 \right)^{\frac{1}{2}} W_{B_R}^2(\mu, \kappa_{\mu,R}) \\ \stackrel{(3.47)\&(3.44)}{\lesssim} (E+D)^{\frac{1}{2}} D^{\frac{1}{2}} + \frac{1}{r^{\frac{d+1}{2}}} (E+D)^{\frac{1}{2}} D \\ \stackrel{\lesssim}{\lesssim} rE + \frac{1}{r} D + \frac{1}{r^{d+2}} D^2. \end{split}$$

The term $\int_{B_R} \phi^r (d\lambda - \kappa_{\lambda,R} dx)$ may be estimated analogously.

STEP 1.2. We then estimate $\int_{\partial B_R} \phi^r d(\hat{g}_r - \bar{f})$. For this we split this term as follows

$$\int_{\partial B_R} \phi^r d(\hat{g}_r - \bar{f}) = \int_{\partial B_R} (\phi_r^r - \phi^r) d\hat{g} + \int_{\partial B_R} \phi^r d(\hat{g} - \bar{f}).$$

On the one hand we have

$$\left| \int_{\partial B_R} (\phi_r^r - \phi^r) d\hat{g} \right| \le r \left(\int_{\partial B_R} |\nabla \phi^r|^2 \int_{\partial B_R} \hat{g}^2 \right)^{\frac{1}{2}} \stackrel{(2.6)}{\lesssim} r \int_{\partial B_R} \hat{g}^2 \stackrel{(3.47)}{\lesssim} r(E+D).$$

On the other hand, treating separately the positive and negative parts and arguing as for (2.32), we obtain

$$\begin{split} \left| \int_{\partial B_{R}} \phi^{r} d(\hat{g}_{\pm} - \bar{f}_{\pm}) \right| \\ &\leq \sup_{\partial B_{R}} |\nabla_{tan} \phi^{r}| \left(\int_{\partial B_{R}} \hat{g}_{\pm} \right)^{\frac{1}{2}} W_{\partial B_{R}}(\bar{f}_{\pm}, \hat{g}_{\pm}) + \frac{1}{2} \sup_{\partial B_{R}} |\nabla_{tan}^{2} \phi^{r}| W_{\partial B_{R}}^{2}(\bar{f}_{\pm}, \hat{g}_{\pm}) \\ &\stackrel{(2.4)}{\lesssim} \frac{1}{r^{\frac{d-1}{2}}} \left(\int_{\partial B_{R}} \hat{g}_{\pm}^{2} \right)^{\frac{3}{4}} W_{\partial B_{R}}(\bar{f}_{\pm}, \hat{g}_{\pm}) + \frac{1}{r} \left(\frac{1}{r^{d-1}} \int_{\partial B_{R}} \hat{g}_{\pm}^{2} \right)^{\frac{1}{2}} W_{\partial B_{R}}^{2}(\bar{f}_{\pm}, \hat{g}_{\pm}) \\ &\stackrel{(3.46)\&(3.47)}{\lesssim} \frac{1}{r^{\frac{d-1}{2}}} M^{\frac{1}{2}} (E+D)^{\frac{5}{4}} + \frac{1}{r^{\frac{d+1}{2}}} M(E+D)^{\frac{3}{2}} \lesssim \frac{1}{r^{\frac{d+1}{2}}} M^{\frac{1}{2}} (E+D)^{\frac{5}{4}}. \end{split}$$

STEP 1.3. We finally estimate $\int_{B_R} |\nabla \phi^r|^2 (d\bar{\rho} - dx)$. Let $\zeta := |\nabla \phi^r|^2$ (which is smooth) so that

$$\begin{split} \left| \int_{B_R} \zeta(d\bar{\rho} - dx) \right| \\ &\leq \left| \int_{B_R} \zeta(d\bar{\rho} - \kappa dx) \right| + |\kappa - 1| \int_{B_R} \zeta \\ &\stackrel{(2.32)}{\leq} \left(\int_{B_R} |\nabla \zeta|^2 \right)^{\frac{1}{2}} W_{B_R}(\bar{\rho}, \kappa) + \frac{1}{2} \sup_{B_R} |\nabla^2 \zeta| W_{B_R}^2(\bar{\rho}, \kappa) + |\kappa - 1| \int_{B_R} \zeta \\ &\stackrel{(3.45)}{\lesssim} \left(\int_{B_R} |\nabla \zeta|^2 \right)^{\frac{1}{2}} (E + D)^{\frac{1}{2}} + \sup_{B_R} |\nabla^2 \zeta| (E + D) + \left(\int_{B_R} \zeta \right) (E + D)^{\frac{1}{2}}. \end{split}$$

Since

$$\begin{split} \int_{B_R} \zeta &= \int_{B_R} |\nabla \phi^r|^2 \stackrel{(2.7)}{\lesssim} \int_{\partial B_R} \hat{g}^2 \stackrel{(3.47)}{\lesssim} E + D, \\ \left(\int_{B_R} |\nabla \zeta|^2 \right)^{\frac{1}{2}} &\lesssim \sup_{B_R} |\nabla^2 \phi^r| \left(\int_{B_R} |\nabla \phi^r|^2 \right)^{\frac{1}{2}} \\ & \stackrel{(2.4)\&(2.7)}{\lesssim} \frac{1}{r^{\frac{d+1}{2}}} \int_{\partial B_R} \hat{g}^2 \stackrel{(3.47)}{\lesssim} \frac{1}{r^{\frac{d+1}{2}}} (E + D), \end{split}$$

and

$$\begin{split} \sup_{B_R} |\nabla^2 \zeta| &\lesssim \sup_{B_R} |\nabla \phi^r| \sup_{B_R} |\nabla^3 \phi^r| + \sup_{B_R} |\nabla^2 \phi^r|^2 \\ &\lesssim \frac{1}{r^{d+1}} \int_{\partial B_R} \hat{g}^2 \lesssim \frac{(3.47)}{r^{d+1}} \frac{1}{r^{d+1}} (E+D), \end{split}$$

we conclude that

$$\begin{split} \left| \int_{B_R} |\nabla \phi^r|^2 (d\bar{\rho} - dx) \right| \lesssim \frac{1}{r^{\frac{d+1}{2}}} (E+D)^{\frac{3}{2}} + \frac{1}{r^{d+1}} (E+D)^2 + (E+D)^{\frac{3}{2}} \\ \lesssim \frac{1}{r^{\frac{d+1}{2}}} (E+D)^{\frac{3}{2}} + \frac{1}{r^{d+1}} (E+D)^2. \end{split}$$

Note that because of $M = (E+D)^{\frac{1}{d+2}}$, also the first right-hand side term is contained in the last right-hand side term of (3.59).

Combining STEP 1.1, STEP 1.2 and STEP 1.3 together, we obtain (3.59).

STEP 2. We now pass from ϕ^r to ϕ . Using the identity

$$\frac{1}{\rho}|j - \rho\nabla\phi|^2 - \frac{1}{\rho}|j - \rho\nabla\phi^r|^2 = 2j \cdot \nabla(\phi - \phi^r) + \rho(|\nabla\phi|^2 - |\nabla\phi^r|^2),$$

and Cauchy-Schwarz's inequality, we first obtain

$$\begin{split} &\int_{B_2} \int_0^1 \frac{1}{\rho} |j - \rho \nabla \phi|^2 - \int_{B_2} \int_0^1 \frac{1}{\rho} |j - \rho \nabla \phi^r|^2 \\ &\lesssim \left(\int_{B_2} d\bar{\rho} \int_{B_2} \int_0^1 \frac{1}{\rho} |j|^2 \right)^{\frac{1}{2}} \sup_{B_2} |\nabla (\phi - \phi^r)| \\ &\quad + \left(\sup_{B_2} |\nabla (\phi - \phi^r)| \right) \left(\sup_{B_2} |\nabla \phi| + |\nabla \phi^r| \right) \int_{B_2} d\bar{\rho} \\ &\stackrel{(3.5)\&(2.5)\&(2.7)}{\lesssim} rE^{\frac{1}{2}} \left(\int_{\partial B_R} \hat{g}^2 \right)^{\frac{1}{2}} + r \int_{\partial B_R} \hat{g}^2 \\ &\stackrel{(3.47)}{\lesssim} r(E + D). \end{split}$$

Now by (3.53) and (3.58), we also have

$$\begin{split} \int_{B_R} |\nabla \phi|^2 - \int_{B_R} |\nabla \phi^r|^2 &= \int_{\partial B_R} (\phi + \phi^r) (\hat{g} - \hat{g}_r) \\ &= \int_{\partial B_R} [(\phi + \phi^r) - (\phi + \phi^r)_r] \, \hat{g} \\ &\lesssim r \left(\int_{\partial B_R} |\nabla (\phi + \phi^r)|^2 \right)^{\frac{1}{2}} \left(\int_{\partial B_R} \hat{g}^2 \right)^{\frac{1}{2}} \\ &\stackrel{(2.6)\&(3.47)}{\lesssim} r(E + D), \end{split}$$

so that combined with (3.59) and the obvious $\int_{B_2} \int_0^1 \frac{1}{\rho} |j - \rho \nabla \phi^r|^2 \leq \int_{B_R} \int_0^1 \frac{1}{\rho} |j - \rho \nabla \phi^r|^2$, we conclude

$$\begin{split} &\int_{B_2} \int_0^1 \frac{1}{\rho} |j - \rho \nabla \phi|^2 - \left(\int_{B_R} \int_0^1 \frac{1}{\rho} |j|^2 - \int_{B_R} |\nabla \phi|^2 \right) \\ &= \int_{B_2} \int_0^1 \frac{1}{\rho} |j - \rho \nabla \phi|^2 - \int_{B_R} \int_0^1 \frac{1}{\rho} |j - \rho \nabla \phi^r|^2 \\ &\quad + \int_{B_R} |\nabla \phi|^2 - \int_{B_R} |\nabla \phi^r|^2 - \left(\int_{B_R} \int_0^1 \frac{1}{\rho} |j|^2 - \int_{B_R} |\nabla \phi^r|^2 \right) \\ &\lesssim r(E+D) + rE + \frac{1}{r}D + \frac{1}{r^{d+2}}D^2 + \frac{1}{r^{d+1}}E^2 + \frac{1}{r^{\frac{d+1}{2}}}M^{\frac{1}{2}}(E+D)^{\frac{5}{4}} \\ &\lesssim rE + \frac{1}{r}D + \frac{1}{r^{d+2}}D^2 + \frac{1}{r^{d+1}}E^2 + \frac{1}{r^{\frac{d+1}{2}}}M^{\frac{1}{2}}(E+D)^{\frac{5}{4}}. \end{split}$$

Therefore, for every fixed r > 0, provided E + D is small enough we see that (3.57) holds.

3.2.2 The construction

We now turn to the construction part of the proof i.e. Lemma 1.8,

Lemma 1.8. For every $0 < \tau \ll 1$, there exist $\varepsilon(\tau) > 0$ and $C(\tau) > 0$ such that if $E + D \leq \varepsilon$, then there exists a density-flux pair $(\widetilde{\rho}, \widetilde{j})$ satisfying (3.13) and such that

$$\int \int_0^1 \frac{1}{\tilde{\rho}} |\tilde{j}|^2 - \int_{B_R} |\nabla \phi|^2 \le \tau E + CD.$$
(3.60)

Proof. We split the construction and its estimate into the following steps:

- STEP 1: the construction in the initial layer $B_R \times (0, \tau)$, using (3.51) to connect the measure μ' defined in (3.36) to the constant $\kappa_{\mu'}$ and in the final layer $B_R \times (1 - \tau, 1)$, connecting in a similar way the constant $\kappa_{\lambda'}$ to the measure λ' (see Figure 4),
- STEP 2: the construction in the boundary layer $(B_R \setminus B_{R-r}) \times (\tau, 1-\tau)$ (see Figure 5), to connect the constant-in-*t* flux (cf. (3.30)) \hat{g}' to (cf. (3.29) and (3.30))

$$\widetilde{g}' := \begin{cases} \frac{1}{\tau} \widehat{g}'_+ & \text{for } t \in (\tau, 2\tau) \\ -\frac{1}{\tau} \widehat{g}'_- & \text{for } t \in (1 - 2\tau, 1 - \tau), \end{cases}$$
(3.61)

• STEP 3: the leading order construction in $B_R \times (\tau, 1-\tau)$ to connect the constant $\kappa_{\mu'}$ to the constant $\kappa_{\lambda'}$ (see Figure 5), using $\nabla \phi'$ defined by

$$\Delta \phi' = c \text{ in } B_R \qquad \text{and} \qquad \nu \cdot \nabla \phi' = \hat{g}' \text{ on } \partial B_R,$$
 (3.62)

as flux,

- STEP 4: the construction in the boundary $\partial B_R \times (\tau, 1-\tau)$, to connect the flux \tilde{g}' to the flux f' defined in (3.28) (see Figure 6),
- STEP 5: the estimate of cost of kept trajectories (see Figure 7),
- STEP 6: the passage from ϕ' to ϕ ,
- Step 7: the collection of the error terms.

Before starting, we notice for further reference that

$$\int_{B_R} \left(|\nabla \phi'|^2 + |\nabla \phi|^2 \right) \stackrel{(2.11)}{\lesssim} \int_{\partial B_R} \left((\hat{g}')^2 + \hat{g}^2 \right) \stackrel{(3.48)\&(3.47)}{\lesssim} E + D.$$
(3.63)

STEP 1. CONSTRUCTION IN THE INITIAL AND FINAL LAYERS. By the Eulerian formulation of the Wasserstein distance (cf. (3.51)), there exists $(\rho^{\text{in}}, j^{\text{in}})$ supported in $\bar{B}_R \times [0, \tau]$ such that (see Figure 4)

$$\int_{B_R} \int_0^1 \partial_t \zeta d\rho^{\rm in} + \nabla \zeta \cdot dj^{\rm in} = \int_{B_R} (\zeta_\tau \kappa_{\mu'} dx - \zeta_0 d\mu') \tag{3.64}$$

and

$$\int_{B_R} \int_0^1 \frac{1}{\rho^{\rm in}} |j^{\rm in}|^2 = \frac{1}{\tau} W_{B_R}^2(\mu', \kappa_{\mu'}) \stackrel{(3.51)}{\lesssim} \tau E + \frac{1}{\tau} D.$$
(3.65)

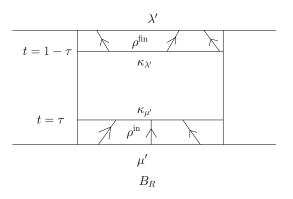


Figure 4: Initial and final layers.

Similarly, there exists $(\rho^{\text{fin}}, j^{\text{fin}})$ supported in $B_R \times [1 - \tau, 1]$ such that (see Figure 4)

$$\int_{B_R} \int_0^1 \partial_t \zeta d\rho^{\text{fin}} + \nabla \zeta \cdot dj^{\text{fin}} = \int_{B_R} (\zeta_1 d\lambda' - \zeta_{1-\tau} \kappa_{\lambda'} dx)$$
(3.66)

and

$$\int_{B_R} \int_0^1 \frac{1}{\rho^{\text{fin}}} |j^{\text{fin}}|^2 \lesssim \tau E + \frac{1}{\tau} D.$$
(3.67)

STEP 2. CONSTRUCTION IN THE BOUNDARY LAYER. By definition (3.61) of \tilde{g}' , we have for every $x \in \partial B_R$,

$$\int_{\tau}^{1-\tau} \widetilde{g}'(t,x)dt = \int_{\tau}^{1-\tau} \frac{1}{1-2\tau} \widehat{g}'(x)dt$$

and

$$\int_{\partial B_R} \int_{\tau}^{1-\tau} \left(\tilde{g}' - \frac{1}{1-2\tau} \hat{g}' \right)^2 \lesssim \frac{1}{\tau} \int_{\partial B_R} (\hat{g}')^2 \stackrel{(3.48)}{\lesssim} \frac{1}{\tau} (E+D).$$

Therefore, applying [26, Lem. 2.4] to $\tilde{g}' - \frac{1}{1-2\tau}\hat{g}'$ and choosing r to be a large but order one multiple of $\left(\int_{B_R} \int_{\tau}^{1-\tau} \left(\tilde{g}' - \frac{1}{1-2\tau}\hat{g}'\right)^2\right)^{\frac{1}{d+1}}$, we get the existence of a pair (s,q) supported in $B_R \setminus \bar{B}_{R-r} \times (\tau, 1-\tau)$ (see Figure 5) with $|s| \leq \frac{1}{2}$, such that

$$\int_{B_R} \int_{\tau}^{1-\tau} \partial_t \zeta ds + \nabla \zeta \cdot dq = \int_{\partial B_R} \int_{\tau}^{1-\tau} \zeta(\tilde{g}' - \frac{1}{1-2\tau} \hat{g}')$$
(3.68)

and

$$\int_{B_R \setminus B_{R-r}} \int_{\tau}^{1-\tau} |q|^2 \lesssim r \int_{\partial B_R} \int_{\tau}^{1-\tau} \left(\tilde{g}' - \frac{1}{1-2\tau} \hat{g}' \right)^2 \lesssim \left(\frac{1}{\tau} (E+D) \right)^{\frac{d+2}{d+1}}.$$
 (3.69)

STEP 3. LEADING ORDER CONSTRUCTION. For $t \in [\tau, 1 - \tau]$ we define (see Figure 5)

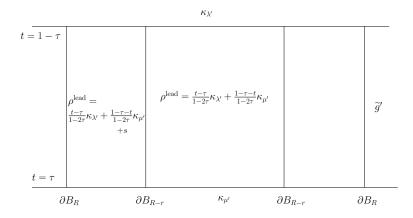


Figure 5: Leading order construction.

$$\rho^{\text{lead}} := \frac{t - \tau}{1 - 2\tau} \kappa_{\lambda'} + \frac{1 - \tau - t}{1 - 2\tau} \kappa_{\mu'} + s, \qquad j^{\text{lead}} := \frac{1}{1 - 2\tau} \nabla \phi' + q, \qquad (3.70)$$

both restricted to $B_R \times [\tau, 1-\tau]$. Notice that by (3.35) and (3.27), $\Omega_0 \setminus \Omega_1 = \Omega'_+ \setminus \Omega'_- = \{|X(0)| < R, |X(1)| \ge R, t_+ \ge 3\tau\}$ and likewise $\Omega_1 \setminus \Omega_0 = \Omega'_- \setminus \Omega'_+$, and therefore

$$|B_R|(\kappa_{\mu'} - \kappa_{\lambda'}) = \int_{B_R} (d\mu' - d\lambda') \stackrel{(3.36)}{=} \mathbb{P}(\Omega_0) - \mathbb{P}(\Omega_1)$$
$$= \mathbb{P}(\Omega'_+) - \mathbb{P}(\Omega'_-) \stackrel{(3.29)}{=} \int_{\partial B_R} (\hat{g}'_+ - \hat{g}'_-),$$

so that using (3.68) and (3.62)

$$\int_{B_R} \int_{\tau}^{1-\tau} \partial_t \zeta d\rho^{\text{lead}} + \nabla \zeta \cdot dj^{\text{lead}} = \int_{B_R} (\zeta_{1-\tau} \kappa_{\lambda'} - \zeta_{\tau} \kappa_{\mu'}) + \int_{\partial B_R} \int_{\tau}^{1-\tau} \zeta \widetilde{g}'. \quad (3.71)$$

Using that (s,q) is supported in $B_R \setminus \overline{B}_{R-r} \times (\tau, 1-\tau)$ with $|s| \leq \frac{1}{2}$, the cost is majorized by

$$\begin{split} \int_{B_R} \int_{\tau}^{1-\tau} \frac{1}{\rho^{\text{lead}}} |j^{\text{lead}}|^2 &- \frac{1}{1-2\tau} \int_{B_r} |\nabla \phi'|^2 \\ \lesssim \int_{B_R \setminus B_{R-r}} |\nabla \phi'|^2 + \int_{\tau}^{1-\tau} \int_{B_R \setminus B_{R-r}} |q|^2. \end{split}$$

Therefore, using (3.63), (3.51), (2.6), and (3.69) and recalling the choice of r (see Step 2) we find

$$\int_{B_R} \int_{\tau}^{1-\tau} \frac{1}{\rho^{\text{lead}}} |j^{\text{lead}}|^2 - \int_{B_R} |\nabla \phi'|^2 \lesssim (\tau + (\tau^2 E + D)^{\frac{1}{2}})(E + D) + r(E + D) + \left(\frac{1}{\tau}(E + D)\right)^{\frac{d+2}{d+1}} \lesssim \tau E + \frac{1}{\tau} D + \left(\frac{1}{\tau}(E + D)\right)^{\frac{d+2}{d+1}}.$$
 (3.72)

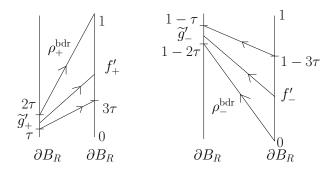


Figure 6: Construction in the boundary.

STEP 4. CONSTRUCTION IN THE BOUNDARY. We will separate the construction for the terms with the +-sign and with the --sign. We start with the +-sign. Notice that by definition (3.61), the positive part of \tilde{g}' , denoted by \tilde{g}'_+ , satisfies $\int_0^1 \tilde{g}'_+ = \hat{g}'_+$ and $\operatorname{Spt} \tilde{g}'_+ \subset \partial B_R \times (\tau, 2\tau)$. By definition (3.28), we have $\int_0^1 f'_+ = \bar{f}'_+$ and $\operatorname{Spt} f'_+ \subset \partial B_R \times (3\tau, 1)$. Hence, we may apply Lemma 2.6 to $f = \tilde{g}'_+$ and $g = f'_+$ to obtain a density-flux pair $(\rho^{\text{bdr}}_+, j^{\text{bdr}}_+)$ in $\partial B_R \times (0, 1)$ with (see Figure 6)

$$\int_{\partial B_R} \int_0^1 \partial_t \zeta d\rho_+^{\rm bdr} + \nabla \zeta \cdot dj_+^{\rm bdr} = \int_{\partial B_R} \int_0^1 \zeta d(f'_+ - \widetilde{g}'_+)$$

and

$$\int_{\partial B_R} \int_0^1 \frac{1}{\rho_+^{\text{bdr}}} |j_+^{\text{bdr}}|^2 \le \frac{1}{\tau} W_{\partial B_R}^2 (\hat{g}'_+ \bar{f}'_+) \overset{(3.49)}{\lesssim} \frac{M}{\tau} (E+D).$$

Similarly, applying Lemma 2.6 to $f = f'_{-}$ and $g = \tilde{g}'_{-}$, we obtain a density-flux pair $(\rho_{-}^{\text{bdr}}, j_{-}^{\text{bdr}})$ in $\partial B_R \times (0, 1)$ with (see Figure 6)

$$\int_{\partial B_R} \int_0^1 \partial_t \zeta d\rho_-^{\text{bdr}} + \nabla \zeta \cdot dj_-^{\text{bdr}} = \int_{\partial B_R} \int_0^1 \zeta d(\widetilde{g}'_- - f'_-)$$

and

$$\int_{\partial B_R} \int_0^1 \frac{1}{\rho_-^{\text{bdr}}} |j_-^{\text{bdr}}|^2 \lesssim \frac{M}{\tau} (E+D).$$

Letting $(\rho^{\text{bdr}}, j^{\text{bdr}}) := (\rho_+^{\text{bdr}} + \rho_-^{\text{bdr}}, j_+^{\text{bdr}} + j_-^{\text{bdr}})$, we conclude that

$$\int_{\partial B_R} \int_0^1 \partial_t \zeta d\rho^{\rm bdr} + \nabla \zeta \cdot dj^{\rm bdr} = \int_{\partial B_R} \int_0^1 \zeta d(f' - \tilde{g}') \tag{3.73}$$

and

$$\int_{\partial B_R} \int_0^1 \frac{1}{\rho^{\mathrm{bdr}}} |j^{\mathrm{bdr}}|^2 \lesssim \frac{M}{\tau} (E+D).$$
(3.74)

STEP 5. COST OF KEPT TRAJECTORIES. Recalling the definition (3.26) of $\delta\Omega$, we let for $t \in (0, 1)$ in line with (3.3) (see Figure 7),

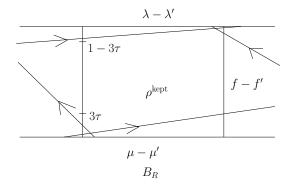


Figure 7: Kept trajectories.

$$\begin{split} &\int \zeta d\rho_t^{\text{kept}} = \int_{\delta\!\Omega} I(|X(t)| < R) \zeta(X(t)) d\mathbb{P}, \\ &\int \xi \cdot dj_t^{\text{kept}} = \int_{\delta\!\Omega} I(|X(t)| < R) \xi(X(t)) \cdot \dot{X}(t) d\mathbb{P} \end{split}$$

so that by definition (3.28) of f_R' and (3.36) of μ' and $\lambda',$

$$\int_{B_R} \int_0^1 \partial_t \zeta d\rho^{\text{kept}} + \nabla \zeta \cdot dj^{\text{kept}}$$
$$= \int_{B_R} \zeta_1 d(\lambda - \lambda') + \int_{B_R} \zeta_0 d(\mu - \mu') + \int_{\partial B_R} \int_0^1 \zeta d(f - f'). \quad (3.75)$$

By the representation (2.20), we may bound

$$\frac{1}{2} \int_{B_R} \int_0^1 \frac{1}{\rho^{\text{kept}}} |j^{\text{kept}}|^2 = \sup_{\xi \in C_c^0(B_R \times [0,1])^d} \int \xi \cdot dj - \frac{|\xi|^2}{2} d\rho \\
= \sup_{\xi \in C_c^0(B_R \times [0,1])^d} \int_{\delta\Omega} \int_0^1 I(|X(t)| < R) \left(\xi \cdot \dot{X} - \frac{|\xi|^2}{2}\right) dt d\mathbb{P} \\
\leq \frac{1}{2} \int_{\delta\Omega} \int_{t_-}^{t_+} |\dot{X}|^2 dt d\mathbb{P} \lesssim \tau E, \quad (3.76)$$

where in the last estimate we used that trajectories are straight and that for $X \in \delta\Omega$, $|t_+ - t_-| \leq 3\tau$.

STEP 6. THE PASSAGE FROM ϕ' TO ϕ . Since $\int_{B_R} \phi = \int_{B_R} \phi' = 0$, using the definitions (3.53), (3.62) and integration by parts, we obtain

$$\int_{B_R} |\nabla \phi'|^2 - \int_{B_R} |\nabla \phi|^2 = \int_{\partial B_R} (\phi' + \phi)(\hat{g}' - \hat{g}).$$

Therefore, by Cauchy-Schwarz and the Poincaré-trace estimate,

$$\left| \int_{B_R} |\nabla \phi'|^2 - \int_{B_R} |\nabla \phi|^2 \right| \lesssim \left(\left(\int_{B_R} |\nabla \phi'|^2 + \int_{B_R} |\nabla \phi|^2 \right) \int_{\partial B_R} (\hat{g}' - \hat{g})^2 \right)^{\frac{1}{2}}$$

$$\stackrel{(3.63)}{\lesssim} \left((E+D) \int_{\partial B_R} (\hat{g}'_{\pm} - \hat{g}_{\pm})^2 \right)^{\frac{1}{2}}$$

$$\stackrel{(3.50)}{\lesssim} \left((E+D) (\tau^2 E + D) \right)^{\frac{1}{2}} \lesssim \tau E + \frac{1}{\tau} D. \qquad (3.77)$$

STEP 7. COLLECTING ERROR TERMS. We use

$$(\widetilde{\rho},\widetilde{j}) := (\rho^{\mathrm{in}} + \rho^{\mathrm{fin}} + \rho^{\mathrm{lead}} + \rho^{\mathrm{bdr}} + \rho^{\mathrm{kept}}, j^{\mathrm{in}} + j^{\mathrm{fin}} + j^{\mathrm{lead}} + j^{\mathrm{bdr}} + j^{\mathrm{kept}})$$

as our competitor. Putting together (3.64), (3.66), (3.71), (3.73) and (3.75), we see that the continuity equation (3.13) is satisfied. Putting together estimates (3.65) and (3.67) coming from the construction in the final and initial layers, (3.72) coming from the leading order construction, (3.74) coming from transporting in ∂B_R , (3.76) counting the contribution from the kept trajectories and (3.77) estimating the error of passing from ϕ' to ϕ , we get

$$\begin{split} &\int_{B_R} \int_0^1 \frac{1}{\tilde{\rho}} |\tilde{j}|^2 - \int_{B_R} |\nabla \phi|^2 \\ &\lesssim \tau E + \frac{1}{\tau} D + \left(\frac{1}{\tau} (E+D)\right)^{\frac{d+2}{d+1}} + \frac{M}{\tau} (E+D) + \tau E + \frac{1}{\tau} D \\ &\lesssim \left(\tau + \frac{M}{\tau}\right) E + \left(\frac{1}{\tau} (E+D)\right)^{\frac{d+2}{d+1}} + \frac{1}{\tau} D, \end{split}$$

from which (3.60) follows if E + D is small enough.

3.3 Proof of the harmonic approximation result

We may now finally prove our main harmonic approximation result in its Lagrangian version, Theorem 1.4

Theorem 1.4. For every $\tau > 0$, there exist positive constants $\varepsilon(\tau)$ and $C(\tau)$ such that if π is an optimal transference plan between two measures μ and λ with $E+D \leq \varepsilon$, then there exists a radius $R \in (3, 4)$ such that if Φ is given by

$$\Delta \Phi = c \quad in \ B_R \qquad and \qquad \nu \cdot \nabla \Phi = \nu \cdot \overline{j} \quad on \ \partial B_R,$$

then

$$\int_{(B_1 \times \mathbb{R}^d) \cup (\mathbb{R}^d \times B_1)} |x - y + \nabla \Phi(x)|^2 d\pi \le \tau E + CD$$
(3.78)

and

$$\sup_{B_2} |\nabla^2 \Phi|^2 + \sup_{B_2} |\nabla \Phi|^2 \lesssim E + D.$$
 (3.79)

Proof. The proof is almost identical to the proof of [26, Prop. 3.6] but we give it for the reader's convenience. Let us first notice that (3.79) is given by (3.55). We thus only need to derive (3.78) from (3.54). Since $\nabla \Phi$ is smooth in B_2 , we obtain as for (2.22), that

$$\int \int_0^1 I(|ty+(1-t)x|<2)|x-y+\nabla\Phi(ty+(1-t)x)|^2 d\pi dt = \int_{B_2} \int_0^1 \frac{1}{\rho}|j-\rho\nabla\Phi|^2.$$

Recalling that by (2.35) of Lemma 2.9, if $x \in B_1$ or $y \in B_1$ and $(x, y) \in \operatorname{Spt} \pi$ then $ty + (1-t)x \in B_2$, we may therefore estimate

$$\begin{split} &\int_{(B_1 \times \mathbb{R}^d) \cup (\mathbb{R}^d \times B_1)} |x - y + \nabla \Phi(x)|^2 d\pi \\ &\lesssim \int_{(B_1 \times \mathbb{R}^d) \cup (\mathbb{R}^d \times B_1)} \int_0^1 |x - y + \nabla \Phi(ty + (1 - t)x)|^2 d\pi dt \\ &\quad + \int_{(B_1 \times \mathbb{R}^d) \cup (\mathbb{R}^d \times B_1)} \int_0^1 |\nabla \Phi(x) - \nabla \Phi(ty + (1 - t)x)|^2 d\pi dt \\ &\lesssim \int_{B_2} \int_0^1 \frac{1}{\rho} |j - \rho \nabla \Phi|^2 + \sup_{B_2} |\nabla^2 \Phi|^2 \int_{(B_1 \times \mathbb{R}^d) \cup (\mathbb{R}^d \times B_1)} |y - x|^2 d\pi dx \\ &\stackrel{(3.54)\&(3.55)}{\lesssim} \tau E + C(\tau) D + (E + D) E. \end{split}$$

This concludes the proof of (3.78), provided E + D is small enough.

4 Quantitative bounds on the displacement

In this section we prove Theorem 1.2. For a given measure π on $\mathbb{R}^d \times \mathbb{R}^d$ with cyclically monotone support and $\overline{R} > 0$, we let $\mu := \pi_1 \sqcup B_{\overline{R}}$ and assume from now on that $\pi_2 \sqcup B_{\overline{R}} = dx$.

Let us recall that we fixed a nonnegative rate function β satisfying the following hypothesis (see (1.7)): it is increasing, $R \mapsto \frac{\beta(R)}{R}$ is decreasing, and there exists a constant $C_{\beta} > 0$ such that

$$\sum_{\ell \ge 0} \frac{\beta(2^{\ell}R)}{2^{\ell}R} \le C_{\beta} \frac{\beta(R)}{R} \quad \text{for every } R \ge 1 \quad \text{and} \quad \beta(1) \le C_{\beta}.$$
(4.1)

Note that this in particular implies for any $\ell \in \mathbb{N}$ and $R > 2^\ell$

$$2^{-\ell}\beta(R) \lesssim \beta(2^{-\ell}R). \tag{4.2}$$

Moreover, since $R \mapsto \frac{\beta(R)}{R}$ is decreasing, for $R \gg 1$, there holds

$$\beta(R) \ll R^2. \tag{4.3}$$

4.1 The Campanato iteration

We first prove that as a consequence of Theorem 1.4 and a Campanato iteration, we can obtain an L^2 bound on the displacement, that is Proposition 1.9, which we now restate. To this aim, let us first recall some notation. For a sequence of approximately geometric radii i.e.

$$\overline{R} \ge R_0 \ge \dots \ge R_K \ge C$$
 with $R_{k-1} \ge 2R_k \ge \frac{1}{C}R_{k-1}$ (4.4)

with $\overline{R} \sim R_0$ and $R_K \sim 1$, we put

$$E_k = \frac{1}{|B_{6R_k}|} \int_{(B_{6R_k} \times \mathbb{R}^d) \cup (\mathbb{R}^d \times B_{6R_k})} |x - y|^2 d\pi_k$$

and consider π_k the coupling defined recursively by $\pi_0 := \pi$ and

$$\pi_k = (\mathrm{id}, \mathrm{id} - \nabla \Phi_{k-1}(0)) \# \pi_{k-1}, \tag{4.5}$$

where Φ_k solves the Poisson equation

$$\Delta \Phi_k = c \text{ in } B_{R_k} \qquad \text{and} \qquad \nu \cdot \nabla \Phi_k = \nu \cdot \overline{j}_k \text{ on } \partial B_{R_k}. \tag{4.6}$$

As in (2.21), the flux j_k is the Eulerian flux related to π_k , that is

$$\int \xi \cdot j_{k,t} = \int \xi((1-t)x + ty) \cdot (y-x)d\pi_k, \qquad (4.7)$$

from which \overline{j}_k is obtained by integrating in time (see (2.1)). Let us also recall that from (2.24) and the invariance of the Lebesgue measure under translation,

$$\nabla \cdot \overline{j}_k = \mu - 1 \qquad \text{in } B_{R_k}. \tag{4.8}$$

Proposition 1.9. Assume that

$$\frac{1}{|B_{\overline{R}}|} \int_{(B_{\overline{R}} \times \mathbb{R}^d) \cup (\mathbb{R}^d \times B_{\overline{R}})} |x - y|^2 d\pi \le \beta(\overline{R})$$
(4.9)

and

$$\frac{1}{|B_R|} W_{B_R}^2(\mu, \kappa) \le \beta(R) \qquad \forall R \in [1, \overline{R}].$$
(4.10)

Then, there exists a sequence of approximately geometric radii $(R_k)_{0 \le k \le K}$ such that

$$E_k \lesssim \beta(R_k),\tag{4.11}$$

and

$$|\nabla \Phi_k(0)|^2 \lesssim \beta(R_k). \tag{4.12}$$

Proof. Let $6\overline{R}_0 = \overline{R}$ and for $\theta \ll 1$ dyadic to be fixed later, let $6\overline{R}_k := \theta^k \overline{R}_0$. We prove by induction that there exists a constant $C_E > 0$ only depending on d and β such that for $k \in [0, K]$, there exists $R_k \in (3\overline{R}_k, 4\overline{R}_k)$ such that defining Φ_{k-1} through (4.6) and then π_k as in (4.5), we have that the support of π_k is cyclically monotone, that the first marginal of π_k in $B_{6\overline{R}_k}$ is μ , that its second marginal in $B_{6\overline{R}_k}$ is the Lebesgue measure, and that both (4.12) and

$$\bar{E}_k := \frac{1}{|B_{6\overline{R}_k}|} \int_{(B_{6\overline{R}_k} \times \mathbb{R}^d) \cup (\mathbb{R}^d \times B_{6\overline{R}_k})} |x - y|^2 d\pi_k \le C_E \beta(\overline{R}_k)$$
(4.13)

hold. This would upgrade to (4.11). Indeed, by assumption (4.9), (4.11) holds for k = 0 and if $k \ge 1$, we have by (4.5),

$$\frac{1}{|B_{6R_k}|} \int_{(B_{6R_k} \times \mathbb{R}^d) \cup (\mathbb{R}^d \times B_{6R_k})} |x - y|^2 d\pi_k
= \frac{1}{|B_{6R_k}|} \int_{(B_{6R_k} \times \mathbb{R}^d) \cup (\mathbb{R}^d \times B_{6R_k} (\nabla \Phi_{k-1}(0)))} |x - y + \nabla \Phi_{k-1}(0)|^2 d\pi_{k-1}
\lesssim \frac{1}{|B_{6R_k}|} \int_{(B_{7R_k} \times \mathbb{R}^d) \cup (\mathbb{R}^d \times B_{7R_k})} |x - y|^2 d\pi_{k-1} + |\nabla \Phi_{k-1}(0)|^2,$$

where we used that by (4.12) and (4.3) $B_{6R_k}(\nabla \Phi_{k-1}(0)) \subset B_{7R_k}$ and that by the L^{∞} bound (2.33) which we may apply since $E_{k-1} \leq \beta(R_{k-1}) \ll R_{k-1}^2 \sim R_k^2$, $\operatorname{Spt} \pi_{k-1} \cap (B_{7R_k} \times \mathbb{R}^d) \cup (\mathbb{R}^d \times B_{7R_k}) \subset \mathbb{R}^d \times B_{9R_k}$. Therefore, if θ is sufficiently small such that $7R_k \leq 6\overline{R}_{k-1}$, using (4.13) and (4.12), we would conclude the proof of (4.11).

We now turn to the inductive argument. Let $0 < \tau \ll 1$ be such that Theorem 1.4 applies and define for k such that $6\overline{R}_k \ge 1$ (recall Remark 1.5)

$$\bar{D}_k := \frac{1}{|B_{6\overline{R}_k}|} W^2_{B_{6\overline{R}_k}}(\mu, \kappa) \stackrel{(4.9)}{\leq} \beta(6\overline{R}_k) \le 6\beta(\overline{R}_k).$$

$$(4.14)$$

By hypothesis (4.9), (4.11) holds for k = 0 and $\frac{1}{\overline{R}_0^2}\overline{E}_0 + \frac{1}{\overline{R}_0^2}\overline{D}_0 \lesssim \frac{\beta(\overline{R}_0)}{\overline{R}_0^2} \ll 1$ so that by Theorem 1.4, there exists $R_0 \in (3\overline{R}_0, 4\overline{R}_0)$ such that defining Φ_0 through (4.6), (4.12) holds for k = 0.

Assume now that (4.13) holds for k. By (4.13) and (4.14), we have in particular $\frac{1}{R_k^2}\bar{E}_k + \frac{1}{R_k^2}\bar{D}_k \ll 1$ and thus by Theorem 1.4, for any $0 < \tau \ll 1$ there exists $R_k \in (3\bar{R}_k, 4\bar{R}_k)$ such that defining Φ_k through (4.6), we have (4.12) and

$$\frac{1}{|B_{\overline{R}_k}|} \int_{(B_{\overline{R}_k} \times \mathbb{R}^d) \cup (\mathbb{R}^d \times B_{\overline{R}_k})} |x - y + \nabla \Phi_k(x)|^2 d\pi_k \le \tau \bar{E}_k + C(\tau) \bar{D}_k.$$
(4.15)

Defining π_{k+1} through (4.5), we notice that if the support of π_k is cyclically monotone, then also the support of π_{k+1} is cyclically monotone. Moreover, using that by (4.12),

$$B_{6\overline{R}_{k+1}}(\nabla\Phi_k(0)) = B_{6\theta\overline{R}_k}(\nabla\Phi_k(0)) \subset B_{7\theta\overline{R}_k} \subset B_{\overline{R}_k}$$
(4.16)

we still have that in $B_{6\overline{R}_{k+1}}$, the first marginal of π_{k+1} is μ and the second marginal is the Lebesgue measure. Moreover, by the L^{∞} bound (2.33),

$$\operatorname{Spt} \pi_k \cap \left[(B_{6\overline{R}_{k+1}} \times \mathbb{R}^d) \cup (\mathbb{R}^d \times B_{6\overline{R}_{k+1}}(\nabla \Phi_k(0))) \right] \subset B_{7\theta\overline{R}_k} \times \mathbb{R}^d,$$
(4.17)

and we may compute

$$\frac{1}{|B_{6\overline{R}_{k+1}}|} \int_{(B_{6\overline{R}_{k+1}} \times \mathbb{R}^{d}) \cup (\mathbb{R}^{d} \times B_{6\overline{R}_{k+1}})} |x - y|^{2} d\pi_{k+1}$$

$$= \frac{1}{|B_{6\theta\overline{R}_{k}}|} \int_{(B_{6\theta\overline{R}_{k}} \times \mathbb{R}^{d}) \cup (\mathbb{R}^{d} \times B_{6\theta\overline{R}_{k}}(\nabla \Phi_{k}(0)))} |x - y + \nabla \Phi_{k}(0)|^{2} d\pi_{k}$$

$$\stackrel{(4.16)\&(4.17)}{\lesssim} \frac{1}{\theta^{d}|B_{\overline{R}_{k}}|} \int_{(B_{\overline{R}_{k}} \times \mathbb{R}^{d}) \cup (\mathbb{R}^{d} \times B_{\overline{R}_{k}})} |x - y + \nabla \Phi_{k}(x)|^{2} d\pi_{k}$$

$$+ \sup_{B_{7\theta\overline{R}_{k}}} |\nabla \Phi_{k} - \nabla \Phi_{k}(0)|^{2}$$

$$\stackrel{(4.15)\&(3.79)}{\lesssim} \frac{\tau}{\theta^{d}} \bar{E}_{k} + \frac{C(\tau)}{\theta^{d}} \bar{D}_{k} + \theta^{2} (\bar{E}_{k} + \bar{D}_{k})$$

$$\stackrel{(4.13)\&(4.14)}{\leq} \left(CC_{E} \left(\frac{\tau}{\theta^{d}} + \theta^{2} \right) + \theta C(\tau, \theta) \right) \beta(\overline{R}_{k})$$

$$\stackrel{(4.2)}{\leq} \left(CC_{E} \left(\frac{\tau}{\theta^{d+1}} + \theta \right) + C(\tau, \theta) \right) \beta(\overline{R}_{k+1}),$$

where C denotes a constant only depending on d and β , but neither on τ nor on θ . We first fix a dyadic $0 < \theta \ll 1$ such that $C\theta \leq \frac{1}{4}$, then $0 < \tau \ll 1$ such that $C\frac{\tau}{\theta^{d+1}} \leq \frac{1}{4}$ and finally let $C_E := 2C(\tau, \theta)$, proving that (4.13) holds for k + 1. \Box

4.2 Choosing good radii

In this subsection, we show that without loss of generality we can make further restrictions on the sequence of radii R_k given by Proposition 1.9. Let us recall that $\overline{R}_k = \theta^k \overline{R}_0$ and that for every $k \ge 0$, $R_k \in (3\overline{R}_k, 4\overline{R}_k)$ was chosen to be a good radius in the sense of Proposition 3.6. For notational simplicity we take as convention that

$$\overline{j}_{-1} := 0$$
 and $E_{-1} := \frac{1}{|B_{\overline{R}}|} \int_{(B_{\overline{R}} \times \mathbb{R}^d) \cup (\mathbb{R}^d \times B_{\overline{R}})} |x - y|^2 d\pi.$ (4.18)

Lemma 4.1. For every $k \in [0, K]$, we may assume that R_k is both a good radius in the sense of Proposition 3.6, that $\mu(\partial B_{R_k}) = |\bar{j}_{k-1}|(\partial B_{R_k}) = 0$ and

$$\frac{R_k}{|B_{R_k}|} \int_0^1 \int \left| I(|(1-t)x + ty| < R_k) - I(|y| < R_k) \right| d\pi_k dt \lesssim \sqrt{E_{k-1}}, \quad (4.19)$$

$$\frac{R_k}{|B_{R_k}|} \int_0^1 \int \left| I(|(1-t)x + ty| < R_k) - I(|y| < R_k) \right| |x - y| d\pi_k dt \lesssim E_{k-1}, \quad (4.20)$$

hold. Moreover, setting $b_k := \nabla \Phi_k(0)$, we may also assume that

$$\frac{R_{k+1}}{|B_{R_{k+1}}|} \int_0^1 \int \left| I((1-t)x + ty| < R_{k+1}) - I(|(1-t)x + t(y+b_k)| < R_{k+1}) \right| |x-y| d\pi_{k+1} dt \lesssim |b_k| \sqrt{E_{k-1}}.$$
(4.21)

holds.

Let us comment on Lemma 4.1 before proving it. We require here that the transport across ∂B_{R_k} is not above average in two different ways: first on the level of the mass in (4.19) and second at the level of the displacement in (4.20). As a consequence, we prove in (4.26) that on the level of the Eulerian fluxes, the Lagrangian shift $\nabla \Phi_k(0)$ has an almost additive effect. In (4.21), we further require that when choosing R_{k+1} (after having chosen R_k), the displacement induced by the shift $\nabla \Phi_k(0)$ is not above average near $\partial B_{R_{k+1}}$.

Proof of Lemma 4.1. Since for every fixed $k \in [0, K]$, there exists a set of measure of order \overline{R}_k in $(3\overline{R}_k, 4\overline{R}_k)$ of good radii in the sense of Proposition 3.6, we may find R_k which also satisfies $\mu(\partial B_{R_k}) = |\overline{j}_{k-1}|(\partial B_{R_k}) = 0$, (4.19), (4.20) and (4.21) provided we show that

$$\begin{aligned} \frac{1}{|B_{6\overline{R}_{k}}|} \int_{3\overline{R}_{k}}^{4\overline{R}_{k}} \int_{0}^{1} \int \left| I(|(1-t)x+ty| < R) - I(|y| < R) \right| d\pi_{k} dt dR &\lesssim \sqrt{E_{k-1}}, \quad (4.22) \\ \frac{1}{|B_{6\overline{R}_{k}}|} \int_{3\overline{R}_{k}}^{4\overline{R}_{k}} \int_{0}^{1} \int \left| I(|(1-t)x+ty| < R) - I(|y| < R) \right| \\ & |x-y| d\pi_{k} dt dR \le E_{k-1}, \quad (4.23) \\ \frac{1}{|B_{6\overline{R}_{k+1}}|} \int_{3\overline{R}_{k+1}}^{4\overline{R}_{k+1}} \int_{0}^{1} \int \left| I((1-t)x+ty| < R) - I(|(1-t)x+t(y+b_{k})| < R) \right| \\ & |x-y| d\pi_{k+1} dt dR \le |b_{k}| \sqrt{E_{k-1}}. \quad (4.24) \end{aligned}$$

STEP 1. Let us start with the proof of (4.22). Using an exchange of integrals,

$$\int_0^\infty \left| I(|(1-t)x + ty| < R) - I(|y| < R) \right| dR = \left| |(1-t)x + ty| - |y| \right| \le (1-t)|y - x|,$$

and the L^∞ bound (2.34) to reduce the integral to $(B_{6\overline{R}_k}\times\mathbb{R}^d)\cup(\mathbb{R}^d\times B_{6\overline{R}_k})$, we obtain

$$\begin{split} \int_{3\overline{R}_k}^{4\overline{R}_k} \int_0^1 \int \big| I(|(1-t)x+ty| < R) - I(|y| < R) \big| d\pi_k dt dR \\ & \leq \int_{(B_{6\overline{R}_k} \times \mathbb{R}^d) \cup (\mathbb{R}^d \times B_{6\overline{R}_k})} |x-y| d\pi_k. \end{split}$$

The desired estimate (4.22) follows since by Cauchy-Schwarz's inequality and the mass bound (2.36)

$$\int_{(B_{6\overline{R}_{k}}\times\mathbb{R}^{d})\cup(\mathbb{R}^{d}\times B_{6\overline{R}_{k}})} |x-y|d\pi_{k}
\lesssim \left(\int_{(B_{6\overline{R}_{k}}\times\mathbb{R}^{d})\cup(\mathbb{R}^{d}\times B_{6\overline{R}_{k}})} d\pi_{k}\right)^{\frac{1}{2}} \left(\int_{(B_{6\overline{R}_{k}}\times\mathbb{R}^{d})\cup(\mathbb{R}^{d}\times B_{6\overline{R}_{k}})} |x-y|^{2}d\pi_{k}\right)^{\frac{1}{2}}
\lesssim \sqrt{\overline{E}_{k}} \cdot |B_{6\overline{R}_{k}}| \lesssim \sqrt{E_{k-1}} \cdot |B_{6\overline{R}_{k}}|,$$
(4.25)

where for the last inequality, one can argue as for the proof of (4.11).

STEP 2. Estimate (4.23) is obtained arguing as for (4.22).

STEP 3. We now turn to the proof of (4.24). On the one hand, this relies on the elementary

$$\int_0^\infty \left| I((1-t)x + ty| < R) - I(|(1-t)x + t(y+b_k)| < R) \right| dR$$

= $\left| |(1-t)x + t(y+b_k)| - |(1-t)x + ty| \right| \le t|b_k|,$

and on the other hand, on the fact that for fixed $t \in [0, 1]$ and $R \in (3\overline{R}_k, 4\overline{R}_k)$, the statement $(|(1-t)x+ty| < R \text{ or } |(1-t)x+t(y+b_k)| < R)$ implies |(1-t)x+ty| < R + o(R), since by (4.12) $|b_k|^2 \leq \beta(R) \ll R^2$, which in turn implies the statement $(|x| < 6\overline{R}_k \text{ or } |y| < 6\overline{R}_k)$ by (2.34). Then, we can argue as for (4.22).

We may derive Lemma 1.12 (which we now restate) from Lemma 4.1

Lemma 1.12. For every $k \in [1, K]$,

$$\left|\frac{1}{|B_{R_k}|} \int_{B_{R_k}} (\bar{j}_k + \nabla \Phi_{k-1}(0) - \bar{j}_{k-1}) \right| \lesssim \frac{\beta(R_k)}{R_k}.$$
(4.26)

Proof. Recall from Lemma 4.1 the abbreviation $b_{k-1} = \nabla \Phi_{k-1}(0)$. Using the definition (4.7) of j_{k-1} , the fact that the second marginal of π_{k-1} is the Lebesgue measure, (4.2), (4.11), and (4.12), it is enough to prove that (recall (4.18))

$$\begin{aligned} \left| \int_{0}^{1} \Big(\int \big(I(|(1-t)x+ty| < R_{k})(y-x) d\pi_{k} \\ + \int \big(I(|y| < R_{k})b_{k-1} - I(|(1-t)x+ty| < R_{k})(y-x) \big) d\pi_{k-1} \Big) dt \right| \\ \lesssim |b_{k-1}| \sqrt{E_{k-2}} |B_{R_{k}}|. \end{aligned}$$

By the recursive relation (4.5) this may be rearranged to

$$\begin{aligned} \left| \int_{0}^{1} \Big(\int \big(I(|(1-t)x+ty| < R_{k}) - I(|(1-t)x+t(y+b_{k})| < R_{k}) \big)(y-x) d\pi_{k} \right. \\ \left. - \int \big(I(|(1-t)x+ty| < R_{k}) - I(|y| < R_{k}) \big) b_{k-1} d\pi_{k-1} \Big) dt \right| \\ \lesssim |b_{k-1}| \sqrt{E_{k-2}} |B_{R_{k}}|. \end{aligned}$$

This is obtained using (4.21) for the first contribution and (4.19) for the second contribution. $\hfill \Box$

4.3 Flux of solutions to Poisson equations on concentric annuli

For R > 0 and μ a measure on \mathbb{R}^d , let v^R be defined (up to an additive constant) through

$$\Delta v^R = \mu - c \quad \text{in } B_R \qquad \text{and} \qquad \nu \cdot \nabla v^R = 0 \quad \text{on } \partial B_R. \tag{4.27}$$

The aim of this section is to prove the following summation formula (which is a restatement of Lemma 1.14):

Lemma 1.14. Let $R_0 > \cdots > R_k$ be a sequence of decreasing radii with $\mu(\partial B_{R_\ell}) = 0$ for every $\ell \in [1, k]$, then

$$\frac{1}{|B_{R_k}|} \int_{\partial B_{R_k}} x\nu \cdot \nabla v^{R_0} = \sum_{\ell=1}^k \frac{1}{|B_{R_\ell}|} \int_{\partial B_{R_\ell}} x\nu \cdot \nabla v^{R_{\ell-1}}.$$
 (4.28)

This is obtained through a representation formula for $\frac{1}{|B_r|} \int_{\partial B_r} x\nu \cdot \nabla v^R$ for every 0 < r < R. Concentrating for instance on the first component, we have

Lemma 4.2. For 0 < r < R, let ω_r^R be the (piecewise smooth) solution of

$$\begin{cases}
\Delta \omega_r^R = 0 & \text{in } B_r \cup (B_R \setminus \bar{B}_r), \\
[\omega_r^R] = \frac{x_1}{|B_r|}, \quad [\nu \cdot \nabla \omega_r^R] = 0 & \text{on } \partial B_r, \\
\nu \cdot \nabla \omega_r^R = 0 & \text{on } \partial B_R, \\
\omega_r^R = 0 & \text{in } B_R^c
\end{cases}$$
(4.29)

with [·] denoting the jump across ∂B_r (outside minus inside); normalized by requiring

$$\int_{B_R} \omega_r^R = 0. \tag{4.30}$$

Then, for every 0 < r < R with $\mu(\partial B_r) = \mu(\partial B_R) = 0$, we have the representation formula

$$\frac{1}{|B_r|} \int_{\partial B_r} x_1 \nu \cdot \nabla v^R = -\int_{B_R} \omega_r^R d\mu.$$
(4.31)

Moreover, for $R_0 > \cdots > R_k$ a sequence of decreasing radii, we have the telescoping formula

$$\omega_{R_k}^{R_0} = \sum_{\ell=1}^k \omega_{R_\ell}^{R_{\ell-1}}.$$
(4.32)

Finally, we have the explicit formula for $\nabla \omega_r^R$:

$$\nabla \omega_r^R(x) = \begin{cases} \frac{d-1}{\mathcal{H}^{d-1}(\partial B_1)} (\frac{1}{R^d} - \frac{1}{r^d}) & \text{for} & |x| < r \\ \frac{d-1}{\mathcal{H}^{d-1}(\partial B_1)} \frac{1}{R^d} + \frac{1}{\mathcal{H}^{d-1}(\partial B_1)} \frac{1}{|x|^d} (\text{id} - d\frac{x}{|x|} \otimes \frac{x}{|x|}) & \text{for} & r < |x| < R \\ 0 & \text{for} & |x| > R \end{cases} e_1, \quad (4.33)$$

where e_1 denotes the unit vector in the x_1 -direction and id denotes the identity matrix.

Proof of Lemma 1.14. Because of $v^{R_k} = v_k$, cf. (1.33) and (4.27) this is a direct consequence of (4.31) and (4.32).

Proof of Lemma 4.2. We start by arguing that there is an explicit representation for ω_r^R given by

$$\omega_r^R(x) = \left\{ \begin{array}{ll} \frac{d-1}{\mathcal{H}^{d-1}(\partial B_1)} (\frac{1}{R^d} - \frac{1}{r^d}) x_1 & \text{for} & |x| < r\\ \frac{d-1}{\mathcal{H}^{d-1}(\partial B_1)} \frac{x_1}{R^d} + \frac{1}{\mathcal{H}^{d-1}(\partial B_1)} \frac{x_1}{|x|^d} & \text{for} & r < |x| < R\\ 0 & \text{for} & |x| > R \end{array} \right\}.$$
(4.34)

This is easily seen to hold: The normalization (4.30) is satisfied (because the function is odd), the so defined function is piecewise harmonic (because the dipole $\frac{x_1}{|x|^d}$ is the ∂_1 -derivative of the fundamental solution), it satisfies the first jump condition at |x| = r (because of $\mathcal{H}^{d-1}(\partial B_1) = d|B_1|$), and has no jump in the normal component at |x| = r, R in view of formula (4.33) for $\nabla \omega_r^R$ (because of $\nu = \frac{x}{|x|}$).

We now give the argument for (4.31). By^{viii} Green's formula and (4.30) there holds

$$-\int_{B_R} \omega_r^R d\mu \stackrel{(4.27),(4.30)}{=} -\int_{B_r} \omega_r^R \Delta v^R - \int_{B_R \setminus \bar{B}_r} \omega_r^R \Delta v^R$$
$$= -\int_{B_r} v^R \Delta \omega_r^R - \int_{B_R \setminus \bar{B}_r} v^R \Delta \omega_r^R$$
$$+ \int_{\partial B_r} [\omega_r^R] \nu \cdot \nabla v^R - \int_{\partial B_r} v^R [\nu \cdot \nabla \omega_r^R]$$
$$- \int_{\partial B_R} \omega_r^R \nu \cdot \nabla v^R + \int_{\partial B_R} v^R \nu \cdot \nabla \omega_r^R$$
$$\stackrel{(4.27),(4.29)}{=} \frac{1}{|B_r|} \int_{\partial B_r} x_1 \nu \cdot \nabla v^R.$$

We finally prove the telescoping formula (4.32). To show this, it is convenient to split the functions into the affine part x_1 and the dipolar part $\frac{x_1}{|x|^d}$. The telescoping for

^{viii}Note that under our assumption of $\mu(\partial B_r) = \mu(\partial B_R) = 0$, the right-hand side is well-defined since μ does not charge the jump set of ω_r^R and the left-hand side is well-defined since the inner and outer normal distributional traces of ∇v^R on ∂B_r agree since $\nabla v^R \in L^p(B_R)$ for $1 \leq p < \frac{d}{d-1}$ by Lemma 2.5. Since by [18, Prop. 3.2] both sides are well approximated by mollification (on \mathbb{R}^d), it is sufficient to show (4.31) for smooth approximation of μ and thus v^R .

the dipolar part is obvious. The affine part can be written as

$$\frac{(d-1)x_1}{\mathcal{H}^{d-1}(\partial B_1)} \left(\frac{1}{R^d}I(|x| < R) - \frac{1}{r^d}I(|x| < r)\right)$$

and therefore is also telescoping.

4.4 Linearization on nearby scales

In this section we establish the main ingredient for the proof of Theorem 1.2, namely Lemma 1.13, a linearization result on the level of (Eulerian) flux. The main difference with Theorem 1.2 is that it will only deal with nearby scales whereby Theorem 1.2 bridges scales. Before restating the result we recall a bit of notation. For each $k \in [0, K]$, let u_k be the (distributional) solution to

$$\Delta u_k = \mu - 1 \quad \text{in } B_{R_k} \qquad \text{and} \qquad \nu \cdot \nabla u_k = \nu \cdot \overline{j}_k \quad \text{on } \partial B_{R_k} \tag{4.35}$$

and let v_k be the solution to the Poisson problem with homogeneous flux boundary data

$$\Delta v_k = \mu - 1 - c \quad \text{in } B_{R_k} \qquad \text{and} \qquad \nu \cdot \nabla v_k = 0 \quad \text{on } \partial B_{R_k}, \tag{4.36}$$

so that (up to additive constants)

$$u_k = v_k + \Phi_k. \tag{4.37}$$

Let η be a smooth and radial cutoff function as in (1.1), i.e.

$$\eta \in C_0^{\infty}(B_1)$$
 with $\int \eta = 1$, $\sup |\nabla^2 \eta| \lesssim 1$ and we set $\eta_R := \frac{1}{R^d} \eta\left(\frac{\cdot}{R}\right)$. (4.38)

Lemma 1.13. For $R \in [R_{k+1}, R_k]$, there holds

$$\left| \int \eta_R (\bar{j}_k - \nabla u_k) \right| \lesssim \frac{E_k}{R_k},\tag{4.39}$$

$$\frac{1}{|B_{R_{k+1}}|} \left| \int_{B_{R_{k+1}}} (\bar{j}_k - \nabla u_k) \right| \lesssim \frac{E_k}{R_k}.$$
(4.40)

To appreciate this result, note that the vector field

$$\sigma_k := \bar{j}_k - \nabla u_k \tag{4.41}$$

satisfies the homogeneous conditions

$$\nabla \cdot \sigma_k = 0$$
 in B_{R_k} and $\nu \cdot \sigma_k = 0$ on ∂B_{R_k} , (4.42)

cf. (4.8) and (4.35). In Step 3 of the proof of Lemma 1.13 we will establish that $\bar{j}_k \approx \mathrm{id} - \nabla \psi_k$ on average, where ψ_k is the Kantorovich potential. In particular, σ_k is weakly close to a gradient

$$\sigma_k \approx \nabla w_k$$
 on average, (4.43)

namely the gradient of

$$w_k(y) := \frac{1}{2}|y|^2 - \psi_k(y) - u_k(y).$$
(4.44)

Smallness of large-scale averages of σ_k will follow from the div-curl system (4.42) & (4.43) via a suitable representation in Steps 1 and 2 relating averages of σ_k with averages of $\sigma_k - \nabla w_k$ (it is for this representation that it is crucial that σ_k is divergence free and ∇w_k is a gradient field).

Proof of Lemma 1.13. For notational convenience, we can momentarily assume by scaling that $R_k = 1$, drop the index k and set $r := R_{k+1}$ (and therefore consider radii $R \in [r, 1]$).

Let us first recall that thanks to Lemma 4.1, r is chosen to be a good radius in the sense of $|\bar{j}|(\partial B_r) = 0$. Since Lemma 2.5 implies $\nabla u \in L^1(B_1)$ we also have $|\sigma|(\partial B_r) = 0$ (cf. (4.41)). We use $\nabla u \in L^1(B_1)$ once more together with the Lipschitz continuity of the Kantorovich potential ψ to arrive at (cf. (4.44))

$$\nabla w \in L^1(B_1). \tag{4.45}$$

STEP 1. We claim the representation formula of $\int \eta_R \sigma$ in terms of $\nabla w - \sigma$, restricting without loss of generality to the first component:

$$\int \eta_R \sigma_1 = \int_{B_1} (\eta_R e_1 - \nabla \omega_R) \cdot (\sigma - \nabla w), \qquad (4.46)$$

where ω_R is a solution of (compare to (2.16))

$$\Delta \omega_R = \partial_1 \eta_R \quad \text{in } B_1 \qquad \text{and} \qquad \nu \cdot \nabla \omega_R = 0 \quad \text{on } \partial B_1. \tag{4.47}$$

Indeed, it follows that (the smooth) $\eta_R e_1 - \nabla \omega_R$ is divergence-free on B_1 with vanishing flux boundary data, so that the contribution of ∇w on the right-hand side of (4.46) vanishes. The contribution $\int_{B_1} \nabla \omega_R \cdot \sigma$ vanishes because of (4.42).

STEP 2. We claim the representation formula of $\frac{1}{|B_r|} \int_{B_r} \sigma$ in terms of $\nabla w - \sigma$:

$$\frac{1}{|B_r|} \int_{B_r} \sigma
= \frac{d-1}{\mathcal{H}^{d-1}(\partial B_1)} \left(1 - \frac{1}{r^d}\right) \int_{B_r} (\nabla w - \sigma)
+ \frac{1}{\mathcal{H}^{d-1}(\partial B_1)} \int_{B_1 \setminus \bar{B}_r} \left((d-1)\mathrm{id} + \frac{1}{|x|^d} \left(\mathrm{id} - d\frac{x}{|x|} \otimes \frac{x}{|x|}\right)\right) (\nabla w - \sigma). \quad (4.48)$$

Indeed, in view of the formula (4.33) equation (4.48) assumes the form^{ix}

$$\frac{1}{|B_r|} \int_{B_r} \sigma_1 = \int_{B_1} \nabla \omega_r^1 \cdot (\nabla w - \sigma).$$
(4.49)

^{ix}Note that this expression is well-defined since the measure σ does not "charge" ∂B_r , the only place where $\nabla \omega_r^1$ is discontinuous, cf. beginning of this proof.

By (4.42) and the divergence theorem (recall (1.38)) $\frac{1}{|B_r|} \int_{B_r} \sigma_1 = \frac{1}{|B_r|} \int_{\partial B_r} x_1 \nu \cdot \sigma$, so that by the jump condition in (4.29) we may write

$$\frac{1}{|B_r|} \int_{B_r} \sigma_1 = \int_{\partial B_r} [\omega_r^1] \nu \cdot \sigma.$$

Recall that $[\omega_r^1]$ denotes the jump across ∂B_r calculated as outside minus inside. By (4.42) and (4.29) (and since inner and outer distributional normal traces of σ agree in view of (4.42)) we then obtain^x

$$\begin{aligned} \frac{1}{|B_r|} \int_{B_r} \sigma_1 &= -\int_{B_r} \sigma \cdot \nabla \omega_r^1 - \int_{B_1 \setminus \bar{B}_r} \sigma \cdot \nabla \omega_r^1 \\ &= \int_{B_r} (\nabla w - \sigma) \cdot \nabla \omega_r^1 + \int_{B_1 \setminus \bar{B}_r} (\nabla w - \sigma) \cdot \nabla \omega_r^1 \\ &- \left(\int_{B_r} \nabla w \cdot \nabla \omega_r^1 + \int_{B_1 \setminus \bar{B}_r} \nabla w \cdot \nabla \omega_r^1 \right). \end{aligned}$$

The term in the parentheses vanishes since $\nabla \omega_r^1$ is weakly divergence-free in B_1 with vanishing normal component on ∂B_1 , cf. (4.29). This proves (4.49).

STEP 3. We establish (4.43) in the following sense

$$\left| \int_{B_1} \xi \cdot (\nabla w - \sigma) \right| \lesssim \left(\sup |\nabla \xi| + \sup |\xi| \right) \int_{(B_6 \times \mathbb{R}^d) \cup (\mathbb{R}^d \times B_6)} |x - y|^2 d\pi \qquad (4.50)$$

for any vector fields $\xi \in C_0^{\infty}(\mathbb{R}^d)^d$, and the same estimate with B_1 replaced by B_r . Indeed, we first note that by definition (4.41) and (4.44) of σ and w we have

$$\nabla w - \sigma = \mathrm{id} - \nabla \psi - \overline{j}.$$

Since^{xi} π is supported on the graph $(\partial \psi(y), y)$ of the subgradient $\partial \psi$ of a convex function ψ , and since the *y*-marginal of π is given by the Lebesgue measure dy, we have by the almost-everywhere differentiability of ψ

$$\int \zeta d\pi = \int \zeta (\nabla \psi(y), y) dy$$

for any test function ζ . Hence we have by definition (2.21) of $\overline{j} = \int_0^1 j_t dt$

$$\int_{B_1} \xi(y) \cdot (y - \nabla \psi(y)) dy - \int_{B_1} \xi \cdot d\bar{j}$$

= $\int_0^1 \int (I(B_1)\xi)(y) - (I(B_1)\xi)((1-t)x + ty)) \cdot (y - x) d\pi dt$

^xNote that this holds for any function w that is smooth on the closure \bar{B}_1 ; our w can be approximated by such functions in the strong L^1 -topology on the level of the gradients, cf. (4.45), which is sufficient to pass to the limit in the representation formula, since $\nabla \omega_r^1$ is in L^∞ .

^{xi}Apart from the L^{∞} estimate this is the only place where we use that π is an optimal transport plan.

Hence the desired estimate splits into the obvious

$$\left| \int_0^1 \int I(|y| \le 1) \left(\xi(y) - \xi((1-t)x + ty) \right) \cdot (y-x) d\pi dt \right|$$
$$\le \frac{1}{2} \sup |\nabla \xi| \int_{\mathbb{R}^d \times B_1} |x-y|^2 d\pi$$

and into

$$\int_0^1 \int |I(|y| \le 1) - I(|(1-t)x + ty| \le 1) ||x - y| d\pi dt \lesssim \int_{(B_6 \times \mathbb{R}^d) \cup (\mathbb{R}^d \times B_6)} |x - y|^2 d\pi,$$

for which we need that $R_k = 1$ is a good radius in the sense of (4.20), cf. Lemma 4.1. STEP 4. Proof of (4.39). In view of the representation (4.46), we need to apply (4.50)to $\xi = \eta_R e_1 - \nabla \omega_R$. It follows from (4.47) that $\nabla \omega_R$ is of the same (scaling) form as η_R , cf. (4.38), namely $\nabla \omega_R = \frac{1}{R^d} \nabla \omega(\frac{1}{R})$ for some $\omega \in C^{\infty}(\bar{B}_1)$, which we may extend to an $\omega \in C_0^{\infty}(\mathbb{R}^d)$. In particular, we have

$$\sup |\nabla \xi| + \sup |\xi| \lesssim \frac{1}{R^{d+1}} + \frac{1}{R^d} \lesssim 1,$$

where we used closeness of scales in form of $R \ge r \gtrsim 1$, cf. (4.4). Hence (4.39) follows from (4.50).

STEP 5. Proof of (4.40). We recall (4.48) and apply first (4.50) with ξ a constant unit vector e and $R_k = 1$ replaced by r. Since $r \gtrsim R$, cf. (4.4), we obtain

$$\left| \left(1 - \frac{1}{r^d} \right) \int_{B_r} (\nabla w - \sigma) \right| \lesssim \int_{(B_{6r} \times \mathbb{R}^d) \cup (\mathbb{R}^d \times B_{6r})} |x - y|^2 d\pi.$$

We now turn to the second contribution to (4.48). Let $\xi \in C^{\infty}(B_1 \setminus \overline{B}_r)$. Appealing to (4.50) for both $R_k = 1$ and $r \sim 1$, and to a Lipschitz extension of ξ from $B_1 \setminus \overline{B}_r$ to B_1 that preserves the $(\sup |\nabla \xi| + \sup |\xi|)$ -norm, we obtain

$$\left| \int_{B_1 \setminus \bar{B}_r} \xi \cdot (\nabla w - \sigma) \right| \lesssim \left(\sup_{B_1 \setminus \bar{B}_r} |\nabla \xi| + \sup_{B_1 \setminus \bar{B}_r} |\xi| \right) \int_{(B_6 \times \mathbb{R}^d) \cup (\mathbb{R}^d \times B_6)} |x - y|^2 d\pi,$$

which we apply to $\xi := \frac{1}{\mathcal{H}^{d-1}(\partial B_1)} \left((d-1)\mathrm{id} + \frac{1}{|x|^d} (\mathrm{id} - d\frac{x}{|x|} \otimes \frac{x}{|x|}) \right) e$. Since, using again $r \gtrsim 1$, we have $\sup_{B_1 \setminus \bar{B}_r} |\nabla \xi| + \sup_{B_1 \setminus \bar{B}_r} |\xi| \lesssim 1$, and thus

$$\begin{aligned} \left| \int_{B_1 \setminus \bar{B}_r} \frac{1}{\mathcal{H}^{d-1}(\partial B_1)} \left((d-1) \mathrm{id} + \frac{1}{|x|^d} (\mathrm{id} - d\frac{x}{|x|} \otimes \frac{x}{|x|}) \right) \cdot (\nabla w - \sigma) \right| \\ \lesssim \int_{(B_6 \times \mathbb{R}^d) \cup (\mathbb{R}^d \times B_6)} |x - y|^2 d\pi, \end{aligned}$$
Ind the desired estimate follows.

and the desired estimate follows.

Let us recall that from Lemma 1.12 and Lemma 1.13, we derived in the introduction Lemma 1.11, that is:

Lemma 1.11. For every $k \in [1, K - 1]$,

$$\left| \nabla \Phi_k(0) - \frac{1}{|B_{R_k}|} \int_{\partial B_{R_k}} x\nu \cdot \nabla v_{k-1} \right| \lesssim \frac{\beta(R_k)}{R_k}.$$
(4.51)

4.5 Representation of the cumulative shift

In this section, we establish the last ingredient to the proof of Theorem 1.2, a crucial representation for the cumulative shift that links it to the flux of the Poisson equation, i.e. Proposition 1.10, which we now restate. Recall the definition (4.6) of Φ_k and (4.35) of u_k .

Proposition 1.10. For every $k \in [0, K-1]$ and $R \in [R_{k+1}, R_k]$, we have the two estimates on the cumulative flux

$$\left|\sum_{\ell=0}^{k} \nabla \Phi_{\ell}(0) - \frac{1}{|B_{R_{k}}|} \int_{\partial B_{R_{k}}} x\nu \cdot \nabla u_{0}\right| \lesssim \frac{\beta(R_{k})}{R_{k}}$$
(4.52)

and

$$\left|\sum_{\ell=0}^{k-1} \nabla \Phi_{\ell}(0) + \int \eta_R \nabla u_k - \int \eta_R \nabla u_0 \right| \lesssim \frac{\beta(R_k)}{R_k}.$$
(4.53)

Proof. We start with the proof of (4.52) and first point out that from (4.28) (and the fact that (4.27) and (4.36) are the same boundary problem and thus $v_k = v^{R_k}$),

$$\frac{1}{|B_{R_k}|} \int_{\partial B_{R_k}} x\nu \cdot \nabla v_0 = \sum_{\ell=1}^k \frac{1}{|B_{R_\ell}|} \int_{\partial B_{R_\ell}} x\nu \cdot \nabla v_{\ell-1}.$$

Therefore, using that $u_0 = v_0 + \Phi_0$ (recall (4.37)) and the divergence theorem (cf. (1.38)) we have

$$\nabla \Phi_0(0) + \sum_{\ell=1}^k \frac{1}{|B_{R_\ell}|} \int_{\partial B_{R_\ell}} x\nu \cdot \nabla v_{\ell-1} = \frac{1}{|B_{R_k}|} \int_{\partial B_{R_k}} x\nu \cdot \nabla u_0.$$

We conclude from Lemma 1.11 that

$$\begin{split} \left| \sum_{\ell=0}^{k} \nabla \Phi_{\ell}(0) - \frac{1}{|B_{R_{k}}|} \int_{\partial B_{R_{k}}} x\nu \cdot \nabla u_{0} \right| &= \left| \sum_{\ell=1}^{k} \left(\nabla \Phi_{\ell}(0) - \frac{1}{|B_{R_{\ell}}|} \int_{\partial B_{R_{\ell}}} x\nu \cdot \nabla v_{\ell-1} \right) \right| \\ \stackrel{(4.51)}{\lesssim} \sum_{\ell=1}^{k} \frac{\beta(R_{\ell})}{R_{\ell}} \stackrel{(4.1)}{\lesssim} \frac{\beta(R_{k})}{R_{k}}, \end{split}$$

which is (4.52).

From (4.52), estimate (4.53) follows via the identity

$$\nabla \Phi_k(0) - \frac{1}{|B_{R_k}|} \int_{\partial B_{R_k}} x\nu \cdot \nabla u_0 = \int \eta_R \nabla u_k - \int \eta_R \nabla u_0$$

for $R \in [R_{k+1}, R_k]$. Notice that since $\nabla u_k = \nabla v_k + \nabla \Phi_k$ (recall (4.37)) and by the mean-value property for the harmonic $\nabla \Phi_k$ in form of $\int \eta_R \nabla \Phi_k = \nabla \Phi_k(0)$, cf. the normalization in (4.38), this identity reduces to

$$-\frac{1}{|B_{R_k}|}\int_{\partial B_{R_k}}x\nu\cdot\nabla u_0 = \int \eta_R \nabla v_k - \int \eta_R \nabla u_0.$$

By the boundary condition $\nu \cdot \nabla v_k = 0$ on ∂B_{R_k} (cf. (4.36)) the last statement takes the form

$$\frac{1}{|B_{R_k}|} \int_{\partial B_{R_k}} x\nu \cdot \nabla(v_k - u_0) = \int \eta_R \nabla(v_k - u_0)$$

Since $\nabla(v_k - u_0)$ is harmonic in B_{R_k} , cf. (4.36) & (4.35), the latter holds by the divergence theorem (see (1.38)) and the mean-value property in form of

$$\int \eta_R \nabla(v_k - u_0) = \frac{1}{|B_{R_k}|} \int_{B_{R_k}} \nabla(v_k - u_0).$$

Let us close this section by estimating the distance between spherical and radial averages of ∇u . This implies that when identifying the cumulated shift, one can use either of them.

Lemma 4.3. For every $k \in [0, K-1]$ and $R \in [R_{k+1}, R_k]$,

$$\left| \int \eta_R \nabla u_0 - \frac{1}{|B_{R_k}|} \int_{\partial B_{R_k}} x\nu \cdot \nabla u_0 \right|^2 \lesssim \beta(R).$$
(4.54)

Proof. By (4.10), it is enough to prove that

$$\left|\int \eta_R \partial_1 u_0 - \frac{1}{|B_{R_k}|} \int_{\partial B_{R_k}} x_1 \nu \cdot \nabla u_0\right|^2 \lesssim \frac{1}{|B_{R_k}|} W_{B_{R_k}}^2(\mu, \kappa).$$
(4.55)

By scaling we may assume that $R_k = 1$. The argument is somewhat reminiscent of the one leading to Lemma 4.2. We claim that there exists $\omega \in C^{\infty}(\overline{B}_1)$ with $\sup_{B_1} |\nabla \omega| \leq 1$ such that for $\zeta \in C_c^{\infty}(\mathbb{R}^d)$,

$$\int \eta_R \partial_1 \zeta - \frac{1}{|B_1|} \int_{\partial B_1} x_1 \nu \cdot \nabla \zeta = \int_{B_1} \omega \Delta \zeta.$$
(4.56)

Then, testing this equation with $\zeta = u_0$ (thanks to a simple approximation argument) and observing that $\int_{B_1} \omega = 0$ (choosing $\zeta = |x|^2$), we would obtain (4.55) from

$$\left|\int_{B_1} \omega d(\mu - \kappa)\right|^2 \lesssim W_{B_1}^2(\mu, \kappa).$$

Let $\hat{\omega}$ be a solution of

$$\Delta \hat{\omega} = -\eta_R - \frac{d-1}{|B_1|} \text{ in } B_1 \qquad \text{and} \qquad \nu \cdot \nabla \hat{\omega} = -\frac{1}{|B_1|} \text{ on } \partial B_1,$$

which is solvable since $\int \eta_R = 1$ and $\mathcal{H}^{d-1}(\partial B_1) = d|B_1|$. Since η_R is radially symmetric so is $\hat{\omega}$ and it is readily checked that $\omega := \partial_1 \hat{\omega} = \frac{d\hat{\omega}}{dr}(r)\frac{x_1}{r}$ solves

$$\Delta \omega = -\partial_1 \eta_R$$
 in B_1 and $\nu \cdot \nabla \omega = 0$, $\omega = -\frac{x_1}{|B_1|}$ on ∂B_1

which is equivalent to (4.56). Finally since $R \sim 1$ we have $\sup_{B_1} |\nabla \omega| \leq 1$.

4.6 Proof of Theorem 1.2

We start this section with a technical lemma that we will need for the proof of Theorem 1.2.

Lemma 4.4. For every $k \in [0, K-1]$ and every $R \in [R_{k+1}, R_k]$, there holds

$$\left| \int \eta_R \bar{j}_k - \int \eta_R(x)(y-x) d\pi_k \right| \lesssim \frac{E_k}{R_k},\tag{4.57}$$

$$\left| \int \eta_R(x) d\pi - 1 \right| \lesssim \frac{\sqrt{E_k}}{R_k} \ll 1, \tag{4.58}$$

$$\left| \int \eta_R \nabla u_k \right| \lesssim \sqrt{E_k}.$$
(4.59)

Proof. We start with (4.57) and note that by definition (4.7) of \overline{j} , the left-hand side can be written as

$$\int_0^1 \int (\eta_R((1-t)x+ty) - \eta_R(x))(y-x)d\pi_k dt$$

= $\int_0^1 \int_0^t \int \nabla \eta_R((1-s)x+sy) \cdot (y-x)^2 d\pi_k ds dt$

and thus

$$\begin{split} \left| \int \eta_{R} \bar{j}_{k} - \int \eta_{R}(x)(y-x) d\pi_{k} \right| \\ &\leq \frac{1}{2} \sup |\nabla \eta_{R}| \int_{0}^{1} \int I(|(1-t)x+ty| < R)|y-x|^{2} d\pi_{k} dt \\ &\stackrel{(4.38)\&(2.34)}{\lesssim} \frac{1}{R^{d+1}} \int_{(B_{3R} \times \mathbb{R}^{d}) \cup (\mathbb{R}^{d} \times B_{3R})} |x-y|^{2} d\pi_{k}. \end{split}$$

Combining this with $R \sim R_k$ (cf. (4.11)), we obtain (4.57).

We turn to (4.58) and reformulate the left-hand side: Clearly, since the *x*-component of the transference plan is not affected by the shift (4.5), we may replace π by π_k ; the *y*-marginal of π_k is the Lebesgue measure and by the normalization in (4.38) we have $1 = \int \eta_R(y) d\pi_k$, so that as above

$$\left| \int \eta_R(x) d\pi - 1 \right| \le \frac{1}{2} \sup |\nabla \eta_R| \int_0^1 \int I(|(1-t)x + ty| < R) |y - x| d\pi_k dt$$
$$\lesssim \frac{1}{R^{d+1}} \int_{(B_{3R} \times \mathbb{R}^d) \cup (\mathbb{R}^d \times B_{3R})} |x - y| d\pi_k.$$

In view of $R \sim R_k$ it is sufficient to show the estimate

$$\frac{1}{R_k^d} \int_{(B_{3R_k} \times \mathbb{R}^d) \cup (\mathbb{R}^d \times B_{3R_k})} |x - y| d\pi_k \lesssim \sqrt{E_k}.$$
(4.60)

which follows from the Cauchy-Schwarz inequality and (2.36).

We finally turn to (4.59) and start by applying (4.39), yielding

$$\left| \int \eta_R(\bar{j}_k - \nabla u_k) \right| \lesssim \frac{E_k}{R_k}.$$
(4.61)

Noting that $\frac{E_k}{R_k} \ll \sqrt{E_k}$ thanks to (4.11) and (4.3), it is enough to establish (4.59) with ∇u_k replaced by \bar{j}_k . We observe that by definition (4.7) we have

$$\left| \int \eta_R \bar{j}_k \right| = \left| \int_0^1 \int \eta_R ((1-t)x + ty)(y-x) d\pi_k dt \right|$$

$$\stackrel{(4.38)}{\lesssim} \int I(|(1-t)x + ty| < R)|x-y| d\pi_k,$$

so that the argument continuous as for (4.58).

Now we may prove Theorem 1.2 which we restate and reformulate here for the reader's convenience.

Theorem 1.2. Let

$$h_R := \int \eta_R \nabla u_0.$$

Then, for every $R \in [R_K, R_0]$,

$$\left|\int \eta_R(x)(y-x-h_R)d\pi\right| + \left|\int \eta_R(y-h_R)(y-x-h_R)d\pi\right| \lesssim \frac{\beta(R)}{R}$$
(4.62)

and

$$\sup\left\{ |y - x - h_R| : (x, y) \in \operatorname{Spt} \pi \cap [(B_R \times \mathbb{R}^d) \cup (\mathbb{R}^d \times B_R(h_R))] \right\} \\ \lesssim R\left(\frac{\beta(R)}{R^2}\right)^{\frac{1}{d+2}}.$$
 (4.63)

Proof. STEP 1. We actually start with the proof of (4.63). We claim that

$$\frac{1}{|B_{2R}|} \int_{(B_{2R} \times \mathbb{R}^d) \cup (\mathbb{R}^d \times B_{2R}(h_R))} |x - y + h_R|^2 d\pi \lesssim \beta(R).$$
(4.64)

Combining this with the L^{∞} bound (2.33) applied to $\tilde{\pi} = (\mathrm{id}, \mathrm{id} - h_R) \# \pi$ would yield (4.63).

Let $k \in [0, K - 1]$ be such that $R \in [R_{k+1}, R_k]$. Undoing the iterative shift (4.5), estimate (4.11) takes the form

$$\frac{1}{|B_{6R_k}|} \int_{(B_{6R_k} \times \mathbb{R}^d) \cup (\mathbb{R}^d \times B_{6R_k}(\tilde{h}_k))} |x - y + \tilde{h}_k|^2 d\pi \lesssim \beta(R_k)$$
(4.65)

with shift $\tilde{h}_k := \sum_{\ell=0}^k \nabla \Phi_\ell(0)$. By (4.52), (4.54) (and (4.1)), we have

$$|\tilde{h}_k - h_R| \lesssim \frac{\beta(R_k)}{R_k} + \beta^{\frac{1}{2}}(R) \lesssim \beta^{\frac{1}{2}}(R).$$
 (4.66)

Because $\beta(R) \ll R^2$ (cf. (4.3)) this in particular implies that $B_{2R}(h_R) \subset B_{6R_k}(\tilde{h}_k)$. We may thus estimate

$$\begin{aligned} \frac{1}{|B_{2R}|} \int_{(B_{2R} \times \mathbb{R}^d) \cup (\mathbb{R}^d \times B_{2R}(h_R))} |x - y + h_R|^2 d\pi \\ &\lesssim \frac{1}{|B_{2R}|} \int_{(B_{2R} \times \mathbb{R}^d) \cup (\mathbb{R}^d \times B_{2R}(h_R))} (|x - y + \tilde{h}_k|^2 + |h_R - \tilde{h}_k|^2) d\pi \\ &\stackrel{(4.66)}{\lesssim} \frac{1}{|B_{6R_k}|} \int_{(B_{6R_k} \times \mathbb{R}^d) \cup (\mathbb{R}^d \times B_{6R_k}(\tilde{h}_k))} |x - y + \tilde{h}_k|^2 d\pi \\ &\quad + \left(\frac{1}{|B_{2R}|} \int_{(B_{2R} \times \mathbb{R}^d) \cup (\mathbb{R}^d \times B_{2R}(h_R))} d\pi\right) \beta(R) \\ &\stackrel{(4.65)\&(2.36)}{\lesssim} \beta(R). \end{aligned}$$

This proves (4.64).

STEP 2. We now turn to the proof of (4.62). Let again $k \in [0, K-1]$ be such that $R \in [R_{k+1}, R_k]$. Writing

$$\int \eta_R(x)(y-x)d\pi_k - \int \eta_R \nabla u_k = \int \eta_R(x)(y-x)d\pi_k - \int \eta_R \bar{j}_k + \int \eta_R(\nabla u_k - \bar{j}_k)$$

and evoking (4.57) of Lemma 4.4 and (4.39), we obtain

$$\left|\int \eta_R(x)(y-x)d\pi_k - \int \eta_R \nabla u_k\right| \lesssim \frac{E_k}{R_k}.$$

Appealing to the iterative definition (4.5) of π_k this is equivalent to

$$\left|\int \eta_R(x) \left(y - x - \sum_{\ell=0}^{k-1} \nabla \Phi_\ell(0)\right) d\pi - \int \eta_R \nabla u_k\right| \lesssim \frac{E_k}{R_k}$$

We now use (4.58) & (4.59) of Lemma 4.4 in the form of

$$\left|\int \eta_R \nabla u_k - \int \eta_R(x) \left(\int \eta_R \nabla u_k\right) d\pi\right| \lesssim \frac{E_k}{R_k}$$

to reformulate this as

$$\left| \int \eta_R(x) \left(y - x \right) d\pi - \left(\int \eta_R(x) d\pi \right) \left(\sum_{\ell=0}^{k-1} \nabla \Phi_\ell(0) + \int \eta_R \nabla u_k \right) \right| \lesssim \frac{E_k}{R_k}.$$
(4.67)

By (4.53), (4.11) and the monotonicity of $\frac{\beta(R)}{R}$ we get the first part of (4.62),

$$\left|\int \eta_R(x)(y-x-h_R)d\pi\right| \lesssim \frac{\beta(R)}{R}$$

By (4.38),

$$\begin{split} \left| \int (\eta_R(x) - \eta_R(y - h_R))(y - x - h_R)d\pi \right| \\ \lesssim \frac{1}{R^{d+1}} \int_{(B_R \times \mathbb{R}^d) \cup (\mathbb{R}^d \times B_R(h_R))} |x - y + h_R|^2 d\pi, \end{split}$$

and thus the second part of (4.62) follows from (4.64).

We finally derive Corollary 1.1, which we recall for the reader's convenience, from Theorem 1.2.

Corollary 1.1. Let μ be such that for some $0 \leq \alpha < 1$, and some $\overline{R} \gg 1$, there holds

$$\frac{1}{|B_R|} W_{B_R}^2(\mu, \kappa) \le CR^{\alpha} \qquad \forall R \in [1, \overline{R}].$$
(4.68)

Then, assuming for simplicity that $\mu(B_{\overline{R}}) = |B_{\overline{R}}|$, if π is the optimal coupling for $W_{B_{\overline{R}}}(\mu, 1)$, for every $\overline{R} \ge R \gtrsim 1$,

$$\left| \int \eta_R(x)(y-x-h_R)d\pi \right| \lesssim \frac{1}{R^{1-\alpha}},\tag{4.69}$$

where for R > 0, $h_R = \int \eta_R \nabla u$ with u the up to an additive constant unique (distributional) solution of the Poisson equation

$$\Delta u = \mu - 1 \quad in \ B_{\overline{R}} \qquad and \qquad \nu \cdot \nabla u = 0 \quad on \ \partial B_{\overline{R}}.$$

Proof. The statement follows directly from Theorem 1.2 provided we may choose $R_0 = \overline{R}$. To prove this, notice that on the one hand $\operatorname{Spt} \pi \subset B_{\overline{R}} \times B_{\overline{R}}$ implies

$$\frac{1}{|B_{6\overline{R}}|}\int_{(B_{6\overline{R}}\times\mathbb{R}^d)\cup(\mathbb{R}^d\times B_{6\overline{R}})}|x-y|^2d\pi\leq \frac{1}{|B_{\overline{R}}|}\int_{(B_{\overline{R}}\times\mathbb{R}^d)\cup(\mathbb{R}^d\times B_{\overline{R}})}|x-y|^2d\pi,$$

and thus $R_0 = \overline{R}$ and $\Phi_0 = 0$ satisfy the conclusions (4.11) and (4.12) of the Campanato iteration. On the other hand, R_0 is a good radius in the sense of Lemma 4.1 (since having no transport across ∂B_{R_0} , the left-hand sides of (4.19) and (4.20) are both equal to zero). Therefore $R_0 = \overline{R}$ is indeed admissible.

References

- M. Ajtai, J. Komlós, and G. Tusnády, On optimal matchings., Combinatorica 4 (1984), 259–264.
- [2] L. Ambrosio and A. Figalli, On the regularity of the pressure field of Brenier's weak solutions to incompressible Euler equations, Calc. Var. Partial Differential Equations **31** (2008), no. 4, 497–509.
- [3] L. Ambrosio, N. Fusco, and D. Pallara, Functions of bounded variation and free discontinuity problems, Oxford Mathematical Monographs, The Clarendon Press, Oxford University Press, New York, 2000.
- [4] L. Ambrosio, N. Gigli, and G. Savaré, Gradient flows in metric spaces and in the space of probability measures, second ed., Lectures in Mathematics ETH Zürich, Birkhäuser Verlag, Basel, 2008.
- [5] L. Ambrosio, F. Glaudo, and D. Trevisan, On the optimal map in the 2dimensional random matching problem, Discrete Contin. Dyn. Syst. 39 (2019), no. 12, 7291–7308.
- [6] L. Ambrosio, F. Stra, and D. Trevisan, A PDE approach to a 2-dimensional matching problem, Probab. Theory Relat. Fields 173 (2019), no. 1-2, 433–477.
- [7] S. Armstrong, S. J. Ferguson, and T. Kuusi, Homogenization, linearization, and large-scale regularity for nonlinear elliptic equations, Communications on Pure and Applied Mathematics (2020).
- [8] S. Armstrong, T. Kuusi, and J.-C. Mourrat, *Quantitative stochastic homog*enization and large-scale regularity, Grundlehren der Mathematischen Wissenschaften, vol. 352, Springer, Cham, 2019.
- [9] S. Armstrong and C. K. Smart, Quantitative stochastic homogenization of convex integral functionals, Ann. Sci. Éc. Norm. Supér. (4) 49 (2016), no. 2, 423–481.
- [10] M. Avellaneda and F.-H. Lin, Compactness methods in the theory of homogenization, Comm. Pure Appl. Math. 40 (1987), no. 6, 803–847.
- [11] F. Barthe and C. Bordenave, Combinatorial optimization over two random point sets., Séminaire de probabilités XLV, Cham: Springer, 2013, pp. 483–535.
- [12] R. J. Berman, Convergence rates for discretized monge-ampère equations and quantitative stability of optimal transport, arXiv:1803.00785 (2018).
- [13] Y. Brenier, Minimal geodesics on groups of volume-preserving maps and generalized solutions of the Euler equations, Comm. Pure Appl. Math. 52 (1999), no. 4, 411-452.
- [14] Y. Brenier and G. Loeper, A geometric approximation to the Euler equations: the Vlasov-Monge-Ampère system, Geom. Funct. Anal. 14 (2004), no. 6, 1182– 1218.
- [15] L. A. Caffarelli, Some regularity properties of solutions of Monge Ampère equation, Comm. Pure Appl. Math. 44 (1991), no. 8-9, 965–969.

- [16] _____, The regularity of mappings with a convex potential, J. Amer. Math. Soc. 5 (1992), no. 1, 99–104.
- [17] S. Caracciolo, C. Lucibello, G. Parisi, and G. Sicuro, Scaling hypothesis for the euclidean bipartite matching problem, Physical Review E 90 (2014), no. 1.
- [18] G.-Q. Chen and H. Frid, On the theory of divergence-measure fields and its applications., Bol. Soc. Bras. Mat., Nova Sér. 32 (2001), no. 3, 401–433.
- [19] G.-Q. Chen and H. Frid, Extended divergence-measure fields and the Euler equations for gas dynamics, Comm. Math. Phys. 236 (2003), no. 2, 251–280.
- [20] G. De Philippis and A. Figalli, Partial regularity for optimal transport maps, Publ. Math. Inst. Hautes Études Sci. 121 (2015), 81–112.
- [21] L. Dupaigne, Stable solutions of elliptic partial differential equations, Chapman & Hall/CRC Monographs and Surveys in Pure and Applied Mathematics, vol. 143, Chapman & Hall/CRC, Boca Raton, FL, 2011.
- [22] A. Figalli and Y.-H. Kim, Partial regularity of Brenier solutions of the Monge-Ampère equation, Discrete Contin. Dyn. Syst. 28 (2010), no. 2, 559–565.
- [23] J. Fischer and S. Neukamm, Optimal homogenization rates in stochastic homogenization of nonlinear uniformly elliptic equations and systems, arXiv:1908.02273 (2019).
- [24] A. Gloria, S. Neukamm, and F. Otto, A regularity theory for random elliptic operators, ArXiv e-prints (2014).
- [25] M. Goldman, M. Huesmann, and F. Otto, A large-scale regularity theory for the Monge-Ampere equation with rough data and application to the optimal matching problem, arXiv:1808.09250 (2018).
- [26] M. Goldman and F. Otto, A variational proof of partial regularity for optimal transportation maps, arXiv:1704.05339 (2017).
- [27] M. Huesmann and K.-T. Sturm, Optimal transport from Lebesgue to Poisson, Ann. Probab. 41 (2013), no. 4, 2426–2478.
- [28] M. Ledoux, On optimal matching of Gaussian samples, Zap. Nauchn. Sem. S.-Peterburg. Otdel. Mat. Inst. Steklov. (POMI) 457 (2017), no. Veroyatnost' i Statistika. 25, 226–264.
- [29] _____, On optimal matching of Gaussian samples II, preprint (2018).
- [30] Q. Mérigot, A. Delalande, and F. Chazal, Quantitative stability of optimal transport maps and linearization of the 2-wasserstein space, arXiv:1910.05954 (2019).
- [31] F. Santambrogio, Optimal transport for applied mathematicians, Progress in Nonlinear Differential Equations and their Applications, vol. 87, Birkhäuser/Springer, Cham, 2015, Calculus of variations, PDEs, and modeling.
- [32] _____, Regularity via duality in calculus of variations and degenerate elliptic PDEs, J. Math. Anal. Appl. **457** (2018), no. 2, 1649–1674.

- [33] M. Talagrand, Upper and lower bounds for stochastic processes: modern methods and classical problems, vol. 60, Springer Science & Business Media, 2014.
- [34] G. M. Troianiello, Elliptic differential equations and obstacle problems, The University Series in Mathematics, Plenum Press, New York, 1987.
- [35] C. Villani, *Topics in optimal transportation*, Graduate Studies in Mathematics, vol. 58, American Mathematical Society, Providence, RI, 2003.
- [36] _____, Optimal transport: old and new, Grundlehren der Mathematischen Wissenschaften, vol. 338, Springer-Verlag, Berlin, 2009.