

Investigation of Thermoacoustic Oscillations in a Trapped Vortex Combustor

Pradip Xavier, Alexis Vandel, G. Godard, Bruno Renou, Gilles Cabot, Frederic Grisch, Mourad Boukhalfa, Michel Cazalens

▶ To cite this version:

Pradip Xavier, Alexis Vandel, G. Godard, Bruno Renou, Gilles Cabot, et al.. Investigation of Thermoacoustic Oscillations in a Trapped Vortex Combustor. 7th European Combustion Meeting, Mar 2015, Budapest, Hungary. hal-02129415

HAL Id: hal-02129415

https://hal.science/hal-02129415

Submitted on 5 Aug 2023

HAL is a multi-disciplinary open access archive for the deposit and dissemination of scientific research documents, whether they are published or not. The documents may come from teaching and research institutions in France or abroad, or from public or private research centers.

L'archive ouverte pluridisciplinaire **HAL**, est destinée au dépôt et à la diffusion de documents scientifiques de niveau recherche, publiés ou non, émanant des établissements d'enseignement et de recherche français ou étrangers, des laboratoires publics ou privés.

INVESTIGATION OF THERMO-ACOUSTIC OSCILLATIONS IN A TRAPPED VORTEX MODEL COMBUSTOR

P. Xavier¹, A. Vandel¹, G. Godard¹, B. Renou¹, G. Cabot¹, F. Grisch¹, M.A. Boukhalfa¹, M. Cazalens²

¹ CORIA UMR 6614 – Normandie University, CNRS – University of Rouen & INSA of Rouen, Saint Etienne du Rouvray, 76800, France

² SAFRAN Tech

Context and Objectives

- Reduction of **pollutant emissions** in aero-engines.
- Development of **lean combustion** technologies. • Improvement of flame stabilization.

• Development of **disruptive concepts** for the combustor architecture:

Trapped vortex combustor (TVC): flow passing above an active cavity

- Few data on **anormal operating conditions** (combustion instabilities) Goals of this work:
 - Investigate mechanisms of thermo-acoustic oscillations
 - Consequences on the flame stabilization in a TVC

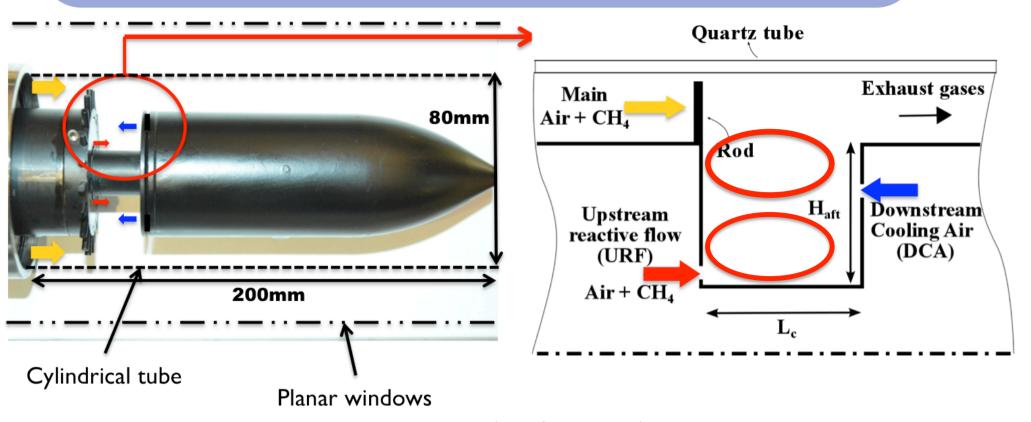
TVC concept

Developped by US Air Force and GE in the 90's.

Cavity based flame-holder

- Ignition and stabilization of
- a lean-fuel flow
- Pilot region confinement
- High-speed mainstream flows CAVITY FUEL + AIR -
- Low-NOx technology
- Flexible (RQL, staged)
- 000

TVC burner and experimental setup



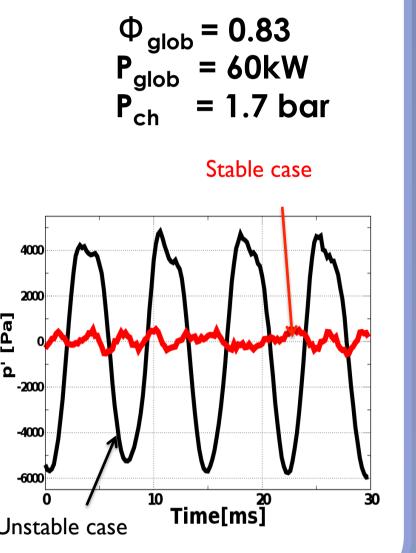
- Annular geometry with full optical access
- Fueled with CH₄
- Injection systems: slots
- Acoustic conditions: choked

- Air — Air/CH₄ -- CH₄ MB Mixing Box **Electric Heater** Mass Flow Controller (MFC)
 - 6 independant mass flow controllers
 - Premixed feeding lines

Operating conditions [3]

Region	Air	Fuel	Ф
Main [g/s]	21.50	1.0	8.0
Bulk speed [m/s]	5.0		
URF [g/s]	0.7	0.12	3.0
Bulk speed [m/s]	6.0		
DCA [g/s]	1.0	0.0	-
Bulk speed [m/s]		3.6	

The combustor can exhibit large and self-sustained pressure oscillations for some operating conditions.



Optical diagnostics

527 nm DICHROIC TVC CENTRAL METAL TUBE **PIV LASER 1** OUTER QUARTZ CASING PIV LASER 2 282.65 nm **DYE LASER** (a) TOP VIEW

Coupled high-speed laser diagnostics

• Pump laser: 2x30W Nd:YLF Darwin

High-speed PIV @ 2.5Khz

- Dual @ 2.5kHz
- Collection system: Phantom V10, Nikon lens f/2.8 105mm
- Output energy: 12mJ / shot @ 2.5kHz
- Solid ZrO₂ seeding for each injection w/ fluidized beds

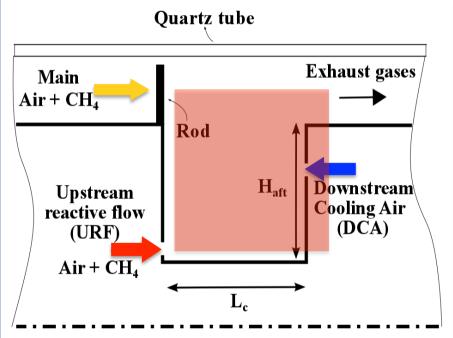
High-speed OH-PLIF @ 10kHz

- Pump laser: 100W 527nm Edge Wave @ 10kHz
- Tunable dye laser Sirah CREDO
- operating with Rhodamine 6G • Collection system: Photron Fastcam
- SA1.1, IRO intensifier, UV Halle lens f/2.8 100mm • Output energy: 420μ J / shot @ 10kHz

Dynamic pressure sensor Kistler 7061B

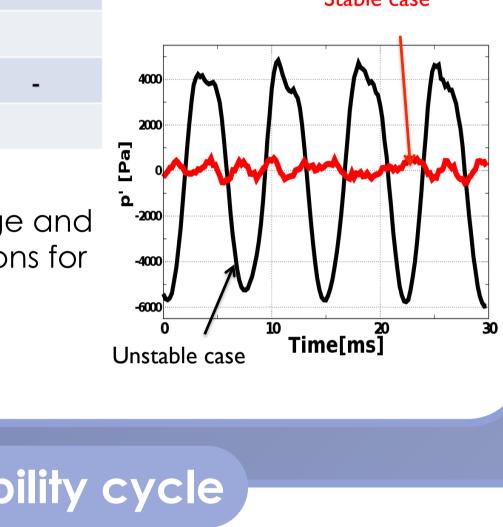
Photo Multiplier Tube Hamamatsu 6780-20 + CH* filter

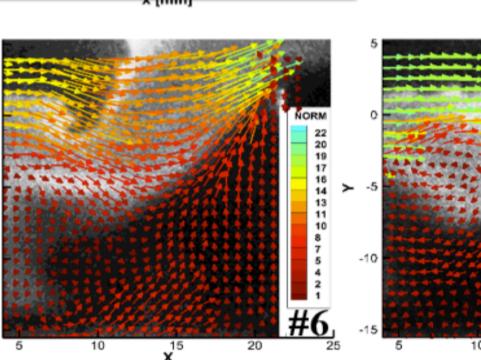
Combustion instability cycle



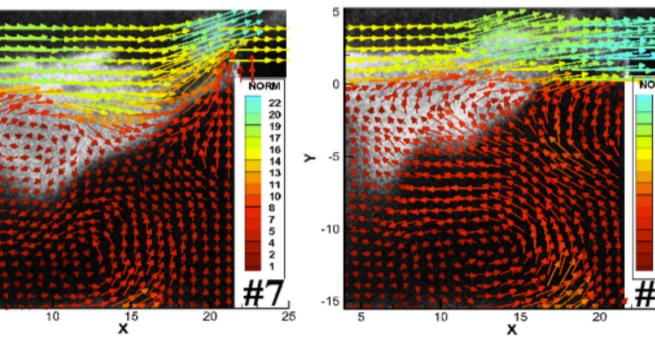


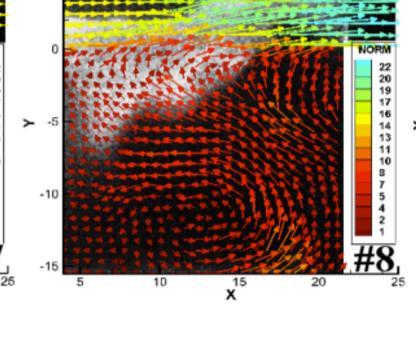
- → important interaction between the cavity & the main channel
- #3,4,5: No flow topology in the combustor
- → pressure effects on the injection systems

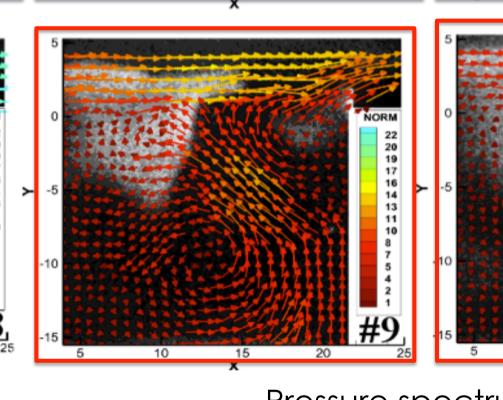


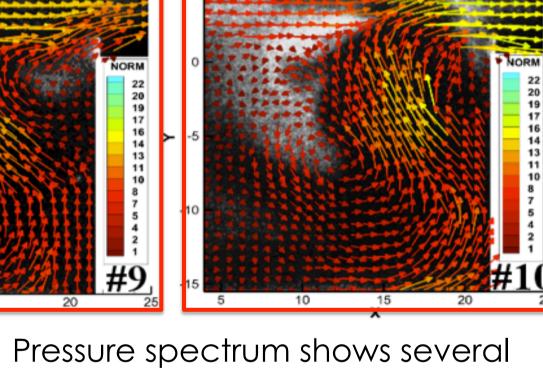


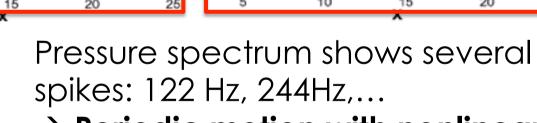


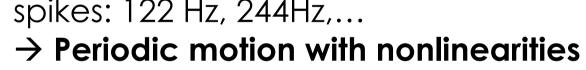


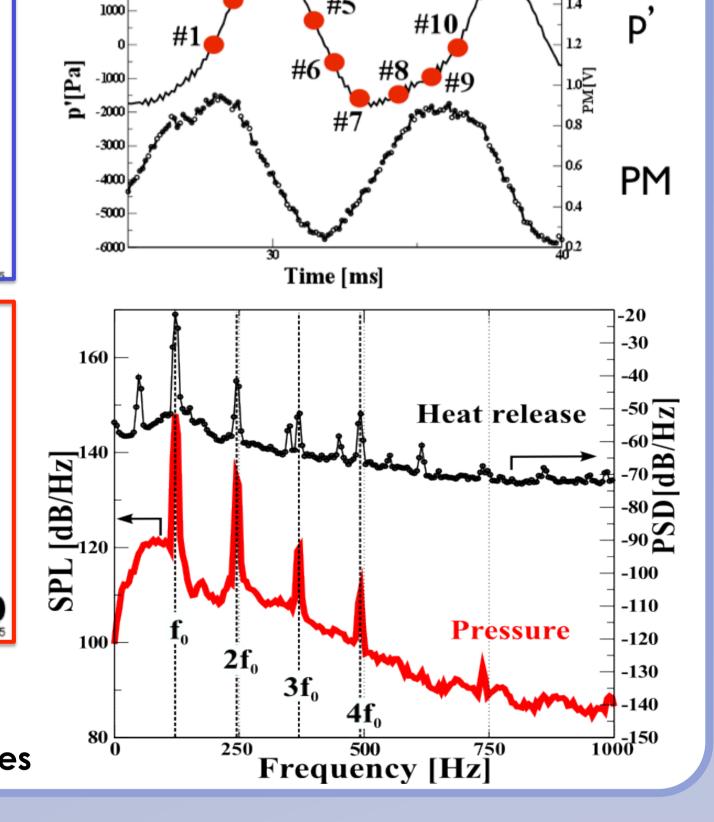












& DCA Jet Flapping

Burner acoustics

Impulse response test 122 Hz __ URF ···· DCA SPL [dB/Hz]

Analytical model

- 1D model (planar waves)
- choked-plenum conditions

Set of resonant frequencies:

$$f_n = (2n+1)\bar{c}/4L$$

The experimental frequency is retrieved for:

$$f_5 = 119Hz$$

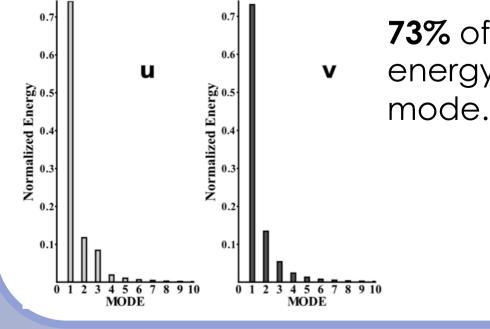
Cavity feeding lines subject to an important acoustic activity → Pressure blockage leads to a flow-rate oscillations

Flow Dynamics

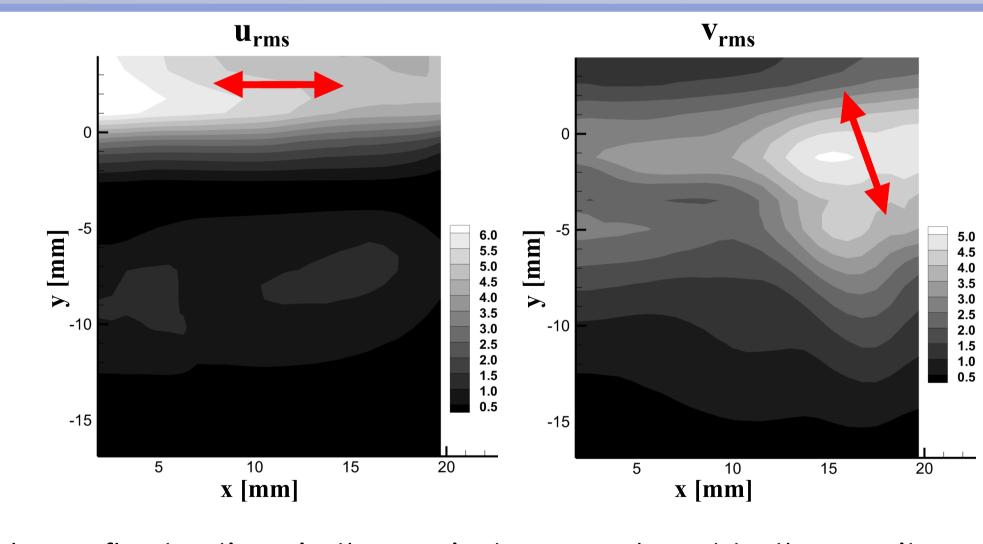
Effects of pressure fluctuations on the flow unsteadiness (i.e., coherent structures).

Proper orthogonal decomposition (POD)[4]:

$$\mathbf{u} = [u(t), v(t)] \approx \sum_{k=1}^{K} a_k(t) \Phi_k(\mathbf{x})$$



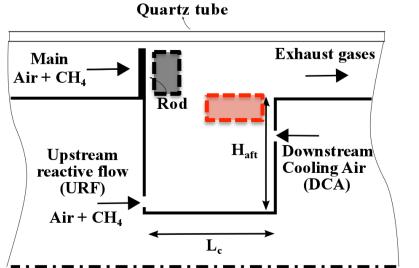
73% of the turbulent kinetic energy contained in the first



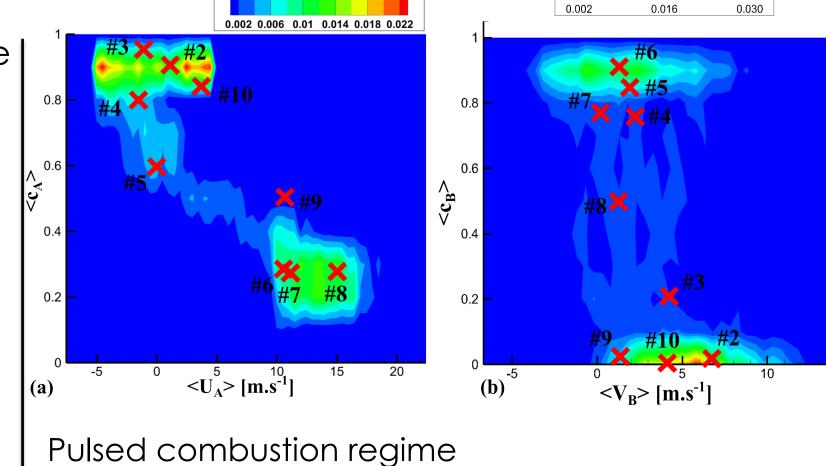
- large fluctuations in the mainstream ad next to the cavity trailing edge.
- Strong interactions leads to important flow oscillations

Combustion Dynamics

Effects of pressure and flow fluctuations on the combustion process



Statistical joint analysis (pdfs) with 1) flow (velocities) and 2) combustion (variable progress **c**



Bimodal distribution

opposite combustion and aerodynamics

Alternatation between these two spikes

References

a TVC.

[1] Hsu et al., JPP (14), 1998

Conclusions

- [2] Roquemore et al., AllA (0483), 2001
- [3] Burguburu et al., Proc. ASME (68451), 2012

Scenario of combustion instabilities in

Injection strategy + cavity confinement

need to be optimized in order to

obtain a stable combustion

[4] Lumley et al., Atmospheric turbulence and radio wave propagation, 1967

u' increases p' decreases









→ No possiblities to obtain efficient mass transfers and stabilize a flame