

Variability of ferulenol and ferprenin concentration in French giant fennel (Ferula sp.) leaves

Gilbert Gault, Sébastien Lefebvre, Etienne Benoit, Virginie Lattard, Denis

Grancher

► To cite this version:

Gilbert Gault, Sébastien Lefebvre, Etienne Benoit, Virginie Lattard, Denis Grancher. Variability of ferulenol and ferprenin concentration in French giant fennel (Ferula sp.) leaves. Toxicon, 2019, 165, pp.47-55. 10.1016/j.toxicon.2019.04.010 . hal-02118402

HAL Id: hal-02118402 https://hal.science/hal-02118402

Submitted on 3 May 2019 $\,$

HAL is a multi-disciplinary open access archive for the deposit and dissemination of scientific research documents, whether they are published or not. The documents may come from teaching and research institutions in France or abroad, or from public or private research centers. L'archive ouverte pluridisciplinaire **HAL**, est destinée au dépôt et à la diffusion de documents scientifiques de niveau recherche, publiés ou non, émanant des établissements d'enseignement et de recherche français ou étrangers, des laboratoires publics ou privés.

Accepted Manuscript

Variability of ferulenol and ferprenin concentration in French giant fennel (*Ferula* sp.) leaves

Gilbert Gault, Sébastien Lefebvre, Etienne Benoit, Virginie Lattard, Denis Grancher

PII: S0041-0101(19)30130-8

DOI: https://doi.org/10.1016/j.toxicon.2019.04.010

Reference: TOXCON 6116

To appear in: *Toxicon*

Received Date: 6 February 2019

Revised Date: 4 April 2019

Accepted Date: 22 April 2019

Please cite this article as: Gault, G., Lefebvre, Sé., Benoit, E., Lattard, V., Grancher, D., Variability of ferulenol and ferprenin concentration in French giant fennel (*Ferula* sp.) leaves, *Toxicon* (2019), doi: https://doi.org/10.1016/j.toxicon.2019.04.010.

This is a PDF file of an unedited manuscript that has been accepted for publication. As a service to our customers we are providing this early version of the manuscript. The manuscript will undergo copyediting, typesetting, and review of the resulting proof before it is published in its final form. Please note that during the production process errors may be discovered which could affect the content, and all legal disclaimers that apply to the journal pertain.



	ACCEPTED MANUSCRIPT
1 2	Variability of ferulenol and ferprenin concentration in French giant fennel (<i>Ferula sp.</i>) leaves
2	Gilbert GAULT, Sébastien LEFEBVRE, Etienne BENOIT, Virginie LATTARD and Denis
4	GRANCHER*
5	USC 1233 RS2GP, INRA-VetAgro Sup, 1 avenue Bourgelat 69280 Marcy l'Etoile, France
6	*Corresponding author: Denis Grancher
7	USC 1233 RS2GP, INRA-Vetagro Sup, 1 avenue Bourgelat 69280 Marcy l'Etoile, France
8	Email: <u>denis.grancher@vetagro-sup.fr;</u> Phone: +33 (0)4 78 87 25 22
9	
10	ABSTRACT
11	Few studies have reported quantitative data about the levels of prenylated coumarins in
12	Ferula sp. Yet, the toxicity of Ferula sp. is only due to the presence of prenylated coumarins
13	and to their concentrations and all studies suggest the existence of several chemotypes within
14	the same species or even within the same variety.
15	The aim of this study was to investigate the hypothesis of different chemotypes in french
16	Ferula sp. in relationship with the botanical species. In this objective, the species of giant
17	fennels and their concentrations in prenylated coumarins were explored.
18	Three different species or subspecies of giant fennel were detected in continental France: F.
19	communis communis Communis L., F. communis catalaunica microcarpa Cauwet-Marc and
20	F. glauca L. Surprisingly, the three species/subspecies of giant fennels were found to be
21	located in exclusive and well separated geographical areas. In French giant fennels, ferulenol
22	and ferprenin were detected. Distribution of ferulenol and ferprenin were found to be different
23	between botanical varieties, but also according to the season, the soil and the altitude.
24	Our study seems to suggest that among F. communis species, the same plant can be regarded

as poisonous at one point and another as non-poisonous.

	ACCEPTED MANUSCRIPT
26	Keywords : Ferula communis, Ferula glauca, Distribution, Prenylated coumarins, Ferulenol
27	concentration, Ferprenin concentration,
28	Abbreviations : VKORC1, Vitamin K epoxide reductase complex subunit 1; DM, dry matter
29	
30 31	
31 32	1. INTRODUCTION
33	
34	The genus Ferula belongs to the family Apiaceae. This genus contains more than 130 species
35	found from central Asia throughout the mediterranean area to northern Africa (Cauwet-Marc,
36	1981; Infante, 1965; Kurzyna-Młynik et al. 2008; Pimenov and Leonov 2004). They are all
37	robust plants, up to several meters in height, with yellow flowers in bloom in May-July
38	according to the species. In France, presence of three species was observed; F. arrigonii
39	Bocchieri, F. communis L. and F. glauca L (Reduron, 2007). (Table 1).
40	Even if F. glauca was initially considered as subspecies of F. communis, it is now considered
41	as a different species because of its morphological, anatomical and ecological differences
42	with F. communis. F. glauca differs from F. communis in particular by the morphology of its
43	leaves. In France, F. glauca was described to be present only in the Languedoc region
44	(Reduron 2007). This species was reported to be absent in Corsica. Moreover, in France,
45	distribution areas of this species were reported to be different from distribution areas of F .
46	communis. F. glauca was considered to be not toxic because prenylated coumarin was not

detected (Lamnaouer, 1987; Maggi et al. 2009). Nevertheless, only analysis of essential oil of *F. glauca* collected in Pioraco in the center of Italia are available. Extensive analyses are
necessary to complete these first phytochemical descriptions.

50 F. communis is the most widespread species of the genus in France. Among this species, 51 several subspecies and varieties exist, but their characterization and their taxonomy are still not clear. In France, three varieties – i.e., communis, brevifolia and microcarpa Cauwet-Marc, 52 53 were described (Table 1). This species was shown to be responsible for an hemorrhagic syndrome in livestock (Benkhalti and Lamnaouer, 1994; Cauwet-Marc, 1990). This syndrome 54 was called ferulosis. This syndrome is due to the presence of prenylated coumarins 55 (Appendino et al. 2001; Appendino et al. 1988a; Fraigui et al. 2001; Miski and Mabry, 1985; 56 57 Rubiolo et al. 2006; Valle et al. 1986), - i.e., ferulenol and ferprenin (Appendino et al. 1988b; Carboni et al. 1964) in all the parts of the plant (leaf, root, flower, stem). Others ω -58 oxygenated prenylated coumarins were also described to be present but they must play a 59 secondary role in the syndrome due to rapid elimination by the organism of the animal due to 60 the presence of oxygenation (Appendino et al. 1988a). These prenylated coumarins are 61 62 specific inhibitors of the VKORC1 enzyme of all mammals, even if ferulenol was shown recently to be a better inhibitor of VKORC1 than warfarin (Gebauer, 2007) and ferprenin 63 64 (Louvet et al. 2015). The VKORC1 enzyme is expressed in the liver of all mammals. This enzyme is responsible for the recycling of vitamin K essential for the activation of clotting 65 factors II, VII, IX and X (Oldenburg et al. 2008). After consumption of F. communis 66 containing ferulenol and ferprenin by livestock, the blood clotting is impaired leading to 67 68 ferulosis (Shlosberg and Egyed 1985). This intoxication affected almost all mammals. Even man may be affected after an uncontrolled therapeutic use of Ferula extract (Cornevin, 1887; 69 Lannehoa et al. 1998). In spite of the wide geographical distribution of *F communis*, ferulosis 70 appears to be limited to a few areas of the western Mediterranean region, especially Algeria, 71 72 Marocco, Tunisia, Sardinia, Italia, Spain and Israel in the eastern part (Infante, 1965; 73 Reduron, 2007; Shlosberg, 2011). This would be due to the presence of different chemotypes of F. communis: the 'non-poisonous' chemotype and the 'poisonous' chemotype associated to 74

75 the hemorrhagic syndrome (Benkhalti and Lamnaouer 1994; Sacchetti et al. 2003). Both 76 chemotypes have been reported to show no morphological differences and to have the same somatic chromosome number (2n=24). On the other hand, in 'non-poisonous' chemotypes, 77 78 the main constituents would be daucane esters while in 'poisonous' chemotypes, the main constituents would be the prenylated coumarins, even if presence of ferulenol was also 79 described in 'non-poisonous' chemotypes (Arnoldi et al. 2004; Rubiolo et al. 2006). The 80 causes of the difference in contents between chemotypes are absolutely not known. In France, 81 82 F. communis was described all along the Mediterranean coast and in Corsica, but the only intoxications of animals were reported in Corsica. The National Centre of Veterinary 83 Toxicology of Lyon (France) diagnosed only 28 clinical cases of giant fennel intoxication in 84 cattle, sheep, pig and horse from 1990 to 2013 in France (Gault et al. 2015). No information 85 about the chemotype of the French F. communis is currently available. 86

Until now, few studies have reported quantitative data about the levels of prenylated 87 coumarins in Ferula sp. Yet, the toxicity of Ferula sp. is only due to the presence of 88 prenylated coumarins and to their concentrations. Moreover, for the few studies reporting 89 90 quantitative results (Arnoldi et al. 2004; Rubiolo et al. 2006; Sacchetti et al. 2003), differences in the analytical methods make interpretation of results difficult. Nevertheless, all 91 studies suggest the existence of several chemotypes within the same species or even within 92 the same variety. The aim of this study was to investigate the hypothesis of different 93 chemotypes in french Ferula sp. in relationship with the botanical species and to produce 94 95 original data about their ferulenol and ferprenin contents.

96

97 2. MATERIALS AND METHODS

98

99 **2.1.** Chemical syntheses

Ferulenol was synthesized accordingly to Gebauer et al (Gebauer, 2007). Oxidation of trans,trans-farnesol with PDC afforded farnesal in 87% yield (Hu et al. 2004). Ferprenin was obtained by reaction of 4-hydroxycoumarin with 2 equivalents of trans,trans-farnesal in water at 80°C, in a Knoevenagel / electrocyclization tandem mechanism (Jin Jung et al. 2010)(SI 1). The purities of ferulenol and ferprenin were checked by NMR and were higher than 98%.

105

106 **2.2.** Plant material

107 Basal young leaves of 199 samples of *Ferula* sp. were collected in France (Figure 1). 172 samples were picked from different spots along the Mediterranean coast of France, from the 108 Spanish border in the south to the limit of the French Riviera in the east. The Mediterranean 109 110 coast is divided into two geographical parts by the Rhône River flowing from north to south. 111 Samples were harvested in the north part, other in the South part. Samples were also taken 112 from the back country of Nîmes and along the Rhône River as far as 150 km from the coast. 27 samples were picked in Corsica (20 from North Corsica and 7 from South Corsica). No 113 114 sample was picked from the far south of Corsica (Bonifacio area) where *Ferula arrigonii* was growing. The sampling spots were chosen in accordance to the information of Cauwet-Marc 115 (Cauwet Marc 1988). Moreover 19 dry samples from different Mediterranean countries were 116 analysed: 7 samples from Algeria, 3 from Tunisia, 3 from Italia, 2 from Spain and 4 from 117 118 Portugal. All french samples (continental and corsican) were picked in january and february at 119 the early beginning of the growth. Additional samples of Ferula communis were picked in june of the same year. The others were sent us as dry leaves. Ferula sp were freely 120 121 widespread in the investigated areas at least when they were preserved from agricultural 122 practices. The free access to the plant is depending on the farming system; free grazing is very common in Corsica (cattle, sheep, goat and wild boar) and in the far south of continental 123

France (sheep mainly, wild boar) as in North Africa (Morocco, Algeria, Tunisia). Clinical and
subclinical toxicity is surely underevaluated.

126 The botanical determination was performed by the authors (Gilbert Gault (DVM, botanist) 127 and Denis Grancher (DVM, PhD, Assoc. Pr in Poisonous plants)) in accordance with the data provided by Cauwet-Marc (Cauwet Marc 1988; Cauwet-Marc 1981) and Reduron (Reduron 128 2007). It was based on morphological considerations: size of the plants (F. communis being 129 taller and stronger than F. microcarpa and F. glauca), colour of the leaves (which was full 130 131 green on each side in both F. communis when it was sea green in F. glauca), size of the fruits (smaller in F. microcarpa) and date of blooming (much earlier in F. communis than in F. 132 microcarpa and F. glauca in same weather conditions). One or two leaves were sampled from 133 one plant at each spot and put into opaque paper bags. No voucher sample was deposited but 134 all dried and powdered samples are still stored lightproof at room temperature. 135

136

137 **2.3.** Plant treatment

In two days after picking all samples were oven dried at 60°C during 24 hours (Jouan-Paris).
After drying the dry matter was ground (Tecator-Sweden, particle size : 500 µm) and stored
in polypropylene tubes away from natural light. 70 of the 199 samples were precisely dried to
measure the dry matter content of the leaves. The foreign samples were dried at room
temperature of the respective countries.

143

144

2.4. Extraction of ferulenol and ferprenin

Ferulenol and ferprenin were first extracted from the dry samples of giant fennel (Rubiolo et al. 2006). Each dry sample (100 mg of powder) was put into a 50 ml polypropylene tube, added with 4 ml acetonitrile and stirred 30 seconds at 20000 rpm. The supernatant was filtered and poured in a new tube. The dry sample was extracted again with 4 ml acetonitrile,

stirred, filtered and separated. A third extraction took place with 2 ml acetonitrile. The three supernatants were gathered then added with 8 ml hexane and vigorously shaken. The heavy fraction (acetonitrile extract) was separated, stored in a borosilicate tube and evaporated under air flow at 37°C. The dry residue was diluted with 1 ml methanol and stored before measurement of ferulenol and ferprenin content. The stirring apparatus was cautiously and meticulously cleaned and brushed with acetonitrile and methanol between each extraction. Blanks were prepared according to the same procedure of extraction as the samples.

156

157

2.5. Ferulenol and ferprenin analysis by LC-MS

158 Chromatographic analysis was performed on an Agilent 1100 series HPLC (Agilent 159 Technologies, Santa Clara, CA, USA). Chromatographic separation was achieved on XBridge 160 C18 column (4.6 * 150 mm, 5 µm, Waters, Milford, MA, USA) at 48°C with a mobile phase 161 of methanol, 0.1% formic acid (96:4) in isocratic condition. The flow rate was 0.5 mL/min. 162 The injection volume was 20 µL, and the autosampler tray was at ambient temperature.

163 MS detection was carried out by a 6120 Quadripole (Agilent Technologies, Santa Clara, CA, 164 USA) equipped with an Atmospheric Pressure Chemical Ionisation (APCI) interface and a LCMS Chemstation software from Agilent Technologies (Palo Alto, CA, USA). Detection 165 was by MS with APCI source in positive mode. Nebulizer pressure was set to 60 psi, dry gas 166 temperature to 350°C, dry gas flow to 5 L/min, and vaporizer temperature to 400°C. Capillary 167 168 voltage was set to 4000V, corona needle to 10µA. Identification criteria were the retention 169 time (tr= 7.0-7.3 min for ferulenol and 8.4-8.8 min for ferprenin) and the selected ion (367 for ferulenol and 365 for ferprenin after positive ionization $M_{ion} = M_{molar} + 1$). (figure 2) 170

171 Concentrations of ferulenol and ferprenin were calculated in reference to recurrent injections

172 of standard solutions and blanks every 5 or 6 samples.

173

174 **2.6.** Statistical analysis

175 Statistical analysis were performed with R v. 3.1.2. Owing to the distribution of our data, 176 which did not follow a normal distribution, non-parametrical tests were performed. To 177 compare the different groups, a Kruskal-Wallis test was performed. If it was significant, we 178 used a pot hoc Dunn's test to compare between groups.

- 179
- 180 **3. RESULTS**
- 181

182 **3.1.** Three varieties of *Ferula* were found in France

199 leaves samples of *Ferula sp.* were collected in France, 172 from continental France and
27 from Corsica. Leaves were identified to belong to different species or subspecies of *Ferula sp.* according to the morphological criteria described in the materials and methods (Table 1).
Concerning the samples collected in continental France, 140 leaves were collected from *F. communis communis* (noted *F. communis* in the following), 12 from *F. communis catalaunica microcarpa* (noted *F. microcarpa* in the following) and 20 from *F. glauca*. Concerning the
samples collected in Corsica, all the leaves were collected from *F. communis communis*.

190 In continental France, the geographical repartition of the three varieties of Ferula was clearly 191 different. F. communis was sampled only between Marseille and Toulon, in the east of the 192 Rhône River. F. microcarpa was found only in the far south of the French Mediterranean coast, close to the Spanish border and F. glauca was identified and picked only in the west 193 194 side of the Rhône river (Figure 1). These areas were exclusive except to the north of our 195 harvest area (in the Rhône valley, 150 km far from the coast) where large scale public works 196 were carried out (highways, high speed railways for example) with mixtures of soil from 197 different origins along the Rhône valley.

The dry matter of the fresh leaves of giant fennel were respectively 18.39 % (SD= 3.28%, N=38) for *F. communis*, 22.76% (SD=2.61%, N=12) for *F. microcarpa* and 23.74% (SD=1.87%, N=20) for *F. glauca*. The dry matter content of *F. communis* was significantly lower than the dry matter of *F.microcarpa* (p<0.001) and *F.glauca* (p<0.001). *F.microcarpa* and *F.glauca* were not significantly different (p=0.125).

203

204 **3.2.** Ferprenin and ferulenol were detected in *Ferula sp.*

In extracts of leaves of *F. communis*, ferulenol presented a ionized molecular mass of 367 with a retention time of 7.0-7.3 min corresponding to the retention time of the synthesized ferulenol. Results of concentrations of ferulenol determined in leaves of continental French *Ferula sp.* are presented in Figure 3. Ferulenol was detected in *F. communis* (average = 666.2 μ g/g DM, N=141) and *F. microcarpa* (average = 95.1 μ g/g DM, N=14), but was almost undetectable in *F. glauca* (average= 0.6 μ g/g DM, N=21). Concentration of ferulenol was all significantly different between varieties of *Ferula*.

Ferprenin presented a molecular mass of 365 with a retention time of 8.6-8.8 min corresponding to the retention time of the synthesized ferprenin. It was detected in both *F*. *communis* (average = 222.3 μ g/g DM, N=140) and *F. microcarpa* (average = 70.1 μ g/g DM, N=12) but was absent in *F. glauca*. Its concentration was significantly different between *F. communis* and *F. microcarpa*.

217

3.3. Comparative analysis of ferulenol and ferprenin amounts according to the plant and the geographical area

In continental varieties of giant fennel the levels of ferulenol and ferprenin were widely spread. Figure 3 presents the concentrations of ferulenol and ferprenin per plant. Ferulenol ranged from 1.19 to 8331 μ g/g DM in *F. communis* ; from 13.7 to 849 μ g/g DM in *F. microcarpa* ; and from 0.0 to 4.8 μ g/g DM in *F.glauca*. The levels of ferprenin ranged from 0.0 to 1497.4 μ g/g DM in *F.communis*; from 0.0 to 274.3 μ g/g DM in *F.microcarpa*.

In corsican giant fennel (i.e. *Ferula c.c. communis*) the levels of ferulenol and ferprenin were also widely spread. Table 2 and Figure 4 show the global and detailed results of the Corsican samples comparatively to samples of metropolitan France. In *F. communis* of South Corsica (N=7), ferulenol ranged from 15.6 to 1495.9 μ g/g with a median of 61.5 μ g/g DM) and ferprenin ranged from 0 to 31.4 μ g/g DM. In *F. communis* of North Corsica (N=20), ferulenol ranged from 0 to 86.7 μ g/g with a median of 29.4 μ g/g DM, and ferprenin ranged from 0 to 414.7 μ g/g DM with a median of 49.8 μ g/g DM.

232 Concentrations of ferulenol and ferprenin determined in leaves of French *F. communis* were 233 compared to concentrations of leaves of *F. communis* received from various Mediterranean 234 countries. Analyses confirmed the very broad variation of the levels of ferulenol and ferprenin 235 between geographical areas (table 2). Ferulenol was detected in leaves of *F. communis* picked 236 up in all Mediterranean countries. However concentration of ferulenol was almost 50-fold 237 higher in *F. communis* of Italy and Algeria compared to those of continental France and 10-238 fold lower in *F. communis* of Portugal and Tunisia.

239

3.4. Impact of season, soil and altitude on ferulenol and ferprenin amounts in *F*. *communis*

To perform this analysis, only *F. communis* leaf samples in South East of France close toMarseille and Toulon were considered.

244 Concentrations of ferulenol and ferprenin were evaluated according to the sampling period. Eleven samplings were done in February, 10 in April, 9 in June and 2 in November. Results 245 246 are shown in Figure 5. For ferprenin concentrations, no influence of the season was observed. 247 On the contrary, an influence of the sampling period was noticed for ferulenol. Ferulenol concentrations in *F. communis* were significantly higher in June than in February and April. 248 Concentrations of ferulenol and ferprenin were also analyzed according to the altitude of the 249 sampling and the type of soil. Because of the influence of the season, only samples of F. 250 251 communis done in June (i.e., corresponding to month with the highest concentration) in the South East of France were used for ferulenol analysis, while only samples of F. communis 252 done in February in the South East of France were used for ferprenin analysis. Results are 253 254 shown in Figure 6. Altitudes of F. communis sampling points were comprised between 0 and 300 meters. Concentrations of ferulenol in the leaves of F. communis were not significantly 255 256 different according to the altitude of the sampling points. They were also not significantly different according to the soil type. On the contrary, concentrations of ferprenin significantly 257 258 decreased when altitude decreased at least between 0 and 165 meters. Moreover, ferprenin 259 concentration was significantly influenced by the soil type. F. communis growing in sand presented the highest concentrations of ferprenin with concentrations 4-fold higher compared 260 to F. communis growing in limestone or schist. 261

262

263

4. DISCUSSION-CONCLUSION

In this study, three different species or subspecies of giant fennel were detected in continental France: *F. communis communis communis* L., *F. communis catalaunica microcarpa* Cauwet-Marc and *F. glauca* L. as described previously in the 1980'. In France, these giant fennels were observed only in the south below a latitude of 45 $^{\circ}$ north. Curiously, even if all the giant fennels are found in the South of France, the three species/subspecies of giant fennels are located in exclusive and well separated geographical areas. *F. communis* is present

270 exclusively in the south East of France and Corsica, F. microcarpa in the South West of the Mediterranean coast of France and between the two areas, in the center of the South of 271 272 France, are present the species F. glauca. An influence of the topsoil or the subsoil on that particular distribution may be considered. F. glauca were all harvested on jurassic or 273 274 cretaceous limestone. Except for two F. microcarpa harvested on a metamorphic subsoil 275 (chlorite schists), the other F. microcarpa were also harvested on jurassic or cretaceous limestone subsoil. Some F. communis were also found in areas with limestone subsoil, even if 276 277 subsoils of geographical areas where F. communis are observed are more heterogeneous with subsoils of schist, sand or limestone. Anyway, since the three species can grow on limestone, 278 influence of the nature of the subsoil on this surprising distribution seems to be ruled out. 279 280 Other factors could possibly be considered, topography, average annual sunshine, hydrological features, prevailing winds.... But the results obtained in this study do not allow 281 282 to explore these hypotheses.

283 After exploring the species of giant fennels present in France, their toxicity has secondly been explored. Toxicity of Ferula was reported to be closely related to its concentration in 284 285 prenylated coumarins. Indeed, among F. communis, two different chemotypes were reported, the "non-poisonous" chemotype containing essentially daucane esters and the "poisonous" 286 chemotype containing essentially prenylated coumarins, the ferulenol, a 4-hydroxycoumarin 287 derivative and the ferprenin, a pyrane (3,2-c) coumarin derivative (Appendino et al. 2001; 288 Appendino et al. 1988a; Fraigui et al. 2001; Miski and Mabry, 1985; Rubiolo et al. 2006; 289 290 Valle et al. 1986). A recent study demonstrated that ferulenol and ferprenin are both effective 291 to inhibit the VKORC1 enzyme (Louvet et al. 2015), thereby preventing the recycling of 292 vitamin K in animals that consumed enough Ferula sp. containing one of these molecules. Ability of these molecules to inhibit VKORC1 enzyme are very similar between species, 293 which means that all animals consuming Ferula containing one of these molecules in 294

295 sufficient quantity could present bleeding disorders. Presence of other ω -oxygenated 296 prenylated coumarins have been reported. Nevertheless, the ω -oxygentation is certainly 297 responsible for a very rapid elimination of these compounds by phase II drug metabolizing 298 enzymes. That is why we systematically determined in this study the concentration of 299 ferulenol and ferprenin in leaves of French Ferula to better manage the risks associated with 300 the presence of these plants. Concentrations were determined in the leaves because it is the part of the plant that is generally easily devoured by livestock and therefore is mostly 301 302 involved in poisoning. Results were expressed as µg of active substance per gram of dry 303 matter. The significant differences between levels of dry matter in the leaves of F. Communis 304 vs F. microcarpa and F. glauca confirms the interest of this measurement in the expression of 305 the results of analysis. Moreover drying the samples allows to preserve them a longer time.

Ferprenin was only detected in *F. communis* and *F. microcarpa* with concentrations lower than those of ferulenol. Although ferprenin is also able to inhibit VKORC1, its inhibiting power is significantly lower than that of ferulenol (Louvet et al. 2015). Thus, the toxicity of French *F. communis* is certainly more associated to the quantities of ferulenol they contain than those of ferprenin unless the quantities of ferulenol and ferprenin differ in the other parts of the plant.

312 Among the French *ferula*, the species and subspecies that seems to be the most dangerous is F. communis growing in the east side of the French Mediterranean coast and in Corsica. 313 314 Indeed, concentrations of prenylated coumarins found in the leaves of *F. communis* are much 315 higher than those measured in other species/subspecies. This is totally coherent with clinical 316 cases of 'ferulosis' observed in France. These clinical cases were only reported in Corsica 317 where only F. communis is growing (except one spot of F. arrigonii Bocchieri in the far south 318 of the island). Nevertheless, because concentrations of ferulenol and ferprenin are much 319 higher in continental F. communis compared to Corsican F. communis, the continental giant

fennel should be more dangerous than the corsican one. The very rarely suspected clinical cases in the continental area of growth of *F. communis* may be related to the very small number of domestic animals in this area and/or an extensive but monitored farming system. On the contrary almost all Corsican domestic animals (horse, cattle, pig) are systematically free ranged with total freedom in spring, summer and autumn.

Surprisingly, concentrations of prenylated coumarins in the leaves of *F. communis* are highly 325 326 variable between plants with concentrations varying from 1 to 8000 µg/g DM for ferulenol, 327 and from 0 to 1500 μ g/g DM for ferprenin in France. This broad variability in concentrations of prenylated coumarins observed in France is also observed between Mediterranean 328 329 countries. Our data give evidence of much higher levels of ferulenol in Italian and Algerian F. 330 communis compared to France, while in F. communis harvested in Portugal and Tunisia, concentrations of ferulenol are very low. These results are consistent with the earlier 331 332 description of two chemotypes of F. communis in Sardinia, the 'poisonous' chemotype and the 333 'non-poisonous' chemotype. Nevertheless, our study seems to suggest that the same plant can be regarded as poisonous at one point and another, as non-poisonous. Indeed, some factors 334 335 appear to influence the presence of prenylated coumarins. Indeed, production of prenylated 336 coumarins by F. communis could vary according to the season. Our results suggest that production of ferulenol by the plant may be stronger in June. Indeed, the leaves collected 337 from January to April contained almost no ferulenol, while those collected in June exhibited 338 very high concentrations of ferulenol. The concentrations of ferprenin seem rather decreased 339 340 from January to June with concentrations in the leaves higher in February than in June. This 341 influence of the season observed in this study may be related to various factors, the vegetative stage of the plant, precipitation, sunshine, temperature.... Other factors could also influence 342 343 the amounts of coumarin derivatives present in the leaves of F. communis. A negative correlation was found between altitude and concentration of ferprenin. The soil may also have 344

an influence. Indeed, concentrations of ferprenin are much stronger in the leaves of *F*. *communis* growing in the sands than those growing on limestone or schist. Therefore additional studies seem necessary to identify the influence of these various parameters on the concentrations of prenylated coumarins. Moreover, the presence or absence of ferulenol and/or ferprenin residues in liver of domestic or wild animals suffering from ferulosis should be studied in order to analyze the role of each prenylated coumarin in the syndrome.

351

352 ACKNOWLEDGEMENTS

353 This work was supported by grants ISI n°I1301001W "NEORAMUS" from Bpi France.

The authors want to thank Mrs Marie-Sophie Louvet and Mrs Khedidja Dorani for their skilled collaboration.

356

357

358 LEGENDS OF FIGURES

359

Figure 1: Distribution of the different species of giant fennel in the south of France

361 Figure 2 (A-D): Chromatograms of ferulenol and ferprenin (LC-MS). A: example of

362 ferulenol standard (M+1=367, rt=7.045 min). B: example of ferprenin standard (M+1=365,

363 rt=8,488), C: sample 0012 for ferulenol, D: sample 0012 for ferprenin.

Figure 3: Influence of Giant fennel species on the level of Ferulenol and Ferprenin in leaves.

- **Figure 4**: Influence of geography location on the level of ferprenin (A) and ferulenol (B) in
- 366 leaves of Giant Fennel.

367	Figure 5: Influence of season on the level of ferprenin and ferulenol in leaves of Giant
368	Fennel. To avoid interaction, only samples harvested near Toulon are assessed.
369	Figure 6: Influence of altitude and the soil on the level of ferprenin and ferulenol in leaves of
370	Giant Fennel. To avoid interaction, only samples which have been harvested near Toulon and
371	in June for ferulenol, or in February for ferprenin are assessed.
372	
373	REFERENCES
374	Appendino, G., Cravotto, G.C., Sterner, O., Ballero, M., 2001. Oxygenated sesquiterpenoids
375	from a non-poisonous sardinian chemotype of giant fennel (Ferula communis). J. Nat. Prod.
376	64, 393-395.
377	
378	Appendino, G., Tagliapietra, S., Gariboldi, P., Nano, G.M., Picci, V., 1988a. ω-Oxygenated
379	prenylated coumarin from Ferula communis. Phytochemistry. 27, 3619-3624.
380	
381	Appendino, G., Tagliapietra, S., Nano, G.M., Picci, V., 1988b. Ferprenin, a prenylated
382	coumarin from Ferula communis. Phytochemistry. 27, 944-946.
383	
384	Arnoldi, L., Ballero, M., Fuzzati, N., Maxia, A., Mercalli, E., Pagni, L., 2004. HPLC-DAD-
385	MS identification of bioactive secondary metabolites from Ferula communis roots.
386	Fitoterapia. 75, 342-354.
387	
388	Benkhalti, F., Lamnaouer, D., 1994. Activité anticoagulante de quelques principes isolés de
389	Ferula communis L. Actes du 1 ^{er} colloque international « La pharmacopée Arabo-islamique,
390	Hier et Aujourd'hui ». 215-220.
391	

- Carboni, S., Malaguzi, V., Marsili, A., 1964. Ferulenol, a new coumarin derivative
 from *Ferula communis*. Tetrahedron Lett. 38, 2783-2786.
- 394
- 395 Cauwet-Marc, A.M., 1988. Les populations audoises et roussillonnaises de Ferula communis
- 396 L. (Apiacées). Actes Simp. Int. Bot. Pius Font. Quer, 2: 129-135.
- 397
- 398 Cauwet-Marc, A.M., 1981. Le complexe Ferula communis L. dans ses populations du sud de
- 399 la France et de la Corse. Biol. Eco. Méditerranéenne. 8, 101-118.
- 400
- 401 Cauwet-Marc, A.M., 1990. Le férulisme. Rev. Res. Amélior. Agr. Milieu Aride. 2, 1-7.

402

403 Cornevin, C., 1887. Des plantes vénéneuses et des empoisonnements qu'elles déterminent.

404 Ed. Librairie de Firmin-Didot et Cie, Paris, France, 380-396.

- 405
- Fraigui, O., Lamnaouer, D., Faouzi, M.Y., Cherrah, Y., Tijjane, M. 2001. Acute and chronic
 toxicity of Fessoukh, the resinous gum of *Ferula communis* L, compared to warfarin.Vet.
 Human. Tox. 43, 327-330.

- Gault, G., Riera, M., Berny, P., Benoit, E., Grancher, D., 2015. Giant fennel (Ferula
 communis L.) intoxications in livestock in France. Proc. 9th Congr. Int. Symposium.
 Poisonous plants (ISOPP). Hohhot (PR China). 15, 95-99.
- 413
- Gebauer, M., 2007. Synthesis and structure–activity relationships of novel warfarin
 derivatives. Bioorg. Med. Chem. 15, 2414–2420.
- 416

- 417 Hu, H., Harrison, T.J., Wilson, P.D., 2004. A modular and concise total synthesis of (±)-
- 418 Daurichromenic acid and analogues. J. Org. Chem. 69, 3782-3786.
- 419
- 420 Infante, M., 1965. Intoxicacion por Ferula communis L. (intoxication by Ferula communis
- 421 *L*.). Arch. de zootec. 14, 25-54.
- 422
- 423 Jung, E.J., Park, B.H., Lee, Y. R., 2010. Environmentally benign, one-pot synthesis of pyrans
- 424 by domino Knoevenagel / 6π -electrocyclization in water and application to natural products.
- 425 Green Chem. 12, 2003-2011.
- 426
- Kurzyna-Mlynik, R., Oskolski, A.A., Downie, S.R., Kopacz, R., Wojewo, A., Spalik, K.,
 2008. Phylogenetic position of the genus Ferula (Apiaceae) and its placement in tribe
 Scandiceae as inferred from nrDNA ITS sequence variation. Plant Syst Evol. 274:47–66.
- 430
- 431 Lamnaouer, D., 1987. Ferula communis L. : recherches sur la toxicologie et la composition
 432 chimique des taxons marocains. PhD Thesis. Université Hassan II-Rabat (Maroc).
- 433
- Lannehoa, Y., Harry, P., Michau, C., Fareta, A. and Merad, R., 1998. Anal bleeding due to
 hypovitamin K caused by ingesting « fassoukh ». Presse médicale, 31, 1579.
- 436
- Louvet, M.S., Gault, G., Lefebvre, S., Popowycz, F., Boulven, M., Besse, S., Benoit, E.,
 Lattard, V., Grancher, D., 2015. Comparative inhibitory effect of prenylated coumarins,
 ferulenol and ferprenin, contained in the 'poisonous chemotype' of Ferula communis on
 mammal liver microsomal VKORC1 activity. Phytochemistry. 118, 124-130.
- 441

- 442 Maggi, F., Lucarini, D., Tirillini, B., Sagratini, G., Papa, E., Vittori, S., 2009. Chemical
- 443 analysis of the essential oil of Ferula glauca L. (Apiaceae) growing in Marche (central Italy).
- 444 Biochem. Syst. Ecol. 7, 432-441.
- 445
- 446 Miski, M., Mabry, T., 1985. Daucane esters from ferula communis subsp. Communis.
 447 Phytochemistry. 24, 1735-1741.
- 448
- Oldenburg, J., Marinova, M., Müller-Reible, C., Watzka, M., 2008. The vitamin K cycle.
 Vitam. Horm. 78, 35-62.
- 451
- 452 Pimenov, M.G., Leonov, M.V. 2004: The Asian Umbelliferae biodiversity database (ASIUM)
- 453 with particular reference to South-West Asian Taxa. Turk. J. Bot. 28, 139–145.
- 454
- 455 Reduron, J.P., 2007. Ombellifères de France. Bulletin de la Société Botanique du centre ouest,
 456 3, 1260-1300.
- 457
- Rubiolo, P., Matteodo, M., Riccio, G., Ballero, M., Christen, P., Fleury-Souverain, S.,
 Veuthey, J.L., Bicchi, C., 2006. Analytical discrimination of poisonous and non-poisonous
 chemotypes of giant fennel (*Ferula communis* L.) through their biologically active and
 volatile fractions. J. Agri. Food. Chem., 54, 7556-7563.
- 462
- Sacchetti, G., Appendino, G., Ballero, M., Loy, C., Poli, F., 2003. Vittae fluorescence as a
 tool to differentiate between poisonous and non-poisonous populations of giant fennel (Ferula
 communis) of the island Sardinia (Italy). Biochem. Syst. Ecol. 31, 527–534.
- 466

467 Shlosberg, A. 2011. Plant Toxicoses in Israel. Israel Journal of Veterinary Medicine. 66, 171-174.

- 469 Shlosberg, A., Egyed, M.N., 1985. Experimental *Ferula communis* (giant fennel) Toxicosis in Sheep.
- 470 Zentralblatt für Veterinärmedizin Reihe A, 32, 778–784.
- 471
- 472 Valle, M.G., Appendino, G., Nano, G.M., Picci, V., 1986. Prenylated coumarin and
- 473 sesquiterpenoids from Ferula communis. Phytochemistry. 26, 253–256.
- 474
- 475

Genus	Species	Subspecies	Varieties	
	communis L.	communis	communis	
		brevifolia	brevifolia	
Ferula		genuina BURNAT		
r eruia		catalaunica	catalaunica	
		caiaiaunica	microcarpa CAUWET-MAR	
	glauca L.			
	tingitana L.			
	arrigonii BOCCHIER	I		
		7.		
Table 1	: Species, subspecies and	d varieties of <i>Ferula sp.</i>	The present varieties in France	
			The present varieties in France	
	: Species, subspecies and a subspecies a		The present varieties in France	
			The present varieties in France	
			The present varieties in France	
			The present varieties in France	
			The present varieties in France	
			The present varieties in France	
			The present varieties in France	
			The present varieties in France	
			The present varieties in France	
			The present varieties in France	
			The present varieties in France	
			The present varieties in France	
			The present varieties in France	

N $(\mu g/g DM)$ $(\mu g/g DM)$ ntinental France140149.7 (37.9-562.4)^A181.8 (112.4-271.4)^Arsicafrom South761.5 (34.9-853.3)0 (0-16.2)^Afrom North2029.4 (12.9-44.5)^{ABC}49.8(25.1-100.1)^Bgeria74853 (2461-7133)^{BDE}75.7 (0.0-174.2)ia35765 (3198-6488)^{CFG}0.0 (0.0-402.4)tugal36.5 (1.5-9.3)^{DF}0.0 (0-0)^Cinin1138.80.0sisia329.8 (4.5-32.1)^{EG}52.6 (3.9-76.9)	F. communis communis from		Ferulenol	Ferprenin
from South 7 $61.5 (34.9-853.3)$ $0 (0-16.2)^A$ from North 20 $29.4 (12.9-44.5)^{ABC}$ $49.8(25.1-100.1)^B$ geria 7 $4853 (2461-7133)^{BDE}$ $75.7 (0.0-174.2)$ ia 3 $5765 (3198-6488)^{CFG}$ $0.0 (0.0-402.4)$ tugal 3 $6.5 (1.5-9.3)^{DF}$ $0.0 (0.0)^C$ iin 1 138.8 0.0 nisia 3 $29.8 (4.5-32.1)^{EG}$ $52.6 (3.9-76.9)$ skal-Wallis P-value <0.0001 <0.0001				-
from South7 $61.5 (34.9-853.3)$ $0 (0-16.2)^A$ from North20 $29.4 (12.9-44.5)^{ABC}$ $49.8(25.1-100.1)^B$ geria7 $4853 (2461-7133)^{BDE}$ $75.7 (0.0-174.2)$ ia3 $5765 (3198-6488)^{CFG}$ $0.0 (0.0-402.4)$ tugal3 $6.5 (1.5-9.3)^{DF}$ $0.0 (0.0)^C$ in1 138.8 0.0 nisia3 $29.8 (4.5-32.1)^{EG}$ $52.6 (3.9-76.9)$ tskal-Wallis P-value <0.0001 <0.0001 skal-Wallis P-valuevalues are presented as median and numbersthe third quartile. N is the number of samples. Values in the same of	Continental France	140	149.7 (37.9-562.4) ^A	181.8 (112.4-271.4) ^{ABC}
from North 20 $29.4 (12.9-44.5)^{ABC}$ $49.8(25.1-100.1)^B$ eeria 7 $4853 (2461-7133)^{BDE}$ $75.7 (0.0-174.2)$ ia 3 $5765 (3198-6488)^{CFG}$ $0.0 (0.0-402.4)$ tugal 3 $6.5 (1.5-9.3)^{DF}$ $0.0 (0.0)^C$ iin 1 138.8 0.0 nisia 3 $29.8 (4.5-32.1)^{EG}$ $52.6 (3.9-76.9)$ tskal-Wallis P-value <0.0001 <0.0001	Corsica			
geria 7 $4853 (2461-7133)^{BDE}$ $75.7 (0.0-174.2)$ ia 3 $5765 (3198-6488)^{CFG}$ $0.0 (0.0-402.4)$ tugal 3 $6.5 (1.5-9.3)^{DF}$ $0.0 (0.0)^{C}$ in 1 138.8 0.0 nisia 3 $29.8 (4.5-32.1)^{EG}$ $52.6 (3.9-76.9)$ tskal-Wallis P-value <0.0001 <0.0001	from South	7	61.5 (34.9-853.3)	0 (0-16.2) ^A
ia 3 $5765 (3198-6488)^{CFG}$ 0.0 (0.0-402.4) tugal 3 $6.5 (1.5-9.3)^{DF}$ 0.0 (0-0) ^C in 1 138.8 0.0 tisia 3 29.8 (4.5-32.1) ^{EG} 52.6 (3.9-76.9) tskal-Wallis P-value <0.0001 <0.0001 ble 2 : Levels of ferulenol and ferprenin in Giant fennel leaves of Fr editerranean countries. Values are presented as median and numbers at the third quartile. N is the number of samples. Values in the same of	from North	20	29.4 (12.9-44.5) ^{ABC}	49.8(25.1-100.1) ^B
tugal3 $6.5 (1.5-9.3)^{DF}$ $0.0 (0-0)^{C}$ iin1138.8 0.0 nisia329.8 $(4.5-32.1)^{EG}$ $52.6 (3.9-76.9)$ iskal-Wallis P-value< 0.0001 < 0.0001 ble 2 : Levels of ferulenol and ferprenin in Giant fennel leaves of Freediterranean countries. Values are presented as median and numbersd the third quartile. N is the number of samples. Values in the same of	Algeria	7	4853 (2461-7133) ^{BDE}	75.7 (0.0-174.2)
in1138.80.0nisia3 $29.8 (4.5-32.1)^{EG}$ $52.6 (3.9-76.9)$ Iskal-Wallis P-value<0.0001	Italia	3	5765 (3198-6488) ^{CFG}	0.0 (0.0-402.4)
nisia 3 29.8 (4.5-32.1) ^{EG} 52.6 (3.9-76.9) iskal-Wallis P-value <0.0001	Portugal	3	6.5 (1.5-9.3) ^{DF}	0.0 (0-0) ^C
uskal-Wallis P-value <0.0001	Spain	1	138.8	0.0
ble 2 : Levels of ferulenol and ferprenin in Giant fennel leaves of Frediterranean countries. Values are presented as median and numbers I the third quartile. N is the number of samples. Values in the same of the same of samples.	Tunisia	3	29.8 (4.5-32.1) ^{EG}	52.6 (3.9-76.9)
editerranean countries. Values are presented as median and numbers I the third quartile. N is the number of samples. Values in the same of	Kruskal-Wallis P-value		<0.0001	<0.0001
d the third quartile. N is the number of samples. Values in the same of	Table 2 : Levels of ferulen	ol an	d ferprenin in Giant	fennel leaves of Fran
	Mediterranean countries. V	alues	s are presented as m	edian and numbers in
perscript letter are significantly different.	and the third quartile. N is	the n	umber of samples. V	alues in the same col
	superscript letter are signif	icantl	y different.	

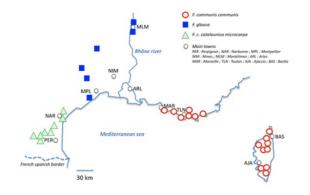


Figure 1

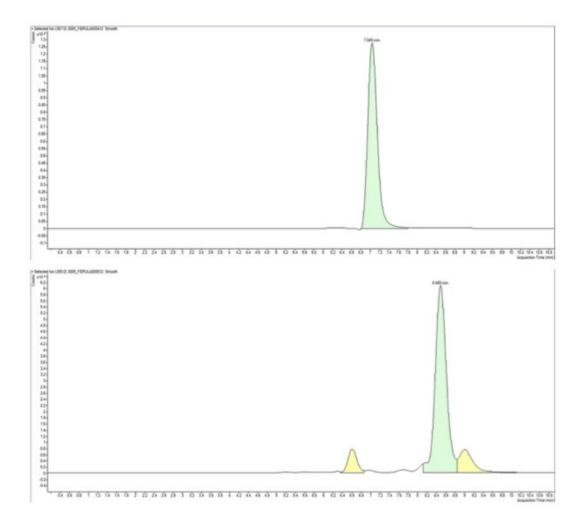


Figure 2, A & B

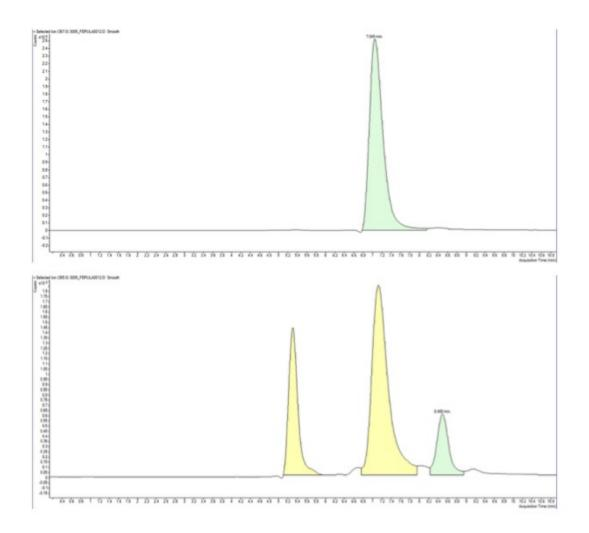
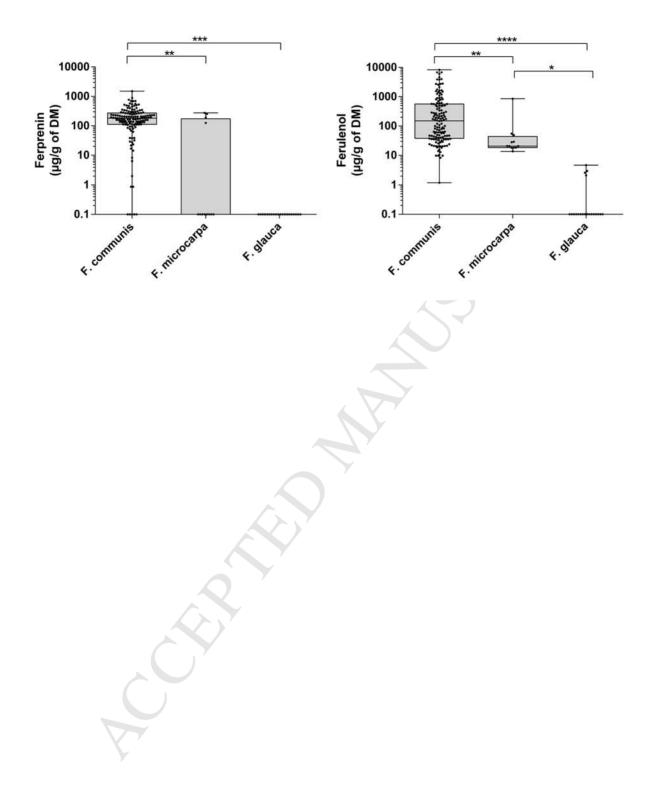

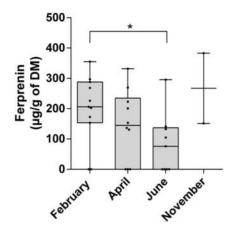
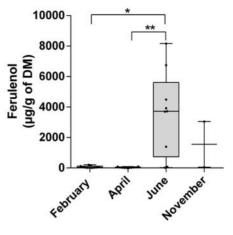


Figure 2, C & D

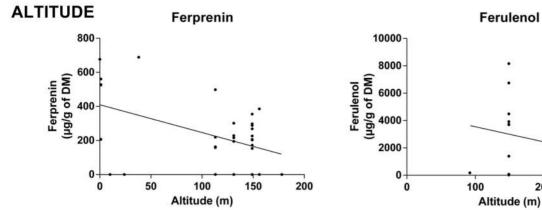


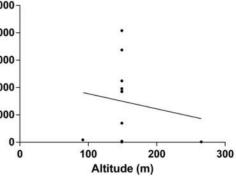




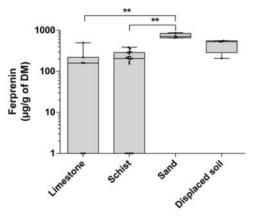


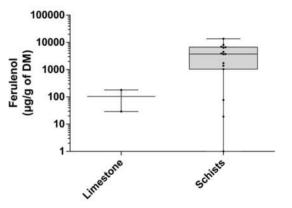
CHR MAN











- 1. Ferula communis is the most widespread species of the genus in France
- 2. Ferulenol and ferprenin were detected in leaves of Ferula of France
- 3. Distribution of ferulenol and ferprenin is different between botanical varieties
- 4. Concentrations of prenylated coumarins are highly variable between plants
- 5. Season, soil and altitude seem to influence concentrations of prenylated coumarins