

Identifying early modern human ecological niche expansions and associated cultural dynamics in the South African Middle Stone Age

Francesco D'errico, William E. Banks, Dan Warren, Giovanni Sgubin, Karen van Niekerk, Christopher Henshilwood, Anne-Laure Daniau, Maria Fernanda Sánchez Goñi

► To cite this version:

Francesco D'errico, William E. Banks, Dan Warren, Giovanni Sgubin, Karen van Niekerk, et al.. Identifying early modern human ecological niche expansions and associated cultural dynamics in the South African Middle Stone Age. Proceedings of the National Academy of Sciences of the United States of America, 2017, 114 (30), pp.7869-7876. 10.1073/pnas.1620752114 . hal-02118356

HAL Id: hal-02118356 https://hal.science/hal-02118356

Submitted on 16 Nov 2020

HAL is a multi-disciplinary open access archive for the deposit and dissemination of scientific research documents, whether they are published or not. The documents may come from teaching and research institutions in France or abroad, or from public or private research centers.

L'archive ouverte pluridisciplinaire **HAL**, est destinée au dépôt et à la diffusion de documents scientifiques de niveau recherche, publiés ou non, émanant des établissements d'enseignement et de recherche français ou étrangers, des laboratoires publics ou privés.

69

70

Identifying Early Modern Human ecological niche expansions and associated cultural dynamics in the South African Middle Stone Age

Francesco d'Errico¹, William Banks¹, Dan Warren², Giovanni Sgubin¹, Karen van Niekerk³, Christopher Henshilwood³, Anne-Laure Daniau¹, Maria Fernanda Sánchez Goñi⁴

¹French National Centre for Scientific Research, ²Okinawa Institute of Science and Technology, ³University of Bergen, ⁴EPHE PSL Research University

Submitted to Proceedings of the National Academy of Sciences of the United States of America

The archaeological record shows that typically human cultural traits emerged at different times, in different parts of the world, and among different hominin taxa. This suggests that their emergence is the outcome of complex and non-linear evolutionary trajectories-influenced by environmental, demographic and social factors-that need to be understood and traced at regional scales. The application of predictive algorithms using archaeological and paleoenvironmental data allows one to estimate the ecological niches occupied by past human populations and identify niche changes through time, thus providing the possibility of investigating relationships between cultural innovations and possible niche shifts. By using such methods to examine two key southern Africa archaeological cultures, the Still Bay (76-71 thousand years ago; ka) and the Howiesons Poort (66-59 ka), we identify a niche shift characterized by a significant expansion in the breadth of the Howiesons Poort ecological niche. This expansion is coincident with aridification occurring across Marine Isotope Stage 4 (ca. 72-60 ka) and especially pronounced at 60 ka. We argue that this niche shift was made possible by the development of a flexible technological system, reliant on composite tools and cultural transmission strategies based more on "product copying" rather than "process copying". These results counter the one nicheone human taxon equation. They indicate that what makes our cultures, and probably those of other members of our lineage, unique is their flexibility and ability to produce innovations that allow a population to shift its ecological niche.

Middle Stone Age | Still Bay | Howiesons Poort | Ecological Niche Modeling | Paleoclimate

Research on animal behavior has made it clear that culture represents a second inheritance system that may have changed the dynamics of evolution on a broad scale (1–3). Understanding how this process has affected the evolution of our genus is a major challenge in Paleoanthropology. In what ways, and through what phases of evolutionary history, has human culture extended beyond that seen in other species? Were the cultural adaptations and associated cultural innovations that we observe in the archaeological record the direct consequence of our biological evolution or are they the outcome of mechanisms largely independent of it? In our lineage, if cultural innovations were directly linked to classic Darwinian evolutionary processes-such as isolation, random mutation, selection and speciation-one would expect a clear correspondence between the emergence of a new species and a related set of novel cultural behaviors. By shaping a new hominin species, natural selection would provide this species with a new cognitive setting resulting in the capacity for particular cultural innovations or behaviors. Such a mechanism would provide the possibility for cultural variability but would narrow its range of expression to the species' biologically dictated potential. Although some would still argue that there is a direct link between cultural behavior and hominin taxonomy and, as a consequence, that the typically human secondary inheritance system only emerged with

2 3

4 5

6 7

8 9

10

11

12 13

14

15

16

17

18

19

20

21

22 23

24

25 26 27

28

29

30

31

32

33

34

35

36

37

38

39

40

41

42

43

44

45

46

47

48

49

50

51

52

53 54

55

56

57

58

59

60

61

62

63

64

65

66

67

68

our species, archaeological and paleogenetic research conducted over the last 20 years challenge such a view.

Firstly, for periods < 200 thousand years ago (ka), it is difficult to attribute a particular cognition and resulting cultural behavior to a particular fossil species since paleogenetic evidence shows that significant interbreeding occurred between Neanderthals, Denisovans, and anatomically modern humans (AMH) (4-6), thus blurring the concept of fossil species that many paleoanthropologists had in the past when interpreting morphological differences between human remains. Each new round of publications concerning paleogenetics shows that we are confronted with a complex network of genetic relationships rather than distinct and simple lines of evolutionary descent. There is no reason to assume that such a pattern did not characterize other phases of our lineage's evolution.

Secondly, archaeological discoveries show that the cultural innovations generally seen as reflecting modern cognition and behavior did not emerge as a single package in conjunction with the appearance of our species in Africa. We know that AMH emerged in Africa between 200-160 ka (ky cal BP) (7-9), but some behaviors considered as 'modern' are present in Africa before this speciation event. Ochre use appears at around 300 ka (10), and laminar blade production is observed perhaps as early as 500 ka (11). Other modern cultural traits are only observed in the African archaeological record after ca. 100 ka. This is the case with heating of stone to facilitate knapping or retouching, pressure flaked bifacial projectile points, microlithic armatures, mastic-facilitated hafting of stone tools, formal bone tools, abstract engravings, the production of paint and pigment containers, personal ornaments, and primary burials (12-15). Furthermore, many key cultural innovations are present outside Africa well prior to AMH dispersal. In Europe, Neanderthals employed pigment at many sites by at least 250-200 ka. They also used complex lithic technologies, composite tools, and complex hafting techniques by at least 180 ka (16). At Bruniquel, France, Neanderthals broke and moved four tons of stalagmites in order to build a circular structure deep within a cave 176 ka (17). At a number of sites, starting at 130 ka they used raptor claws and feathers, probably for symbolic activities (18, 19). They made abstract designs on a variety of media (20, 21). Neanderthals in the Near East and Europe engaged very early in a variety of

Reserved for Publication Footnotes




Fig. 2. Left: Still Bay artifacts (a: bifacial points made of quartz and silcrete; b: perforated *Nassarius kraussianus* shell beads; c: bone points and an awl; d: engraved ochre fragments; e: ochre fragment shaped by grinding. Right: Howiesons Poort artifacts (f: segment made of hornfels, g: segments made of quarzt; h: flake and segments bearing residues of mastic; i: engraved ostrich egg shells; j: ochre fragments shaped by grinding; k: bone point and awl; a-b: Blombos Cave; f, g, k: Sibudu Cave; h, I, j: Diepkloof Shelter. Scales = 1 cm. Sources: a (41); b (photos by FdE and CH); c (98); d (12); e (photo by CH); f (53); g (99); h (59); i (61); j (100); k (55).

funerary practices including deliberate burials with simple grave goods. The last Neanderthals in Italy and France produced formal bone tools. They also produced a variety of personal ornaments consisting of animal teeth, fossils, and marine shells, some of which were colored with ochre (22, 23). Additionally, isolated occurrences of innovative cultural traits are recorded at much older sites in Europe and Asia (24), and well-established innovations (e.g., Middle Stone Age shell beads) disappear abruptly from the archaeological record and similar behaviors later reappear in different forms and sometimes on different media (14, 25).

This evidence demonstrates that typically modern human cultural traits emerged at different times, in different parts of the world, and among different hominin taxa. Such taxa appear more and more to be the phenotypic expression of a largely shared, plastic cognition (26, 27), and the emergence of typically human innovations the result of complex and non-linear evolutionary trajectories that need to be understood and traced at regional scales.

It is clear that cultural innovations were triggered by several interconnected and dynamic factors, likely biological, environmental and cultural. Since speciation does not appear to have played a role in the emergence of key innovations, we need to explore the potential for relationships between biology and culture at the population level, and in particular within those past African populations that first developed behaviors that incorporated suites of these traits. Such an endeavor, though, is handicapped on the biological side by a sparse Upper Pleistocene hominin fossil record, the absence of pre-Holocene paleogenetic data, and a long history of human presence and intra-continental dispersals that complicate interpretations of modern genetic data. Understanding how AMH were biologically structured in the Middle Stone Age is also hampered by the fact that, as recently shown by genetic analyses (6, 28) highlighting the introgression of archaic genes into the African gene pool, they were certainly not ubiquitous across the continent. In order to overcome such limitations, research has focused on better defining the nature and chronology of the cultural entities that may reflect past population structure and distributions (29, 30), in addition to documenting the complexity of innovations recorded in the Middle Stone Age and exploring their social and cognitive implications (31–33). Others have attempted to identify a correspondence between environmental or climatic variability and the emergence of cultural innovations in the hope of identifying causal links (34–38). These attempts, though, have no designed means, apart

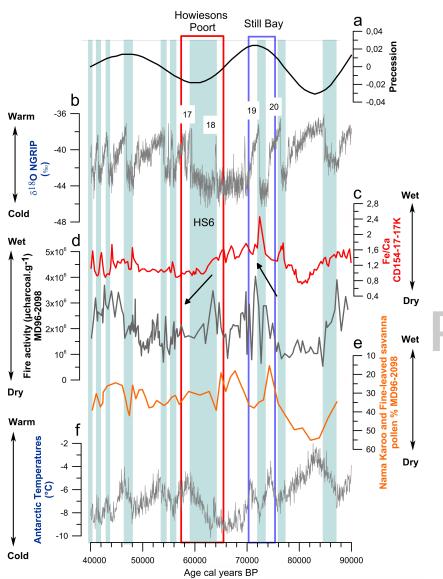


Fig. 3. Climate variability during the time interval 90 ka and 40 ka encompassing the Middle Stone Age cultures Still Bay (76–71 ka: blue rectangle) and Howiesons Poort (66-59 ka: red rectangle). From top to bottom: a) Precession index (101); b) NGRIP δ^{18} O curve on the GICC05 chronology (68); c) Fe/Ca curve from core CD154-17-17K collected from the Eastern Cape margin indicating changes in river discharge (38); d) Microcharcoal particle concentration curve from core MD96-2098 collected off the Orange River on the western South African margin indicating changes in fire regime and precipitation (65) (this study); e) Nama Karoo and Fine-leaved savannah pollen percentage record from core MD96-2098 indicating changes in precipitation (67); and f) Temperature curve for Antarctica from the EPICA ice core (102). Arrows situated between curves (c) and (d) indicate long-term trends in humidity during the Still Bay and Howiesons Poort intervals.

from recurrence, with which to verify the hypothesis that climate may have influenced culture, to identify the suites of environmental parameters (i.e., the ecological niche) within which each archaeological culture operated, nor to evaluate how these relationships varied through space and time. The emergence of key cultural innovations in our lineage may reflect changes in the nature of such relationships. Identifying and disentangling such relationships is a key challenge for the involved disciplines. The failure to do so may result in oversimplified scenarios. For example, Ziegler et al. (38) conclude that cultural innovations during the Middle Stone Age in southern Africa were triggered by periods of humidity that produced higher levels of biomass and consequent increases in human population density. This scenario, however, only relies on the mean age of each culture and climatic conditions associated with those means, and it does not take into consideration the full age range of each recognized archaeological culture. Furthermore, their model insinuates hiatuses in the archaeological record following the post-Howiesons Poort that are not seen in most southern African archaeological sequences.

In a previous study, we stressed the need to consider the relationship between past human cultures and environment as a dynamic process that occurred at a regional level (39). We argued that to do so, one needs to develop heuristic tools that enable the quantitative comparison and evaluation of individual cultural trajectories, their associated behavioural changes through time, and the mechanisms that operated behind such trends. This may allow for the identification of points in time during which human cultures substantially reorganized their second inheritance systems thus moving closer to the system characteristic of historically known and present-day populations.

A regional cultural trajectory can be conceived of as a succes-sion of cultural packages, which we term cohesive adaptive sys-tems. A cohesive adaptive system is a cultural entity characterized by shared and transmitted knowledge reflected by a recognizable suite of cultural traits that a population uses to operate within both cultural and environmental contexts (39). This concept dif-fers from that of 'technocomplex' or 'archaeological culture', com-monly employed in archaeology, in that exploited environmental conditions (i.e., the eco-cultural niche) contribute to the defini-tion a past cultural adaption. When faced with successive climate changes, a cohesive adaptive system can conserve, expand, or contract its ecological niche, with 'ecological niche' being defined

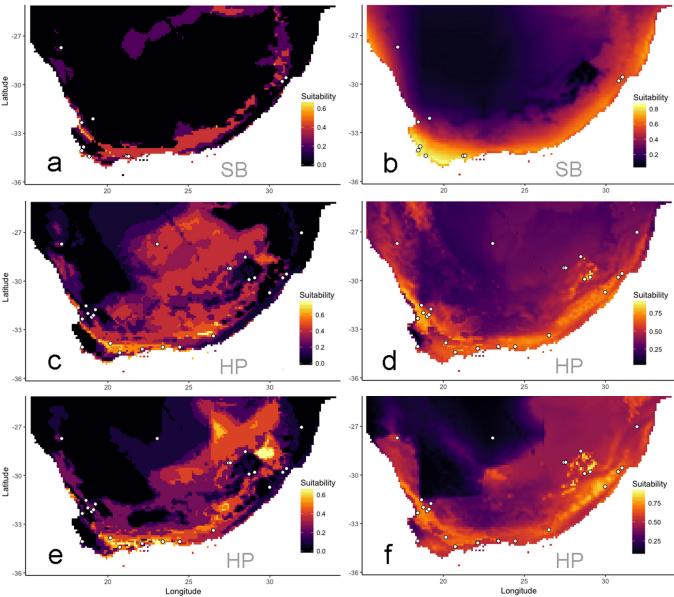


Fig. 4. Ecological niche predictions for the Still Bay (SB) archaeological culture at 72 ka (a, b), the Howiesons Poort (HP) archaeological culture at 66 ka (c, d), and the HP at 60 ka (e, f) produced with Bioclim and Maxent, respectively.

in the Grinnellian sense as the environmental and resources conditions suitable for a species or population (40). Associated cultural traits, and the way in which they were transmitted, may also evolve in such situations and highlight significant changes in the way in which culture influenced human populations. Research strategies have been developed to investigate such interactions.

Predictive algorithms, originally created in the field of ecology, are able to estimate the ecological niche occupied by a past cohesive adaptive system (i.e., the eco-cultural niche) by using the geographic locations of archaeological sites where the cohesive adaptive system has been recognized along with chronologically relevant paleoenvironmental data. Using these data, the predictive algorithms first identify the environmental parameters shared among the archaeological sites and define the relationships between these parameters. These relationships are then used to estimate a cohesive adaptive system's ecological niche. Another important capacity of these algorithms is that they can be used to examine niches between time periods thereby allowing one to determine whether or not successive populations exploited different niches. By comparing the material cultures of two or more successive cohesive adaptive systems, and taking into account environmental frameworks within which they operated, one can evaluate whether or not cultural innovations were a response to environmental fluctuations. Equally as important, one can identify the degree of resilience of a cohesive adaptive system to environmental change.

The goal of this study is to apply this approach for the first time to two key Middle Stone Age archaeological cultures, the Still Bay (SB) and the Howiesons Poort (HP) of southern Africa. The SB represents the first known cultural adaptation in which technological and symbolic innovations of a comparable complex-ity to those seen in modern hunter-gatherers appears as a coher-ent and recognizable package. After a possible hiatus, we observe a new archaeological culture, termed the HP, characterized by dramatically different and simplified lithic technology, as well as markedly different symbolic material culture. The available archaeological and paleoenvironmental datasets of this period are of sufficient resolution to make this period of the Middle

545 546 547

593 598

599

600

601

602

603

604

605

606

607

608

609

610

611

612

576

557 558 559 Stone Age an ideal laboratory for exploring how typically human behavioral packages arose and evolved in one particular region and for identifying potential mechanisms at work.

Cultural and Chronological Contexts

The Still Bay

This archaeological culture, observed at sites located in coastal areas of southern Africa and predominantly concentrated in southwestern regions (Fig. 1), is characterized by the production of bifacial foliate points, often made from fine-grained, non-local lithic materials (Fig. 2a). At the key site of Blombos Cave, the majority of these points have been heat-treated prior to flaking with hard and soft hammer percussion, and finished using a technique termed pressure flaking. The latter allows for more refined shaping of the object by giving the knapper better control over its final form. Modern-day experiments indicate that this knapping technology requires a long period of apprenticeship. SB bifaces were multifunctional and served as both projectiles and cutting tools. Examinations of SB lithic assemblages (41) show that these bifaces were often repeatedly resharpened and had long use-lives indicating that they formed a curated component of the SB lithic toolkit. The SB is also the first archaeological culture in which formal bone tools (i.e. artefacts made of animal osseous material shaped with techniques, such as scraping, grinding and incising, specifically conceived for these materials) are observed at multiple sites rather than as rare elements in single assemblages. Technological and functional studies show that the two different classes of tool-projectiles and awls (Fig. 2c)-were produced with different techniques and that special attention was paid to the finishing of the bone projectile points, suggesting that they were highly valued and possible status items. The SB is also the first archaeological culture in southern Africa associated with personal ornaments. These take the form of marine shells (Nassarius kraussianus) that were deliberately perforated, stained with ochre, and strung together in a variety of arrangements (33) (Fig. 2b). Use-wear analyses indicate that they were worn for extended periods of time (42). Other elements of SB symbolic material culture include elaborately engraved abstract patterns on ochre pieces (Fig. 2d), as well as more simple engravings on bone items. Also present in assemblages are ochre pieces bearing traces indicating that they were processed in order to produce red powder (Fig. 2e), which likely was used for both functional and symbolic purposes.

With respect to chronology, a majority of SB sites have yielded optically stimulated luminescence (OSL) ages that range between 76 ka and 71 ka (34, 43-45). Debate exists as to accuracy of this range due to older OSL and thermoluminescence (TL) dates from Diepkloof rockshelter (45–48). Since the inexplicably older set of dates from Diepkloof remains a unicum, we will use the currently accepted chronology (45, 49, 50). Debate also exists as to whether this culture is technologically homogeneous or rather characterized by regional and temporal variability (41). This, however, remains an open issue due to a lack of chronological resolution and the small number of contextually reliable archaeological assemblages.

The Howiesons Poort

This archaeological culture, observed in both coastal and inland regions of southwestern and northeastern South Africa (Fig. 1), is principally characterized by the presence of backed blades and bladelets (i.e., lithic blades steeply retouched on one side to form crescent-shaped segments) (Fig. 2f, g) that were predominantly used as components in composite hunting weapons. These tools, while not highly standardized dimensionally or morphologically, were made with a lithic reduction system that was geared towards the production of thin, straight blades, some of which were retouched to make this culture's fossil directeur along with denticulated tools (29, 41, 51). Raw materials used for the lithic technology were predominantly local or near-local

in origin, in clear contrast to what is seen for SB bifaces. Similar 613 to the SB, though, HP groups also sometimes heated lithic raw 614 materials before they were reduced to produce blades (52) and 615 occasionally used pressure flaking (53). Bifacial points are absent 616 in the HP, with the exception of a single site where specimens that 617 are smaller and of lower quality have been recovered (54). Bone 618 tools recovered from HP sites consist of awls, pressure flakers, 619 shaped splintered pieces (pièces esquillées), and small projectile 620 points (55) (Fig. 2k). It has been argued that HP backed segments 621 622 and bone points were used as bow-delivered arrow points based 623 on use-wear, fracture patterns, and morphometrics (56-58). The 624 interpretation that these tools were hafted is supported by the presence of mastic remnants observed on some backed pieces 625 (31, 59) (Fig. 2h). At present, with the exception of a perforated 626 conus shell found within an infant burial at Border Cave (60), 627 personal ornaments are lacking in HP assemblages, and undis-628 puted symbolic behavior is limited to the decoration of ostrich 629 egg shell water containers with a variety of abstract designs made 630 631 up of linear engravings (51, 61) (Fig. 2i). Red ochre (Fig. 2j), also sometimes incorporated into mastic mixtures, was widely used by 632 HP groups. 633 634

The HP has predominantly been dated with OSL and TL techniques and appears to have lasted for a slightly longer period 635 636 of time than the SB. HP dates range between roughly 66 ka and 637 59 ka (34, 51, 62). As with the SB, some OSL dates of the HP at 638 Diepkloof are significantly older (47, 48) than the corpus of dates available from other South African sites, as well as from other 639 640 OSL dates obtained at the same site (63). Based on the fact that 641 the newly re-calculated dates for the Diepkloof HP (63) cluster 642 with the HP dates from other dated contexts (50), we will use the 643 66–59 ka range as the chronological interval for the HP in this 644 study. Shortly after ca. 59 ka, we observe the appearance of the 645 post-Howiesons Poort archaeological culture. 646

647

648

649

650

651

652

653

654

655

656

657

658

659

660

661

Paleoenvironmental Context

These two archaeological cultures occurred during two very different climatic phases (Fig. 3). At the orbital scale, the SB occurs in a phase of precession maximum during which one observes higher seasonality and an increase in precipitation in the Southern Hemisphere (64-67). To the contrary, the HP is contemporaneous with a decrease in precession with the minimum reached towards its end (ca. 60-59 ka). This resulted in lower seasonality and drier conditions (SI Appendix, Fig. S1). In addition to orbital climatic variability, SB and HP cultures were also subjected to suborbital climatic fluctuations, the so-called Dansgaard-Oeschger (D-O) cycles expressed over Greenland by alternating cold stadials and temperate interstadials, as well as intermittent and extreme cooling episodes recorded in the North Atlantic, termed Heinrich Stadials. These millennial-scale events are also recorded in Antarctic paleoclimatic records.

662 The SB occurs during a period comprised by Greenland 663 Interstadial (GI) 20, Greenland Stadial (GS) 20, and GI 19 (Fig. 664 3) (68). This culture disappears from the archaeological record 665 during the initial phase of GS 19 (GS 19.2). The HP appears 666 towards the end of GS 19 and is present across GI 18 and GS 667 18 (ca. 64.4-59.4 ka, which corresponds to Heinrich Stadial (HS) 668 6) (69). The suite of diagnostic elements characteristic of this 669 archaeological culture are no longer present by ca. 59-58 ka, a 670 period marked by rapid climatic oscillations (i.e., GI 17.1, GS 671 17.1, GI 16.2, GS 16.2). It is following this interval that the Post-672 Howiesons Poort adaptation appears.

673 The impact of the D-O millennial scale climatic variability 674 and HSs on the Southern Hemisphere regional climates has 675 been recently investigated. Model experiments and climate recon-676 structions suggest that GS and HS events resulted in increased 677 sea surface temperatures and humidity in the South Atlantic 678 and Southwestern Indian Ocean (70-74). For southern Africa, 679 Ziegler et al. (38) examined the elemental composition of marine 680

Footline Author

PNAS | Issue Date | Volume | Issue Number | 5

681 sediments from an Indian Ocean core and proposed that GS 682 and HS events are characterized by increased erosion reflecting 683 higher precipitation that triggered increases in vegetation cover 684 and biomass. Recent research has provided direct data concern-685 ing vegetation cover and biomass for this region. Pollen and 686 microcharcoal records from marine core MD96-2098, retrieved 687 off southwestern Africa (65, 67) (this study), show repeated 688 millennial-scale changes in humidity during the last glacial period 689 that also indicate, within the uncertainties of the independent ice 690 and marine chronologies, that GS and HS events were associated 691 with increases in humidity. Such increases are inferred from 692 peaks in microcharcoal concentration due to grass-fueled fires 693 and decreases in pollen from vegetation characteristic of open 694 environments, such as Nama Karoo and fine-leaved savanna (Fig. 695 3d, e). However, when the entire chronological interval for both 696 the SB and HP is taken into account, a more complex climatic pattern is observed, characterized by an alternation of wet and 697 698 dry events. Despite this variability, the general pattern revealed 699 by all available continental proxies across the entire range of each archaeological culture shows an overall trend towards higher 700 701 humidity during the SB and generally dryer conditions during the 702 HP. The contradictory pattern proposed by Ziegler et al. (38) is 703 probably due to the fact that they do not consider the entire range 704 of these two cultures, but rather only look at the humidity trends 705 coincident with each culture's mean age. 706

Materials and Methods

Paleoclimate modeling

707

708

709

710

711

712

713

714

715

716

717

718

719

720

721

722

724

725

727

729

731

732

733

734

735

736

737

738

739

740

741

742

743

744

745

To estimate ecological niches exploited by the SB and HP, we used paleoclimatic and vegetation simulations produced by Woillez and collaborators (66) (SI Appendix, Paleoclimatic simulations) for the periods of 72 ka and 60 ka. Since the two simulations are primarily constrained by orbital parameters and do not estimate sub-orbital variability, we used the 72 ka simulation to represent climatic and environmental conditions for the SB and the initial HP (ca. 66-63 ka), and the 60 ka simulation to represent conditions for the terminal HP (ca. 63-59 ka). The use of the 72 ka simulation as a proxy for climatic conditions of the initial HP is justified by the relatively high humidity observed at the onset of HS6, as evidenced by vegetation, fire activity, and erosion proxies (Fig. 3e, d, c, respectively). To estimate the SB and HP eco-cultural niches, we used temperature of the coldest month, maximum precipitation, minimum precipitation, mean annual precipitation, mean annual temperature, and a measure of biomass from the relevant paleoclimatic simulations.

Ecological Niche Modeling and Hypothesis Testing

723 In order to reconstruct the potential ecological (eco-cultural) niches exploited by the SB and HP and evaluate whether cultural changes between the two are associated with an ecological niche shift, we constructed a georeferenced list of archaeological sites with levels that can be securely attributed to 726 one of these cultures (Fig. 1; Table S1). We then used these occurrence data to conduct tests using both Bioclim (75) and Maxent (76) predictive algorithms 728 within the 'dismo' R package (77, 78) (see SI Appendix, Ecological Niche Modeling). We use these two algorithms in order to explore the differences seen when models are allowed to extrapolate freely into combinations of 730 environments that were unavailable during model training (Maxent) versus models that are constrained so that they do not extrapolate beyond the minima and maxima of the marginal environmental distributions of the examined population (Bioclim). Due to Maxent's ability to extrapolate, we anticipate that similarity between different target populations will generally be seen to be higher when environmental niches are modeled using Maxent as opposed to Bioclim. With these two algorithms we reconstructed both SB and HP niches using relevant climatic outputs and simulated biomass from the 72 ka simulation and compared these results. We also reconstructed the HP niche using simulation outputs for 60 ka and compared these estimations to those of the SB at 72 ka. A series of Monte Carlo randomization tests were conducted to assess the differences in the set of environments occupied by each culture. This approach is based on widely used methods in evolutionary ecology (the "background" or "similarity" test) (79, 80) that are used to assess whether two populations exhibit statistically significant differences in their environmental tolerances or associations (SI Appendix, Ecological Niche Modeling). We also conducted tests using measures of niche breadth (81, 82) to determine whether any observed differences between the two cultures' environmental niches represent a statistically significant expansion of the niche. Because some of these evaluations were conducted using 746 different climate layers for the SB and HP (72 ka and 60 ka, respectively), 747 modifications that employ Latin hypercube sampling were made to the 748 background similarity tests (SI Appendix, Ecological Niche Modeling; Fig. S2).

Results

Niche estimations and similarity evaluations

Niche estimations for the SB at 72 ka produced with Bioclim and Maxent both indicate a high probability of presence primarily restricted to the extreme southern and eastern portions of present-day South Africa (Fig. 4a, b). The most noticeable differences are that the Maxent prediction includes areas in the southwestern Cape as well as immediately coastal regions along the southeastern and eastern coasts. This broader Maxent prediction is due to this algorithm's propensity to extrapolate into environments not directly associated with the input occurrence data (i.e., archaeological sites). The predicted niches for the HP at 66 ka, produced with the proxy 72 ka outputs, include those regions predicted for the SB, as well as more inland areas including the Great Escarpment, the Highveld and Kaap Plateau, and broader areas within the southwestern Cape and western coastal regions (Fig. 4c, d). The niche estimations for the HP at 60 ka remain geographically broader than those for the SB and still include major inland plateaus but are visibly shifted towards the east and northeast (Fig. 4e, f), which represent areas that were less affected by the eastward expansion of desert areas during Marine Isotope Stage (MIS) 4 (66).

Background similarity tests of overlap between the SB and HP niches both modeled with Maxent using the 72 ka climatic data produced no statistically significant result (SI Appendix, Fig. S3a; Table S2) meaning that their respective niches are not statistically different from one another. As pointed out above, this lack of significant difference between predictions is likely the result (see Materials and Methods) of the employed algorithm. To the contrary, these same tests using Bioclim found instead that SB and HP niche estimations using 72 ka climate outputs were less similar than expected by chance (I-statistic: $p \sim .022$; SI Appendix, Fig. S3c; Table S2). Although HP niche estimates are slightly broader than those of the SB at 72 ka with both Maxent and Bioclim, these differences are not statistically significant (SI Appendix, Fig. S3b, d; Table S2). Niche overlap between Maxent models for the SB at 72 ka and the HP at 60 ka was neither greater nor less than expected by chance (SI Appendix, Fig. S3e; Table S2). However, overlap of Bioclim predictions for the SB at 72 ka and the HP at 60 ka was significantly lower than would be expected by chance (I-statistic: $p \sim .013$; SI Appendix, Fig. S3g; Table S2), indicating that the two cultures occupied different ecological niches. Change in niche breadth between Maxent predictions for the SB at 72 ka and the HP at 60 ka is not statistically different from random expectations, although the approximate p value is fairly low ($p \sim 0.11$) (SI Appendix, Fig. S3f; Table S2), suggesting that a greater sample size might establish the HP niche at 60 ka as significantly broader than the SB at 72 ka. The difference in niche breadth for Bioclim models is greater than expected by chance $(p \sim .027)$ (SI Appendix, Fig. S3h; Table S2), indicating that the HP 60 ka niche is broader than that of the SB at 72 ka and points to an ecological niche expansion.

Discussion and Conclusions

To what extent does this study allow us to understand how human culture extended beyond behavioral adaptations observed in other species? Most species exhibit niche conservatism, contraction or, more rarely, extinction when faced with climate change (83-85). Human populations, however, are unique in their capacity of cumulative culture and associated complex cultural 808 transmission strategies that allow them to potentially adapt to 809 climate change and environmental reorganization via cultural 810 means. We observe such a pattern between the Still Bay and the 811 Howiesons Poort of Southern Africa. The Still Bay was a coastal 812 adaptation that exploited a relatively narrow niche during mild 813 climatic conditions across a large region. To exploit that niche, 814 Still Bay populations developed a variety of complex technologies 815 and symbolic practices, some of which certainly entailed costly 816

Footline Author

modes of cultural transmission. A number of Still Bay cultural 817 818 features, such as bifacial points and complex beadworking, could 819 only be transmitted by communication and learning strategies 820 that emphasize imitation (high fidelity copying) over emulation 821 (low fidelity) (86, 87). Howiesons Poort populations significantly 822 increased the breadth of their niche compared to the Still Bay. 823 This expansion incorporated more arid and high altitude inland 824 environments and demonstrates their ability to successfully cope with the more arid climatic conditions and higher ecological risk 825 associated with MIS 4, and in particular its latter phase. This was 826 827 made possible by developing a cohesive adaptive system reliant 828 on more flexible technologies. The variety of employed lithic 829 raw materials, blank production techniques, methods to retouch 830 and shape those blanks to produce segments, which vary in form 831 and size, are indicative of a flexible toolkit, and in this case one reliant on composite tools. With effective hafting techniques, 832 833 such a toolkit would have been easily repaired and maintained. Due to its modular nature, the Howiesons Poort toolkit could be 834 effectively employed in diverse environments. More importantly, 835 the communicative strategies needed to transmit the knowledge 836 necessary to perpetuate this technology can be based more 837 on "product copying" (emulation) rather than "process copying" 838 839 (imitation). In the latter, morphological similarity is associated with the same, or very similar, manufacturing techniques and 840 841 sequences. For the former, one would expect to see artifacts that are morphologically similar despite being made from a variety of 842 raw materials and techniques, as is observed in the Howiesons 843 Poort. Such patterns could have been the result of a collapse 844 of previously existing long distance cultural networks leading to 845 the formation of more local "traditions", again, which is exactly 846 847 what we observe in Howiesons Poort bone and lithic technologies 848 (53, 55, 88). The mechanism or mechanisms that operated behind 849 such a process remain unclear (e.g., demographic changes, popu-850 lation replacement, cultural drift, etc.). While the Still Bay and Howiesons Poort certainly had adaptive strategies in common, 851 it is probable that their cultural transmission strategies differed. 852 853 Considering the niche and technological changes observed be-854 tween the two cultures, along with the expertise implicit in some Still Bay technological innovations, we propose that training to 855 856 create specialists, or "selective oblique transmission" (89), was used during the Still Bay to effectively convey these complex 857 858 technologies and that this strategy was not, or to a greatly lesser 859 degree, employed during the Howiesons Poort.

Numerous studies support the hypothesis that huntergatherer toolkit structure is driven, in part, by the risk of resource failure, i.e. more diverse and complex toolkits are associated with riskier environments (90–92). Data do not always support this prediction, though, and it has been proposed that the impact of risk on toolkits is dependent on the scale of risk differences among the studied populations (93). The degree of reliance on

- 1. Whiten A, Ayala F, Feldman MD, Laland KN (2017) The Extension of Biology through Culture. *Proc Natl Acad Sci* this issue.
- Whiten A (2017) How Culture Extends the Scope of Evolutionary Biology in the Great Apes. Proc Natl Acad Sci this issue.
- Street SE, Navarrete AF, Reader SM, Laland KN (2017) Coevolution of cultural intelligence, extended life history, sociality and brain size in primates. *Proc Natl Acad Sci* this issue.
- Sankararaman S, et al. (2014) The genomic landscape of Neanderthal ancestry in present-day humans. Nature 507(7492):354–357.
- Sankararaman S, Mallick S, Patterson N, Reich D (2016) The Combined Landscape of Denisovan and Neanderthal Ancestry in Present-Day Humans. *Curr Biol* 26(9):1241–1247.
- Nielsen R, et al. (2017) Tracing the peopling of the world through genomics. *Nature* 541(7637):302–310.
- White TD, et al. (2003) Pleistocene Homo sapiens from Middle Awash, Ethiopia. Nature 423(6941):742–747.
- McDougall I, Brown FH, Fleagle JG (2005) Stratigraphic placement and age of modern humans from Kibish, Ethiopia. *Nature* 433(7027):733–736.
- Gronau I, Hubisz MJ, Gulko B, Danko CG, Siepel A (2011) Bayesian inference of ancient human demography from individual genome sequences. *Nat Genet* 43(10):1031–1034.
- Watts I, Chazan M, Wilkins J (2016) Early Evidence for Brilliant Ritualized Display: Specularite Use in the Northern Cape (South Africa) between ~500 and ~300 Ka. Curr

copying (94), population size (95), and mobility (96) are other 885 factors that may condition toolkit structure. None of these stud-886 ies, however, are able to routinely predict what factors were 887 implicated in shifts in toolkit structure among early AMH, nor 888 address the issue of how past human niches may have changed 889 when shifts in technology were concomitant with major climatic 890 changes. The approach that we have applied here is an effec-891 tive means with which to explore relationships between climate 892 variability and cohesive adaptive systems at key moments in our 893 evolutionary history. Its application to other regions and periods 894 should allow us to follow, at regional scales, the complex inter-895 play between cultural innovation, changes in modes of cultural 896 transmission, and environmental variability. The results of the 897 present study may be improved in the future by producing paleo-898 climatic simulations that capture millennial-scale environmental 899 variability and by developing and employing methods (e.g., date 900 estimations, Bayesian age modeling) that would allow one to 901 902 attribute more precisely archaeological site levels to millennial-903 scale climatic phases. While the former is technically possible, 904 employing such models will not be productive as long as the latter 905 remains beyond our grasp, at least at present. By capturing the 906 main climatic trends characteristic of the end of MIS 5 and MIS 4, our paleoclimatic simulations appear appropriate for examining 907 908 culture-environment relationships when one considers the degree 909 of chronological uncertainty associated with the two targeted 910 cultures. 911

Our results demonstrate that in some early AMH regional cultural trajectories niche expansion was not always associated with cultural complexification (for an opposite case, see (97)). In this study's case, complex cultural behaviors and inferred transmission strategies were replaced during a period of pronounced aridification with more flexible adaptations that were used to exploit a broader ecological niche. Increased cultural complexity and elaborated social learning strategies apparently were not always necessary for a culture to expand its ecological niche. Our findings support the view that the path followed by past human populations to produce adaptations and cultural traits, which most researchers would qualify as typically human, is not the outcome of classic Darwinian evolutionary processes in which the appearance of a new niche is often associated with a new species. Rather, the innovations characteristic of the Howiesons Poort represent cultural exaptation-innovations that use existing skills, techniques and ideas in new ways. The consolidation of these innovations depends on a population's ability to develop, when necessary, new modes of cultural transmission that allow such innovations to be maintained through time.

912

913

914

915

916

917

918

919

920

921

922

923

924

925

926

927

928

929

930

931

932

933

934 935

936

937

938

942

943

946

950

A cknowledgments: This research was conducted with the financial support of the ANR ANR-10-LABX-52, and the European Research Council Advanced Grant, TRACSYMBOLS No. 249587 awarded under the FP7 program.

Anthropol 57(3):287-310.

- Wilkins J, Chazan M (2012) Blade production ~500 thousand years ago at Kathu Pan 1, South Africa: support for a multiple origins hypothesis for early Middle Pleistocene blade technologies. J Archaeol Sci 39(6):1883–1900.
- technologies. J Archaeol Sci 39(6):1883–1900.
 Henshilwood CS, d'Errico F, Watts I (2009) Engraved ochres from the Middle Stone Age levels at Blombos Cave, South Africa. J Hum Evol 57(1):27–47.
 Mourte V Villa P. Henshilwood CS (2010) Engraved pressure Elaking on Lithic Artifacts
 941
- Mourre V, Villa P, Henshilwood CS (2010) Early Use of Pressure Flaking on Lithic Artifacts at Blombos Cave, South Africa. *Science* 330(6004):659–662.
- d'Errico F, Stringer CB (2011) Evolution, revolution or saltation scenario for the emergence of modern cultures? *Philos Trans R Soc B Biol Sci* 366(1567):1060–1069.
- of modern cultures? *Philos Trans R Soc B Biol Sci* 366(1567):1060–1069. 15. Henshilwood CS, et al. (2011) A 100,000-Year-Old Ochre-Processing Workshop at Blombos Cave, South Africa. *Science* 334(6053):219–222. 944 945
- Mazza PPA, et al. (2006) A new Palaeolithic discovery: tar-hafted stone tools in a European Mid-Pleistocene bone-bearing bed. J Archaeol Sci 33(9):1310–1318.
- Mid-Pleistocene bone-bearing bed. J Archaeol Sci 33(9):1310–1318.
 Jaubert J, et al. (2016) Early Neanderthal constructions deep in Bruniquel Cave in southwestern France. Nature 534(7605):111–114.
 Bernwendini M et al. (2014) Convergent Evidence of Earle Telene Used by Late Naenderthele
 949
- Romandini M, et al. (2014) Convergent Evidence of Eagle Talons Used by Late Neanderthals in Europe: A Further Assessment on Symbolism. PLOS ONE 9(7):e101278.
- Radovčić D, Sršen AO, Radovčić J, Frayer DW (2015) Evidence for Neandertal Jewelry: Modified White-Tailed Eagle Claws at Krapina. *PLOS ONE* 10(3):e0119802.
 952

860

861

862

863

864

865

866

867 868

869

870

871

872

873

874

875

876

877

878

879

880

881

882

883

20. Soressi M, D'Errico F (2007) Pigments, gravures, parures : les comportements symboliques controversés des Néandertaliens. Les Néandertaliens. Biologie et Cultures, Documents préhistoriques 23., eds Vandermeersch B, Maureille B (Éditions du CTHS, Paris), pp 297-309

953

954

955

956

957

958

959

960

961

962

963

964

965

966

967

968

969

970

971

972

973

974

975

976

977

978

979

980

981

982

983

984

985

986

987

988

989

990

991

992

993

994

995

996

997

998

999

1000

1001

1002

1003

1004

1005

1006

1007

1008

1009

1010

1011

1012

1013

1014

1015

1016

1017

1018

1019

1020

- 21. Rodríguez-Vidal J, et al. (2014) A rock engraving made by Neanderthals in Gibraltar. Proc Natl Acad Sci 111(37):13301-13306.
- Zilhão J, et al. (2010) Symbolic use of marine shells and mineral pigments by Iberian 22 Neandertals. Proc Natl Acad Sci 107(3):1023-1028.
- 23. Caron F, d'Errico F, Moral PD, Santos F, Zilhão J (2011) The Reality of Neandertal Symbolic Behavior at the Grotte du Renne, Arcv-sur-Cure, France, PLOS ONE 6(6):e21545.
- Joordens JCA, et al. (2015) Homo erectus at Trinil on Java used shells for tool production 24. and engraving. Nature 518(7538):228-231.
- 25. d'Errico F, et al. (2009) Additional evidence on the use of personal ornaments in the Middle Paleolithic of North Africa. Proc Natl Acad Sci 106(38):16051-16056.
- 26. Dehaene S, Cohen L (2007) Cultural Recycling of Cortical Maps. Neuron 56(2):384-398.
- 27. Stout D, Hecht EE (2017) The evolutionary neuroscience of cumulative culture. Proc Natl Acad Sci this issue.
- 28. Racimo F, Sankararaman S, Nielsen R, Huerta-Sánchez E (2015) Evidence for archaic adaptive introgression in humans. Nat Rev Genet 16(6):359-371
- 29. Henshilwood CS (2012) Late Pleistocene Techno-traditions in Southern Africa: A Review of the Still Bay and Howiesons Poort, c. 75-59 ka. J World Prehistory 25(3-4):205-237.
- 30. Scerri EML, Groucutt HS, Jennings RP, Petraglia MD (2014) Unexpected technological heterogeneity in northern Arabia indicates complex Late Pleistocene demography at the gateway to Asia. J Hum Evol 75:125-142.
- Wadley L, Hodgskiss T, Grant M (2009) Implications for complex cognition from the hafting of tools with compound adhesives in the Middle Stone Age, South Africa. Proc Natl Acad Sci 106(24):9590-9594.
- Wadley L, et al. (2011) Middle Stone Age Bedding Construction and Settlement Patterns at 32. Sibudu, South Africa, Science 334(6061):1388-1391.
- 33. Vanhaeren M, d'Errico F, van Niekerk KL, Henshilwood CS, Erasmus RM (2013) Thinking strings: Additional evidence for personal ornament use in the Middle Stone Age at Blombos Cave, South Africa. J Hum Evol 64(6):500-517.
- Jacobs Z, et al. (2008) Ages for the Middle Stone Age of Southern Africa: Implications for 34. Human Behavior and Dispersal. Science 322(5902):733-735.
- 35. Osborne AH, et al. (2008) A humid corridor across the Sahara for the migration of early modern humans out of Africa 120,000 years ago. Proc Natl Acad Sci 105(43):16444-16447.
- 36. Armitage SJ, et al. (2011) The Southern Route "Out of Africa": Evidence for an Early Expansion of Modern Humans into Arabia. Science 331(6016):453-456.
- Compton JS (2011) Pleistocene sea-level fluctuations and human evolution on the southern 37. coastal plain of South Africa. Ouat Sci Rev 30(5-6):506-527.
- 38. Ziegler M, et al. (2013) Development of Middle Stone Age innovation linked to rapid climate change. Nat Commun 4:1905.
- 39. d'Errico F, Banks WE (2013) Identifying Mechanisms behind Middle Paleolithic and Middle Stone Age Cultural Trajectories. Curr Anthropol 54(S8):S371-S387.
- Peterson AT, et al. (2011) Ecological Niches and Geographic Distributions (Princeton Univer-40 sity Press, Princeton, New Jersey).
- Soriano S, et al. (2015) The Still Bay and Howiesons Poort at Sibudu and Blombos: 41. Understanding Middle Stone Age Technologies, PLOS ONE 10(7):e0131127.
- 42. d'Errico F, Henshilwood C, Vanhaeren M, van Niekerk K (2005) Nassarius kraussianus shell beads from Blombos Cave: evidence for symbolic behaviour in the Middle Stone Age. J Hum Evol 48(1):3-24.
 - Jacobs Z, Duller GAT, Wintle AG (2003) Optical dating of dune sand from Blombos Cave, 43. South Africa: II-single grain data, J Hum Evol 44(5):613-625.
 - 44. Jacobs Z. Duller GAT. Wintle AG, Henshilwood CS (2006) Extending the chronology of deposits at Blombos Cave, South Africa, back to 140 ka using optical dating of single and multiple grains of quartz. J Hum Evol 51(3):255-273.
 - 45. Jacobs Z, Hayes EH, Roberts RG, Galbraith RF, Henshilwood CS (2013) An improved OSL chronology for the Still Bay layers at Blombos Cave, South Africa: further tests of single-grain dating procedures and a re-evaluation of the timing of the Still Bay industry across southern Africa. J Archaeol Sci 40(1):579-594.
 - Tribolo C, et al. (2009) Thermoluminescence dating of a Stillbay-Howiesons Poort sequence 46. at Diepkloof Rock Shelter (Western Cape, South Africa). J Archaeol Sci 36(3):730-739.
 - Guérin G, Murray AS, Jain M, Thomsen KJ, Mercier N (2013) How confident are we 47. in the chronology of the transition between Howieson's Poort and Still Bay? J Hum Evol 64(4):314-317.
 - 48 Tribolo C, et al. (2013) OSL and TL dating of the Middle Stone Age sequence at Diepkloof Rock Shelter (South Africa): a clarification. J Archaeol Sci 40(9):3401-3411.
 - 49. Archer W, Pop CM, Gunz P, McPherron SP (2016) What is Still Bay? Human biogeography and bifacial point variability. J Hum Evol 97:58-72.
 - Jacobs Z, Roberts RG (2017) Single-grain OSL chronologies for the Still Bay and Howieson's 50. Poort industries and the transition between them: Further analyses and statistical modelling. J Hum Evol 107:1-13.
 - 51. Henshilwood CS, et al. (2014) Klipdrift Shelter, southern Cape, South Africa: preliminary report on the Howiesons Poort layers. J Archaeol Sci 45:284-303.
 - 52. Delagnes A, et al. (2016) Early Evidence for the Extensive Heat Treatment of Silcrete in the Howiesons Poort at Klipdrift Shelter (Layer PBD, 65 ka), South Africa. PloS One 11(10):e0163874.
 - 53. de la Peña P (2015) Refining Our Understanding of Howiesons Poort Lithic Technology: The Evidence from Grey Rocky Layer in Sibudu Cave (KwaZulu-Natal, South Africa). PLOS ONE 10(12):e0143451.
 - 54. de la Peña P, Wadley L, Lombard M (2013) Quartz bifacial points in the Howiesons Poort of Sibudu. South Afr Archaeol Bull:119-136.
 - 55. d'Errico F, Backwell LR, Wadley L (2012) Identifying regional variability in Middle Stone Age bone technology: The case of Sibudu Cave. J Archaeol Sci 39(7):2479-2495.
 - 8 | www.pnas.org --- ---

- 1021 56. Backwell L, d'Errico F, Wadley L (2008) Middle Stone Age bone tools from the Howiesons Poort layers, Sibudu Cave, South Africa. J Archaeol Sci 35(6):1566-1580. 1022
- 57 Lombard M, Phillipson L (2010) Indications of bow and stone-tipped arrow use 64 000 years 1023 ago in KwaZulu-Natal, South Africa, Antiquity 84(325):635-648. 1024
- 58. Bradfield J, Lombard M (2011) A macrofracture study of bone points used in experimental hunting with reference to the South African middle stone age. South Afr Archaeol Bull 66(193):67.

1025

1026

1027

1029

1030

1037

1038

1039

1040

1041

1042

1043

1047

1048

1051

1052

1053

1054

1058

1060

1062

1063

1064

1065

1066

1067

1068

1069

1070

1071

1072

1074

1075

1076

1077

1078

1079

1080

1081

1082

1083

1084

1085

1086

1087

1088

- Charrié-Duhaut A, et al. (2013) First molecular identification of a hafting adhesive in the Late Howiesons Poort at Diepkloof Rock Shelter (Western Cape, South Africa). J Archaeol 1028 Sci 40(9):3506-3518.
- d'Errico F, Backwell L (2016) Earliest evidence of personal ornaments associated with burial: The Conus shells from Border Cave. J Hum Evol 93:91-108.
- 61. Texier P-J, et al. (2010) A Howiesons Poort tradition of engraving ostrich eggshell containers 1031 dated to 60,000 years ago at Diepkloof Rock Shelter, South Africa. Proc Natl Acad Sci 1032 $107(14) \cdot 6180 - 6185$
- 1033 Wadley L, Mohapi M (2008) A Segment is not a Monolith: evidence from the Howiesons 62. Poort of Sibudu, South Africa. J Archaeol Sci 35(9):2594-2605. 1034
- Jacobs Z, Roberts RG (2015) An improved single grain OSL chronology for the sedimentary 63. 1035 deposits from Diepkloof Rockshelter, Western Cape, South Africa. J Archaeol Sci 63:175-192. 1036
- 64. Partridge TC, Demenocal PB, Lorentz SA, Paiker MJ, Vogel JC (1997) Orbital forcing of climate over South Africa: A 200,000-year rainfall record from the pretoria saltpan. Quat Sci
- Rev 16(10):1125-1133. Daniau A-L, et al. (2013) Orbital-scale climate forcing of grassland burning in southern 65. Africa. Proc Natl Acad Sci 110(13):5069-5073.
- Woillez M-N, et al. (2014) Impact of precession on the climate, vegetation and fire activity in southern Africa during MIS4. Clim Past 10(3):1165-1182.
- 67. Urrego DH, Sánchez Goñi MF, Daniau A-L, Lechevrel S, Hanquiez V (2015) Increased aridity in southwestern Africa during the warmest periods of the last interglacial. Clim Past 11(10):1417-1431.
- 1044 Rasmussen SO, et al. (2014) A stratigraphic framework for abrupt climatic changes during 1045 the Last Glacial period based on three synchronized Greenland ice-core records: refining and extending the INTIMATE event stratigraphy. Quat Sci Rev 106:14-28. 1046
- 69. Sánchez Goñi MF, Bard E, Landais A, Rossignol L, d'Errico F (2013) Air-sea temperature decoupling in western Europe during the last interglacial-glacial transition. Nat Geosci 6(10):837-841.
- 1049 Broccoli AJ, Dahl KA, Stouffer RJ (2006) Response of the ITCZ to Northern Hemisphere 70. cooling. Geophys Res Lett 33(1):L01702. 1050
- Stouffer RJ, et al. (2006) Investigating the Causes of the Response of the Thermohaline 71. Circulation to Past and Future Climate Changes. J Clim 19(8):1365-1387.
- 72 Barker S, et al. (2009) Interhemispheric Atlantic seesaw response during the last deglaciation. Nature 457(7233):1097-1102.
- Kanner LC, Burns SJ, Cheng H, Edwards RL (2012) High-Latitude Forcing of the South 73. American Summer Monsoon During the Last Glacial. Science 335(6068):570-573.
- 1055 74. Marino G, et al. (2013) Agulhas salt-leakage oscillations during abrupt climate changes of 1056 the Late Pleistocene. Paleoceanography 28(3):599-606. 1057
- Nix HA (1986) A biogeographic analysis of Australian elapid snakes. Atlas of Elapid Snakes 75. of Australia, Australian Flora and Fauna Series., ed Longmore R (Australian Government Publishing Service, Canberra), pp 4-15.
- 1059 Phillips SJ, Anderson RP, Schapire RE (2006) Maximum entropy modeling of species geographic distributions. Ecol Model 190(3-4):231-259. 1061
- 77 Hijmans RJ, Phillips SJ, Leathwick J, Elith J (2017) dismo: Species Distribution Modeling Available at: https://CRAN.R-project.org/package=dismo.
- 78. R Core Team (2013) R: A language and environment for statistical computing (R Foundation for Statistical Computing, Vienna, Austria) Available at: R: A language and environment for statistical computing.
- Warren DL, Glor RE, Turelli M (2008) Environmental Niche Equivalency versus Conservatism: Quantitative Approaches to Niche Evolution. Evolution 62(11):2868-2883.
- 80. Warren DL, Glor RE, Turelli M (2010) ENMTools: a toolbox for comparative studies of environmental niche models. Ecography 33:607-611.
- Levins R (1968) Evolution in changing environments (Princeton University Press, Princeton, 81. New Jersey).
- Mandle L, et al. (2010) Conclusions about Niche Expansion in Introduced Impatiens walle-82. riana Populations Depend on Method of Analysis. PLOS ONE 5(12):e15297
- 83 Parmesan C, Yohe G (2003) A globally coherent fingerprint of climate change impacts across natural systems. Nature 421(6918):37-42.
- 1073 84 Wiens JJ, Graham CH (2005) Niche Conservatism: Integrating Evolution, Ecology, and Conservation Biology, Annu Rev Ecol Evol Syst 36(1):519-539.
- 85. Peterson AT (2011) Ecological niche conservatism: a time-structured review of evidence. J Biogeogr 38(5):817-827.
- Tennie C, Call J, Tomasello M (2009) Ratcheting up the ratchet: on the evolution of 86. cumulative culture. Philos Trans R Soc Lond B Biol Sci 364(1528):2405-2415.
- 87 Whiten A, McGuigan N, Marshall-Pescini S, Hopper LM (2009) Emulation, imitation, overimitation and the scope of culture for child and chimpanzee. Philos Trans R Soc Lond B Biol Sci 364(1528):2417-2428.
- Porraz G, et al. (2013) Technological successions in the Middle Stone Age sequence of Diepkloof Rock Shelter, Western Cape, South Africa. J Archaeol Sci 40(9):3376-3400.
- d'Errico F, Banks WE (2015) The Archaeology of Teaching: A Conceptual Framework. Camb 89 Archaeol J 25(04):859-866.
- 90. Torrence R (2001) Hunter-gatherer technology: macro- and microscale patterns. Hunter-Gatherers: An Interdisciplinary Perspective, Biosocial Society Symposium Series., eds Panter-Brick C, Layton R, Rowley-Conwy P (Cambridge University Press, Cambridge, United Kingdom), pp 73-98.
- Collard M, Kemery M, Banks S (2005) Causes of Toolkit Variation Among Hunter-Gatherers: 91 A Test of Four Competing Hypotheses. Can J Archaeol J Can D'Archéologie 29(1):1-19.

Footline Author

 Read D (2008) An Interaction Model for Resource Implement Complexity Based on Risk and Number of Annual Moves. *Am Antiq* 73(4):599–625.

- Collard M, Buchanan B, Morin J, Costopoulos A (2011) What drives the evolution of huntergatherer subsistence technology? A reanalysis of the risk hypothesis with data from the Pacific Northwest. *Philos Trans R Soc B Biol Sci* 366(1567):1129–1138.
- Rendell L, et al. (2011) How copying affects the amount, evenness and persistence of cultural knowledge: insights from the social learning strategies tournament. *Philos Trans R Soc Lond B Biol Sci* 366(1567):1118–1128.
- Kline MA, Boyd R (2010) Population size predicts technological complexity in Oceania. Proc R Soc Lond B Biol Sci 277(1693):2559–2564.
- Collard M, Buchanan B, O'Brien MJ, Scholnick J (2013) Risk, mobility or population size? Drivers of technological richness among contact-period western North American hunter-gatherers. *Phil Trans R Soc B* 368(1630):20120412.
- Banks WE, d'Errico F, Zilhão J (2013) Human-climate interaction during the Early Upper Paleolithic: testing the hypothesis of an adaptive shift between the Proto-Aurignacian and
- the Early Aurignacian. J Hum Evol 64(1):39–55.
 1157

 d'Errico F, Henshilwood CS (2007) Additional evidence for bone technology in the southern
 1158

 African Middle Stone Age. J Hum Evol 52(2):142–163.
 1159

 de la Peña P, Wadley L (2014) Quartz Knapping Strategies in the Howiesons Poort at Sibudu
 1159
- 99. de la Peña P, Wadley L (2014) Quartz Knapping Strategies in the Howiesons Poort at Sibudu (KwaZulu-Natal, South Africa). *PLOS ONE* 9(7):e101534.
 100. Dayet L, Texier P-J, Daniel F, Porraz G (2013) Ochre resources from the Middle Stone 1161
- Dayet L, Texier P-J, Daniel F, Porraz G (2013) Ochre resources from the Middle Stone Age sequence of Diepkloof Rock Shelter, Western Cape, South Africa. J Archaeol Sci 40(9):3492–3505.
- Laskar J, et al. (2004) A long-term numerical solution for the insolation quantities of the Earth. Astron Astrophys 428(1):261–285.
- Jouzel J, et al. (2007) Orbital and Millennial Antarctic Climate Variability over the Past 800,000 Years. Science 317(5839):793–796.

Submission PDF