

2,4-Bis(fluoroalkyl)quinoline-3-carboxylates as Tools for the Development of Potential Agrochemical Ingredients

Fallia Aribi, Armen Panossian, Jean-Pierre Vors, Sergiy Pazenok, Frédéric R.

Leroux

► To cite this version:

Fallia Aribi, Armen Panossian, Jean-Pierre Vors, Sergiy Pazenok, Frédéric R. Leroux. 2,4-Bis(fluoroalkyl)quinoline-3-carboxylates as Tools for the Development of Potential Agrochemical Ingredients. European Journal of Organic Chemistry, 2018, Organofluorine Chemistry in Europe, 2018 (27-28), pp.3792-3802. 10.1002/ejoc.201800375. hal-02105501

HAL Id: hal-02105501 https://hal.science/hal-02105501

Submitted on 13 Nov 2020 $\,$

HAL is a multi-disciplinary open access archive for the deposit and dissemination of scientific research documents, whether they are published or not. The documents may come from teaching and research institutions in France or abroad, or from public or private research centers. L'archive ouverte pluridisciplinaire **HAL**, est destinée au dépôt et à la diffusion de documents scientifiques de niveau recherche, publiés ou non, émanant des établissements d'enseignement et de recherche français ou étrangers, des laboratoires publics ou privés.

2,4-Bis(fluoroalkyl)quinoline-3-carboxylates as tools for the development of potential agrochemical ingredients

Fallia Aribi,^[a,b] Armen Panossian,^[a,b] Jean-Pierre Vors,^[b,c] Sergii Pazenok,^[b,d] and Frédéric R. Leroux^{*[a,b]}

Abstract: From an easy and scalable synthetic access to quinoline derivatives substituted by fluorinated groups in both C2- and C4-positions developed in our laboratory, we devised the synthesis of a new series of unprecedented 2,4-bis(fluoroalkyl)quinoline-3-carboxylates in two steps only. After standard saponification, the latter afforded their corresponding 2,4-bis(fluoroalkyl)quinoline-3-carboxylic acids, which served as pivotal intermediates for post-functionalization reactions. Indeed, the carboxylic function could then be derived according to known procedures and allowed the introduction of chemical diversity in C3-position of these unprecedented structures. The resulting highly functionalized quinolines will then serve as platform in the development of ingredients with strong potential for agrochemical research.

Introduction

Introduction of fluoroalkyl groups into organic molecules in a selective and efficient way has piqued the interest of chemists, not only because of its synthetic challenge, but also because fluoro-organic compounds, when compared to their non-fluorinated analogues, often show unique biological properties useful in medicinal and agrochemical chemistry, as well as in materials science.^[1] Indeed, because of the strong electronic perturbation induced by fluorine atoms and fluorinated groups, organic molecules are subjected to drastic changes of their physico-chemical properties. For that reason, general methodologies for the synthesis of fluoroalkylated compounds are highly demanded.^[2]

Recently, bis-fluorinated quinolines have been increasingly investigated in literature.^[2f, 3] This sudden interest for such compounds is caused by the fact that, on the one hand, the quinoline moiety is frequently found among active ingredients, especially therapeutic drugs,^[4] and, on the other hand, fluoroalkyl

[a]	Dr. F. Aribi, Dr. A. Panossian, Dr. F. R. Leroux
	Université de Strasbourg, Université de Haute-Alsace, CNRS
	LIMA UMR 7042, F-67000 Strasbourg, France
	E-mail: frederic.leroux@unistra.fr; lima.unistra.fr

- [b] Dr. F. Aribi, Dr. A. Panossian, Dr. F. Leroux, Dr. J.-P. Vors, Dr. S. Pazenok Joint laboratory Unistra-CNRS-Bayer (Chemistry of Organofluorine
- Compounds), France.
- [c] Dr. J.-P. Vors Bayer S.A.S.

[d]

14 Impasse Pierre Baizet, BP99163, 69263 Lyon Cedex 09, France. Dr. S. Pazenok

Bayer AG Alfred-Nobel-Strasse 50, 40789 Monheim, Germany

Supporting information for this article is given via a link at the end of the document.

groups appended to heteroaromatics may enhance the lipophilicity and oxidative stability of bioactive molecules.^[5] Despite this interest, only few series of quinolines substituted in C2- and C4-positions by fluorinated groups have been reported,^[3c, 3e, 6] and even fewer of them bear substituents in C3-position.^[3a, 7] However, it seems that such substitution in C3-position of quinolines already stands out as potentially attractive.^[3a]

We had already reported on the easy and modular access to 2,4bis(fluoroalkylated) guinoline derivatives with various substitution on the benzo ring.^[6] Their synthesis (Scheme 1) relied on 1) the condensation of N-aryl α -fluoroacetimines onto highly reactive acyl fluoride equivalents, namely 1-fluoro-1-(fluoroalkyl)-N,Ndialkyliminium salts obtained by treatment of FluoroalkylAmino Reagents (FARs, Figure 1) by a Lewis acid; and 2) on the subsequent cyclization of the resulting vinamidinium in a Combes-like reaction. In fact, apart from quinolines, FARs allow the access to various types of new fluorinated heterocycles, as we had also demonstrated.^[6, 8] Three of these reagents are commercially available: 1,1,2,2-tetrafluoro-N,N-dimethylethan-1amine (1A; TFEDMA, Petrov reagent),^[9] 2-chloro-N,N-diethyl-1,1,2-trifluoroethan-1-amine (1B; Yarovenko reagent),[10] and N.N-diethyl-1,1,2,3,3,3-hexafluoropropan-1-amine (1C; Ishikawa reagent).^[11] Additionally, we developed a new FAR 1D, which showed similar reactivity to TFEDMA 1A and allowed the introduction of the -CHFOCF3 group (Figure 1).[8d, 8f]

Herein, we wish to describe the synthesis of new 2,4bis(fluoroalkyl)quinolines substituted in the aforementioned interesting C3-position, with an effort to introduce chemical diversity. Indeed, the purpose was to design molecules which will serve as platform for further functionalization towards active agrochemical ingredients.

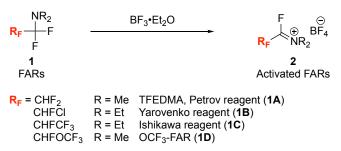
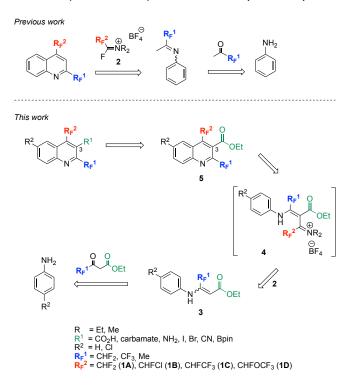


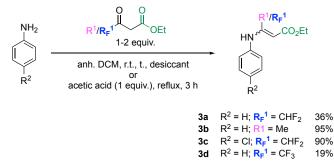
Figure 1: Fluoroalkyl Amino Reagents (FARs)

Results and Discussion

To access the desired quinolines with diverse functionalization in C3-position, we first performed the synthesis of the corresponding quinoline-3-carboxylates **5**. Towards this aim, we followed a strategy similar to the previous one, but starting from fluorinated ethyl acetoacetates (**Scheme 1**). Their condensation with aniline derivatives provided the expected enamines **3** (**Scheme 2**).



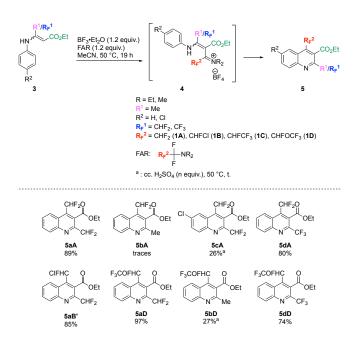
Scheme 1: Retrosynthetic scheme of 2,4-bis(fluoroalkyl)-3-substituted quinoline derivatives



Scheme 2: Synthesis of fluorinated enamines 3

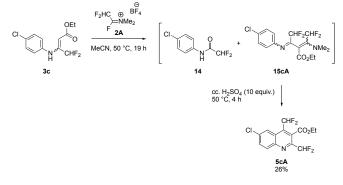
Enamines 3b and 3c were obtained in almost guantitative yields. These molecules appeared sensitive to moisture and silica, undergoing degradation in certain cases accompanied by the recovery of unknown fluorinated species; consequently, they were used without being further purified. The synthesis of 4,4difluoro-N-phenylaminobutanoate 3a was carried out according to the conditions developed by Perrone et al.[12] A mixture of the desired compound and unidentified fluorinated species was recovered even after purification by distillation of the starting fluoroacetoacetate. We also attempted to purify the reactional mixture by column chromatography; however, even though compound 3a was collected pure, a non-negligible amount of degraded product was also recovered, which considerably decreased the yield of the reaction. Following the same procedure, 3d was obtained in only negligible amount. The starting aniline, ethyl $\alpha', \alpha', \alpha'$ -trifluoroacetoacetate and degradation products were often recovered. To account for these results, we assume that the latter trifluoroacetoacetate predominantly exists under its enol form, which can impede aniline condensation. On the other hand, we could obtain compound 3d in refluxing acetic acid according to the procedure of Sharada et al.[13] However, in our hands, only 19% yield of product was obtained compared to the 63% of literature. Analysis of 3d by ¹H-NMR showed an imine-enamine equilibrium, which rapidly shifted towards the enamine form only.

The second step was the nucleophilic attack of activated FARs 2 by enamines 3 to afford quinoline derivatives 5 (Scheme 3). Good yields, ranging from 74 to 97% were obtained for compounds 5aA, 5dA, 5aD, 5dD. These molecules bear either a $-CHF_2$ or a $-CHFOCF_3$ moiety in C4-position and they were obtained after *in situ* cyclization of the vinamidinium intermediate 4 and purification by column chromatography.



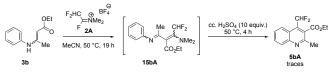
Scheme 3: Synthesis of quinoline derivatives 5 bearing a carboxylate group in position 3

Conversely, according to GCMS and ¹H-NMR analysis, the attempted synthesis of **5cA** led to a mixture of acetamide **14** — which results from the reaction of activated TFEDMA **2A** with *p*-chloroaniline, released by the cleavage of enamine **3c**— and vinamide **15cA** —which corresponds to the hydrolysed vinamidinium intermediate—, with only traces of the targeted quinoline. After acidic treatment with 10 equiv. of concentrated sulfuric acid, we difficultly managed to reach 26% yield of the desired product. Indeed, despite the excess of acid, a substantial amount of **14** and **15cA** was still recovered (**Scheme 4**).



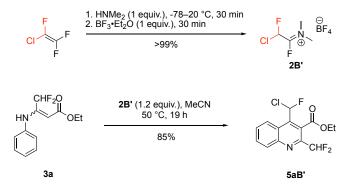
Scheme 4: Synthesis of ethyl 6-chloro-2,4-bis(difluoromethyl)quinoline-3-carboxylate 5cA

On the other hand, the synthesis of **5bA**, starting from a nonfluorinated acetoacetate remained unsuccessful despite the addition of 20 equiv. of concentrated H_2SO_4 in the reaction mixture. Although we observed by ¹H-NMR the formation of the vinamide intermediate **15bA**, the addition of acid did not alter sensibly the unsuccessful outcome of the cyclization process (Scheme 5). This result contrasts dramatically with the good yield (89%) of the closely related compound **5aA**, bearing a second difluoromethyl group instead of the methyl one. A partial explanation would incriminate the inductively electron-donating terminal methyl group, which may decrease the electrophilic character of the distal carbon being attacked by the phenyl ring; however, unlike the CHF₂ group, the methyl group should also enrich the aniline nitrogen, hence the nucleophilicity of the arene. Thus, as we had described previously,^[6] counter-operating effects of a same substituent makes rationalization of the cyclization of vinamides or vinamidiniums into the desired quinolines quite difficult. Similarly, one can only speculate on the reasons for which quinoline **5bD** could be obtained in 27% yield, by using activated OCF₃-FAR **2D**, while **5bA** failed to be produced.



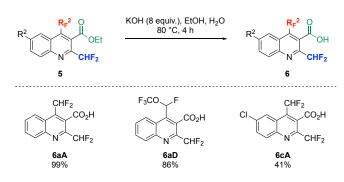
Scheme 5: Attempt to synthesize compound 5bA

Finally, when starting from the Yarovenko reagent **1B**, the reaction with **3a** led mostly to the degradation of the latter starting material and to the recovery of the hydrolysed FAR. Suspecting that the presence of less bulky substituents on the nitrogen atom of the FAR could enhance the reactivity of the corresponding iminium,^[8f] we freshly prepared the *N*,*N*-dimethyl analogue **1B'** of Yarovenko's reagent **1B**, which, upon reaction with **3a**, successfully afforded **5aB'** in 85% yield (**Scheme 6**).

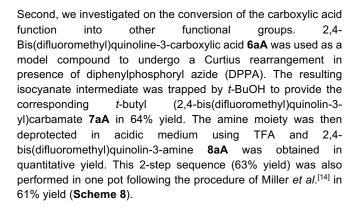


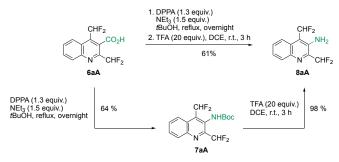
Scheme 6: Synthesis of 5aB' from the *N*,*N*-dimethyl analogue of the activated Yarovenko reagent **B.2**

The next part of this work was the functionalization of the synthesized quinolines in C3-position. First, we saponified selected compounds **5aA**, **5aD** and **5cA** using potassium hydroxide in ethanol and water (60:40) at 80 °C (**Scheme 7**). The reaction afforded carboxylic acids **6aA** and **6aD** efficiently, while **6cA** was obtained in moderate yield only.



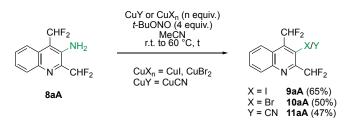
Scheme 7: Saponification of selected esters





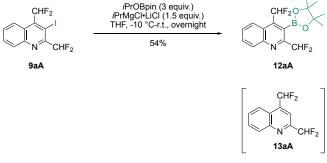
Scheme 8: Curtius rearrangement of compound 6aA

Having installed an amino group in C3-position, we envisaged its transformation to several other groups by means of Sandmeyer reactions. In a first attempt, following the procedure of Bui et al.[15] using sodium nitrite, a mixture of copper bromide and hydrobromic acid, only the starting material was recovered. When using t-butyl nitrite instead, following the work of Boezio et al.,[16] copper accessed 2,4and several sources. we bis(difluoromethyl)-3-iodoquinoline 9aA, 3-bromo-2,4bis(difluoromethyl)quinoline 2,4-10aA and bis(difluoromethyl)quinoline-3-carbonitrile 11aA with moderate yields (Scheme 9).



Scheme 9: Sandmeyer reactions of aminoquinoline 8aA

Last but not least, we used in turn the iodo derivative **9aA** to access the corresponding pinacolboronic ester. Thus, **9aA** underwent halogen/metal exchange using *i*PrMgCl·LiCl and *in situ* trapping with *iso*propoxypinacolborane following the procedure of Chavant *et al.*^[17] 2,4-Bis(difluoromethyl)-3-(pinacolboranyl)quinoline **12aA** was obtained in 54% yield, along with the hydrolysed compound **13aA**, which we had already described,^[6] as sole remnant of the starting material (**Scheme 10**).



Scheme 10: Halogen/metal interconversion-borylation sequence

Thus, thanks to model substrate **5aA**, we showed that we could access several key 2,4-bis(fluoroalkyl)quinoline building blocks, with diverse substitution in C3-position by synthetically useful functional groups. These compounds could be obtained from FARs, anilines and fluorinated acetoacetates in two to seven steps, with an overall yield comprised between 7 and 13%, by means of generally easy-to-implement reactions.

Conclusions

We developed an access to a series of unprecedented ethyl 2,4bis(fluoroalkyl)quinoline-3-carboxylates, whose fluoroalkyl groups are either identical or not, in two steps starting from available or easily accessible reagents. Most carboxylates were formed in good yields. Interestingly, when the intermediate *N*-aryl- β aminoacrylates were non-fluorinated, the expected quinoline-3carboxylates bearing only one fluoroalkyl group in C4-position could not be obtained. We also demonstrated that, using known methodologies, the resulting ethyl quinoline-3-carboxylates can serve as platform towards various highly useful 2,4bis(fluoroalkyl)quinoline building blocks, bearing versatile carboxylic acid, amino, halogeno, cyano or pinacolboranyl groups in C3-position. These key compounds open avenues to further derivation. Finally, it would be of great interest to develop new FARs, as already attempted by Maslennikov *et al.*,^[18] in order to access quinoline derivatives bearing other fluorinated moieties in C4-position.

Experimental Section

General remarks: All reactions were performed in flame-dried glassware using Schlenk techniques for reactions needing anhydrous conditions. Liquids and solutions were transferred with syringes. Air- and moisture- sensitive materials were stored and handled under an atmosphere of argon. Solvents were purified and dried following standard procedures: Dichloromethane (DCM) and Tetrahydrofuran (THF) were respectively distilled from CaH₂ or sodium + benzophenone prior to use. Desiccants (4 Å molecular sieves (4 Å MS) were previously activated in an oven. Technical grade solvents for extraction and chromatography (cyclohexane, dichloromethane, n-pentane, ether, toluene, and ethyl acetate) were used without purification. Starting materials, if commercial, were purchased from standard suppliers (Sigma-Aldrich, Acros, Alfa Aesar and Apollo scientific) and used as such, provided that adequate checks (NMR) had confirmed the claimed purity. Analytical thin-layer chromatography (TLC) was carried out on 0.25 mm Merck silica-gel (60-F254). Flash column chromatography was performed on silica gel 60 (40-63 µm, 230-400 mesh, ASTM) by Merck using the indicated solvents. ¹H, ¹³C, and ¹⁹F-NMR spectra were recorded in CDCl₃, acetone-d₆ and DMSO-d₆ on Bruker AV 400 instruments (¹H: 400 MHz, ¹⁹F: 376 MHz, ¹³C: 101 MHz). Chemical shifts are reported in parts per million (ppm) and are referenced to the residual solvent resonance as the internal standard (chloroform (δ [¹H] = 7.26 and accordingly δ [¹³C] = 77.16 ppm). Data are reported as follows: chemical shift, multiplicity (br s = broad singlet, s = singlet, d = doublet, t = triplet, q = quartet, m = multiplet, qd = quadruplet of doublets, td = triplet of doublets, dd = doublet of doublets, dq = doublet of quadruplets), coupling constant (Hz) and integration. Spectra were processed with the program MestReNova (Version 6.0.2-5475). Melting points (MP) were determined for crystalline compounds with a Büchi Melting Point Apparatus M-560 and are not corrected. IR spectra were measured with a Perkin Elmer Spectrum UATR two (diamond detection). HRMS analysis (measurement accuracy ≤ 15 ppm) and EA were performed by the analytical facility at the University of Strasbourg. Crystal X-ray diffraction analysis was carried out by the Radiocrystallography Service of the University of Strasbourg.

SYNTHESIS OF FLUOROALKYL AMINO REAGENT-DERIVED FLUOROIMINIUM SALTS

N-(2-Chloro-1,2-difluoroethylidene)-*N*methylmethanaminium tetrafluoroborate 2B'
1-Chloro-1,2,2-trifluoroethene (1 equiv., 0.195 mL, 2.58 mmol) was liquefied in a Schlenk apparatus under argon at -78 °C. Dimethylamine (1 equiv., 2 M in THF, 1.29 mL, 2.58 mmol) was added slowly via syringe at -78 °C. After 5 min, the cold bath was replaced by a water bath and the mixture was stirred for 15 min. Boron trifluoride diethyl etherate (BF₃•Et₂O) (1 equiv., 0.328 mL, 2.59 mmol) was added via syringe and the reaction mixture was stirred for 30 min. Anhydrous DCM was then added to precipitate the desired salts, and the supernatant was removed; in case of polymerization, addition of anhydrous acetonitrile solubilized the mixture which was then used as such. Yield of **2B**' was estimated to be of 99% according to ¹H NMR analysis. ¹H NMR (400 MHz, DMSO) $\delta_{H} = 7.16$ (d, ²*J*_{H-F} = 48.8 Hz, 1H, CHFCI), 2.97 and 2.87 (2 * s, 6H, N(CH₃)₂⁺) ppm. ¹⁹F NMR (376 MHz, DMSO) $\delta_{F} = -144.34$ (d, ²*J*_{F-H} = 48.8 Hz, CHFCI), -148.03 (s, N=CF), -148.08 (s, BF₄⁻) ppm.

¹³C NMR analysis was carried out on the corresponding amide after hydrolysis.

¹³C NMR (126 MHz, DMSO) δ_{C} = 163.20 (d, ²*J*_{C-F} = 23.9 Hz, CO), 91.52 (d, ¹*J*_{C-F} = 244.8 Hz, CHFCI), 36.26 and 35.70 (2 * s, CH₃) ppm.

N-(1,2-Difluoro-2-(trifluoromethoxy)ethylidene)-*N*methylmethanaminium tetrafluoroborate 2D

1,1,2-Trifluoro-2-(trifluoromethoxy)ethene (1 equiv., 0.8 mL, 7.23 mmol) was liquefied in a Schlenk apparatus under argon at -78 °C. Dimethylamine (1 equiv., 2 M in THF, 3.62 mL, 7.24 mmol) was added slowly via syringe at -78 °C. After 5 min, the cold bath was replaced by a water bath and the mixture was stirred for 15 min. BF₃•Et₂O (1 equiv., 0.92 mL, 7.26 mmol) was added via syringe and the reaction mixture was stirred for 30 min. The yield of the desired *N*-(1,2-difluoro-2-(trifluoromethoxy)ethylidene)-*N*-methylmethanaminium tetrafluoroborate (**2D**) was estimated to be of 85% by ¹H NMR analysis and the compound was used directly in the next step.

SYNTHESIS OF ENAMINES FROM FLUORINATED ACETOACETATES

Typical procedure A for the synthesis of enamines derivatives (3)

Under argon atmosphere, an excess of cold fluorinated ethyl acetoacetate (1 equiv.) was added to the aniline derivative (1 equiv.) in anhydrous DCM (2 mL/1 mmol) in presence of desiccant (e.g. 4 Å MS). The reaction mixture was stirred for the indicated time at room temperature. The desiccant was then filtered off on a Celite® pad, which was washed with ether. The filtrate was concentrated under reduced pressure to provide the desired product.

The following experiments were carried out according to **Typical Procedure A**, and specific details are reported as: a) commercially available perfluoroacetoacetate; b) aniline derivative; c) desiccant and time; and d) yield and aspect. Individual analysis for each compound **3** is given below. Atoms are numbered in the description of NMR spectra according to the Supporting Information.

Ethyl 4,4-difluoro-3-(phenylamino)but-2-enoate 3a

a) Ethyl 4,4-difluoroacetoacetate (1 equiv., 8.43 mL, 64.4 mmol); b) Aniline (1 equiv., 5.87 mL, 64.4 mmol); c) 4 Å MS, for 4 h; d) Ethyl 4,4-difluoro-3-(phenylamino)but-2-enoate 3a was obtained in 36% yield (5.63 g) as a colourless oil after purification by column chromatography using a gradient of AcOEt in pentane (2-98%). Compound 3a was used directly without any further purification to avoid its degradation on silica gel column. ¹H NMR (400 MHz, CDCl₃) δ_{H} = 9.93 (s, 1H, NH), 7.36 (t, ${}^{3}J_{H-H}$ = 7.8 Hz, 2H, C_{3, 5}H), 7.22 (t, ³J_{H-H} = 7.4 Hz, 1H, C₄H), 7.15 (d, ³J_{H-H} = 7.6 Hz, 2H, C_{2,6}H), 6.21 (t, ²J_{H-F} = 53.3 Hz, 1H, C₇CHF₂), 5.26 (s, 1H, C₈H), 4.20 (q, ³J_{H-H} = 7.1 Hz, 2H, C₉OCH₂CH₃), 1.31 (t, ³J_{H-H} = 7.1 Hz, 3H, C₉OCH₂CH₃) ppm. ¹⁹F NMR (376 MHz, CDCl₃) δ_F = -117.33 (dd, ²J_{F-H} = 53.3, ⁴J_{F-H} =1.8 Hz, C₇CHF₂) ppm. ¹³C NMR (101 MHz, CDCl₃) δ_{C} = 170.31 (s, C₉), 151.37 (t, ²J_{C-F} = 23.2 Hz, C7), 138.00 (s, C1), 129.61 (s, C3, 5), 126.19 (s, C4), 124.83 (s, C2, ₆), 109.51 (t, ¹J_{C-F} = 241.5 Hz, C₇CHF₂), 86.73 (t, ³J_{C-F} = 7.0 Hz, C₈), 59.88 (s, C₉OCH₂CH₃), 14.49 (s, C₉OCH₂CH₃). HRMS (ESI positive) for C₁₂H₁₄F₂NO₂ [M⁺]: calcd 242.0987, found 242.0972.

Ethyl 3-(phenylamino)but-2-enoate 3b

a) Ethyl 3-oxobutanoate (1 equiv., 8.14 mL, 64.4 mmol); b) Aniline (1 equiv., 5.87 mL, 64.4 mmol); c) 4 Å MS, for 24 h; d) Ethyl 3-(phenylamino)but-2-enoate **3b** was obtained in 95% yield (12.6 g) as a brown oil. ¹H NMR (400 MHz, CDCl₃) δ_{H} = 10.38 (s, 1H, NH), 7.36 – 7.28 (m, 2H, C₃, 5H), 7.19 – 7.12 (m, 1H, C4H), 7.11 – 7.06 (m, 2H, C₂, 6H), 4.69 (m, 1H, C₈H), 4.15 (q, ³*J*_{*H*+*H*} = 7.1 Hz, 2H, C₉OC*H*₂CH₃), 2.00 (m, 3H, C₇C*H*₃), 1.29 (t, ³*J*_{*H*+*H*} = 7.1 Hz, 3H, C₉OC*H*₂C*H*₃) ppm. ¹³C NMR (101 MHz, CDCl₃) δ_{C} = 170.35 (s, C₉), 158.85 and 158.83 (d, iso¹ - iso², C₇), 139.34 (s, C₁), 129.03 (s, C₃, 5), 124.86 (s, C₄), 124.34 and 124.32 (d, iso¹ - iso², C₂, 6), 86.10 (s, C₈), 58.69 (s, C₉OC*H*₂C*H*₃) ppm.

Ethyl 3-[(4-chlorophenyl)amino]-4,4-difluorobut-2-enoate 3c

a) Ethyl 4,4-difluoroacetoacetate (2 equiv., 10.4 g, 8.16 mL, 62.3 mmol); b) p-Chloroaniline (1 equiv., 3.98 g, 31.2 mmol); c) 4 Å MS, for 21 h; d) Ethyl 3-[(4-chlorophenyl)amino]-4,4-difluorobut-2enoate 3c was obtained in 90% yield (7.76 g) as a brown oil with an estimated purity around 75%. ¹H NMR (400 MHz, CDCI₃) δ_H = 9.85 (s, 1H, NH), 7.31 (d, ³*J*_{*H*-*H*} = 8.7 Hz, 2H, C_{3, 5}H), 7.09 (d, ³*J*_{*H*-} $_{H}$ = 8.6 Hz, 2H, C_{2, 6}H), 6.15 (t, $^{2}J_{H-F}$ = 53.3 Hz, 1H, C₇CHF₂), 5.25 (s, 1H, C₈H), 4.20 (q, ³*J*_{*H*-*H*} = 7.1 Hz, 2H, C₉OCH₂CH₃), 1.31 (t, ³*J*_{*H*-} $_{H}$ = 7.1 Hz, 3H, C₉OCH₂CH₃) ppm. ¹⁹F NMR (376 MHz, CDCl₃) δ_{F} = -116.93 (dd, ²J_{F-H} = 53.3, ⁴J_{F-H} = 1.2 Hz, C₇CHF₂) ppm. ¹³C NMR (101 MHz, CDCl₃) δ_{C} = 170.22 (s, C₉), 150.88 (t, ²J_{C-F} = 22.9 Hz, C7), 136.71 (s, C4), 131.80 (s, C1), 129.70 (s, C3, 5), 126.15 (s, C2, 6), 109.81 (t, ${}^{1}J_{C-F}$ = 242.0 Hz, C₇CHF₂), 87.87 (t, ${}^{3}J_{C-F}$ = 7.2 Hz, C₈), 60.06 (s, C₉OCH₂CH₃), 14.47 (s, C₉OCH₂CH₃) ppm. HRMS (ESI positive) for C₁₂H₁₃CIF₂NO₂ [M⁺]: calcd 276.0597, found 276.0605.

Ethyl 4,4,4-trifluoro-3-(phenylamino)but-2-enoate 3d^[13]

A mixture of ethyl 4,4,4-trifluoroacetoacetate (1 equiv., 1.58 mL, 10.7 mmol) and aniline (1 equiv., 0.98 mL, 10.7 mmol) was heated at reflux in acetic acid (1 equiv., 0.615 mL, 10.7 mmol) for 3 h. The reaction mixture was guenched by addition of a saturated

solution of sodium bicarbonate (NaHCO₃), extracted with ether, dried over Na₂SO₄, and concentrated under vacuum. The crude mixture was purified by column chromatography, using a gradient of AcOEt in pentane (2-98%) to provide ethyl 4,4,4-trifluoro-3-(phenylamino)but-2-enoate 3d as a colourless oil in 19% yield (530 mg). Both imine and enamine forms of the product were observed by NMR analysis, however the imine form rapidly evolved into the enamine form. Enamine form ¹H NMR (400 MHz, CDCl₃) δ_H = 9.84 (s, 1H, NH), 7.37 - 7.30 (m, 2H, C_{3, 5}H), 7.28 -7.22 (m, 1H, C₄H), 7.21 - 7.17 (m, 2H, C_{2, 6}H), 5.35 (s, 1H, C₈H), 4.22 (q, ³*J*_{*H*-*H*} = 7.1 Hz, 2H, C₉OCH₂CH₃), 1.32 (t, ³*J*_{*H*-*H*} = 7.1 Hz, 3H, C₉OCH₂CH₃) ppm. ¹⁹F NMR (376 MHz, CDCI₃) δ_F = -63.33 (s, $C_7 CF_3$) ppm. ¹³C NMR (101 MHz, CDCl₃) δ_C = 169.81 (s, C₉), 147.29 (q, ${}^{2}J_{C-F}$ = 31.4 Hz, C₇), 138.50 (s, C₁), 129.08 (s, C_{3, 5}), 126.76 (s, C₄), 126.13 (q, ${}^{5}J_{C-F}$ = 1.5 Hz, C_{2, 6}), 120.37 (q, ${}^{1}J_{C-F}$ = 277.4 Hz, C_7CF_3), 88.67 (q, ${}^3J_{C-F}$ = 5.4 Hz, C_8), 60.26 (s, C₉OCH₂CH₃), 14.44 (s, C₉OCH₂CH₃) ppm. Imine form ¹H NMR (400 MHz, CDCl₃) δ_H = 7.40 - 7.32 (m, 2H, C_{3, 5}H), 7.20 - 7.14 (m, 1H, C₄H), 6.88 – 6.82 (m, 2H, C_{2, 6}H), 4.15 (q, ${}^{3}J_{H-H}$ = 7.0 Hz, 2H, C₉OCH₂CH₃), 3.41 (s, 2H, C₈H), 1.24 (t, ³J_{H-H} = 7.1 Hz, 3H, $C_9OCH_2CH_3$) ppm. ¹⁹F NMR (376 MHz, CDCl₃) δ_F = -72.64 (s, C₇CF₃) ppm.

QUINOLINE SYNTHESIS

Typical procedure B for the synthesis of quinoline derivatives (5)

Under an argon atmosphere, a solution of the desired FAR (1,1,2,2-tetrafluoro-*N*,*N*-dimethylethan-1-amine (**1A**; TFEDMA), 2-chloro-*N*,*N*-diethyl-1,1,2-trifluoroethan-1-amine (**1B**; Yarovenko reagent), and *N*,*N*-diethyl-1,1,2,3,3,3-hexafluoropropan-1-amine (**1C**; Ishikawa reagent) (1.2 equiv.) was activated by adding boron trifluoride diethyl etherate (BF₃•Et₂O) (1.2 equiv.) in dry MeCN (3.6 mmol/5 mL) and stirred for 15 min. Then a solution of the desired enamine derivative (**3**) (1 equiv.) in dry MeCN (3 mmol/5 mL) was slowly syringed into this mixture. After 15 min at room temperature, the mixture was heated at 50 °C for 19 h. MeCN was purified by flash chromatography using a gradient of AcOEt in cyclohexane to provide the final compound (**5**).

The following experiments were carried out according to **Typical Procedure B**, and specific details are reported as: a) FAR (1) and $BF_3 \bullet Et_2O$, or activated FAR (2); b) Enamine (3); and c) yield and aspect. Individual analysis for each compound (5) is given below. Atoms are numbered in the description of NMR spectra according to the Supporting Information.

Ethyl 2,4-bis(difluoromethyl)quinoline-3-carboxylate 5aA

a) TFEDMA **1A** (1.2 equiv., 3.26 mL, 27.9 mmol), BF₃•Et₂O (1.2 equiv., 3.53 mL, 27.9 mmol); b) Ethyl 4,4-difluoro-3-(phenylamino)but-2-enoate **3a** (1 equiv., 5.6 g, 23.2 mmol); c) After purification by flash chromatography using a gradient of AcOEt in cyclohexane (0-5%), ethyl 2,4-bis(difluoromethyl)quinoline-3-carboxylate **5aA** was obtained as a colourless solid in 89% yield (6.54 g). ¹H NMR (400 MHz, CDCl₃) $\delta_{H} = 8.40$ (dd, ³ $J_{H+H} = 8.6$, ⁵ $J_{H+F} = 1.4$ Hz, 1H, C₅H), 8.23 (d, ³ $J_{H+H} = 8.4$ Hz, 1H, C₈H), 7.88 (ddd, ³ $J_{H+H1} = 8.4$, ³ $J_{H+H2} = 7.0$, ⁴ $J_{H+H2} = 1.2$

Hz, 1H, C₆H), 7.76 (ddd, ³*J*_{*H*+*H*2} = 8.3, ³*J*_{*H*+*H*3} =7.0, ⁴*J*_{*H*+*H*1} =1.0 Hz, 1H, C₇H), 7.19 (t, ²*J*_{*H*-*F*} = 52.9 Hz, 1H, C₄*CHF*₂), 6.93 (t, ²*J*_{*H*-*F*} = 54.6 Hz, 1H, C₂*CHF*₂), 4.53 (q, ³*J*_{*H*+*H*} = 7.2 Hz, 2H, C₃O*CH*₂CH₃), 1.44 (t, ³*J*_{*H*+*H*} = 7.2 Hz, 3H, C₃OCH₂*CH*₃) ppm. ¹⁹F NMR (376 MHz, CDCl₃) δ_{F} = -109.64 (dd, ²*J*_{*F*+*H*} = 53.0, ⁵*J*_{*F*-*H*} =2.0 Hz, C₄*CHF*₂), -115.25 (d, ²*J*_{*F*-*H*} = 54.6 Hz, C₂*CHF*₂) ppm. ¹³C NMR (101 MHz, CDCl₃) δ_{C} = 165.32 (s, C₃CO), 148.26 (t, ²*J*_{*C*-*F*} = 25.3 Hz, C₂), 147.56 (s, C₁₀), 137.17 (t, ²*J*_{*C*-*F*} = 23.3 Hz, C₄), 131.84 (s, C₆), 130.80 (s, C₈), 129.99 (s, C₇), 125.43 (t, ⁴*J*_{*C*-*F*} = 3.7 Hz, C₅), 124.21 (t, ³*J*_{*C*-*F*</sup> = 6.6 Hz, C₃), 123.57 (s, C₉), 114.08 (t, ¹*J*_{*C*-*F*</sup> = 242.4 Hz, C₂*CHF*₂), 112.93 (t, ¹*J*_{*C*-*F*} = 241.4 Hz, C₄*CHF*₂), 63.30 (s, C₃*OCH*₂CH₃), 14.03 (s, C₃*OC*H₂*CH*₃) ppm. IR v (cm⁻¹): 2988-2901 (C_{sp3}H), 1721 (C=O_{ester}). C₁₄H₁₁F₄NO₂ (301): calcd (%) N 4.65, C}}

Ethyl 4-(chlorofluoromethyl)-2-(difluoromethyl)quinoline-3carboxylate 5aB'

The required FAR **1B'** was freshly prepared and activated by BF₃•Et₂O, in order to be used as the corresponding fluoroiminium salt **2B'**.

a) N-(2-Chloro-1,2-difluoroethylidene)-N-methylmethanaminium tetrafluoroborate 2B' (1.30 equiv., 1.19 g, 5.20 mmol); b) Ethyl 4,4-difluoro-3-(phenylamino)but-2-enoate 3a (1 equiv., 1.56 g, 3.87 mmol); c) After purification by flash chromatography using a gradient of AcOEt in cyclohexane (0-5%), ethyl 4-(chlorofluoromethyl)-2-(difluoromethyl)quinoline-3-carboxylate 5aB' was obtained as a yellow oil in 85% yield (1.04 g). ¹H NMR (400 MHz, CDCl₃) δ_{H} = 8.48 (d, ³J_{H-H} = 8.6 Hz, 1H, C₅H), 8.23 (d, ³*J*_{*H-H*} = 7.9 Hz, 1H, C₈H), 7.88 (ddd, ³*J*_{*H-H*1} = 8.4, ³*J*_{*H-H*4} =6.9, ⁴*J*_{*H-H*2} = 1.3 Hz, 1H, C₆H), 7.77 (ddd, ³*J*_{*H*-*H*2} = 8.4, ³*J*_{*H*-*H*3} = 6.9, ⁴*J*_{*H*-*H*1} = 1.3 Hz, 1H, C₇H), 7.62 (d, ²J_{H-F} = 48.6 Hz, 1H, C₄CHFCI), 6.93 (t, ²J_{H-} F = 54.6 Hz, 1H, C₂CHF₂), 4.61 – 4.44 (m, 2H, C₃OCH₂CH₃), 1.45 (t, ³J_{H-H} = 7.2 Hz, 3H, C₃OCH₂CH₃) ppm. ¹⁹F NMR (376 MHz, CDCI₃) δ_F = -115.30 (d, ²J_{F-H} = 54.6 Hz, C₂CHF₂), -133.91 (d, ²Z_{F-H} = 54.6 Hz, C_2, -133.91 (d, ²Z_{F-H} = 54.6 Hz, C_2), -133.91 (d, ²Z _H = 48.6 Hz, C₄CHFCl) ppm. ¹³C NMR (101 MHz, CDCl₃) δ_{C} = 165.40 (s, C₃CO), 148.30 (t, ${}^{2}J_{C-F}$ = 25.2 Hz, C₂), 147.71 (s, C₁₀), 140.20 (d, ${}^{2}J_{C-F}$ = 21.2 Hz, C₄), 131.77 (s, C₆), 131.02 (s, C₈), 129.71 (s, C₇), 125.43 (d, ${}^{4}J_{C-F}$ = 5.7 Hz, C₅), 123.07 (s, C₉), 122.10 (d, ${}^{3}J_{C-F}$ = 5.3 Hz, C₃), 114.03 (t, ${}^{1}J_{C-F}$ = 244.1 Hz, C₂CHF₂), 96.76 (d, ${}^{1}J_{C-F}$ = 244.6 Hz, C₄CHFCI), 63.26 (s, C₃OCH₂CH₃), 14.04 (s, C₃OCH₂CH₃) ppm. IR v (cm⁻¹): 2987-2907 (C_{sp3}H), 1727 (C=O_{ester}). C₁₄H₁₁F₃CINO₂ (317): calcd (%) N 4.41, C 52.93, H 3.49, found N 4.32, C 52.63, H 3.59.

Ethyl

2-(difluoromethyl)-4-

(fluoro(trifluoromethoxy)methyl)quinoline-3-carboxylate 5aD a) N-(1,2-Difluoro-2-(trifluoromethoxy)ethylidene)-Nmethylmethanaminium tetrafluoroborate 2D (1.57 equiv., 1.7 g, 6.1 mmol); b) Ethyl 4,4-difluoro-3-(phenylamino)but-2-enoate 3a (1 equiv., 1.56 g, 3.87 mmol); c) After purification by flash chromatography using a gradient of AcOEt in cyclohexane (0-20%), ethyl 2-(difluoromethyl)-4-(fluoro(trifluoromethoxy)methyl)quinoline-3-carboxylate 5aD was obtained as a colourless solid in 97% yield (1.38 g). ¹H NMR (400 MHz, CDCl₃) δ_{H} = 8.41 (d, ³J_{H+H} = 8.6 Hz, 1H, C₅H), 8.23 (d, ³J_{H+H} = 8.4 Hz, 1H, C₈H), 7.93 – 7.82 (m, 1H, C₇H), 7.82 – 7.67 (m, 1H, C₆H), 7.28 (d, ²*J*_{*H*-*F*} = 54.8 Hz, 1H, C₄*CHFOCF*₃), 6.95 (t, ²*J*_{*H*-*F*} = 54.6 Hz, 1H, C₂*CHF*₂), 4.61 – 4.45 (m, 2H, C₃O*CH*₂CH₃), 1.44 (t, ³*J*_{*H*-*H*} = 7.2 Hz, 3H, C₃O*CH*₂*CH*₃) ppm. ¹⁹F NMR (376 MHz, CDCl₃) $\delta_{\rm F}$ = -59.39 (d, ⁴*J*_{*F*-*F*} = 4.9 Hz, C₄CHFO*CF*₃), -114.33 – -116.46 (m, A₂B₂, Δ v = 485.13 Hz, C₂*CHF*₂), -120.55 (dqd, ²*J*_{*F*-*H*} = 54.9, ⁴*J*_{*F*-*F*} = 4.8, ⁵*J*_{*F*-*H*} = 2.1 Hz, C₄*CHFOCF*₃) ppm. ¹³C NMR (101 MHz, CDCl₃) $\delta_{\rm C}$ = 165.28 (s, C₃CO), 148.35 (t, ²*J*_{*C*-*F*} = 25.3 Hz, C₂), 147.68 (s, C₉), 136.42 (d, ²*J*_{*C*-*F*} = 24.1 Hz, C₄), 131.91 (s, C₇), 130.87 (s, C₈), 130.02 (s, C₆), 125.63 (d, ⁴*J*_{*C*-*F*} = 249. Hz, C₅), 123.97 (d, ³*J*_{*C*-*F*} = 6.2 Hz, C₃), 123.46 (s, C₁₀), 121.08 (qd, ¹*J*_{*C*-*F*</sup> = 262.6, ³*J*_{*C*-*F*} = 1.7 Hz, C₄CHFOC*F*₃), 114.05 (t, ¹*J*_{*C*-*F*</sup> = 244.1 Hz, C₂*CHF*₂), 103.11 (dq, ¹*J*_{*C*-*F*</sup> = 232.2, ³*J*_{*C*-*F*} = 3.9 Hz, C₄*CHFOCF*₃), 63.42 (s, C₃O*CH*₂CH₃), 13.90 (s, C₃O*CH*₂*CH*₃) ppm. IR v (cm⁻¹): 2991-2943 (C_{sp3}H), 1727 (C=O_{ester}). C₁₅H₁₁F₆NO₃ (367): calcd (%) N 3.81, C 49.06, H 3.02, found N 3.74, C 49.23, H 3.18. MP: 43.3 - 44.8 °C.}}}

Ethyl 4-(difluoromethyl)-2-methylquinoline-3-carboxylate 5bA

Deviation from the general procedure: H₂SO₄ was added after formation of the vinamidine.

a) TFEDMA 1A (1.2 equiv., 0.207 mL, 1.77 mmol), BF3•Et2O (1.2 equiv., 0.224 mL, 1.77 mmol); b) Ethyl 3-(phenylamino)but-2enoate 3b (1 equiv., 0.466 g, 1.47 mmol), followed by addition of H₂SO₄ (20 equiv., 18 M, 1.64 mL, 29.5 mmol) after 19 h and stirring for an additional 12 h; c) Traces of ethyl 4-(difluoromethyl)-2-methylquinoline-3-carboxylate 5bA were obtained after purification using a gradient of AcOEt in cyclohexane (0-80%) as a clear yellow oil. ¹H NMR (500 MHz, CDCI₃) δ_H = 8.25 (dd, ³J_{H-H} = 8.5, ${}^{5}J_{H-F}$ =1.6 Hz, 1H, C₅H), 8.09 (d, ${}^{3}J_{H-H}$ = 8.4 Hz, 1H, C₈H), 7.79 (ddd, ³*J*_{*H*-*H*2} = 8.4, ³*J*_{*H*-*H*4} = 6.9, *J*_{*H*-*H*1} = 1.3 Hz, 1H, C₇H), 7.63 (ddd, ${}^{3}J_{H-H1}$ = 8.3, ${}^{3}J_{H-H3}$ = 6.9, ${}^{4}J_{H-H2}$ = 1.2 Hz, 1H, C₆H), 7.10 (t, ²J_{H-F} = 53.3 Hz, 1H, C₄CHF₂), 4.51 (q, ³J_{H-H} = 7.2 Hz, 2H, C₃OCH₂CH₃), 2.77 (s, 3H, C₂CH₃), 1.45 (t, ³J_{H-H} = 7.2 Hz, 3H, C₃OCH₂CH₃) ppm. ¹⁹F NMR (376 MHz, CDCl₃) δ_F = -110.31 (dd, ²J_{F-H} = 53.2, ⁵J_{F-H} = 1.9 Hz, C₄CHF₂) ppm. ¹³C NMR (126 MHz, CDCl₃) δ_{C} = 167.51 (s, C₃CO), 154.78 (s, C₂), 148.29 (s, C₁₀), 134.78 (t, ${}^{2}J_{C-F}$ = 22.6 Hz, C₄), 130.97 (s, C₇), 129.72 (s, C₈), 127.73 (s, C₆), 126.54 (t, ${}^{3}J_{C-F}$ = 6.0 Hz, C₃), 124.79 (t, ${}^{4}J_{C-F}$ = 2.9 Hz, C₅), 121.72 (s, C₉), 113.38 (t, ¹J_{C-F} = 241.2 Hz, C₄CHF₂), 62.67 (s, C₃OCH₂CH₃), 23.83 (s, C₂CH₃), 14.26 (s, C₃OCH₂CH₃) ppm. IR v (cm⁻¹): 2986-2929 (Csp3H), 1726 (C=Oester). C14H13F2NO2 (265): calcd (%) N 5.28, C 63.39, H 4.94, found N 4.89, C 63.62, H 5.21.

Ethyl 4-[fluoro(trifluoromethoxy)methyl]-2-methylquinoline-3-carboxylate 5bD

Deviation from the general procedure: H_2SO_4 was added after formation of the vinamidine.

The required FAR **1D** was freshly prepared and activated by $BF_{3} \bullet Et_2O$, in order to be used as the corresponding fluoroiminium salt **2D**.

a) *N*-(1,2-Difluoro-2-(trifluoromethoxy)ethylidene)-*N*methylmethanaminium tetrafluoroborate **2D** (1.59 equiv., 1.7 g, 6.1 mmol); b) Ethyl 3-(phenylamino)but-2-enoate **3b** (1 equiv., 1.21 g, 3.82 mmol), followed by addition of H₂SO₄ (10 equiv., 18 M, 2.12 mL, 38.2 mmol) after 19 h and stirring for an additional 4 h; c) Ethyl 4-[fluoro(trifluoromethoxy)methyl]-2-methylquinoline-3carboxylate **5bD** was obtained after purification using a gradient

of AcOEt in cyclohexane (0-20%) in 27% yield (346 mg) as a light yellow oil. ¹H NMR (400 MHz, CDCl₃) δ_{H} = 8.25 (d, ³J_{H-H} = 8.6 Hz, ${}^{5}J_{H-F}$ = 1.5, 1H, C₅H), 8.09 (dd, ${}^{3}J_{H-H}$ = 8.5, ${}^{6}J_{H-F}$ = 0.6 Hz, 1H, C₈H), 7.79 (ddd, ${}^{3}J_{H-H2}$ = 8.4, ${}^{3}J_{H-H4}$ = 6.9, ${}^{4}J_{H-H1}$ = 1.3 Hz, 1H, C₇H), 7.63 (ddd, ${}^{3}J_{H-H1} = 8.4$, ${}^{3}J_{H-H3} = 6.9$, ${}^{4}J_{H-H2} = 1.3$ Hz, 1H, C₆H), 7.16 (d, ²J_{H-F} = 55.1 Hz, 1H, C₄CHFOCF₃), 4.58 - 4.44 (m, 2H, C₃OCH₂CH₃), 2.77 (s, 3H, C₂CH₃), 1.44 (t, ³J_{H-H} = 7.2 Hz, 3H, C₃OCH₂CH₃) ppm. ¹⁹F NMR (376 MHz, CDCl₃) δ_F = -59.28 (d, ⁴J_{F-} F = 5.2 Hz, C₄CHFOCF₃), -121.02 (dqd, ²J_{F-H} = 55.1, ⁴J_{F-F} = 5.0, ${}^{5}J_{F-H}$ = 1.9 Hz, C₄CHFOCF₃) ppm. 13 C NMR (101 MHz, CDCl₃) δ_C = 167.32 (s, C₃CO), 154.81 (s, C₂), 148.41 (s, C₁₀), 134.01 (d, ²J_{C-} F = 23.4 Hz, C₄), 131.04 (s, C₇), 129.79 (s, C₈), 127.77 (s, C₆), 126.45 (d, ${}^{3}J_{C-F}$ = 5.7 Hz, C₃), 124.90 (d, ${}^{4}J_{C-F}$ = 3.9 Hz, C₅), 121.52 (s, C₉), 121.11 (qd, ${}^{1}J_{C-F}$ = 262.2, ${}^{3}J_{C-F}$ = 1.7 Hz, C₄CHFOCF₃), 103.55 (dq, ${}^{1}J_{C-F}$ =232.2, ${}^{3}J_{C-F}$ = 3.9 Hz, C₄CHFOCF₃), 62.76 (s, C₃OCH₂CH₃), 23.96 (s, C₂CH₃), 14.12 (s, C₃OCH₂CH₃) ppm. IR v (cm⁻¹): 2987 (Csp3H), 1727 (C=Oester). HRMS (ESI positive) for C₁₅H₁₄F₄NO₃ [M+]: calcd 332.0904, found 332.0898.

Ethyl 6-chloro-2,4-bis(difluoromethyl)quinoline-3carboxylate 5cA

Deviation from the general procedure: H₂SO₄ was added after formation of the vinamidine.

a) TFEDMA 1A (1.2 equiv., 0.58 mL, 4.96 mmol), BF₃•Et₂O (1.2 equiv., 0.628 mL, 4.96 mmol); b) Ethyl 3-[(4-chlorophenyl)amino]-4,4-difluorobut-2-enoate 3c (1 equiv., 1.52 g, 4.13 mmol), followed by addition of H₂SO₄ (10 equiv., 18 M, 2.29 mL, 41.3 mmol) after 19 h and stirring for an additional 4 h; c) Ethyl 6chloro-2,4-bis(difluoromethyl)quinoline-3-carboxylate 5cA was obtained after purification using a gradient of AcOEt in cyclohexane (0-5%) as a beige solid in 26% yield (358 mg). ¹H NMR (400 MHz, CDCl₃) δ_{H} = 8.39 (dd, ${}^{4}J_{H-H}$ = 3.7, ${}^{5}J_{H-F}$ = 1.8 Hz, 1H, C₅H), 8.17 (d, ${}^{3}J_{H-H}$ = 9.0 Hz, 1H, C₈H), 7.83 (dd, ${}^{3}J_{H-H}$ = 9.0, ${}^{4}J_{H-H}$ = 2.2 Hz, 1H, C₇H), 7.12 (t, ${}^{2}J_{H-F}$ = 52.0 Hz, 1H, C₄CHF₂), 6.91 (t, ²*J*_{*H*-*F*} = 54.5 Hz, 1H, C₂*CHF*₂), 4.53 (q, ³*J*_{*H*-*H*} = 7.2 Hz, 1H, C₃OCH₂CH₃), 1.45 (t, ³J_{H-H} = 7.2 Hz, 1H, C₃OCH₂CH₃) ppm. ¹⁹F NMR (376 MHz, CDCl₃) δ_F = -109.66 (dd, ²J_{F-H} = 52.8, ⁵J_{F-H} = 1.7 Hz, C₄CHF₂), -115.46 (d, ²J_{F-H} = 54.5 Hz, C₂CHF₂) ppm. ¹³C NMR (101 MHz, CDCl₃) δ_{C} = 164.91 (s, C₃CO), 148.53 (t, ²J_{C-F} = 25.5 Hz, C₂), 145.99 (s, C₆), 137.61 - 135.84 (m, C₄ + C₁₀), 132.99 (s, C7), 132.22 (s, C8), 125.09 (t, ³*J*_{C-F} = 6.7 Hz, C3), 124.63 (t, ⁴*J*_{C-F} = 4.2 Hz, C₅), 124.18 (s, C₉), 113.86 (t, ¹J_{C-F} = 245.4 Hz, C₂CHF₂), 112.69 (t, ${}^{1}J_{C-F}$ = 241.5 Hz, C₄CHF₂), 63.53 (s, C₃OCH₂CH₃), 14.04 (s, C₃OCH₂CH₃) ppm. IR v (cm⁻¹): 2990-2941 (C_{sp3}H), 1721 (C=Oester). C14H10F4NCIO2 (335): calcd (%) N 4.17, C 50.09, H 3.00, found N 3.98, C 49.59, H 3.19. MP: 71.9 - 74.3 °C.

Ethyl 4-(difluoromethyl)-2-(trifluoromethyl)quinoline-3carboxylate 5dA

a) TFEDMA **1A** (1.2 equiv., 0.176 mL, 1.51 mmol), BF₃•Et₂O (1.2 equiv., 0.191 mL, 1.51 mmol); b) Ethyl 4,4,4-trifluoro-3-(phenylamino)but-2-enoate **3d** (1 equiv., 406 mg, 1.26 mmol); c) Ethyl 4-(difluoromethyl)-2-(trifluoromethyl)quinoline-3-carboxylate **5dA** was obtained after purification using a gradient of AcOEt in cyclohexane (0-5%) as colourless solid in 80% yield (316 mg). ¹H NMR (400 MHz, CDCl₃) δ_{H} = 8.44 (dd, ³*J*_{H-H} = 8.6, ⁵*J*_{H-F} = 2.0 Hz, 1H, C₅H), 8.31 (dd, ³*J*_{H-H} = 8.5, ⁶*J*_{H-F} = 0.6 Hz, 1H,

 $\begin{array}{l} C_8H), 7.95 \ (ddd, {}^3J_{H+H1} = 8.4, {}^3J_{H+H4} = 6.9, {}^4J_{H+H2} = 1.3 \ Hz, 1H, C_6H), \\ 7.83 \ (ddd, {}^3J_{H+H2} = 8.4, {}^3J_{H+H3} = 6.9, {}^4J_{H+H1} = 1.3 \ Hz, 1H, C_7H), 7.13 \\ (t, {}^2J_{H+F} = 52.8 \ Hz, 1H, C_4CHF_2), 4.52 \ (q, {}^3J_{H+H} = 7.2 \ Hz, 2H, \\ C_3OCH_2CH_3), 1.44 \ (t, {}^3J_{H+H} = 7.2 \ Hz, 3H, C_3OCH_2CH_3) \ ppm. {}^{19}F \\ NMR \ (376 \ MHz, CDCl_3) \ \delta_F = -64.17 \ (s, C_2CF_3), -109.48 \ (dd, {}^2J_{F+H} = 52.7, {}^5J_{F+H} = 2.0 \ Hz, C_4CHF_2) \ ppm. {}^{13}C \ NMR \ (101 \ MHz, CDCl_3) \\ \delta_C = 164.90 \ (s, C_3CO), 147.30 \ (s, C_{10}), 143.72 \ (q, {}^2J_{C+F} = 35.0 \ Hz, \\ C_2), 137.33 \ (t, {}^2J_{C+F} = 23.5 \ Hz, C_4), 132.19 \ (s, C_6), 131.17 \ (s, C_8), \\ 130.75 \ (s, C_7), 125.37 \ (t, {}^4J_{C+F} = 3.7 \ Hz, C_5), 124.04 \ (s, C_9), 123.97 \ (s, C_3), 121.03 \ (q, {}^1J_{C+F} = 276.7 \ Hz, C_2CF_3), 112.86 \ (t, {}^1J_{C+F} = 241.8 \ Hz, C_4CHF_2), 63.56 \ (s, C_3OCH_2CH_3), 13.99 \ (s, C_3OCH_2CH_3). \ IR \\ v \ (cm^{-1}): 2987-2901 \ (C_{sp3}H), 1731 \ (C=O_{ester}). \ C_{14}H_{10}F_5NO_2 \ (319): \\ calcd \ (\%) \ N \ 4.39, C \ 52.67, \ H \ 3.16, \ found \ N \ 4.39, C \ 52.80, \ H \ 3.27. \end{array}$

Ethyl 4-[fluoro(trifluoromethoxy)methyl]-2-(trifluoromethyl)quinoline-3-carboxylate 5dD

The required FAR **1D** was freshly prepared and activated by $BF_{3}\bullet Et_2O$, in order to be used as the corresponding fluoroiminium salt **2D**.

N-(1,2-Difluoro-2-(trifluoromethoxy)ethylidene)-Na) methylmethanaminium tetrafluoroborate 2D (1.57 equiv., 852 mg, 3.06 mmol); b) Ethyl 4,4,4-trifluoro-3-(phenylamino)but-2-enoate **3d** (1 equiv., 503 mg, 1.94 mmol); c) Ethyl 4-[fluoro(trifluoromethoxy)methyl]-2-(trifluoromethyl)quinoline-3carboxylate 5dD was obtained after purification using a gradient of AcOEt in cyclohexane (0-20%) as colourless solid in 74% yield (551 mg). ¹H NMR (400 MHz, CDCl₃) δ_{H} = 8.45 (d, ³*J*_{*H*-*H*} = 8.6 Hz, 1H, C₅H), 8.31 (dd, ${}^{3}J_{H-H}$ = 8.5, ${}^{6}J_{H-F}$ = 0.6 Hz, 1H, C₈H), 7.95 (ddd, ${}^{3}J_{H-H1}$ = 8.4, ${}^{3}J_{H-H4}$ = 6.9, ${}^{4}J_{H-H2}$ = 1.3 Hz, 1H, C₆H), 7.84 (ddd, ${}^{3}J_{H-H2}$ $H_2 = 8.4$, ${}^{3}J_{H-H_3} = 6.9$, ${}^{4}J_{H-H_1} = 1.3$ Hz, 1H, C₇H), 7.21 (d, ${}^{2}J_{H-F} =$ 54.6 Hz, 1H, C₄CHFOCF₃), 4.62 - 4.43 (m, 2H, C₃OCH₂CH₃), 1.43 (t, ³*J*_{*H*-*H*} = 7.2 Hz, 3H, C₃OCH₂CH₃) ppm. ¹⁹F NMR (376 MHz, CDCl₃) δ_F = -59.40 (d, ⁴J_{F-F} = 4.8 Hz, C₄CHFOCF₃), -64.17 (s, C_2CF_3 , -120.38 (dqd, ${}^2J_{F-H}$ = 54.5, ${}^4J_{F-F}$ = 4.9, ${}^5J_{F-H}$ = 2.1 Hz, C₄CHFOCF₃) ppm. ¹³C NMR (101 MHz, CDCl₃) δ_C = 164.87 (s, C₃CO), 147.43 (s, C₁₀), 143.76 (q, ²*J*_{C-F} = 35.2 Hz, C₂), 136.59 (d, ²*J*_{C-F} = 24.4 Hz, C₄), 132.27 (s, C₆), 131.22 (s, C₈), 130.79 (s, C₇), 125.59 (d, ${}^{4}J_{C-F}$ = 4.9 Hz, C₅), 123.86 (s, C₉), 123.80 (s, C₃), 121.04 (qd, ${}^{1}J_{C-F}$ = 262.9, ${}^{3}J_{C-F}$ = 1.6 Hz, C₄CHFOCF₃), 121.01 (q, ${}^{1}J_{C-F}$ = 276.7 Hz, C₂CF₃), 103.06 (dq, ${}^{1}J_{C-F}$ = 232.7, ${}^{3}J_{C-F}$ = 3.9 Hz, C₄CHFOCF₃), 63.69 (s, C₃OCH₂CH₃), 13.88 (s, C₃OCH₂CH₃) ppm. IR v (cm⁻¹): 2987-2901 (C_{sp3}H), 1728 (C=O_{ester}). C15H10F7NO3 (385): calcd (%) N 3.64, C 46.77, H 2.62, found N 3.58, C 47.10, H 2.71. MP: 57.8 - 59.5 °C.

POST-FUNCTIONALIZATION IN POSITION 3 OF QUINOLINE DERIVATIVES

Typical procedure C for the saponification reaction

To a stirred solution of potassium hydroxide in ethanol/water 60:40 was added quinoline **5**. The reaction mixture was stirred under reflux for 4 h, then quenched with concentrated hydrochloric acid until pH reached 1. EtOH was removed under vacuum and organic compounds were extracted with AcOEt. The combined organic layers were washed with water, dried over Na₂SO₄, and concentrated under reduced pressure.

The following experiments were carried out according to *Typical Procedure C*, and specific details are reported as: a) KOH and ethanol/water mixture; b) quinoline **5**; c) yield and aspect.

Individual analysis for each compound (6) is given below. Atoms are numbered in the description of NMR spectra according to the Supporting Information.

2,4-Bis(difluoromethyl)quinoline-3-carboxylic acid 6aA

a) KOH (8 equiv., 10.6 g, 189 mmol), ethanol/water 60:40 (187 ml); b) Ethyl 2,4-bis(difluoromethyl)quinoline-3-carboxylate 5aA (1 equiv., 7.14 g, 23.7 mmol); c) 2,4-Bis(difluoromethyl)quinoline-3-carboxylic acid 6aA was obtained as a colourless solid in 99% yield (6.44 g). ¹H NMR (400 MHz, DMSO) δ_H = 8.39 (d, ³J_{H-H} = 7.7 Hz, 1H, C₅H), 8.27 (d, ${}^{3}J_{H-H}$ = 7.8 Hz, 1H, C₈H), 8.07 – 7.99 (m, 1H, C₆H), 7.97 – 7.88 (m, 1H, C₇H), 7.70 (t, ²J_{H-F} = 52.1 Hz, 1H, C₄CHF₂), 7.27 (t, ²J_{H-F} = 53.7 Hz, 1H, C₂CHF₂) ppm. ¹⁹F NMR (376 MHz, DMSO) δ_F = -106.25 (dd, ${}^{2}J_{F-H}$ = 52.0, ${}^{5}J_{F-H}$ = 1.7 Hz, C₄CHF₂), -110.60 (d, ²J_{F-H} = 53.7 Hz, C₂CHF₂) ppm. ¹³C NMR (101 MHz, DMSO) δ_C = 166.11 (s, C₃CO), 147.73 (t, ²J_{C-F} = 24.2 Hz, C₂), 146.40 (s, C₁₀), 135.53 (t, ²*J*_{C-F} = 22.7 Hz, C₄), 132.02 (s, C₆), 130.33 (s, C₇), 130.20 (s, C₈), 125.21 (t, ${}^{3}J_{C-F}$ = 6.1 Hz, C₃), 124.74 (s, C₅), 123.07 (s, C₉), 113.02 (t, ${}^{1}J_{C-F}$ = 241.7 Hz, C₂CHF₂), 112.87 (t, ¹*J*_{C-F} = 240.4 Hz, C₄*CHF*₂) ppm. IR v (cm⁻¹): 3418 (OH), 1696 (C=O_{acid}). C₁₂H₇F₄NO₂ (273): calcd (%) N 5.13, C 52.76, H 2.58, found N 5.03, C 52.80, H 2.75. MP: 183.1 - 184 °C.

2-(Difluoromethyl)-4-

[fluoro(trifluoromethoxy)methyl]quinoline-3-carboxylic acid 6aD

a) KOH (8 equiv., 305 mg, 5.45 mmol), ethanol/water 60:40 (5.40 2-(difluoromethyl)-4ml); b) Ethvl [fluoro(trifluoromethoxy)methyl]quinoline-3-carboxylate 5aD (1 equiv., 250 mg, 0.681 mmol); c) 2-(Difluoromethyl)-4-[fluoro(trifluoromethoxy)methyl]quinoline-3-carboxylic acid 6aD was obtained as a light beige solid in 86% yield (197 mg). ¹H NMR (400 MHz, DMSO) δ_{H} = 8.38 (d, ${}^{3}J_{H-H}$ = 8.5 Hz, 1H, C₅H), 8.28 (d, ${}^{3}J_{H-H}$ = 8.4 Hz, 1H, C₈H), 8.04 (t, ${}^{3}J_{H-H}$ = 7.7 Hz, 1H, C₆H), 7.96 (t, ${}^{3}J_{H-H}$ = 7.5 Hz, 1H, C₇H), 7.88 (d, ${}^{2}J_{H-F}$ = 54.0 Hz, 1H, C₄CHFOCF₃), 7.30 (t, ²J_{H-F} = 53.7 Hz, 1H, C₂CHF₂) ppm. ¹⁹F NMR (376 MHz, DMSO) δ_F = -57.85 (d, ${}^4J_{F-F}$ = 4.8 Hz, C₄CHFOCF₃), -114.57 - -116.64 (m, A₂B₂, Δv = 459.45 Hz, C₂CHF₂), -122.18 - -122.61 (m, C₄CHFOCF₃) ppm. ¹³C NMR (101 MHz, DMSO) δ_C = 166.04 (s, c₃CO), 147.96 (t, ${}^{2}J_{C-F}$ = 23.8 Hz, C₂), 146.51 (s, C₉), 134.67 (d, ${}^{2}J_{C-F}$ = 23.3 Hz, C₄), 132.12 (s, C₇), 130.43 (s, C₆), 130.34 (s, C₈), 125.59 – 125.22 (m, C₃), 124.71 (d, ${}^{4}J_{C-F}$ = 3.9 Hz, C₅), 122.86 (s, C₁₀), 120.55 (qd, ${}^{1}J_{C-F}$ = 261.6, ${}^{3}J_{C-F}$ = 1.2 Hz, C₄CHFOCF₃), 112.80 (t, ${}^{1}J_{C-F}$ = 241.5 Hz, C₂CHF₂), 103.06 (dq, ${}^{1}J_{C-F} = 230.2, {}^{3}J_{C-F} = 3.8 \text{ Hz}, C_{4}CHFOCF_{3}) \text{ ppm. IR v (cm^{-1}): 2920}$ (C_{sp3}H), 1714 (C=O_{acid}). C₁₃H₇F₆NO₃ (339): calcd (%) N 4.13, C 46.03, H 2.08, found N 4.02, C 46.87, H 2.39. MP: 183.3 -185.5 °C.

6-Chloro-2,4-bis(difluoromethyl)quinoline-3-carboxylic acid 6cA

a) KOH (8 equiv., 0.585 g, 10.4 mmol), ethanol/water 60:40 (10.30 ml); b) Ethyl 6-chloro-2,4-bis(difluoromethyl)quinoline-3-carboxylate **5cA** (1 equiv., 0.583 g, 1.3 mmol); c) 6-Chloro-2,4-

bis(difluoromethyl)quinoline-3-carboxylic acid **6cA** was obtained as a light beige solid in 41% yield (531 mg). ¹H NMR (400 MHz, Acetone^{d6}) δ_{H} = 8.45 (dd, ⁴*J*_{H-H} = 3.7, ⁵*J*_{H-F} = 1.8 Hz, 1H, C₅H), 8.30 (d, ³*J*_{H-H} = 9.0 Hz, 1H, C₈H), 8.04 (dd, ³*J*_{H-H} = 9.0, ⁴*J*_{H-H} = 2.2 Hz, 1H, C₇H), 7.63 (t, ²*J*_{H-F} = 52.3 Hz, 1H, C₄*CHF*₂), 7.20 (t, ²*J*_{H-F} = 54.1 Hz, 1H, C₂*CHF*₂) ppm. ¹⁹F NMR (376 MHz, Acetone^{d6}) δ_{F} = -111.47 (d, ²*J*_{F-H} = 52.2 Hz, C₄*CHF*₂), -116.87 (d, ²*J*_{F-H} = 54.1 Hz, C₂*CHF*₂) ppm. ¹³C NMR (101 MHz, Acetone^{d6}) δ_{C} = 166.01 (s, C₃*CO*), 149.66 (t, ²*J*_{C-F} = 24.7 Hz, C₂), 146.77 (s, C₆), 136.89 (t, ²*J*_{C-F} = 23.4 Hz, C₄), 136.61 (s, C₁₀), 133.57 (s, C₇), 133.43 (s, C₈), 126.53 (t, ³*J*_{C-F} = 6.4 Hz, C₃), 125.03 (s, C₉), 124.94 (t, ⁴*J*_{C-F} = 3.7 Hz, C₅), 114.20 (t, ¹*J*_{C-F} = 242.1 Hz, C₂*CHF*₂), 114.05 (t, ¹*J*_{C-F} = 240.4 Hz, C₄*CHF*₂) ppm. IR v (cm⁻¹): 2918 (C_{sp3}H), 1725-1706 (C=O_{acid}). C₁₂H₆F₄NCIO₂ (307): calcd (%) N 4.55, C 46.85, H 1.97, found N 4.43, C 47.22, H 2.27. MP: 236.2 – 237.2 °C.

Carbamate synthesis: *t*-Butyl *N*-[2,4bis(difluoromethyl)quinolin-3-yl]carbamate 7aA

To a solution of 2,4-bis(difluoromethyl)quinoline-3-carboxylic acid 6aA (1 equiv., 802 mg, 2.56 mmol) in tert-butyl alcohol (10 mL) were added NEt₃ (1.6 equiv., 0.552 mL, 4.09 mmol) and DPPA (1.3 equiv., 0.718 mL, 3.32 mmol). The reactor was not totally sealed in order to allow gas evacuation and the mixture was stirred at 100 °C overnight. The reaction mixture was cooled down and diluted with water. The organic layer was extracted with AcOEt, washed with a solution of NaHCO3 followed by brine, dried over Na₂SO₄ and concentrated under vacuum. The product was purified by flash chromatography using a gradient of AcOEt in cyclohexane (0-20%). t-Butyl N-[2,4-bis(difluoromethyl)quinolin-3-yl]carbamate 7aA was obtained as a beige solid in 64% yield (0.567 g). ¹H NMR (400 MHz, CDCl₃) $\delta_{H} = 8.47 \text{ (d, } {}^{3}J_{H-H} = 7.9 \text{ Hz},$ 1H, C₅H), 8.16 (d, ${}^{3}J_{H-H}$ = 8.5 Hz, 1H, C₈H), 7.82 (t, ${}^{3}J_{H-H}$ = 7.4 Hz, 1H, C₇H), 7.73 (t, ${}^{3}J_{H-H}$ = 7.5 Hz, 1H, C₆H), 7.21 (t, ${}^{2}J_{H-F}$ = 53.7 Hz, 1H, C₄CHF₂), 6.85 (t, ²J_{H-F} = 54.2 Hz, 1H, C₂CHF₂), 6.65 (s, 1H, NH), 1.69 - 1.20 (m, 9H, t-Bu) ppm. ¹⁹F NMR (376 MHz, CDCI₃) δ_F = -112.09 (s, C₄CHF₂), -113.57 (d, ²J_{F-H} = 52.5 Hz, C₂CHF₂) ppm. ¹³C NMR (101 MHz, CDCl₃) δ_{C} = 154.31 (s, C₁₁), 149.51 – 146.66 (m, C2), 146.01 (s, C10), 137.39 - 134.67 (m, C4), 130.46 (s, C_{7,8}), 129.61 (s, C₆), 127.05 (s, C₉), 125.59 (t, ⁴J_{C-F} = 3.9 Hz, C₅), 125.13 (s, C₃), 116.89 (t, ${}^{1}J_{C-F}$ = 240.1 Hz, C₂CHF₂), 112.55 (t, ¹*J*_{C-F} = 238.5 Hz, C₄*CHF*₂), 82.57 (s, C₁₂), 28.14 (s, *t*-Bu) ppm. IR v (cm⁻¹): 3675 (NH), 2978-2901 (C_{sp3}H), 1704 (C=O_{ester}). C₁₆H₁₆F₄N₂O₂ (344): calcd (%) N 8.14, C 55.81, H 4.68, found N 8.01, C 56.22, H 4.79. MP: 135.6 - 136.5 °C.

2,4-Bis(difluoromethyl)quinolin-3-amine 8aA

t-Butyl *N*-[2,4-bis(difluoromethyl)quinolin-3-yl]carbamate **7aA** (1 equiv., 566 mg, 1.32 mmol) was dissolved in DCE (4.53 mL) and treated with TFA (20.9 equiv., 2.04 mL, 27.5 mmol). After being stirred for 4 h at room temperature, the mixture was quenched with water and a solution of NaHCO₃ until neutral pH was reached. The organic layer was extracted with DCM, washed with water, dried over Na₂SO₄ and concentrated under reduced pressure. 2,4-Bis(difluoromethyl)quinolin-3-amine **8aA** was obtained as a yellow solid in 98% yield (315 mg). ¹H NMR (400 MHz, CDCl₃) $\delta_{\rm H}$ = 8.00 (dd, ³*J*_{H-H} = 8.3, ⁴*J*_{H-H} = 1.1 Hz, 1H, C₅H), 7.83 (d, ³*J*_{H-H} = 8.6 Hz, 1H, C₈H), 7.62 – 7.57 (m, 1H, C₆H), 7.51 (ddd, ³*J*_{H-H2} = 8.2,

 $\label{eq:solution} \begin{array}{l} {}^{3}J_{H\!-\!H3} = 6.9, \, {}^{4}J_{H\!+\!H1} = 1.3 \mbox{ Hz}, 1\text{H}, \mbox{ C7H}, 7.43 \mbox{ (t}, \, {}^{2}J_{H\!-\!F} = 53.7 \mbox{ Hz}, 1\text{H}, \mbox{ C4}CHF_2), 6.84 \mbox{ (t}, \, {}^{2}J_{H\!-\!F} = 54.2 \mbox{ Hz}, 1\text{H}, \mbox{ C2}CHF_2), 5.08 \mbox{ (s}, 2\text{H}, \text{NH}2) \mbox{ ppm.}^{19} \mbox{ F} \mbox{ NMR} \mbox{ (376 \mbox{ MHz}, \mbox{ CDCl}_3)} \mbox{ } \mbox{ } \mbox{ } \mbox{ = -116.50 \mbox{ (d}, \, {}^{2}J_{F\!-\!H} = 56.4 \mbox{ Hz}, \mbox{ C4}CHF_2), -116.63 \mbox{ (d}, \, {}^{2}J_{F\!-\!H} = 52.6 \mbox{ Hz}, \mbox{ C2}CHF_2) \mbox{ ppm.}^{-13} \mbox{ C} \mbox{ NMR} \mbox{ (101 \mbox{ MHz}, \mbox{ CDCl}_3)} \mbox{ } \mbox{ } \mbox{ } \mbox{ = -116.50 \mbox{ (d}, \, {}^{2}J_{F\!-\!H} = 56.4 \mbox{ Hz}, \mbox{ C2}CHF_2), \mbox{ ppm.}^{-13} \mbox{ C} \mbox{ NMR} \mbox{ (101 \mbox{ MHz}, \mbox{ CDCl}_3)} \mbox{ } \mbox{ } \mbox{ } \mbox{ Hz}, \mbox{ C2}CHF_2), \mbox{ ppm.}^{-13} \mbox{ C} \mbox{ NMR} \mbox{ (101 \mbox{ MHz}, \mbox{ CDCl}_3)} \mbox{ } \mbox{ } \mbox{ } \mbox{ (t)}, \, {}^{2}J_{C\!-\!F} = 26.1 \mbox{ Hz}, \mbox{ C2}, \mbox{ 140.35 \mbox{ (s}, \mbox{ C9})}, \mbox{ 137.10 \mbox{ (s}, \mbox{ C3}), \mbox{ 130.85 \mbox{ (s}, \mbox{ C5}), \mbox{ 129.93 \mbox{ (s}, \mbox{ C6}), \mbox{ 126.92 \mbox{ (t)}, \, {}^{3}J_{C\!-\!F} = 4.9 \mbox{ Hz}, \mbox{ C10}, \mbox{ (110.30 \mbox{ (t)}, \, {}^{3}J_{C\!-\!F} = 234.4 \mbox{ Hz}, \mbox{ C2}CHF_2), \mbox{ 114.58 \mbox{ (t}, \, {}^{2}J_{C\!-\!F} = 20.4 \mbox{ Hz}, \mbox{ C4}, \mbox{ (113.90 \mbox{ (t)}, \, {}^{1}J_{C\!-\!F} = 234.9 \mbox{ Hz}, \mbox{ C4}CHF_2) \mbox{ ppm.} \mbox{ IR v} \mbox{ (cm}^{-1}): \mbox{ 3533-3238 \mbox{ (NH} + \mbox{ Csp}2H), \mbox{ 1635-1591 \mbox{ (C=C)}. \mbox{ C11} \mbox{ Hs} AN_2 \mbox{ (244)}: \mbox{ calcd} \mbox{ (\%) N 11.37, \mbox{ C54.11, H 3.30}, \mbox{ found N 11.34, \mbox{ C 54.19, H 3.39}. \mbox{ MP}: \mbox{ 68.3 - 70.3 \mbox{ °C}. \end{ \mbox{ C4}} \mbox{ R1} \mbox{ R1} \mbox{ R2} \m$

Typical procedure D for the Sandmeyer reaction

To a solution of 2,4-bis(difluoromethyl)quinolin-3-amine **8aA** (1 equiv.) in dry MeCN under argon was added the copper precursor (1 equiv.). The suspension was stirred for 10 min and *tert*-butyl nitrite (4 equiv.) was added. The mixture was stirred for 20 min at room temperature. Then the flask was fitted with a reflux condenser and heated at 60 °C for 4 h. After cooling to room temperature, the mixture was diluted with saturated aqueous NaHCO₃ and extracted with AcOEt. The organic layer was washed with water and brine, dried over Na₂SO₄ and concentrated under reduced pressure.

The following experiments were carried out according to *Typical Procedure D*, and specific details are reported as: a) Amine; b) MeCN; c) Copper precursor; d) *t*-BuONO; and e) yield and aspect. Individual analysis for each compound (9aA, 10aA and 11aA) is given below. Atoms are numbered in the description of NMR spectra according to the Supporting Information.

2,4-Bis(difluoromethyl)-3-iodoquinoline 9aA

a) 2,4-Bis(difluoromethyl)quinolin-3-amine 8aA (1 equiv., 231 mg, 0.475 mmol); b) MeCN (4.97 mL); c) Copper (I) iodide (1 equiv., 90.4 mg, 0.475 mmol); d) t-BuONO (4 equiv., 0.228 mL, 1.9 mmol); e) 2,4-Bis(difluoromethyl)-3-iodoquinoline 9aA was obtained as a colourless solid after purification on flash chromatography using a gradient of AcOEt in cyclohexane (0-20%) in 65% yield (109 mg). ¹H NMR (400 MHz, CDCl₃) δ_H = 8.44 (d, ${}^{3}J_{H-H}$ = 8.1 Hz, 1H, C₅H), 8.23 (d, ${}^{3}J_{H-H}$ = 8.4 Hz, 1H, C₈H), 7.87 $(ddd, {}^{3}J_{H-H1} = 8.4, {}^{3}J_{H-H4} = 6.9, {}^{4}J_{H-H2} = 1.3 Hz, 1H, C_{6}H), 7.75 (ddd,)$ ${}^{3}J_{H-H2}$ = 8.4, ${}^{3}J_{H-H3}$ = 6.9, ${}^{4}J_{H-H1}$ = 1.3 Hz, 1H, C₇H), 7.51 (t, ${}^{2}J_{H-F}$ = 52.7 Hz, 1H, C₄CHF₂), 7.06 (t, ²J_{H-F} = 54.0 Hz, 1H, C₂CHF₂) ppm. ¹⁹F NMR (376 MHz, CDCl₃) δ_F = -109.46 (dd, ²J_{F-H} = 52.7, ⁵J_{F-H} = 2.4 Hz, C₄CHF₂), -115.42 (d, ²J_{F-H} = 54.0 Hz, C₂CHF₂) ppm. ¹³C NMR (101 MHz, CDCl₃) δ_{C} = 150.58 (t, ²J_{C-F} = 23.4 Hz, C₂), 147.13 (s, C₁₀), 141.31 (t, ${}^{2}J_{C-F}$ = 24.0 Hz, C₄), 131.38 (s, C₆), 130.66 (s, C₈), 129.87 (s, C₇), 126.04 (s, C₉), 124.51 (t, ${}^{4}J_{C-F} = 5.2$ Hz, C₅), 121.69 (t, ${}^{1}J_{C-F}$ = 242.4 Hz, C₄CHF₂), 115.50 (t, ${}^{1}J_{C-F}$ = 244.5 Hz, C₂CHF₂), 89.31 (t, ³J_{C-F} = 8.1 Hz, C₃) ppm. C₁₁H₆IF₄N (355): calcd (%) N 3.94, C 37.21, H 1.70, found N 3.96, C 37.33, H 1.78. MP: 87.1-87.9 °C.

3-Bromo-2,4-bis(difluoromethyl)quinoline 10aA

a) 2,4-Bis(difluoromethyl)quinolin-3-amine **8aA** (1 equiv., 245 mg, 1 mmol); b) MeCN (10.5 mL); c) Copper (II) bromide (0.5 equiv., 112 mg, 0.502 mmol); d) *t*-BuONO (4 equiv., 0.481 mL, 4.01 mmol); e) 3-Bromo-2,4-bis(difluoromethyl)quinoline **10aA** was

obtained as a colourless solid after purification on flash chromatography using a gradient of AcOEt in cyclohexane (0-5%) in 50% yield (153 mg). ¹H NMR (400 MHz, CDCl₃) δ_H = 8.45 (dd, ${}^{3}J_{H-H}$ = 8.6, ${}^{5}J_{H-F}$ = 2.0 Hz, 1H, C₅H), 8.24 (d, ${}^{3}J_{H-H}$ = 8.2 Hz, 1H, C₈H), 7.87 (ddd, ${}^{3}J_{H-H2} = 8.4$, ${}^{3}J_{H-H4} = 6.9$, ${}^{4}J_{H-H1} = 1.3$ Hz, 1H, C₇H), 7.77 (ddd, ³*J*_{*H*-*H*1} = 8.5, ³*J*_{*H*-*H*3} = 6.9, ⁴*J*_{*H*-*H*2} = 1.3 Hz, 1H, C₆H), 7.59 (t, ${}^{2}J_{H-F}$ = 52.9 Hz, 1H, C₄CHF₂), 7.06 (t, ${}^{2}J_{H-F}$ = 53.8 Hz, 1H, $C_2 CHF_2$) ppm. ¹⁹F NMR (376 MHz, CDCl₃) δ_F = -111.19 (dd, ²J_{F-H} = 52.9, ⁵J_{F-H} = 2.3 Hz, C₄CHF₂), -116.95 (d, ²J_{F-H} = 53.8 Hz, C_2CHF_2) ppm. ¹³C NMR (101 MHz, CDCl₃) δ_C = 148.80 (t, ²J_{C-F} = 23.7 Hz, C₂), 146.53 (s, C₁₀), 137.87 (t, ²J_{C-F} = 24.4 Hz, C₄), 131.20 (s, C7), 130.90 (s, C8), 130.19 (s, C6), 125.97 (s, C9), 124.78 (t, ⁴J_{C-F} = 4.8 Hz, C₅), 115.80 (t, ¹J_{C-F} = 193.9 Hz, C₄CHF₂), 114.95 (t, ${}^{3}J_{C-F}$ = 7.7 Hz, C₃), 113.88 (t, ${}^{1}J_{C-F}$ = 196.9 Hz, C₂CHF₂) ppm. C₁₁H₆BrF₄N (308): calcd (%) N 4.55, C 42.89, H 1.96, found N 4.47, C 43.05, H 2.13. MP: 68.8 - 70 °C.

2,4-Bis(difluoromethyl)quinoline-3-carbonitrile 11aA

a) 2,4-Bis(difluoromethyl)quinolin-3-amine 8aA (1 equiv., 247 mg, 1.01 mmol); b) MeCN (5 mL); c) Copper (I) cyanide (1 equiv., 90.6 mg, 1.01 mmol); d) t-BuONO (4 equiv., 0.485 mL, 4.05 mmol); e) 2,4-Bis(difluoromethyl)quinoline-3-carbonitrile 11aA was obtained as a colourless solid after purification on flash chromatography using a gradient of AcOEt in cyclohexane (0-5%) in 47% yield (121 mg). ¹H NMR (400 MHz, CDCl₃) δ_{H} = 8.51 (dd, ${}^{3}J_{H-H}$ = 8.6, ${}^{5}J_{H-F}$ = 1.7 Hz, 1H, C₅H), 8.30 (d, ${}^{3}J_{H-H}$ = 8.4 Hz, 1H, C₈H), 8.04 (ddd, ³*J*_{*H*-*H*2} = 8.4, ³*J*_{*H*-*H*4} = 7.0, ⁴*J*_{*H*-*H*1} = 1.3 Hz, 1H, C₇H), 7.89 (ddd, ${}^{3}J_{H-H1}$ = 8.4, ${}^{3}J_{H-H3}$ = 7.0, ${}^{4}J_{H-H2}$ = 1.2 Hz, 1H, C₆H), 7.47 (t, ${}^{2}J_{H-F}$ = 52.4 Hz, 1H, C₄CHF₂), 6.93 (t, ${}^{2}J_{H-F}$ = 53.6 Hz, 1H, C_2CHF_2) ppm. ¹⁹F NMR (376 MHz, CDCl₃) δ_F = -109.07 (dd, ²J_{F-H} = 52.4, ⁵J_{F-H} = 2.0 Hz, C₄CHF₂), -113.13 (d, ²J_{F-H} = 53.7 Hz, C_2CHF_2) ppm. ¹³C NMR (101 MHz, CDCI₃) δ_C = 150.64 (t, ²J_{C-F} = 26.9 Hz, C₂), 148.16 (s, C₉), 144.60 (t, ²J_{C-F} = 24.6 Hz, C₄), 134.07 (s, C₇), 131.14 and (2 * s, C_{6, 8}), 125.70 (t, ${}^{4}J_{C-F}$ = 3.8 Hz, C₅), 123.07 (s, C₁₀), 114.09 (t, ${}^{1}J_{C-F}$ = 243.4 Hz, C₂CHF₂), 113.23 (t, ${}^{1}J_{C-F}$ = 242.7 Hz, C₄CHF₂), 112.20 (s, C₃CN), 102.62 (t, ${}^{3}J_{C-F}$ = 6.6 Hz, C₃) ppm. IR v (cm⁻¹): 2988-2901 (C_{sp3}H), 2234 (CN). C12H6F4N2 (254): calcd (%) N 11.02, C 56.70, H 2.38, found N 10.96, C 56.28, H 2.43. MP: 130.6 - 132.3 °C.

2,4-Bis(difluoromethyl)-3-(tetramethyl-1,3,2-dioxaborolan-2-yl)quinoline 12aA

To a solution of 2,4-bis(difluoromethyl)-3-iodoquinoline 9aA (1 equiv., 2.42 g, 6.82 mmol) and 2-isopropoxy-4,4,5,5-tetramethyl-1,3,2-dioxaborolane (3 equiv., 4.17 mL, 20.4 mmol) in anhydrous THF (10 ml) at -10 °C was added dropwise iPrMgCl.LiCl (1.5 equiv., 1.3 M in THF, 7.86 mL, 10.2 mmol). The reaction mixture was allowed to warm up to r.t. overnight. It was guenched with a saturated aqueous solution of ammonium chloride (NH₄Cl) and the aqueous phase was extracted with Et₂O. The combined organic layers were washed with saturated aqueous NH₄Cl then brine, dried over Na₂SO₄ and concentrated under reduced pressure. 2,4-Bis(difluoromethyl)-3-(tetramethyl-1,3,2dioxaborolan-2-yl)quinoline 12aA was obtained after purification on column chromatography using a gradient of AcOEt in cyclohexane (0-5%) as a colourless solid in 54% yield (1.31 g). ¹H NMR (400 MHz, CDCl₃) δ_{H} = 8.30 (d, ${}^{3}J_{H-H}$ = 8.5 Hz, 1H, C₅H), 8.21 (d, ${}^{3}J_{H+H} = 8.4$ Hz, 1H, C₈H), 7.86 – 7.80 (m, 1H, C₇H), 7.71 (t, ${}^{3}J_{H+H} = 7.2$ Hz, 1H, C₆H), 7.34 (t, ${}^{2}J_{H+F} = 53.9$ Hz, 1H, C₄*CHF*₂), 6.98 (t, ${}^{2}J_{H+F} = 55.2$ Hz, 1H, C₂*CHF*₂), 1.45 (s, 12H, Bpin) ppm. 19 F NMR (376 MHz, CDCl₃) $\delta_{F} = -108.94$ (d, ${}^{2}J_{F+H} = 53.8$ Hz, C₄*CHF*₂), -112.64 (d, ${}^{2}J_{F+H} = 55.2$ Hz, C₂*CHF*₂) ppm. 11 B NMR (128 MHz, CDCl₃) $\delta_{B} = 31.01$ (s, Bpin) ppm. 13 C NMR (101 MHz, CDCl₃) $\delta_{C} = 154.17$ (t, ${}^{2}J_{C+F} = 24.8$ Hz, C₂), 147.70 (s, C₉), 144.29 (t, ${}^{2}J_{C+F} = 21.9$ Hz, C₄), 131.15 (s, C₇), 130.67 (s, C₈), 129.12 (s, C₆), 124.57 (t, ${}^{4}J_{C+F} = 2.9$ Hz, C₅), 124.07 (s, C₁₀), 114.83 (t, ${}^{1}J_{C+F} = 242.4$ Hz, C₄*CHF*₂), 114.57 (t, ${}^{1}J_{C-F} = 241.4$ Hz, C₂*CHF*₂), 85.62 (s, C₁₁), 25.19 (s, C₁₁*CH*₃) ppm. C₁₇H₁₈F₄NBO₂ (355): calcd (%) N 3.94, C 57.49, H 5.11, found N 4.01, C 57.68, H 5.20. MP: 82.6-83.5 °C.

Acknowledgements

We thank the CNRS France (Centre National de la Recherche Scientifique), the University of Strasbourg, and we are very much grateful to Bayer S.A.S. for a grant to F. Aribi. The French Fluorine Network (GIS Fluor) is also acknowledged.

Keywords: Fluorine • Quinoline • Heterocycles • Cyclization • FARs

- [1] a) P. Kirsch, Modern Fluoroorganic Chemistry: Synthesis, Reactivity, Applications, Wiley-VCH, Weinheim, Germany, 2004; b) J. Wang, M. Sánchez-Roselló, J. L. Aceña, C. del Pozo, A. E. Sorochinsky, S. Fustero, V. A. Soloshonok, H. Liu, Chem. Rev. 2014, 114, 2432-2506; c) W. K. Hagmann, J. Med. Chem. 2008, 51, 4359-4369; d) K. Müller, C. Faeh, F. Diederich, Science 2007, 317, 1881-1886; e) J.-P. Bégué, D. Bonnet-Delpon, Bioorganic and Medicinal Chemistry of Fluorine, John Wiley & Sons, Hoboken, New Jersey, 2008; f) Y. Zhou, J. Wang, Z. Gu, S. Wang, W. Zhu, J. L. Aceña, V. A. Soloshonok, K. Izawa, H. Liu, Chem. Rev. 2016, 116, 422-518; g) S. Purser, P. R. Moore, S. Swallow, V. Gouverneur, Chem. Soc. Rev. 2008, 37, 320-330; h) K. M. Veronique Gouverneur, Fluorine in Pharmaceutical and Medicinal Chemistry, Imperial College Press, London, 2012; i) V. Gouverneur, K. Seppelt, Chem. Rev. 2015, 115, 563-565; j) G. Theodoridis, in Advances in Fluorine Science, Vol. 2 (Ed.: A. Tressaud), Elsevier B.V, 2006, pp. 120-175; k) J. Liu, A. Maisonial-Besset, B. Wenzel, D. Canitrot, A. Baufond, J.-M. Chezal, P. Brust, E. Moreau, Eur. J. Med. Chem. 2017, 136, 548-560.
- [2] a) M. Schlosser, Angew. Chem. Int. Ed. 2006, 45, 5432-5446; b) J.-A. Ma, D. Cahard, Chem. Rev. 2008, 108, PR1-PR43; c) O. A. Tomashenko, V. V. Grushin, Chem. Rev. 2011, 111, 4475-4521; d) P. B. Arockiam, L. Guillemard, J. Wencel Delord, Adv. Synth. Catal. 2017, 359, 2571-2579; e) X. Geng, F. Lin, X. Wang, N. Jiao, J. Photochem. Photobiol. A: Chem. 2017; f) T. T. Tung, S. B. Christensen, J. Nielsen, Chem. Eur. J. 2017, 23, 18125-18128.
- a) D. A. Kummer, M. D. Cummings, M. Abad, J. Barbay, G. Castro, R.
 Wolin, K. D. Kreutter, U. Maharoof, C. Milligan, R. Nishimura, J. Pierce,
 C. Schalk-Hihi, J. Spurlino, M. Urbanski, H. Venkatesan, A. Wang, C.

Woods, X. Xue, J. P. Edwards, A. M. Fourie, K. Leonard, *Bioorg. Med. Chem. Lett.* 2017, 27, 2047-2057; b) D. M. Ferguson, J. R. Bour, A. J. Canty, J. W. Kampf, M. S. Sanford, *J. Am. Chem. Soc.* 2017, 139, 11662-11665; c) J. C. Sloop, C. L. Burgardner, W. D. Loehle, *J. Fluorine Chem.* 2002, *118*, 135-147; d) J. C. Sloop, *J. Phys. Org. Chem.* 2009, *22*, 110-117; e) Y. Fujiwara, J. A. Dixon, R. A. Rodriguez, R. D. Baxter, D. D. Dixon, M. R. Collins, D. G. Blackmond, P. S. Baran, *J. Am. Chem. Soc.* 2012, *134*, 1494-1497.

- [4] R. D. Taylor, M. MacCoss, A. D. G. Lawson, J. Med. Chem. 2014, 57, 5845-5859.
- a) A. V. Fokin, A. F. Kolomiyets, *J. Fluorine Chem.* 1988, 40, 247-259; b)
 X. G. Hu, L. Hunter, *Beilstein J Org Chem* 2013, 9, 2696-2708; c) V. A. Petrov, in *Fluorinated Heterocyclic Compounds: Synthesis, Chemistry, and Applications*, Wiley, 2009, p. 533.
- [6] F. Aribi, E. Schmitt, A. Panossian, J.-P. Vors, S. Pazenok, F. R. Leroux, Org. Chem. Front. 2016, 3, 1392-1415.
- [7] B. Duda, S. N. Tverdomed, B. S. Bassil, G.-V. Röschenthaler, *Tetrahedron* 2014, 70, 8084-8096.
- [8] a) E. Schmitt, B. Commare, A. Panossian, J.-P. Vors, S. Pazenok, F. R. Leroux, *Chem. Eur. J.*, DOI: 10.1002/chem.201703982; b) E. Schmitt, G. Landelle, J.-P. Vors, N. Lui, S. Pazenok, F. R. Leroux, *Eur. J. Org. Chem.* 2015, 6052-6060; c) E. Schmitt, B. Rugeri, A. Panossian, J.-P. Vors, S. Pazenok, F. R. Leroux, *Org. Lett.* 2015, *17*, 4510-4513; d) E. Schmitt, A. Panossian, J.-P. Vors, C. Funke, N. Lui, S. Pazenok, F. R. Leroux, *Chem. Eur. J.* 2016, *22*, 11239-11244; e) B. Commare, E. Schmitt, F. Aribi, A. Panossian, J.-P. Vors, S. Pazenok, F. R. Leroux, *Molecules* 2017, *22*, 977-1003; f) E. Schmitt, S. Bouvet, B. Pégot, A. Panossian, J.-P. Vors, S. Pazenok, E. Magnier, F. R. Leroux, *Org. Lett.* 2017, *19*, 4960-4963.
- a) V. A. Petrov, S. Swearingen, W. Hong, W. Chris Petersen, *J. Fluorine Chem.* 2001, 109, 25-31; b) V. A. Petrov, *Adv. Org. Synth.* 2006, 2, 269-290; c) L. M. Grieco, G. A. Halliday, C. P. Junk, S. R. Lustig, W. J. Marshall, V. A. Petrov, *J. Fluorine Chem.* 2011, 132, 1198-1206.
- a) N. N. Yarovenko, M. A. Raksha, *Zh. Obshch. Khim.* **1959**, *29*, 2159-2163; b) N. N. Yarovenko, M. A. Raksha, *J. Gen. Chem. USSR (Engl. Transl.)* **1959**, *29*, 2125-2128.
- [11] A. Takaoka, H. Iwakiri, N. Ishikawa, Bull. Chem. Soc. Jpn. 1979, 52, 3377-3380.
- [12] S. Perrone, F. Rosato, A. Salomone, L. Troisi, *Tetrahedron* 2013, 69, 3878-3884.
- [13] A. Sagar, S. Vidaycharan, A. H. Shinde, D. S. Sharada, Org. Biomol. Chem. 2016, 14, 4018-4022.
- [14] W.-H. Miller, M. B. Rouse, M.-A. Seefeld, 2006, WO 2006/081289.
- [15] M. H. T. Bui, Y. Chen, T. D. Cushing, J. A. Duquette, B. Fisher, F. Gonzalez Lopez De Turiso, X. Hao, X. He, M. G. Johnson, B. Lucas, 2010, WO 2010/151740.
- [16] C. Boezio, H. Bregman, J. R. Coats, E. F. Dimauro, T. Dineen, B. Du, R. Graceffa, C. Kreiman, D. La, I. E. Marx, N. Chakka, H. N. Nguyen, E. A. Peterson, M. Weiss, K. W. Copeland, H. L. Deak, A. Boezio, **2013**, WO 2013/086229.
- [17] E. Demory, V. Blandin, J. Einhorn, P. Y. Chavant, Org. Proc. Res. Dev. 2011, 15, 710-716.
- [18] I. G. Maslennikov, K. I. Eremin, Russ. J. Gen. Chem. 2011, 81, 1741.