

Field-Tunable 0- π -Transitions in SnTe Topological Crystalline Insulator SQUIDs

Joachim Schönle, Kiril Borisov, Robin Klett, Denis Dyck, Franck Balestro, Günter Reiss, Wolfgang Wernsdorfer

▶ To cite this version:

Joachim Schönle, Kiril Borisov, Robin Klett, Denis Dyck, Franck Balestro, et al.. Field-Tunable 0- π -Transitions in SnTe Topological Crystalline Insulator SQUIDs. Scientific Reports, 2019, 9, pp.1987. 10.1038/s41598-018-

HAL Id: hal-02094998

https://hal.science/hal-02094998

Submitted on 25 Aug 2023

HAL is a multi-disciplinary open access archive for the deposit and dissemination of scientific research documents, whether they are published or not. The documents may come from teaching and research institutions in France or abroad, or from public or private research centers. L'archive ouverte pluridisciplinaire **HAL**, est destinée au dépôt et à la diffusion de documents scientifiques de niveau recherche, publiés ou non, émanant des établissements d'enseignement et de recherche français ou étrangers, des laboratoires publics ou privés.



Received: 23 August 2018 Accepted: 17 December 2018 Published online: 13 February 2019

OPEN Field-Tunable $0-\pi$ -Transitions in SnTe Topological Crystalline Insulator SQUIDs


Joachim Schönle^{1,3}, Kiril Borisov^{0,4}, Robin Klett², Denis Dyck², Franck Balestro¹, Günter Reiss^{0,2} & Wolfgang Wernsdorfer 1,3,4

The manifestation of spin-orbit interactions, long known to dramatically affect the band structure of heavy-element compounds, governs the physics in the surging class of topological matter. A particular example is found in the new family of topological crystalline insulators. In this systems transport occurs at the surfaces and spin-momentum locking yields crystal-symmetry protected spin-polarized transport. We investigated the current-phase relation of SnTe thin films connected to superconducting electrodes to form SQUID devices. Our results demonstrate that an assisting in-plane magnetic field component can induce $0-\pi$ -transitions. We attribute these findings to giant g-factors and large spinorbit coupling of SnTe topological crystalline insulator, which provides a new platform for investigation of the interplay between spin-orbit physics and topological transport.

Topological states of matter are researched in a large variety, ranging from 1D nanowire systems with strong spin-orbit coupling^{1,2} over 2D quantum spin Hall insulators^{3,4} to 3D topological insulators^{5–7} as the most common examples of this quickly emerging field. Topological crystalline insulators (TCI)⁸, with SnTe as a representative model material, constitute a new class of 3D materials within this widespread family, for which the topological properties are governed by mirror symmetries of the crystal lattice rather than time-reversal symmetry, giving rise to multiple Dirac surface channels with spin-momentum locking⁹⁻¹¹. A fundamental and common interest in these states of matter is based upon the interplay of spin-polarized surface channels and superconducting pairing, ever since the possible realization of formerly elusive topological superconductivity in hybrid systems of such materials and common s-wave superconductors was predicted¹². One of the particularly enticing prospects of this is the conceptual implementation of topological quantum computing¹³, which is enabled by non-Abelian and delocalized quasiparticle excitations commonly referred to as Majorana zero modes¹⁴. The scope of possible effects in such structure, related to unconventional pairing and phase relations, has been recently extended because of a more complete picture of the role of spin-orbit coupling in low-dimensional electron systems, most notable the similarities between Rashba-type spin splitting¹⁵ and topological spin-momentum locking. In this context, the impact of Zeeman fields has been used particularly as a driving force between trivial and unconventional regimes in theoretical proposals¹⁶⁻¹⁸ as well as experimental demonstrations¹⁹⁻²¹. This approach is fuelled by the experimental consent that the contributions of topological surface states are difficult to isolate from non-depleted bulk channels in common transport measurements. The latter are hence often dominated by trivial bulk characteristics²²⁻²⁴. Accordingly, both the realization of finite-momentum Cooper pairing^{19,21} and more demonstratively the occurrence of fractional^{20,25} and half-flux^{19,20} offset of Josephson junctions have been reported under applied in-plane magnetic field in related systems.

It is well established that the current-phase relationship (CPR) of a superconductor-insulator-superconductor (SIS) junction is sinusoidal in nature, following $I_{\rm I}(\varphi)=I_{\rm c}\sin(\varphi)$, which expresses itself as vanishing supercurrent and a non-degenerate minimum of the Josephson energy at $\varphi = 0$. The sinusoidal shape is usually not preserved in spatially extended superconductor-normal metal-superconductor (SNS) junction, which allows for the evaluation of the transport channels by means of characteristic line shapes²⁶, but the $\varphi = 0$ behaviour is a stable mechanism

¹Institut Néel, CNRS and University Grenoble-Alpes, 25 Rue des Martyrs, F-38042, Grenoble, France. ²Center for Spinelectronic Materials & Devices, Physics Department, Bielefeld University, Universitätsstraße 25, D-33615, Bielefeld, Germany. ³Physikalisches Institut (PHI), Karlsruhe Institute of Technology (KIT), Wolfgang-Gaede-Straße 1, D-76131, Karlsruhe, Germany. Institute of Nanotechnology (INT), Karlsruhe Institute of Technology (KIT), Hermannvon-Helmholtz-Platz 1, D-76334, Eggenstein-Leopoldshafen, Germany. Correspondence and requests for materials should be addressed to J.S. (email: joachim.schonle@neel.cnrs.fr) or K.B. (email: kiril.borisov@kit.edu)



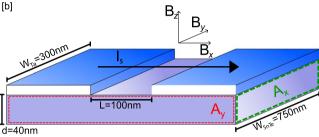


Figure 1. The SQUID device with SnTe weak links. (a) False-color SEM image of the measured SQUID device of $\approx 4 \, \mu m^2$ loop area. Josephson junctions are approximately 100 nm long and formed by 40 nm thick SnTe film. (b) Schematic of one of the Josephson junctions forming the SQUID, corresponding to the dashed black box in [a]. The alignment within the magnetic field is presented.

in conventional systems. A Josephson junction with a Josephson energy offset of a fractional flux quantum is known as a ϕ_0 -junction and a Josephson junction with a Josephson energy offset of exactly half-integer flux quantum is known as a π -junction. Deviations in form of ϕ_0 -junctions and/or 0- π -transitions have been observed in devices of InSb nanowire quantum dots²⁵, carbon nanotube quantum dots²⁷, ferromagnetic layers²⁸, spin valves²⁹ and superconducting materials with different gap symmetry (s_\pm iron picnitides³⁰ and d-wave cuprates³¹).

We build upon our previous experimental work on SQUIDs made of two thin film (001)-textured SnTe TCI Josephson junctions coupled to superconducting electrodes²⁴. In this paper, we present our measurements of the CPR of these devices under applied in-plane magnetic fields.

We observe that the phase of the Josephson current can be shifted away from zero by an assisting in-plane-magnetic field and undergo continuous and field-controllable phase transitions of π . These findings are discussed in the context of order parameter oscillations in the TCI-based weak links. Applied magnetic fields have significant impact on materials with strong spin-orbit interaction and can induce finite Cooper pair momentum. The tuning of the latter then causes phase shifts of each Josephson junction^{17–19,21,32–34}.

Results

The measured device consists of a 40 nm layer of SnTe and 30 nm Ta electrodes on top, shaped as a SQUID ring of $\approx 4 \, \mu m^2$ loop area with 300 nm arms and 100 nm gaps forming the junctions as shown in Fig. 1a. A schematic of the device in the coordinate system of the magnetic field is shown in Fig. 1b.

The temperature dependence of the critical current is measured (Fig. 2a) and fitted with the law with $I_{\rm c}(T) \propto \sqrt{T} e^{-\frac{2\pi k_{\rm B}T}{E_{\rm th}}}$ 35–37. The latter describes the limit of long SNS junctions with $L > \xi_{\rm N}$ in an elevated temperature regime $k_{\rm B}T \geq E_{\rm th}/2\pi$ and results in a fairly good fit for temperatures $T \geq 400\,{\rm mK}$. The Thouless energy $E_{\rm th} \approx 67\,{\rm \mu eV}$ is deduced from the fit, which represents the smaller and thus dominant energy scale of the junction, as the superconducting gap is given by $\Delta = 1.76\,k_{\rm B}T_{\rm c}^{\rm Ta} \approx 380\,{\rm \mu eV}$ for a transition temperature $T_{\rm c}^{\rm Ta} \approx 2.5\,{\rm K}$ of the superconducting Ta film. The superconducting coherence length can be estimated as $\xi_{\rm N} = L\sqrt{\frac{E_{\rm th}}{\Delta}} \approx 43\,{\rm nm}^{38}$, which places our device in the moderately long junction regime $L > \xi_{\rm N}$. The coherence length increases slightly with increasing temperature and places the junction towards the intermediate regime in qualitative agreement with literature 26,37,39 . With the low-temperature limit for infinitely long junctions 40 $eR_{\rm n}I_{\rm c} \geq 10.82\,E_{\rm th}$ one can derive $E_{\rm th} \approx 60\,{\rm \mu eV}$ which confirms the obtained Thouless energy from the fit above. The strong proximity-induced superconductivity of the SnTe/Ta gives rise to a large critical current $I_{\rm c} \approx 130\,{\rm \mu A}$ at the base temperature $T = 30\,{\rm mK}$, which exceeds significantly the constant, cooling-driven retrapping current $I_{\rm r}$. The switching behaviour is shown in a $R_{\rm diff}(I)$ plot for $T \lesssim 500\,{\rm mK}$ (Fig. 2b). Tantalum is chosen as a superconducting electrode in our structure because it provides strong induced superconductivity and high critical currents through the SnTe weak-link. High in-plane critical fields are necessary to induce $0-\pi$ transitions. The strong spin-orbit coupling of Ta does not influence the observed effects because the switching characteristic is determined by the

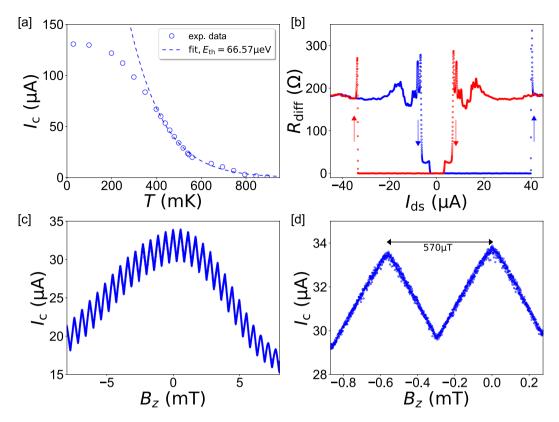


Figure 2. Critical current and perpendicular-field response of the device. (a) $I_{\rm c}(T)$ measurement and the analytic fit described in the main text yield a Thouless energy of $E_{\rm th}\approx 67\,{\rm \mu eV}$. (b) Trace-retrace R(I) measurement at $T\cong 500\,{\rm mK}$. Thermal hysteresis is still significant due to the large $I_{\rm c}$ but limited compared to lower temperatures. The normal resistance here is dominated by simultaneous switching of the leads, while the weak links have $R_{\rm n}\approx 5\,\Omega$. (c) $I_{\rm c}(B_z)$ SQUID modulation persists in a broad field range, here measured at $T=500\,{\rm mK}$. (d) Close-up of the data in (c). Small modulation depth and a triangular CPR is observed, which is attributed to large kinetic inductance in the hybrid thin film device and explained in the main text.

SnTe weak-link. The latter is justified by the difference between the critical temperature of SnTe ($T_{\rm C}^{\rm SnTe} \approx 900\,{\rm mK}$) and the critical temperature of Ta ($T_{\rm C}^{\rm Ta} \approx 2.5\,{\rm K}$).

The thermal avalanche from the switching at low temperatures causes transitions of the nearby superconducting structures into a resistive state as well which leads to resistance values not solely containing the weak link. In order to limit the disturbing influence of large thermal hysteresis effects, further measurements are performed at elevated temperatures $T \geq 500\,\mathrm{mK}$. From measurements close to $T_c^\mathrm{SnTe} \approx 900\,\mathrm{mK}$, we deduce normal state resistance $R_\mathrm{n} \approx 5\Omega$ of the weak links used in the relation above, which corresponds well to supporting resistivity measurements of an SnTe Hall bar structure (see Supplementary Information). The extracted normal state resistance of our devices demonstrates multichannel transport. Therefore, there is contribution from the bulk states of the TCI composition as well similar to other reports \$^{41,42}. Our previous investigations on the bare SnTe devices have shown the manifestation of the TCI surface states through weak-antilocalization measurements 24 .

Subsequently, the CPR response to magnetic field is probed. Application of an out-of-plane magnetic field B_z generates a SQUID modulation whose periodicity corresponds well to the spatial dimensions of the device for purely 2π -dominated transport (Fig. 2b). The absence of any 4π -periodic contributions in DC measurements of topological matter is a commonly reported effect, which results from bulk-shunting and therefore poisoning of surface states^{22–24} on long measurement time scales. A less-dissipative approach is provided by RF measurements, where the 4π -effect expresses itself as the vanishing of odd-integer Shapiro steps, as recently demonstrated for strained 3D topological insulator HgTe⁴³, HgTe quantum wells⁴⁴ and Dirac semimetal Bi_{1–x}Sb_x⁴².

The CPR shows strongly reduced SQUID modulation depth (Fig. 2b). Most trivially, such behaviour can stem from asymmetric junctions with $I_{\rm c1} \neq I_{\rm c2}$, but our fabrication scheme should yield reasonably symmetric devices, for which asymmetry arises only microscopically. Here, the effect is therefore attributed to strong kinetic effects in the SnTe/Ta hybrid, which also explains the triangular shape of the CPR⁴⁵. Kinetic effects can occur in superconducting junctions with $L \geq \xi_{\rm N}$, which applies in our devices. From the slope ${\rm d}\Phi_{\rm SQ}/I_{\rm C}$ we derive the inductance of $L_{\rm k} \approx 450\,{\rm pH}$ and a corresponding screening factor $\beta_{\rm k} = \frac{2\pi L_{\rm k}I_{\rm c}}{\Phi_0} \approx 20 \gg 1$, which dominates over geometric influences $\beta_{\rm geom} \approx 0.17$. Here, the large $\beta_{\rm k}$ arises as consequence of both the strong proximity-coupling with large critical currents and the large $L_{\rm k}$ in our devices. There is, however, no reason to assume the 0- π -effect originates from the large kinetic inductance and the Ta, which constitutes a common (type-1) s-wave superconductor. As the critical temperature of the SnTe weak links is approached, the critical current and hence $\beta_{\rm k}$ decreases. Indeed,

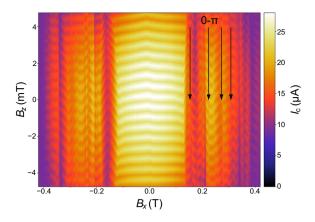


Figure 3. Modulation of the SQUID oscillation in additional in-plane magnetic fields. $I_c(B_x, B_z)$ SQUID modulation with additional in-plane field B_x at T=500 mK. The linear drift of the pattern due to sample alignment was corrected by rotation. For in-plane fields $|B_x| \le 155$ mT, a non-linear shift of the CPR is observed, attributed to microscopic asymmetry. For $|B_x| \ge 155$ mT, a transitional regime is reached, where continuous field-induced 0-π-transitions occur, whose positions are indicated with black arrows.

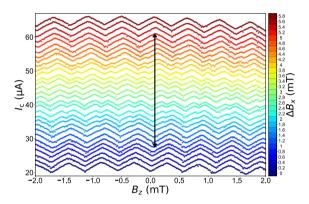


Figure 4. 0-π-transition induced by the in-plane field. $I_{\rm c}(B_z)$ sweeps with additional in-plane field at the second 0-π-transition at $B_x=B_{x0}+\Delta B_x\approx 220\,{\rm mT}$. The curves are vertically offset for clarity. The in-plane field induces a continuous 0-π-transition in the CPR, as indicated by the black arrow. The transition comes along with fractional flux states and, in particular, a half-integer periodicity is pointed out (green contours).

we observe that close to $T_{\rm c}^{\rm SnTe} \approx 900\,{\rm mK}$ the CPR shows the classical cosine-like flux dependence of the SQUID. More details on the CPR and $R_{\rm p}$ can be found in the Supplementary Information.

Significant altering of the conventional modulation pattern is observed when the device is subject to an additional in-plane magnetic field B_x (see Fig. 3). A linear drift in the (B_x, B_z) -plane is corrected (here and for all following images containing in-plane fields) by rotation, as this constitutes the impact of non-perfect sample alignment within the magnetic field axes, which is confirmed by measurements in different field directions and a repeated measurement during a second cool down.

For $B_x \approx 155\,\mathrm{mT}$ (and similarly for negative fields of approximately the same magnitude), a drastic change of this regime is observed, with repeated field-induced transitions between a $\phi=0$ SQUID and a $\phi=\pi$ SQUID, as emphasized by the black arrows. Similar transitions are also observed in other weak links with strong spin-orbit coupling materials ^{19,20,46}.

The transition at $B_x \approx 220\,\mathrm{mT}$ is shown in Fig. 4. Notably, the switching of the phase does not occur abruptly in B_x , but takes shape in a finite range of $\approx 4\,\mathrm{mT}$. The transition thus comes along with fractional flux periodicity. Particularly, the occurrence of a distinct half integer flux quantum state is stressed (within the range of green contours), which serves as a fingerprint of the boundary of a $0-\pi$ -transition. Such an effect has been theoretically predicted in closely related systems of Rashba-type spin-orbit coupled superconductors^{37,47}.

A closer look at the evolution of the transitional regime reveals the repeated occurrence of 0- π -transitions with similar spacing in field $\Delta B_x^{\rm SQ}$ for the first 4 transitions, as shown in Fig. 5a. We attribute this behavior to distinct 0- π -switches of the two weak links, which are patterned nominally symmetrical and should hence obey the same physics. However, they exhibit slightly different onset fields and spacing $\Delta B_x^{\rm JJ}$ due to microscopic patterning-induced and growth-related asymmetry. When one junction switches to a π -regime, the overall SQUID exhibits a π -shift, and when the second junction switches to a π -regime, the SQUID recovers a 0 state. This gives rise to the following transition pattern $(0,0) \to (0,\pi) \to (\pi,\pi) \to (\pi,0) \to (0,0)$ for the two junctions, as shown schematically in Fig. 5b. For larger values, the B_x superconductivity starts to be strongly suppressed as the critical field is approached.

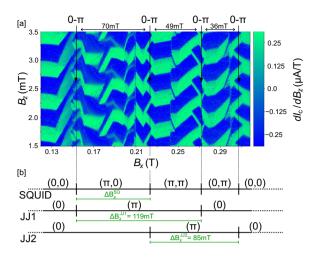


Figure 5. Transitional pattern in the in-plane field. (a) $dI_c/dB_z(B_x, B_z)$ data of the first four 0- π -transitions at T=500 mK, including the one presented in Fig. 4. Transitions are observed at $B_x\approx\{153\,\mathrm{mT},\ 220\,\mathrm{mT},\ 272\,\mathrm{mT},\ 308\,\mathrm{mT}\}$. (b) Schematic illustration of the switching behaviour. Due to crystallographic and patterning-induced asymmetries, the two Josephson junctions are slightly asymmetric and undergo transitions at different onset fields and field modulation. This creates a regular pattern $(0,\ 0)\to(\pi,\ 0)\to(\pi,\ \pi)\to(0,\ \pi)\to(0,\ 0)$ of the SOUID.

As discussed by Hart $et~al.^{19}$, structural inversion symmetry (SIA), bulk inversion symmetry (BIA) and Zeeman effect coupling (ZEC), possibly modified by random phase distribution, can all lead to a spatially varying order parameter. We should point out that there is pronounced phase drift in some regions between two complete $0-\pi$ transitions; for instance at $B_x \approx \{153\,\mathrm{mT},\ 220\,\mathrm{mT},\ 272\,\mathrm{mT},\ 308\,\mathrm{mT}\}$. Random phase distribution might be responsible for a skewed Fraunhofer pattern and this is a viable explanation for the observed regions of phase drift in our SnTe-SQUIDs¹⁹.

While SIA and BIA lead to order parameter oscillations along the junction and perpendicular to the junction respectively, ZEC causes isotropic in-plane shift of the Cooper pair momentum¹⁹. Therefore, we argue that the behaviour of our system is dominated by the Zeeman coupling as our observed effect is similar in different in-plane field directions (see Supplementary Information). Nevertheless, $I_c(B_y, B_z)$ is not entirely the same as $I_c(B_x, B_z)$ and hence we assume that there is a SIA contribution which is responsible for this small mismatch.

It has been shown that DC SQUIDs with two purposefully asymmetric weak links with strong spin-orbit interaction exhibit $0-\pi$ -transitions as a function of the applied in-plane field in HgTe/HgCdTe^{19,41}, Bi nanowire-based devices²⁰ or BiSb topological semimetal⁴⁸.

According to Hart et al. ¹⁹, the onset magnetic field for a 0- π -transition in a single junction dominated by Zeeman coupling is $B_{\rm on}^{\rm JJ} = \frac{3\pi}{2} \frac{\hbar v_{\rm F}}{g\mu_{\rm B}L}$. We use the expression $\frac{\hbar v_{\rm F}}{L} = E_{\rm th}$, where we substitute the Thouless energy extracted from the fit in Fig. 2a. This gives an estimate for the g-factor of SnTe of $g \approx 24-35$ for the two junctions, respectively. The second 0- π -transition is predicted ¹⁹ to be at $B_2^{\rm JJ} = \frac{5\pi}{2} \frac{\hbar v_{\rm F}}{g\mu_{\rm B}L}$, which gives rise to a consistent $g \approx 29-33$. The extracted g-factors are in line with SnTe literature values from simulations (g = 19-67)^{49,50} and experiments (g ≈ 57)⁵¹. Similarly high g-factor values are also reported for Bi nanowires ²⁰ and InSb²⁵ nanowires showing 0- π -transitions.

Conclusion

We have demonstrated assisted, reproducible $0-\pi$ transitions in SnTe-based SQUIDs in this article. The observed four transitions correlate well with theoretical prediction for induced Cooper pair momentum due to Zeeman coupling in the strong spin-orbit coupling material SnTe. The experimentally determined onset fields and field spacings between the $0-\pi$ transitions show remarkably close scaling agreement with the theoretical predictions and we have extracted $g \approx 30$ for our SnTe weak links.

We believe that the observation of this unconventional effect will further fuel the interest in the integration of SnTe topological crystalline insulator in superconducting devices with new functionalities. Such field-tunable devices can be crucial components in proposed future topological quantum computing schemes.

Methods

SnTe films of 40 nm thickness were grown by co-sputtering of Sn and Te on Si/SiO $_2$ substrates in similar fashion to the previously presented work²⁴ and the respective Supplementary Information. Here we use 30 nm films of chemically more stable Ta superconductor to proximity-induce Cooper pairing in the SnTe. Patterning of the samples is done with a positive-resist lift-off process for the Ta rings and a subsequent negative-resist argon milling process controlled by secondary ion mass spectroscopy to remove the excess SnTe and hence reduce the width of the weak links and stray current contributions.

Data Availability

The datasets generated during and/or analysed during the current study are available from the corresponding author on reasonable request.

References

- 1. Mourik et al. Signatures of Majorana Fermions in Hybrid Superconductor-Semiconductor Nanowire Devices. Science 336, 1003-1007 (2012)
- 2. Das et al. Zero-Bias Peaks and Splitting in an Al-InAs Nanowire Topological Superconductor As a Signature of Majorana Fermions. Nat. Phys. 8, 887-895 (2012).
- 3. König et al. Quantum Spin Hall Insulator State in HgTe Quantum Wells, Science 318, 766-770 (2007).
- 4. Brüne et al. Spin Polarization of the Quantum Spin Hall Edge States. Nat. Phys. 8, 485-490 (2012).
- 5. Hsieh et al. A Topological Dirac Insulator in a Quantum Spin Hall Phase. Nature 452, 970-974 (2008).
- 6. Xia et al. Observation of a Large-Gap Topological-Insulator Class with a Single Dirac Cone on the Surface. Nat. Phys. 5, 398-402
- 7. Hsieh et al. Observation of Time-Reversal-Protected Single-Dirac-Cone Topological-Insulator States in Bi₂Te₃ and Sb₂Te₃. Phys. Rev. Lett. 103, 146401 (2009).
- 8. Fu, L. Topological Crystalline Insulators. Phys. Rev. Lett. 106, 106802 (2011).
- 9. Hsieh et al. Topological Crystalline Insulators in the SnTe Material Class. Nat. Commun. 3, 982 (2012).
- 10. Tanaka et al. Experimental Realization of a Topological Crystalline Insulator in SnTe. Nat. Phys. 8, 800-803 (2012).
- 11. Tanaka et al. Two Types of Dirac-Cone Surface States on the (111) Surface of the Topological Crystalline Insulator SnTe. Phys. Rev. B 88, 235126 (2013).
- 12. Fu, L. & Kane, C. L. Superconducting Proximity Effect and Majorana Fermions at the Surface of a Topological Insulator. Phys. Rev. Lett. 100, 1-4 (2008).
- 13. Kitaev, A. Y. Fault-Tolerant Quantum Computation by Anyons. Ann. Phys. (N. Y). 303, 2-30 (2003).
- 14. Moore, G. & Read, N. Nonabelions in the Fractional Quantum Hall Effect. Nucl. Phys. B 360, 362-396 (1991).
- 15. Manchon, A., Koo, H. C., Nitta, J., Frolov, S. M. & Duine, R. A. New Perspectives for Rashba Spin-Orbit Coupling. Nat. Mater. 14, 871-882 (2015).
- 16. Qu et al. Topological Superfluids with Finite-Momentum Pairing and Majorana Fermions. Nat. Commun. 4, 2710 (2013).
- 17. Loder, F., Kampf, A. P. & Kopp, T. Superconductivity with Rashba Spin-Orbit Coupling and Magnetic Field. J. Phys. Condens. Matter
- 18. Pientka et al. Topological Superconductivity in a Planar Josephson Junction. Phys. Rev. X 7, 021032 (2017).
- 19. Hart et al. Controlled Finite Momentum Pairing and Spatially Varying Order Parameter in Proximitized HgTe Quantum Wells. Nat. Phys. 13, 87-93 (2016).
- 20. Murani et al. Ballistic Edge States in Bismuth Nanowires Revealed by SQUID Interferometry, Nat. Commun. 8, 15941 (2017).
- 21. Chen et al. Finite Momentum Cooper Pairing in 3D Topological Insulator Josephson Junctions. Nat. Commun. 9, 3478 (2018.)
- 22. Qu et al. Strong Superconducting Proximity Effect in Pb-Bi₂Te₃ Hybrid Structures. Sci. Rep. 2, 339 (2012).
- 23. Maier et al. Phase-Sensitive SQUIDs Based on the 3D Topological Insulator HgTe. Phys. Scr. T164, 014002 (2015).
- 24. Klett et al. Proximity-Induced Superconductivity and Quantum Interference in Topological Crystalline Insulator SnTe Thin-Film Devices. Nano Lett. 18, 1264-1268 (2018).
- 25. Szombati et al. Josephson φ₀-Junction in Nanowire Quantum Dots. Nat. Phys. 12, 568–572 (2016).
- 26. Likharev, K. K. S. W. Links. Rev. Mod. Phys. 51, 101-159 (1979).
- Cleuziou, J. P., N'Guyen, N. V., Florens, S. & Wernsdorfer, W. Interplay of the Kondo Effect and Strong Spin-Orbit Coupling in Multihole Ultraclean Carbon Nanotubes. Phys. Rev. Lett. 111, 136803 (2013).
- Sickinger et al. Experimental Evidence of a φ Josephson Junction. Phys. Rev. Lett. 109, 107002 (2012).
- 29. Gingrich et al. Controllable 0-π Josephson Junctions Containing a Ferromagnetic Spin Valve. Nat. Phys. 12, 564–567 (2016).
- Chen, C.-T., Tsuei, C. C., Ketchen, M. B., Ren, Z.-A. & Zhao, Z. X. Integer and Half-Integer Flux-Quantum Transitions in a Niobium-Iron Pnictide Loop. Nat. Phys. 6, 260-264 (2010).
- 31. Tsuei, C. C. & Kirtley, J. R. Pairing Symmetry in Cuprate Superconductors. Rev. Mod. Phys. 72, 969-1016 (2000).
- 32. Dolcini, F., Houzet, M. & Meyer, J. S. Topological Josephson φ₀-Junctions. *Phys. Rev. B* **92**, 035428 (2015).
- 33. Loder, F., Kampf, A. P. & Kopp, T. Route to Topological Superconductivity via Magnetic Field Rotation. Sci. Rep. 5, 15302 (2015).
- 34. Reeg, C. R. & Maslov, D. L. Proximity-Induced Triplet Superconductivity in Rashba Materials. Phys. Rev. B 92, 134512 (2015). 35. Kresin, V. Z. Josephson Current in Low-Dimensional Proximity Systems and the Field Effect. Phys. Rev. B 34, 7587-7595 (1986).
- 36. Lehnert et al. Nonequilibrium AC Josephson Effect in Mesoscopic Nb-InAs-Nb Junctions. Phys. Rev. Lett. 82, 1265-1268 (1999).
- 37. Galletti et al. Influence of Topological Edge States on the Properties of Al/Bi, Se₃/Al Hybrid Josephson Devices. Phys. Rev. B 89, 134512 (2014).
- 38. Angers et al. Proximity DC SQUIDs in the Long-Junction Limit. Phys. Rev. B 77, 165408 (2008).
- 39. Galletti, L. Coherence Effects in Superconducting Hybrid Devices. PhD Thesis, Università degli Studi di Napoli Federico II, https:// doi.org/10.13140/RG.2.2.35428.17286 (2014).
- 40. Dubos et al. Josephson Critical Current in a Long Mesoscopic S-N-S Junction. Phys. Rev. B 63, 064502 (2001).
- Hart et al. Controlled Finite Momentum Pairing and Spatially Varying Order Parameter in Proximitized HgTe Quantum Wells (Supplementary Information. Nat. Phys. 13, 87–93 (2016).
- 42. Li et al. 4π-periodic Andreev Bound States in a Dirac Semimetal. Nat. Mat. 17, 875–880 (2018).
- 43. Wiedenmann et al. 4π-Periodic Josephson Supercurrent in HgTe-Based Topological Josephson Junctions. Nat. Commun. 7, 10303
- 44. Bocquillon et al. Gapless Andreev Bound States in the Quantum Spin Hall Insulator HgTe. Nat. Nanotechnol. 12, 137-143 (2016).
- Faucher et al. Niobium and Niobium nitride SQUIDs Based on Anodized Nanobridges Made with an Atomic Force Microscope. Phys. C Supercond. 368, 211-217 (2002).
- Yokoyama, T., Eto, M. & Nazarov, Y. V. Anomalous Josephson Effect Induced by Spin-Orbit Interaction and Zeeman Effect in Semiconductor Nanowires. Phys. Rev. B 89, 195407 (2014).
- Tkachov, G. G. S. Splitting and 0-π Josephson Transitions from the Edelstein Effect in Quantum Spin Hall Insulators. Phys. Rev. B
- $Li~\textit{et~al.}~Zeeman~Effect~Induced~0-\pi~Transitions~in~Ballistic~Dirac~Semimetal~Josephson~Junctions.~arXiv:1807.07725~[cond-mat.~arXiv:1807.07725]$ mes-hall (2018). 49. Hayasaka, H. & Fuseya, Y. Crystalline Spin-Orbit Interaction and the Zeeman Splitting in PbSnTe. J. Phys. Condens. Matter 28,
- 31LT01 (2016). 50. Bernick, R. L. & Kleinman, L. Energy bands, effective masses and g-factors of the lead salts and SnTe. Solid State Commun. 8, 569-575 (1970)
- 51. Dybko, K. et al. Experimental evidence for topological surface states wrapping around a bulk SnTe crystal. Phys. Rev. B 96, 205129

Acknowledgements

J. Schönle and W. Wernsdorfer gratefully acknowledge the financial support by the Alexander von Humboldt Foundation. K. Borisov thanks the Helmholtz IVF Solid State Spin Quantum Computing. The support by the Deutsche Forschungsgemeinschaft (DFG, German Research Foundation) within the priority program SPP 1666 "Topological Insulators" (RE 1052/37-1) is acknowledged by R. Klett, D. Dyck and G. Reiss. We are thankful for fruitful discussions with Dr. Stefan Rex, Dr. Igor Gornyi, and Dr. Christian Spanslatt.

Author Contributions

J.S. and W.W. carried out the measurements. J.S. and K.B. wrote the manuscript. R.K. and D.D. fabricated the samples. F.B., G.R. and W.W. supervised the project. All authors reviewed the manuscript.

Additional Information

Supplementary information accompanies this paper at https://doi.org/10.1038/s41598-018-38008-1.

Competing Interests: The authors declare no competing interests.

Publisher's note: Springer Nature remains neutral with regard to jurisdictional claims in published maps and institutional affiliations.

Open Access This article is licensed under a Creative Commons Attribution 4.0 International License, which permits use, sharing, adaptation, distribution and reproduction in any medium or format, as long as you give appropriate credit to the original author(s) and the source, provide a link to the Creative Commons license, and indicate if changes were made. The images or other third party material in this article are included in the article's Creative Commons license, unless indicated otherwise in a credit line to the material. If material is not included in the article's Creative Commons license and your intended use is not permitted by statutory regulation or exceeds the permitted use, you will need to obtain permission directly from the copyright holder. To view a copy of this license, visit https://creativecommons.org/licenses/by/4.0/.

© The Author(s) 2019