

#### **Open Archive Toulouse Archive Ouverte (OATAO)**

OATAO is an open access repository that collects the work of some Toulouse researchers and makes it freely available over the web where possible.

This is an author's version published in: https://oatao.univ-toulouse.fr/23034

#### To cite this version :

Rizzolo, Serena and Goiffon, Vincent and Corbière, Franck ,... [et al.] Radiation Hardening of Digital Color CMOS Camera-on-a-Chip Building Blocks for Grad Total Ionizing Dose Environments. (2016) In: Radiation Effects on Optoelectronic Detectors (CNES Workshop), 16 September 2016 (Toulouse, France). Unpublished

Any correspondence concerning this service should be sent to the repository administrator:  $\underline{tech-oatao@listes-diff.inp-toulouse.fr}$ 



### Radiation Hardening of Digital Color CMOS Camera-on-a-Chip Building Blocks for Grad Total Ionizing Dose Environments

- S. Rizzolo, V. Goiffon, F. Corbière, S. Rolando, A. Chabane, J. Baer, M. Estribeau,
- P. Magnan, O. Marcelot; ISAE-SUPAERO, Univ. Toulouse, France
- S. Girard and T. Allanche; Univ. Saint-Etienne, Laboratoire Hubert Curien, France
- P. Paillet, M. Gaillardin and C. Marcandella; CEA DAM DIF, Arpajon, France
- M. Van Uffelen and L. Mont Casellas; Fusion for Energy (F4E), Barcelona, Spain
- R. Scott; Oxford Technologies Ltd.(OTL), Abingdon, UK

Radiation Effects on Optoelectronic Detectors, 16th September 2016, Toulouse

# **Context and Motivations**

#### • ITER remote handling operations require imaging systems


- Compact, lightweight and low power/voltage
- Radiation hard (failure TID >> 1MGy(SiO<sub>2</sub>)(>>100 Mrad))

Gamma radiation only (plasma OFF)

- $\circ$  Color and high definition ( $\geq$  1Mpix)
- Tube camera, not suitable because of
  - Size, cabling, voltage, resolution and reliability
- Existing solid-state image sensor based camera
  - o Limited by their radiation hardness: ≤100 kGy




**Dedicated development required** 



**FUSION** 

ENERGY

FOR

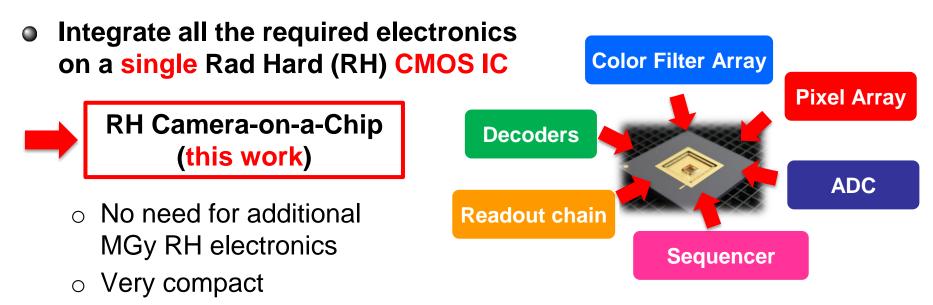


#### Rad-Hard CIS State of the art (MGy range)

#### • What can be found in literature:

- A few dark current measurements on STAR250 Active Pixel Sensor
  (APS) up to 1MGy (*Bogaerts et al. 2003*) (old non-CIS process)
- A few dark current measurements up to 2 MGy on CMOS APS developed for Electron Microscopy based on standard (non-CIS) CMOS process (Contarato et al. 2012)
- What is missing:
  - No result ever published on **CIS processes** in the MGy range
  - An image captured with an APS/CIS exposed to 1MGy (=100Mrad) or more has never been published
  - No data on the TID effects on opto-electrical performances of APS/CIS in the MGy range

# **Camera Radiation Hardening Strategy**



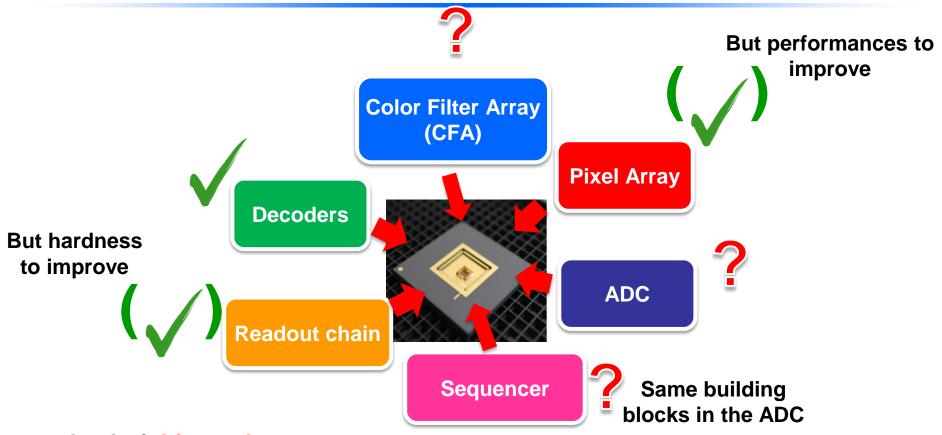
Complete control of the radiation hardness

#### Associated RH developments

- Rad-Hard optical system (led by Univ. Saint-Etienne)
- Rad-Hard LED based illumination system (led by CEA)



#### Feasibility of a CMOS based Multi-MGy Rad-Hard Color Camera-on-a-Chip?



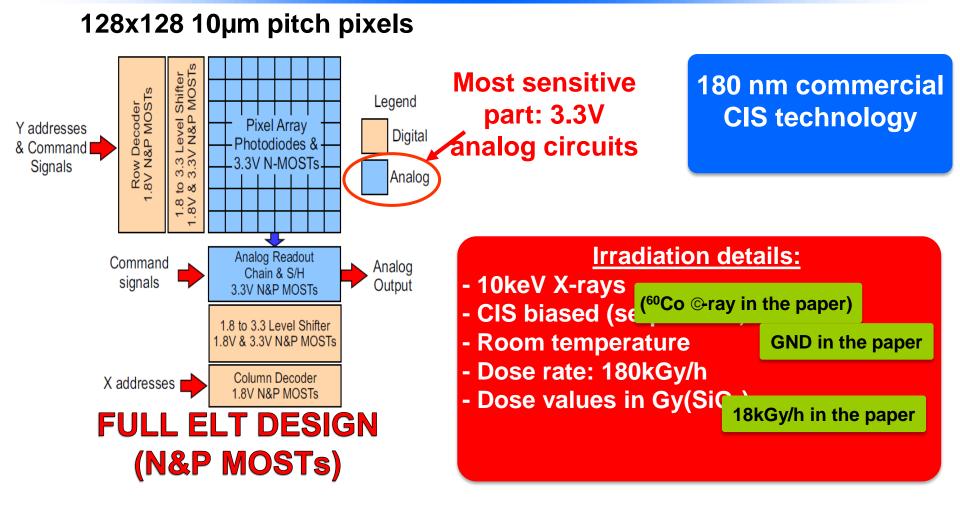
#### • Goal of this work:

- Demonstrate that CMOS Image Sensor (CIS) can withstand a TID of 1MGy or more
- Explore original mitigation techniques to improve the image sensor performances
- Analyze MGy radiation effects on CFA and on a basic imager ADC

• Presentazione della srategia con i due sensori

- RAD HARD
- FUSEV


#### Experimental Details: CIS overview & Irradiation Details

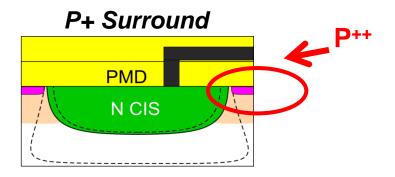


- Pure 1.8V digital and I/O pads: IMEC-ESA Rad-Hard DARE Library

# CMOS Image Sensor (CIS) Design : photodiode radiation hardening

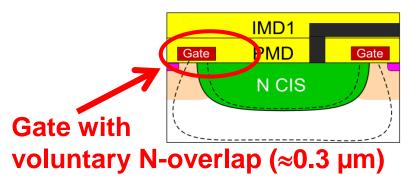
• Four 3T photodiode designs have been studied:



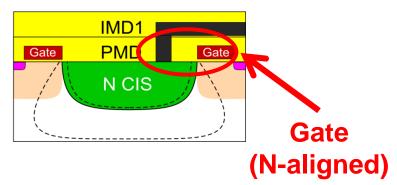


Most Promising Designs for High Dose :

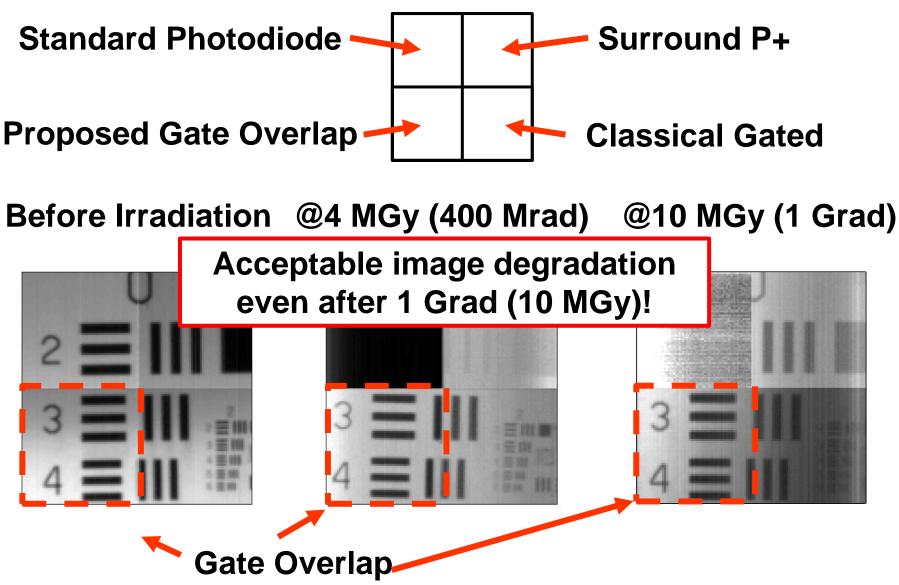
Proposed Improvement: Gate Overlap Design



Classical Gated Diode (gate aligned N implant)



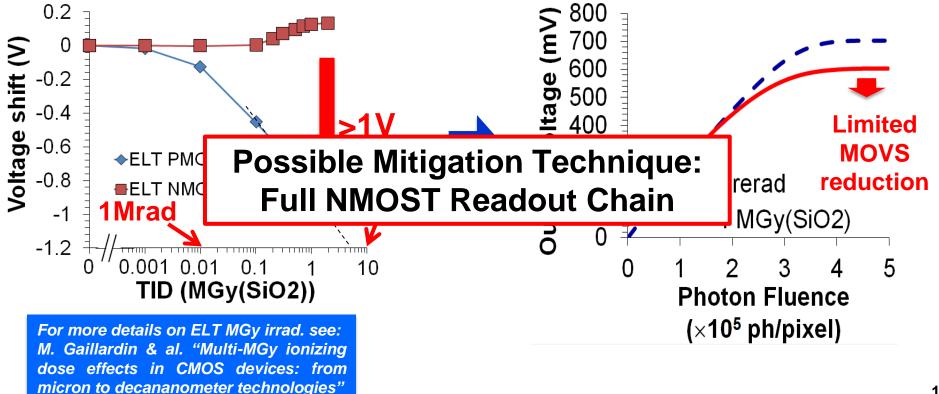
# Post Irradiation Results: Raw Images (no image correction)



#### Main Radiation Effects: 3.3V ELT PMOST Threshold Voltage Shift

- Very limited 3.3V NMOST ELT degradation (<200mV  $\Delta V_{th}$ )
- Large (& surprising) 3.3V PMOST ELT  $\Delta V_{th}$  (>1V!)
  - Compensated by decreasing PMOST current source bias voltage

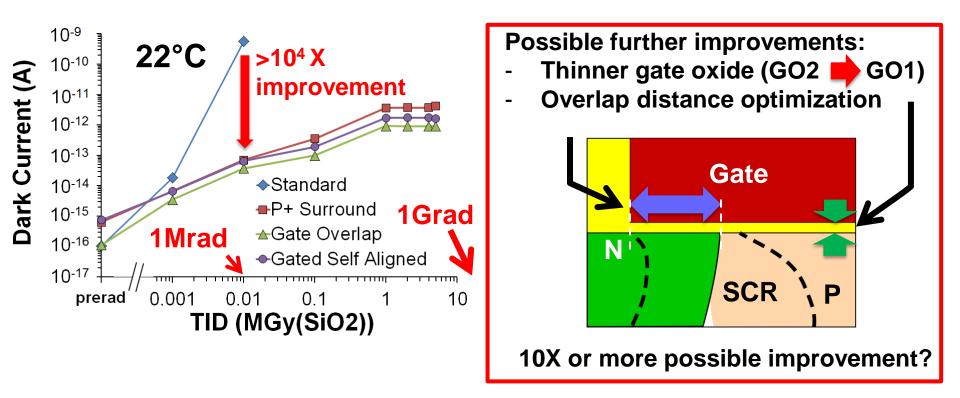
Limited Maximum Output Voltage Swing (MOVS) decrease



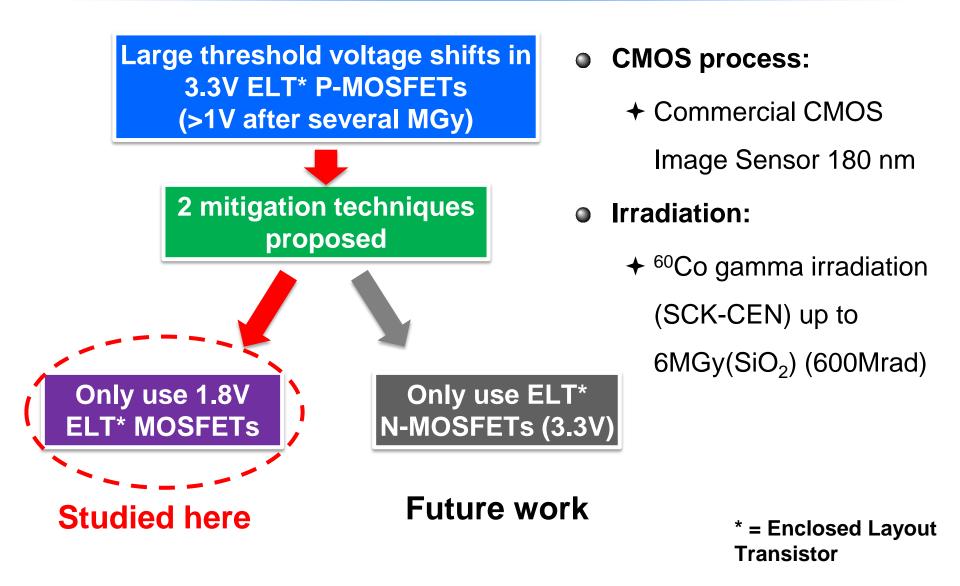
Main Radiation Effects: Dark Current Increase

Standard PD: 10<sup>7</sup>X dark current rise @10kGy (1Mrad)

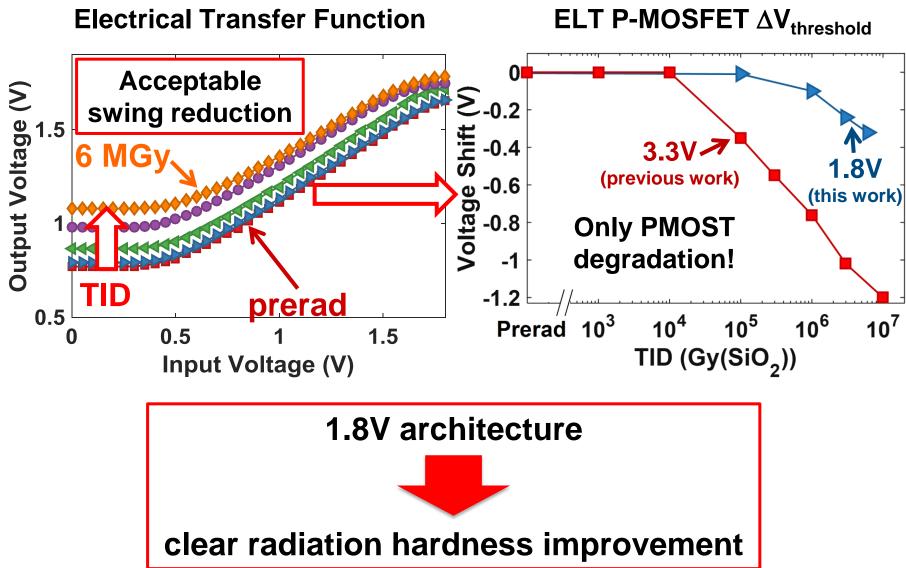
- no longer functional at higher radiation dose
- Gate Overlap: best performances over the whole range



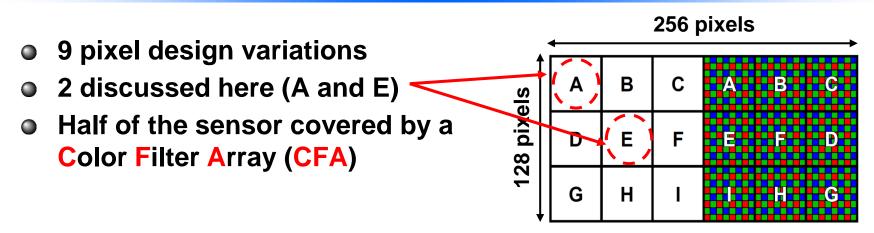
#### **Strategy for Hardness Improvement**



#### **RHBD Analog Readout Chain: Hardness Improvement**



## 1.8V RHBD pixel array organization



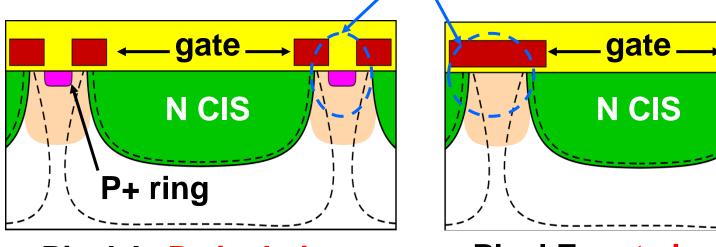
Raw images captured by the manufactured CMOS image sensor:

# Non-irradiated 6 MGy(SiO<sub>2</sub>) / 600 Mrad Image: Constraint of the second seco

• Two gated photodiodes:

+ with an overlap between the gate and the N region

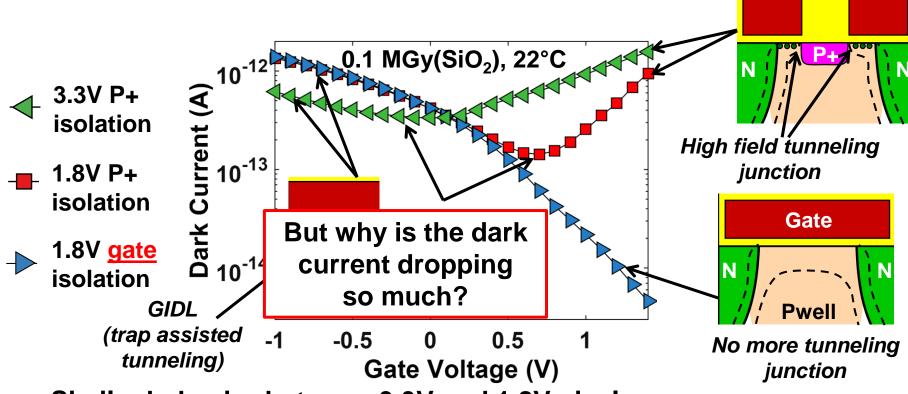
• Which differ by their pixel-to-pixel isolation



Pixel A: P+ isolation

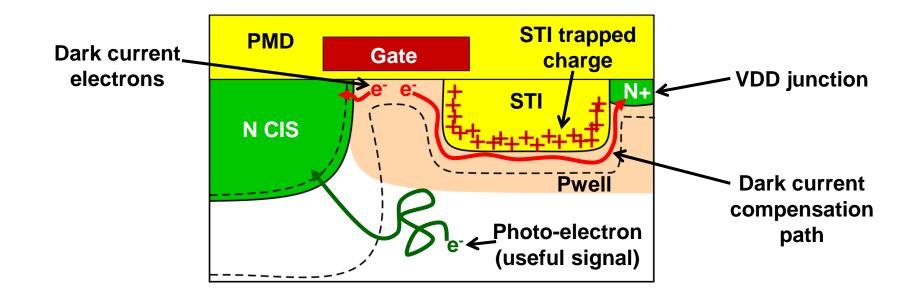
**Pixel E: gate isolation** 

#### **Dark Current: Influence of Gate Voltage**



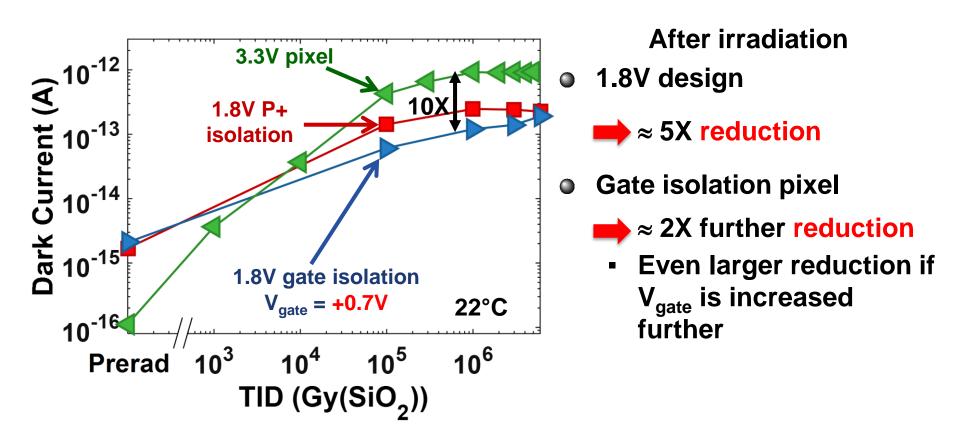
- Similar behavior between 3.3V and 1.8V pixels
- Same behavior between P+ and gate isolation for V<sub>gate</sub><0</p>
- Gate isolation pixel : large dark current reduction for V<sub>gate</sub>>0

## **Dark Current Compensation Mechanism?**



- Possible explanation:
  - When the gate is depleted, part of the dark electrons diffuse toward the nearest N+ VDD contact through the STI weak inversion region
  - Photo-electron are not collected by STI thanks to the P-Well barrier

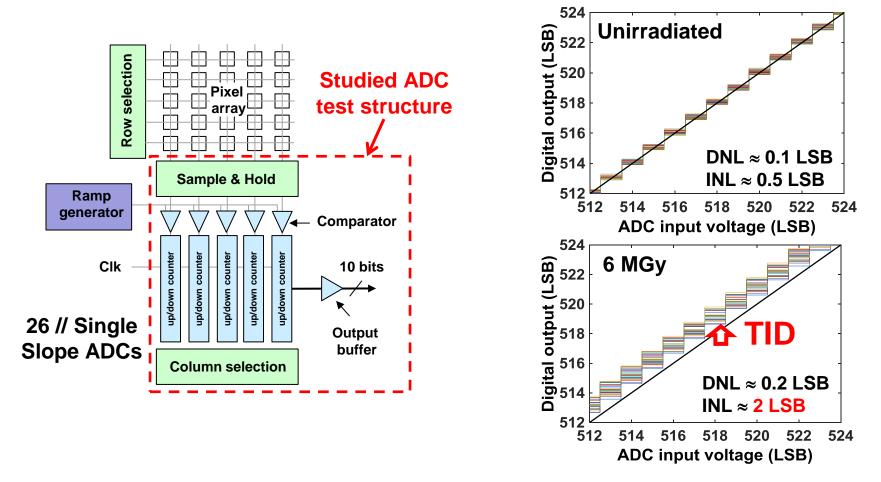
#### **Dark Current: Evolution with TID**



Between 5X and 10X dark current reduction

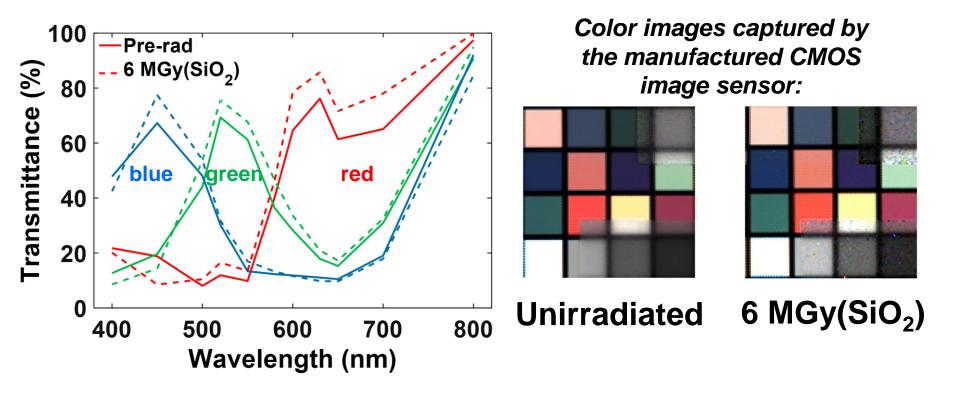
compared to previous 3.3V design

## **RHBD** Analog to Digital Converter (ADC)



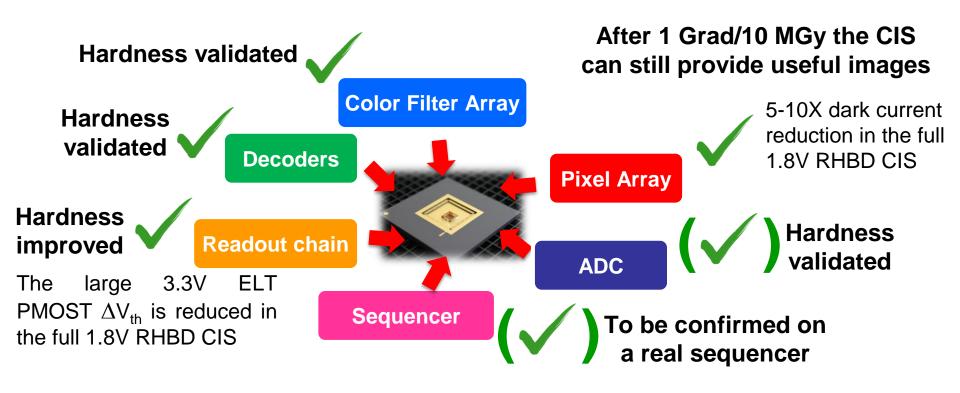
- Reasonable degradation after 6 MGy
- Not limiting the performance

#### Color Filter Array: Radiation Hardness Evaluation



#### No significant color filter degradation

## Conclusions



- Multi MGy Rad-Hard Color Digital Camera-on-a-chip appears feasible
- Development shall continue:
  - Integrate all the functions in a single HD sensor
- Exploration of alternative solutions to improve further the performances (e.g. dark current? dynamic range?)



# Thank you!