

Cross-level energy model for power-aware Wireless Sensor Networks design

Michel Bakni, Octavian Curea, Guillaume Terrasson, Alvaro Llaria, Jessye dos Santos

▶ To cite this version:

Michel Bakni, Octavian Curea, Guillaume Terrasson, Alvaro Llaria, Jessye dos Santos. Cross-level energy model for power-aware Wireless Sensor Networks design. Journée de l'ED SPI 2019, Mar 2019, Bordeaux, France. 2019. hal-02089236

HAL Id: hal-02089236

https://hal.science/hal-02089236

Submitted on 16 Apr 2019

HAL is a multi-disciplinary open access archive for the deposit and dissemination of scientific research documents, whether they are published or not. The documents may come from teaching and research institutions in France or abroad, or from public or private research centers.

L'archive ouverte pluridisciplinaire **HAL**, est destinée au dépôt et à la diffusion de documents scientifiques de niveau recherche, publiés ou non, émanant des établissements d'enseignement et de recherche français ou étrangers, des laboratoires publics ou privés.



Cross-level energy model for power-aware Wireless Sensor Networks design

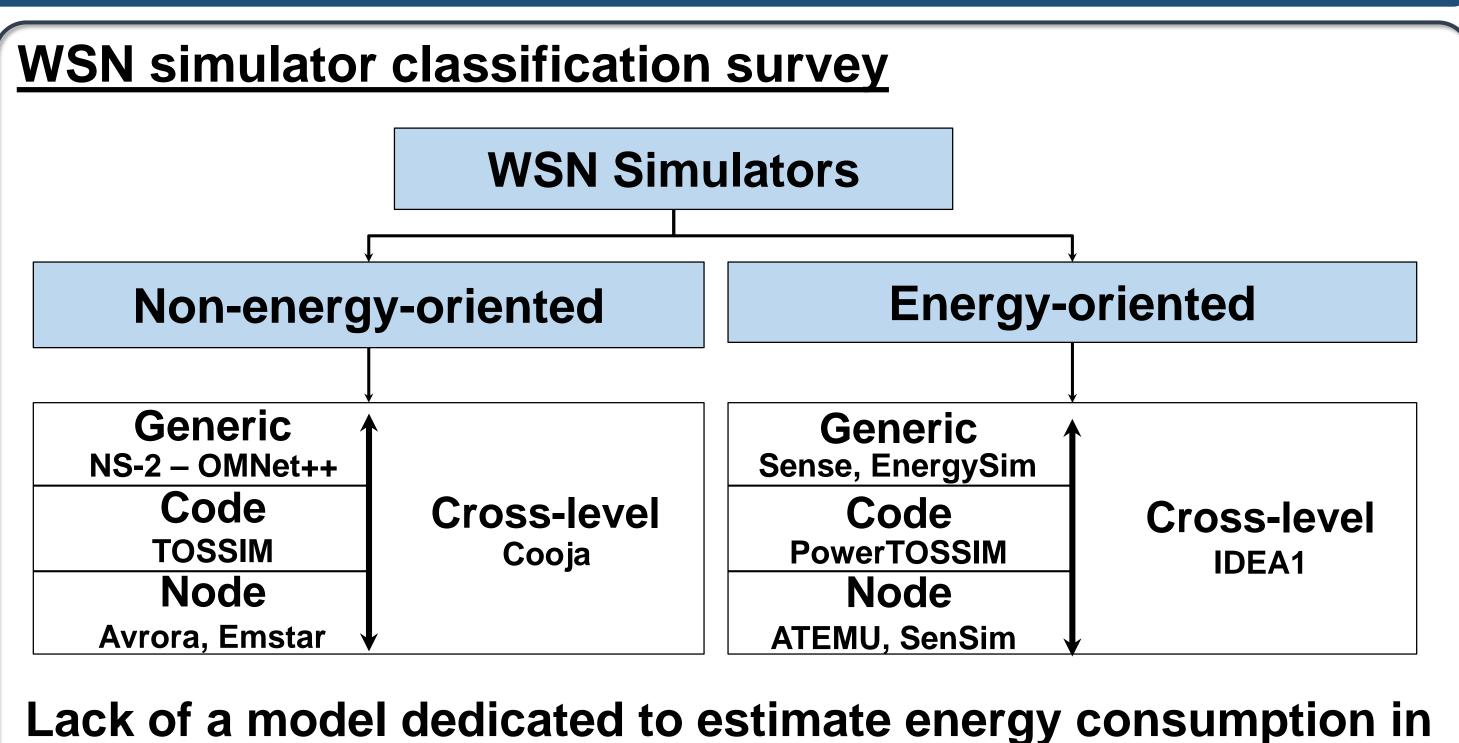


Michel Bakni, Octavian Curea, Guillaume Terrasson, Alvaro Llaria, Jessye Dos Santos Univ. Bordeaux, ESTIA Institute of Technology

{m.bakni, o.curea. g.terrasson, a.llaria, j.dossantos}@estia.fr

Introduction

Context Node autonomy and energy efficiency: key issues in the WSN design Information required about energy consumption for decision making in the design process Need of energy model & simulator in this



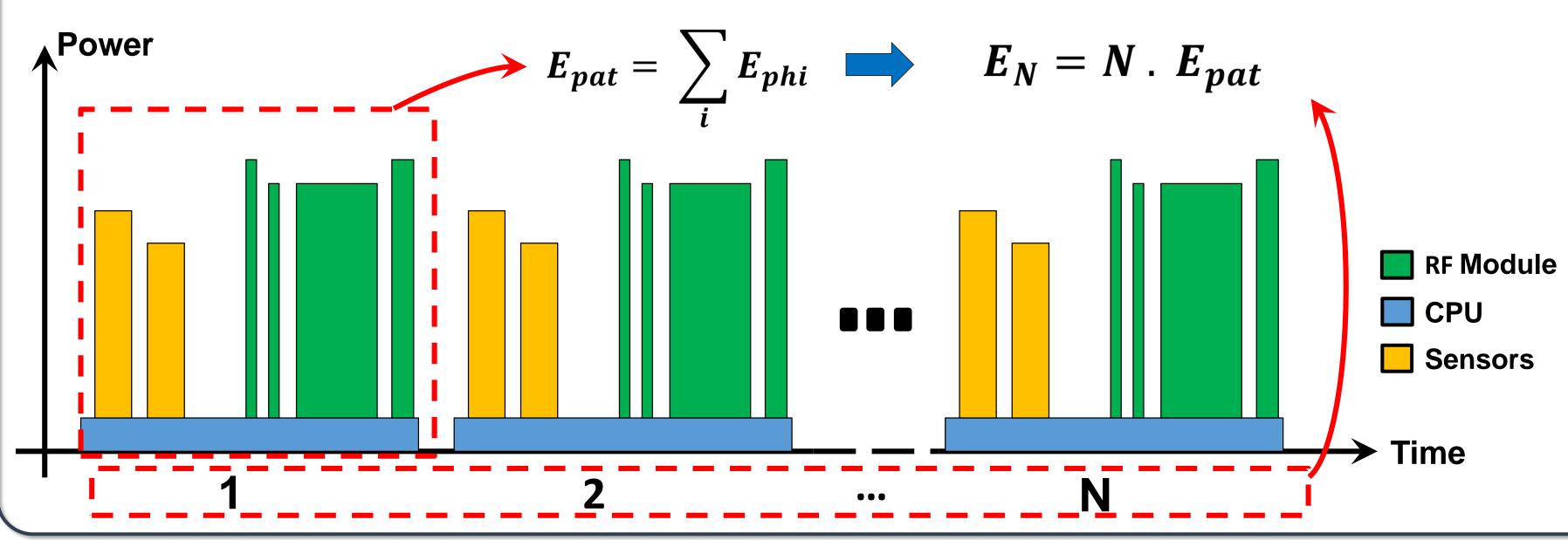
WSN from a multi-level point of view

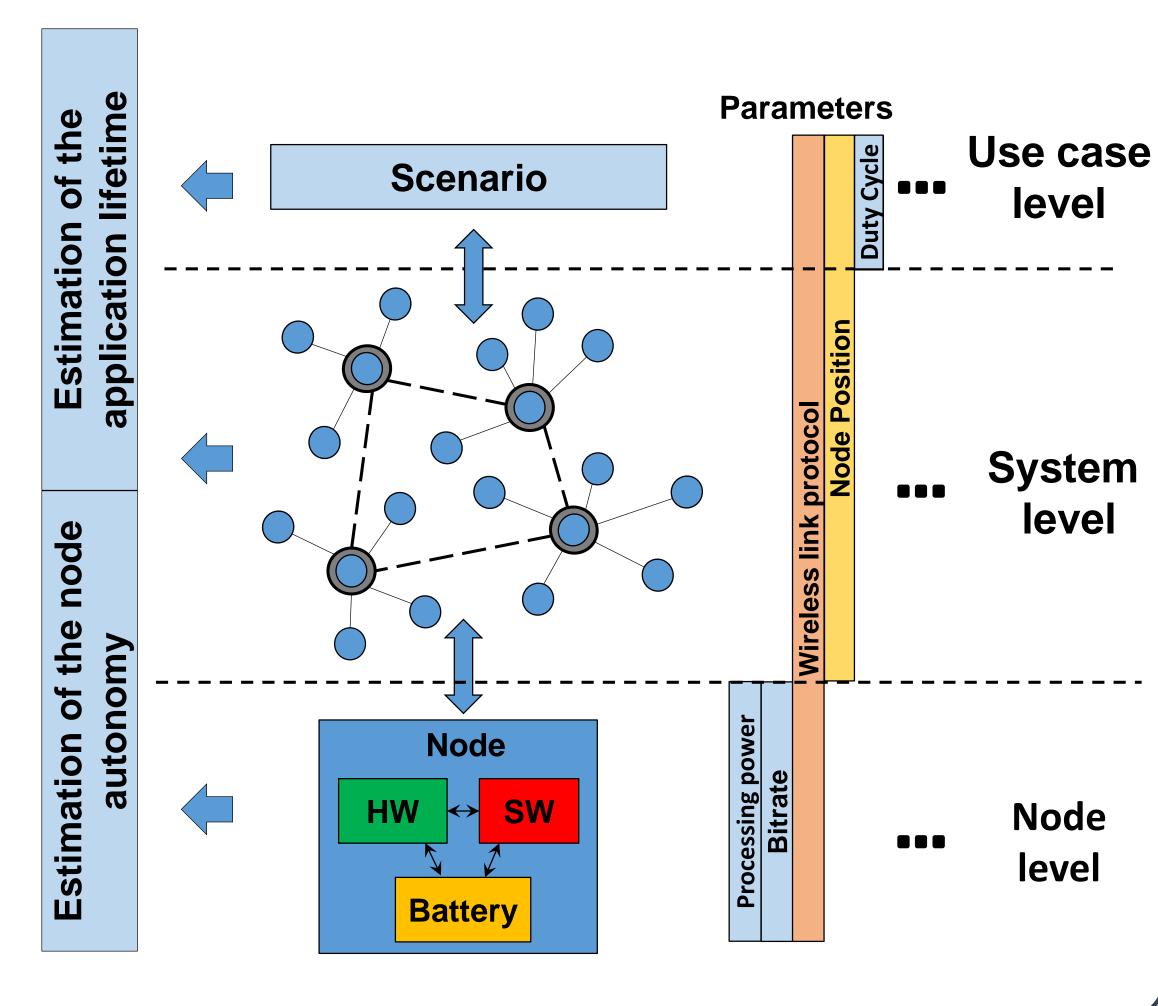
Proposed cross-level energy model

Our approach

context of power-aware WSN design

- Cross-level energy model: to evaluate several parameters impact at different levels on node energy consumption and network lifetime
- Pattern-based: to reduce the overall simulation time → the node energy consumption is considered in an iterative way, defined as pattern
- Protocol-independent: to ensure implementations of different wireless link protocols (e.g. 802.11a, 802.15.4 ... etc.)





Comparison with an existing energy model

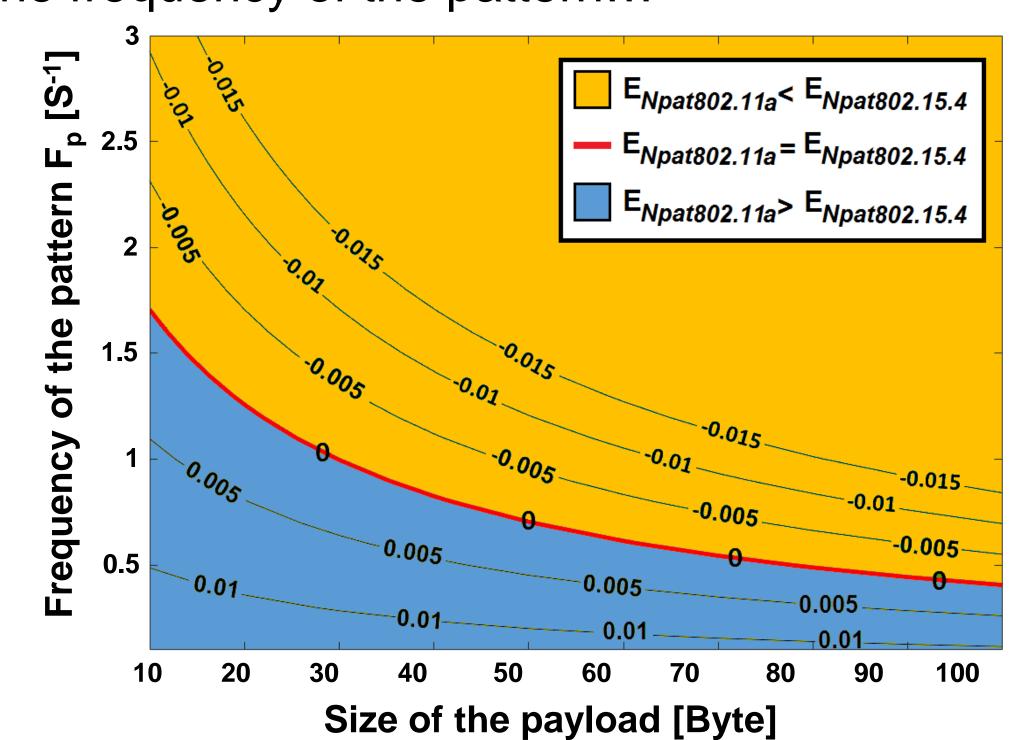
Comparison with NS2 energy model Phases: 1) Message Power F_P [S⁻¹] 0.1, 1, 2 Access **Payload** 10,20 .. 90 [Byte] Acknowledge 10 m 802.15.4 **Protocol** Complementary Exchange 2) Echo Time Consumed Energy (By phase) [µJ] Payload Model NS2 energy consumption pattern in the Size Total ph_{ack} ph_{exch} ph_{com} considered scenario NS2 39.07 152.8 59.7 270.4 F_p[S⁻¹] Proposed 18.89 39.07 145.7 59.7 263.4 0.87 0.1 model 0.63 2.62 Phase-based comparison of the energy 1.2 consumption between the proposed 2.95 model and NS2 with Fp= 1s⁻¹ 1.27 1.00 2.00 3.00 In this comparison \rightarrow Only RF energy **Relative error [%]** 100 Bytes 50 Bytes 50 Bytes consumption is considered Relative error between the Relative error < 3% proposed model and NS2

Application of the proposed model

Selection of Wireless link protocol

The most suitable wireless link protocol for a given scenario?

Capacity to analyse the impact of different parameters: the size of the payload, the bitrate, the frequency of the pattern...



Future work

Cross-level energy model implementation of the whole node (HW & SW)

- Proposition of an evaluative pattern concept for specific nodes (cluster head node...)
- Comparison with experimental results to validate the proposed model
- Use this model as a base to design a cross-level simulator

Acknowledgement

The work presented has been financially supported by the Regional Council of New Aquitaine in the frame of the OUDINI research project.

