

The Fharvard corpus: A phonemically-balanced French sentence resource for audiology and intelligibility research

Vincent Aubanel, Clémence Bayard, Antje Strauss, Jean-Luc Schwartz

► To cite this version:

Vincent Aubanel, Clémence Bayard, Antje Strauss, Jean-Luc Schwartz. The Fharvard corpus: A phonemically-balanced French sentence resource for audiology and intelligibility research. Speech Communication, 2020, 124, pp.68-74. 10.1016/j.specom.2020.07.004. hal-02067695v2

HAL Id: hal-02067695 https://hal.science/hal-02067695v2

Submitted on 25 Nov 2020

HAL is a multi-disciplinary open access archive for the deposit and dissemination of scientific research documents, whether they are published or not. The documents may come from teaching and research institutions in France or abroad, or from public or private research centers. L'archive ouverte pluridisciplinaire **HAL**, est destinée au dépôt et à la diffusion de documents scientifiques de niveau recherche, publiés ou non, émanant des établissements d'enseignement et de recherche français ou étrangers, des laboratoires publics ou privés.



Distributed under a Creative Commons Attribution - NonCommercial - NoDerivatives 4.0 International License

The Fharvard Corpus: A phonemically-balanced French sentence resource for audiology and intelligibility research

Vincent Aubanel^{a,1}, C. Bayard^a, A. Strauß^b, J.-L. Schwartz^a

^aUniversity of Grenoble Alpes, CNRS, GIPSA-lab, Grenoble, France ^bUniversity of Konstanz, Konstanz, Germany

6 Abstract

3

4

5

The current study describes the collection of a new phonemically-balanced sen-7 tence resource for French, known as the Fharvard corpus. The resource consists of 700 8 sentences inspired by the original English Harvard sentences, along with audio record-9 ings from one female and one male native French talker. Each of the sentences contains 10 five mono- or bisyllabic keywords and are grouped into 70 lists of 10 sentences using an 11 automatic phoneme-balancing procedure. Twenty-three normal-hearing French listen-12 ers identified keywords in the Fharvard sentences in speech-shaped noise. Psychomet-13 ric functions for the Fharvard sentences indicate mean speech reception thresholds of 14 -4.48 and -3.87 dB and slopes of 10.55 and 12.52 percentage points per dB at the 15 50% keywords correct point for the female and male talkers respectively. The com-16 plete list of Fharvard sentences and the associated audio recordings are available online 17 for speech perception testing. 18

- 19 Keywords: Speech perception; Noise; Psychoacoustics/Hearing Science; Behavioural
- 20 Measures; Speech Intelligibility; Speech database; French

Email address: vincent.aubanel@gipsa-lab.fr (Vincent Aubanel)

¹Corresponding author.

With close to 300 million talkers, French is the fifth most spoken and the second most learned language in the world [40], with predictions for an increase in the proportion of French talkers in the near future². In contrast, resources for administering audiology tests are few, with some now out of date or with limited availability to both practitioners and researchers.

26 While basic phonetic decoding abilities can be evaluated using word- or sub-27 word-level lists, for which there are a few commonly used resources available for French [e.g., 17, 15, 25], higher order speech comprehension requires longer and more 28 complex sequences, that is, sentence-long material. Sentence-long materials were ori-29 ginally developed in the context of speech transmission technologies in the fifties for 30 31 American English [e.g., 35] and since then, have been a material of choice for speech 32 intelligibility and hearing research [see, e.g., 33, 27, 2, 22, 24, 13, for a short list of 33 example studies for both English and Spanish]. Their usefulness in clinical settings 34 has been demonstrated in a range of applications, from the assessement of hearing aids to the evaluation of speech comprehension in cochlear-implanted users, and to the 35 36 evaluation of functional hearing abilities in the workplace [see a detailed list in 38]. 37 Linguistic material longer than the word is also ideally suited to study multisensory speech perception, such as the benefit of cued speech for hearing-impared populations 38 39 [7]. Finally, sentence-long material has also recently received a renewed interest in 40 cognitive neurosciences [18], as it enables researchers to focus on more naturalistic and ecologically valid material than was previously used and to address new theoret-41 ical issues relating to temporal and hierarchical aspects of speech perception [see, e.g., 42 43 36, 3, 29, and references therein].

44 Three sets of sentences lists are referenced in the speech audiometry catalogue
45 edited by the French National Hearing Aid College (Collège National d'Audioprothèse),

²https://www.francophonie.org/La-langue-francaise-dans-le-monde-49280.html. Last viewed 8 Apr. 2019

one of the main references for current audiology practice in France³. The first set has 46 been developed by [17] as part of his pioneering work in establishing speech audi-47 48 ometry in France. The Fournier lists consist of 10 sets of 10 relatively short sentences 49 with a fixed grammatical structure (Subject, Verb, Object) and are, as such, relatively 50 predictable. The Verb and Object are tagged as keywords and the sentences were not 51 phonemically balanced, neither at the keyword nor the sentence level. The second set 52 contains the Combescure sentences [11], a set of 200 sentences, phonemically bal-53 anced to match the distribution of phoneme frequency in French and assembled in 54 subsets of 10 sentences. There is a broad range of variation in sentence length, degree of difficulty and language style across sentences (compare Ce petit canard apprend 55 à nager 'This little duck is learning to swim' with A la hâte, le métayer ensilait ses 56 57 récoltes avant l'hiver 'Hastily, the metayer was ensiling his harvest before winter'), 58 with some terms having become outdated. Because of the high degree of care that 59 went into the making of the sentences, this resource is probably the most often used to date and is also referenced in the Good Practice Guide published by the French Society 60 61 of Audiology (Société Française d'Audiologie)⁴. The third set, recently proposed by [38], is an adaptation of the American English Hearing-In-Noise-Test [HINT, 32] to 62 Canadian French, referred to hereafter as HINT-Fr. This corpus consists of 240 sen-63 64 tences balanced into sets of 20 sentences produced by one male speaker (a professional 65 voice actor). As the initial HINT sentences were an adaptation of the BKB (Bamford-66 Kowal-Bench) sentences [8] which were designed to be used with British children, 67 the HINT-Fr sentences have a relatively simple structure, a lexical field adapted to use 68 with children and include lexical items specific to Canadian French (e.g., Il mange de 69 la crème glacée, 'He's eating ice cream'). A version suited to European French talkers 70 was subsequently developed by [26], by selecting sentences from an initial set of 589

³http://www.college-nat-audio.fr/listes-cd-audiometrie-vocale.html. Last viewed: 8 Apr. 2019

⁴https://sfaudiologie.fr/?q=node/47. Last viewed: 8 Apr. 2019

sentences read by one male speaker in a two-step process: first on the basis of equal intelligibility scores across a cohort of hearing-impaired listeners, then according to the homogeneity of their score across a second cohort of normal-hearing listeners. The resulting set of 140 sentences is not publicly available. In addition to pre-established sentence lists, a sentence generator, named FrMatrix, has been proposed by [21], where sentences can be created by combining 5 words in sequence, each from a distinct 10element closed-set category (Name, Verb, Numeral, Object, Color, in that order).

78 With the exception of FrMatrix, where individual word scores can be combined 79 to obtain a combined sentence score, sentences are usually evaluated using a single 80 binary score, e.g., a sentence is scored as correct only if all words are correctly recog-81 nised. Apart from its low granularity (i.e., only one value per sentence), this method of 82 scoring has a low sensitivity as a sentence receives a score of 0 whether 10% or 90% 83 of its words have correctly been recognised by the listener. In order to improve the 84 sensitivity of this scoring method, a list of acceptable variations for non-keywords was 85 included in the HINT-Fr lists, introducing some degree of complexity to the material, 86 while maintaining the same granularity, that is, a single binary value per sentence.

87 Motivation for a new linguistic and audiological material

As reviewed above, a number of resources have been developed over the years for testing sentence-level intelligibility, but no resource can concurrently meet the basic criteria required for quality evaluation of speech intelligibility for French talkers in modern day practice and research settings. These criteria combine:

- 92 adequate size and variability
- difficulty homogeneity within the proposed material
- lexical diversity corresponding to contemporary French usage
- the possibility to scale intelligibility at the word level inside the sentence
- phonemically balanced material

• reference speech reception thresholds (SRTs)

• availability of the database and the associated linguistic and phonemic content

99 This is the gap that the current work aims to fill. To that end, we capitalise on 100 a previous series of developments of such resources, first in English with the Harvard 101 database [35], then in Spanish with its Sharvard adaptation [4]. This leads to two 102 contributions. Firstly, we describe the French adaptation of the Harvard corpus, the 103 Fharvard corpus, which consists of a list of 700 unique sentences, a size deemed large 104 enough to allow to use the same material for long and/or multiple tests with the same 105 participants. Three native French speakers translated and adapted English Harvard 106 sentences, resulting in a contemporary usage of French. In creating the sentences, 107 we aimed to maintain the variability in syntactic structure, difficulty homogeneity and 108 lexical diversity already found in the base material, and a strict 5-keyword structure 109 was respected to allow for a graded scoring of sentences at the word level uniformely 110 throughout the corpus. The final corpus is made by grouping the sentences into 70 111 phonemically-balanced sets of 10 sentences, following an optimisation procedure that 112 minimises the difference in phoneme distribution across lists. . Secondly, we provide 113 audio recordings of the whole material by one female and one male talker and we evaluate the intelligibility of a subset of this material in noise at various signal-to-noise 114 115 ratios (SNRs), providing reference speech reception thresholds (SRTs) with normal 116 listeners for the two talkers. Both the sentence list material and the audio recordings 117 are made freely available for download and use (see Section Availability of the corpus)

118 Contribution 1 - A phonemically balanced linguistic corpus for evaluation

119 This section provides the methodology used to construct the Fharvard linguistic

120 database, and the evaluation of its distributional properties at the phonemic level.

121 Sentence material

122 Sentences were constructed in a similar way to Sharvard sentences [4]. As a 123 starting point, English sentences were translated into French to maintain a similar level 124 of difficulty. Then each sentence was modified freely, which sometimes resulted in 125 an altogether new sentence being created so that it contained 5 keywords of at most 126 2 syllables. This syllabic constraint was used to limit predictability effects associated 127 with words having three syllables or more. Note that for the purpose of syllable count, 128 word-internal schwas, which can be supressed or produced in Northern and Southern 129 varieties of French respectively, were discarded, e.g., the word *fièrement* /fiɛ $\mathfrak{B}(\mathfrak{g})m\tilde{\mathfrak{g}}/\mathfrak{g}$ 130 'proudly' was counted as having two syllables. Keywords were defined with reference 131 to a list of non-keywords, which were established as a list of common function words 132 (articles, pronouns, prepositions and conjunctions, e.g., la 'the' (fem.), elle 'she', de 133 'of', avec, 'with' respectively) and frequent occurrences of common verb forms, e.g., 134 a 'has', sont 'are', était 'was'.

135 Phoneme frequency distribution

The phonemic annotation was obtained with the phonetiser module of the Easy-Align toolkit [19]. For the purpose of phonemic balancing, a phonological representation was obtained for each keyword by discarding word-final schwas and liaison consonants, as their phonetic realisation may vary from speaker to speaker. Table 1 shows the phoneme distribution for the keywords of the 700 sentences. Counts for infrequent phonemes $/\tilde{\alpha}/$ (5 occurrences) and $/\eta/$ (4 occurrences) were added to the more frequent $/\tilde{\epsilon}/$ and /n/ phoneme categories respectively.

143 [Table 1 about here.]

The phoneme frequency distribution of **Fharvard keywords** was compared with phoneme frequency distributions for French computed on corpora covering various speech styles. [**39**] is the first large-scale report of phoneme frequencies in French,

built from close to 12 hours of drama and spontaneous speech on television, totaling 147 148 200,000 occurrences of phonemes. Lexique3 [31] is a widely used resource for psy-149 cholinguistic research offering word frequencies estimated from a 14.8 million word 150 corpus of novels and essays and a 50 million word corpus of movie subtitles [30]. We 151 use the latter to compute phoneme frequencies, as word frequencies estimated on movie subtitles were found to better represent language use than that computed on books 152 153 [30, 10]. [1] compared phoneme frequencies of three corpora, with a view to charac-154 terise linguistic differences across speech styles, using automatic speech recognition 155 techniques. Phoneme frequencies were estimated for a corpus of telephone conversations (Convtel, 120 hours), broadcast news (Journ., 25 hours) and a 32 hour subset of 156 157 the PFC corpus (Phonologie du Français Contemporain) [16], a corpus aimed at char-158 acterising phonological variation in French, mixing read and spontaneous speech. We 159 also included data from the CID corpus (Corpus of Interactional Data) [9] for its focus 160 on speech-in-interaction, providing semi-automatic annotation at the phonemic (total-161 ing approx. 200,000 phonemes), prosodic, morphosyntactic, syntactic, discursive and mimo-gestual levels. 162

We also compared Fharvard keywords' phoneme frequency distribution with that of other published sentence material used in audiology and intelligibility research. Phoneme frequencies were computed on the **Combescure** sentences [11] after they were converted to their phonological form using the phonetiser module of EasyAlign [19]. We also included published phoneme distribution of **HINT-Fr** [38] and **FrMatrix** [21].

Figure 1 shows the comparison of the phoneme frequency distribution of Fharvard keywords with that of other resources, distinguishing *corpus*-based (upper panel A) and *material*-based (lower panel B) distributions. In both cases, we chose Lexique3 as the reference corpus, given its representativity of phoneme frequency in common French usage. A few differences are apparent between corpora (Figure 1 A), mainly

stemming from the frequency difference of specific lexical items characteristic of the 174 175 corpora's speech styles. For example, conversational speech is characterised by in-176 creased occurrences of words such as *moi/mmmh*, *oui/ouais*, *ah!*, *et* 'me/hum, yes/yep, 177 oh!, and' leading to a relatively higher proportion of /m, w, a, $\varepsilon/$ respectively in the 178 Convtel and CID corpora. The high frequency of $|\varepsilon|$ in the CID corpus is a con-179 sequence of its merging with the other frequent phoneme /e/ in that corpus (see full 180 list of mergers in Figure 1 caption). Conversely, phonemes such as /1/ and /d/ are 181 slightly under-represented in Fharvard keywords since, by construction, frequent func-182 tion words such as le/la/les 'the (fem.)/the (masc.)/the (plural)' and de/du 'of/of the' respectively were not included in the phoneme counts for that corpus. The high ranking 183 184 of /B/I in Fharvard keywords may also be a consequence of its greater representation 185 in content words, as it also reaches a high value in written text-based corpora such 186 as Lexique3 and Journ., and a lower value in the conversation-based corpora CID and 187 Convtel. Finally, we note that the variability of $\frac{1}{2}$ can have different origins: in 188 the case of Fharvard, the low ranking is the result of discarding highly frequent func-189 tion words containing schwas (e.g., le/de) and the deliberate suppression of final word 190 schwas in phonological representations of keywords. The relative higher frequency for 191 other corpora is likely the result of increased occurrences of schwas in a conversational 192 setting (CID, Convtel), the result of the merging with other mid-vowels (CID, Journ., 193 Convtel, PFC), or a combination of these factors.

As can be seen in Figure 1 B, there is an overall similar degree of agreement across materials and with the reference corpus Lexique3. However, individual phoneme departures from the reference distribution appear to be less systematic as in the case of corpora: while a relative increase of /B/ in FrMatrix and Fharvard and /1/ in HINT-Fr are likely attributed to an increased proportion of content words and function words respectively, the departure of /k/ in HINT-Fr and of /z/ in FrMatrix is less easily explained. In the case of vowels, the discrepancy between materials seems to be the

result of a difference in the coding in mid-vowels: a greater relative proportion of $|\epsilon|$ 201 in the Combescure database is compensated by a relative lower proportion of /e/, with 202 similar compensatory effects for |e| vs. $|\epsilon|$ in HINT-Fr and |o| vs. |a| in FrMatrix. 203 204 In sum, while this review of existing corpora shows that there is no gold standard for 205 phoneme distribution for French, given its dependence on speech styles in particular, 206 we show that the phonemic composition of the Fharvard corpus accurately represents 207 the phoneme distribution for French, equating and sometimes exceeding in that respect 208 other published materials.

[Figure 1 about here.]

210 Phonemic balancing of the Fharvard corpus

209

211 Phonemic balance is classically defined as the degree of agreement of the phon-212 eme distribution of a subset of a corpus to a reference distribution, whether that distri-213 bution is representative of a reference language, or it is computed on the whole study 214 corpus. In the current work, we distributed the Fharvard sentences into subsets of 10 215 sentences to match the distribution of the complete set of 700 sentences, as shown in Figure 1. The phonemic balance β is measured for a given list L of 10 sentences as 216 217 the distance in the Euclidian *P*-space (here, *P*=33 phonemes) between that list and the 218 corpus C. That is,

$$\beta = \sqrt{\sum_{p=1}^{P} (f_{p,L} - f_{p,C})^2},$$
(1)

where $f_{p,L}$ and $f_{p,C}$ are the frequency of the phoneme *p* in the list and the corpus, respectively. We used the optimisation procedure for phonemic balance described in [4], which consisted of, starting from an initial ordering of the sentences, iteratively swapping two sentences from two lists if the swapping decreased the phonemic balance of both lists. For the current corpus, minimal phonemic balance was obtained after around 5,000 iterations. Subsequent runs of the optimisation procedure using the balanced set as a starting point decreased marginally the average phonemic balance of the

lists and no further improvement was obtained after 4 runs of the procedure. Since the 226 227 procedure minimises the unweighted sum of the phonemic balance over all phonemes, 228 every phoneme contributes equally to the global minimisation. This contrasts with the 229 standard approach for comparing two frequency distributions, the Kullback-Leibler di-230 vergence measure [23]. While this metric is well-suited when applied to large corpora, in particular as it introduces a correction for very low frequency values, this property 231 232 is not desirable when applied to small samples, as differences between low-frequency 233 values are then over-represented, and numerical corrections for zero-values become 234 necessary. The Euclidian distance, which does not suffer from theses shortcomings, 235 is the method used in the Sharvard corpus [4] and similar approaches [32]. Figure 2 236 shows the by-phoneme phonemic balance of the corpus pre- and post-optimisation. 237 The procedure significantly reduced the phonemic balance from an average value of 238 0.85 (SD = 0.25) pre-optimisation to 0.36 (SD = 0.03) post-optimisation (paired ttest: t = 11.12, df = 32, p < 0.001). This represents a 2.3-fold reduction in mean 239 240 phonemic balance and a 9.1-fold reduction in its standard deviation, values which are 241 comparable to those obtained for the Sharvard and Harvard corpora [see 4].

242 To provide a further indication of the validity and quality of our method, we applied our procedure to an already phonemically balanced sentence material, the 243 244 Combescure sentences [11]. The phonemic balancing of this material in the original 245 publication was operated by manual reorganisation of the sentences using the chisquared statistics as the minimisation parameter. We expected the pre-optimised β 246 247 of that material to have an already low value, but we did not have any hypothesis as to 248 whether our procedure would reduce further that value. We found that the phonemic 249 balance of this corpus could only marginally (albeit significantly) be improved (reduc-250 tion from 0.42 (SD = 0.22) pre-optimisation to 0.34 (SD = 0.16) post-optimisation, 251 paired t-test: t = 4.43, df = 32, p < 0.001). The relatively low value of pre-optimised 252 β shows the quality of phonemic balance in that material. The fact that the β value can

be reduced further by our procedure additionally suggests that our method is slightly superior to the one employed there, probably owing to the possibility of exploring a much larger combination of permutations than what can be practically achieved in a manual procedure. This further confirms the validity of our approach.

257 [Figure 2 about here.]

Contribution 2 - An evaluated acoustic database for audiology and intelligibility assessment

This section presents the acoustic database associated with the linguistic material together with the results of a listening experiment aiming to provide some basic speech audiometry characteristics for the Fharvard corpus, for use in both speech intelligibility research and audiology practice settings.

264 Recording of the corpus

Sentences were recorded by two talkers, a female and a male in their early thirties and sixties respectively at time of recording, both chosen for the clarity of their speech. While both talkers have a broad standard French accent, they both present mild features of Northern and Southern French varieties respectively, a difference mainly reflected by the greater number of schwas realised as full syllables for the male talker compared to the female talker.

Both talkers provided written consent and each recorded the entire set of sentences by reading at their preferred pace the printed lists of sentences. Recordings were made in a sound attenuated room of the lab and speech was recorded with an AKG C1000S microphone and digitised with a DPS Reality acquisition card. Sentences were subsequently manually verified and segmented into individual files. We checked that the entire set of 700 produced sentences was exempt of audible acoustic perturbations, mispronunciations or hesitations by either talker. 278 On average, the female talker produced the sentences with a duration of 2.47 s 279 (SD = .27), and a speaking rate of 3.78 words/s (SD = .44). The male talker pro-280 duced the sentences with an average duration of 2.53 s (SD = .29), corresponding to 281 a speaking rate of 3.71 (SD = .47). A paired t-test on both parameters revealed that 282 the female talker produced sentences with significantly shorter durations (mean dif-283 ference: -.056 s, t(699) = 8.05, p < .01) and faster speaking rate (mean difference : 284 .074 words/s, t(699) = -7.19, p < .01) than the male talker possibly in relation with 285 the tendency for the male talker to produce more schwas.

286 Stimuli

287 A subset of 360 sentences was randomly selected from the initial 700-sentence 288 corpus, and presented to listeners in a speech in noise recognition task. Half of the 289 sentences of this selection were spoken by the female talker, and the other half by 290 the male talker. Sentences were mixed with a stationary speech-shaped noise masker, 291 which was computed independently over recordings of all sentences for each talker, so 292 that the long-term average speech spectrum of the masker matched that of the respect-293 ive talker. Speech-plus-noise mixtures were constructed for 9 different SNR values, 294 linearly spaced from -11 dB to -1 dB (i.e., -11, -9.75, -8.5, -7.25, -6, -4.75, 295 -3.5, -2.25, -1 dB) as these values were expected to span the range of 10 to 90 % 296 of correctly identified keywords. Mixtures were constructed by mixing each sentence 297 with a portion of masker of duration 1 s longer than the sentence, so that the sentence 298 was preceded and followed by 500 ms of masker. Speech level was scaled to reach 299 the required SNR for the time interval where the sentence overlaps with the masker. 300 The mixtures were presented binaurally at a fixed level of 79 dB SPL, measured with a 301 Bruel & Kjaer artificial ear (model 4153) equipped with a Bruel & Kjaer microphone 302 (model 4134) coupled to a Bruel & Kjaer NEXUS system over Sennheiser HD 280 pro 303 closed headphones.

304 Participants and procedure

Twenty-five subjects were recruited in the student and staff population of the Speech and Cognition Department of the lab and received a gift card for their participation. Following hearing screening, 23 subjects (12 females and 11 males, mean age: 23.8, SD=3.14) with bilateral hearing better than 20 dB HL for the range 125 - 8000 Hz were retained for the study. Listeners participated in two sessions on different days in which they heard either the female or male talker and gender order assignment was balanced across listeners.

In each session, the 180 stimuli were presented in 20-sentence blocks for each of the 9 SNR levels. Sentence order was randomised across blocks for each participant, and blocks were assigned to participants following a latin square design. Stimuli were presented using a custom MATLAB [®] programme. The experiment was self-paced: participants were asked to type what they heard, after which they pressed 'Enter' to launch the next stimulus. Each session lasted around 45 minutes, including a short practice session.

319 Results

320 Responses were corrected automatically for common alternative word forms, in-321 cluding homophones (around 6000 forms obtained from the lexique.org database). An 322 additional dictionary including common spelling mistakes and digit input for numbers 323 was compiled following manual review of listeners responses, and totalled 70 entries. 324 The mean percentage of correctly identified keywords is plotted in Figure 3 alongside 325 data collected in similar settings for British English [14] and Spanish [4]. Psycho-326 metrics functions were estimated for each talker indepentently using a nonparametric 327 approach using local linear fitting [41] and are also shown in Figure 3. Speech recep-328 tion thresholds (SRTs) for 50 % correct keywords and associated slopes were obtained 329 by getting the SNR level and slope values corresponding to a performance level of 50 % 330 on the psychometric function, fitted separately for each participant. Table 2 shows the 331 mean and standard deviation of these values over participants.

There was a small but significant difference between the 50 %-SRT across talkers [t(22) = 6.89, p < .01], with the male talker's SRT being 0.69 dB higher than the female talker. Similarly, the slope for the male talker was slightly but significanlty steeper than that for the female talker [mean difference: 2.34 %/dB, t(22) = 4.73, p <.01].

339 The current design used a random selection of sentences per SNR level to provide 340 an overall evaluation of intelligibility of the sentence material and as such precludes 341 from directly assessing intelligibility variability within and across the lists of 10 phonemicallybalanced sentences. This design, howevern, enabled us to compute an estimate of the 342 343 effect of list size on the modelling of responses. To this end, we fitted a generalized 344 linear mixed-effects model with a logit link function to the keyword responses [func-345 tion glmer() in the R package lme4 [6]], specifying a random intercept by *list* and by 346 participant and taking talker and SNR level as fixed effects. We explored the arbitrary 347 grouping of sentences into lists ranging from 5 to 20 sentences per list (i.e., 5, 10, 15, 348 20), and fitted a model for 20 random combinations of sentences for each grouping. 349 As is shown on Table 3, we found that the size of the variance associated with the 350 list factor decreased from 5 to 20 sentences per list and was in the same range as that 351 for the participant factor for a grouping value of 10 sentences per list. This suggests that grouping Fharvard sentences in lists of 10 elements provides a good compromise 352 353 between testing time and sensitivity.

354

[Table 3 about here.]

355 Discussion

356 The present study reports on two contributions presented at the beginning of the 357 paper. The first one is a database of 700 sentences of similar syntactic and semantic 358 complexity, each containing 5 keywords enabling intelligibility scoring in various experimental designs, and grouped in 70 sets of 10 sentences with a balanced distribution 359 360 of their phonemic inventory. The second contribution consists of the complete record-361 ings of the database by one male and one female speaker, together with a perceptual 362 evaluation of the intelligibility of these two recordings with different level of speech-363 shaped noise. We now turn to a discussion of some aspects and potential limitations of 364 these two contributions.

365 Regarding the specification of the linguistic material, we identified a range of cri-366 teria that make up a corpus that could be used in a wide variety of situations (see Intro-367 duction). However, satisfying all criteria at once is unpractical and some compromise 368 has to be reached. For example, we controlled difficulty homogeneity by relying on the 369 combined judgement of three native French speakers when creating the sentences, in 370 lieu of an evaluation of the complex interactions between lexical, syntactic, semantic 371 and psycholinguistic properties, which are difficult to quantify accurately [28]. Recent 372 statistical approaches such as [37] may be considered to enrich the current corpus with 373 an evaluation of individual sentence complexity.

374 Similarly, lexical diversity and homogeneity of the sentence material was determ-375 ined partly by the Harvard sentences base material and partly by the creativity of the 376 native speakers. Finer control could in principle be exerted by, for example, specifying 377 limits for the lexical frequency of individual keywords during word selection and for 378 the number of occurence of words in the corpus, adding some degree of complexity in the creation process. We note however that the initial size of the corpus allows for a 379 380 refinement of lexical aspects, through the selection of subset of sentences, the addition 381 of a lexical-related parameter to the balancing procedure, or both.

382 Regarding the acoustic database and its perceptual evaluation, we must first stress 383 that individual sentence intelligibility ultimately depends on a range of factors beyond 384 the sentence composition itself, including the particular recording conditions, talker 385 intrinsic intelligibility and listeners' sociolinguistic background to name a few. Specific 386 uses of the corpus requiring a finer calibration of individual sentence intelligibility (i.e., 387 requiring a higher SRT slope, see below) could be addressed by operating subsequent 388 sentence selection of the initial corpus, as was done in [26], resulting however in a 389 drastic reduction in final corpus size.

390 Turning to intelligibility results, we find that, as shown in Figure 3, speech re-391 ception thresholds (average of $-4.3 \, dB$ across the two talkers) and associated slopes 392 (12.54 %/dB) for French span a similar range as those obtained for English (-4.94 dB); 393 8.96 %/dB) and Spanish (-6.16 dB; 10.78 %/dB) with this similar type of material 394 [4]. Language factors such as differences in phoneme size inventory or lexical syllabic 395 distribution in the three languages could explain the variation. For example, a lower 396 proportion of bisyllabic than trisyllabic words in French as opposed to English and 397 Spanish [respectively: 12, 20, 34] could suggest a reason for the tendency for French 398 to require a higher SRT than the other languages in the task of identifying (comparat-399 ively less frequent) mono- or bisyllabic words in noise. However, it should be noted 400 that across-language variation is of the same order of magnitude than across-talker 401 variation, which could explain this tendency instead. Indeed, it is well known that individual talkers vary in their intrinsic intelligibility, owing to differences in various 402 403 dimensions such as voice quality or speaking rate [5].

The average slope across talkers of 12.54 %/dB, which can be taken as a sensitivity measure is also comparable to that obtained with other French material such as FrMatrix (14.0 %/dB), but lower than that obtained in the FIST corpus (20.2 %/dB). This latter corpus was, however, specifically constructed to maximise sensitivity by an iterative sentence selection process based on equal intelligibility, and as a result 409 comprises a limited set of sentences, which are additionally variable in length and not 410 phonemically balanced. Indeed, apart from offering a good level of sensitivity for as-411 sessing speech audiometry, the Fharvard corpus presents the additional advantage of 412 phonemically balanced sets of sentences, a constant number of keywords per sentence 413 for word-level scoring, and a greater corpus size allowing, for example, to test parti-414 cipants in several sessions without the need to reuse sentences.

415 Summary

416 A new resource for audiology and intelligibility research in French is presented, 417 based on the Harvard sentence material. The Fharvard corpus is a collection of 700 418 sentences, grouped into 70 lists of 10 sentences, each list with a balanced phonemic 419 content across keywords. The original English sentences were translated and freely 420 adapted to French, maintaining a five mono- or bisyllabic keywords criterion and a ho-421 mogeneous level of difficulty for testing with adults. The whole material was recorded 422 by two speakers and a representative subset was evaluated for intelligibility in noise by 423 normal-hearing listeners.

424 Availability of the corpus

The list of sentences is available in the online supplementary materials. The audio recordings of the sentences by a female and a male talker is available at

427 http://dx.doi.org/10.5281/zenodo.1462854.

428 Acknowledgements

- 429 This work was supported by the European Research Council under the European
- 430 Community's Seventh Framework Program (FP7/2007-2013 Grant Agreement no. 339152,
- 431 "Speech Unit(e)s"). We thank Laura Machart for her help in collecting data.

432 References

- 433 [1] Adda-Decker, M. (2006). De la reconnaissance automatique de la parole à
 434 l'analyse linguistique de corpus oraux. In *Proc. of Journées d'Études sur la Pa-*435 role (JEP), pages 389–400, Dinard, France.
- 436 [2] Aubanel, V. and Cooke, M. (2013). Information-preserving temporal reallocation
- 437 of speech in the presence of fluctuating maskers. In *Interspeech*, pages 3592–3596,
 438 Lyon, France.
- 439 [3] Aubanel, V., Davis, C., and Kim, J. (2016). Exploring the role of brain oscillations
- 440 in speech perception in noise: intelligibility of isochronously retimed speech. *Front.*441 *Hum. Neurosci.*, 10(430).
- 442 [4] Aubanel, V., Lecumberri, M. L. G., and Cooke, M. (2014). The Sharvard Corpus:
- A phonemically-balanced Spanish sentence resource for audiology. *International Journal of Audiology*, 53:633–638.
- [5] Barker, J. P. and Cooke, M. (2007). Modelling speaker intelligibility in noise. *Speech Commun.*, 49(5):402–417.
- 447 [6] Bates, D., Mächler, M., Bolker, B. M., and Walker, S. C. (2015). Fitting Linear
 448 Mixed-Effects Models Using Ime4. *J. Stat. Softw.*, 67(1):1–48.
- 449 [7] Bayard, C., Machart, L., Strauss, A., Gerber, S., Aubanel, V., and Schwartz, J.-L.
- 450 (2019). Cued Speech enhances speech-in-noise perception in deaf with cochlear
- 451 implants. J. Deaf Stud. Deaf Edu., 24(3):223–233.
- 452 [8] Bench, J., Kowal, Å., and Bamford, J. (1979). The BKB (Bamford-Kowal-Bench)
- 453 sentence lists for partially-hearing children. *Brit. J. Audiol.*, 13(3):108–112.
- 454 [9] Bertrand, R., Blache, P., Espesser, R., Ferré, G., Meunier, C., Priego-Valverde,
- 455 B., and Rauzy, S. (2008). Le CID Corpus of Interactional Data : Annotation et

- 456 exploitation multimodale de parole conversationnelle. *Traitement Automatique des*457 *Langues*, 49(3):105–134.
- 458 [10] Brysbaert, M., Keuleers, E., and New, B. (2011). Assessing the usefulness of
- Google Books' word frequencies for psycholinguistic research on word processing. *Front Psych*, 2(27).
- 461 [11] Combescure, P. (1981). Vingt listes de dix phrases phonétiquement équilibrées.
 462 *Revue d'Acoustique*, 56:34–38.
- 463 [12] Content, A., Mousty, P., and Radeau, M. (1990). Brulex. Une base de données
 464 lexicales informatisée pour le français écrit et parlé. *L'année psychologique*, pages
 465 1–17.
- 466 [13] Cooke, M. and Aubanel, V. (2017). Effects of linear and nonlinear speech rate
 467 changes on speech intelligibility in stationary and fluctuating maskers. *J. Acoust.*468 *Soc. Am.*, 141(6):4126–4135.
- 469 [14] Cooke, M., Mayo, C., Valentini-Botinhao, C., Stylianou, Y., Sauert, B., and Tang,
- 470 Y. (2013). Evaluating the intelligibility benefit of speech modifications in known
 471 noise conditions. *Speech Commun.*, 55:572–585.
- 472 [15] Dodelé, L. (2000). L'audiometrie vocale en presence de bruit et le test AVfB.
 473 *Cahiers de l'Audition*, 13(6).
- 474 [16] Durand, J. and Lyche, C. (2003). Le projet Phonologie du français contemporain
- 475 (PFC) et sa méthodologie. In Durand, J., Laks, B., and Lyche, C., editors, Cor-
- 476 *pus et variation en phonologie du français : méthodes et analyses*, pages 213–278.
- 477 Hermès, Paris.
- 478 [17] Fournier, J. E. (1951). Audiométrie vocale. Les épreuves d'intelligibilité et leurs
- 479 application au diagnostic, à l'expertise et à la correction prothétique des surdités.
- 480 Maloine, Paris VI.

- 481 [18] Giraud, A.-L. and Poeppel, D. (2012). Speech Perception from a Neurophysiolo-
- 482 gical Perspective. In Poeppel, D., Overath, T., Popper, A. N., and Fay, R. R., editors,
- 483 The Human Auditory Cortex, pages 225–260. Springer New York, New York, NY.
- 484 [19] Goldman, J.-P. (2011). EasyAlign: an automatic phonetic alignment tool under
 485 Praat. In *Interspeech*, pages 3233–3236, Florence, Italy.
- 486 [20] Greenberg, S. (1997). On the origins of speech intelligibility in the real world. In
- 487 Proc. of ESCA-workshop on Robust Speech Recognition for Unknown Communica-
- 488 *tion Channels*, pages 23–32, Pont-à-Mousson, France.
- [21] Jansen, S., Luts, H., Wagener, K. C., Kollmeier, B., Del Rio, M., Dauman, R.,
 James, C., Fraysse, B., Vormès, E., and Frachet, B. (2012). Comparison of three
 types of French speech-in-noise tests: A multi-center study. *International Journal of Audiology*, 51(3):164–173.
- 493 [22] Kressner, A. A., Westermann, A., and Buchholz, J. M. (2018). The impact of
 494 reverberation on speech intelligibility in cochlear implant recipients. *J. Acoust. Soc.*495 *Am.*, 144(2):1113–1122.
- 496 [23] Kullback, S. and Leibler, R. A. (1951). On information and sufficiency. *The*497 *annals of mathematical statistics*, 22(1):79–86.
- 498 [24] Lopez-Poveda, E. A., Eustaquio-Martín, A., Stohl, J. S., Wolford, R. D., Schatzer,
- 499 R., Gorospe, J. M., Ruiz, S. S. C., Benito, F., and Wilson, B. S. (2017). Intelligibility
- 500 in speech maskers with a binaural cochlear implant sound coding strategy inspired
- 501 by the contralateral medial olivocochlear reflex. *Hearing Res.*, 348:134–137.
- 502 [25] Lorenzi, C., Gilbert, G., Carn, H., Garnier, S., and Moore, B. C. (2006). Speech
- 503 perception problems of the hearing impaired reflect inability to use temporal fine
- 504 structure. P. Natl. Acad. Sci. USA, 103(49):18866–18869.

- 505 [26] Luts, H., Boon, E., Wable, J., and Wouters, J. (2008). FIST: A French sen-
- tence test for speech intelligibility in noise. *International Journal of Audiology*,
 47(6):373–374.
- 508 [27] Ma, J., Hu, Y., and Loizou, P. C. (2009). Objective measures for predicting
- 509 speech intelligibility in noisy conditions based on new band-importance functions.
- 510 J. Acoust. Soc. Am., 125(5):3387–3405.
- 511 [28] Marantz, A., Miyashita, Y., and O'Neil, W. (2000). The dependency locality
 512 theory: A distance-based theory of linguistic complexity. In *Image, Language,*513 *Brain*, pages 95–126. MIT Press.
- [29] Nelson, M. J., El Karoui, I., Giber, K., Yang, X., Cohen, L., Koopman, H., Cash,
 S. S., Naccache, L., Hale, J. T., Pallier, C., and Dehaene, S. (2017). Neurophysiological dynamics of phrase-structure building during sentence processing. *PNAS*,
 114(18):E3669–E3678.
- 518 [30] New, B., Brysbaert, M., Véronis, J., and Pallier, C. (2007). The use of film
 519 subtitles to estimate word frequencies. *Appl. Psycholinguist.*, 28(04):283.
- [31] New, B., Pallier, C., Ferrand, L., and Matos, R. (2001). Une base de donnees
 lexicales du français contemporain sur Internet : Lexique. *L'année psychologique*,
 101:447–462.
- [32] Nilsson, M., Soli, S. D., and Sullivan, J. A. (1994). Development of the Hearing
 In Noise Test for the measurement of speech reception thresholds in quiet and in
 noise. J. Acoust. Soc. Am., 95(2):1085–1099.
- 526 [33] Qin, M. K. and Oxenham, A. J. (2003). Effects of simulated cochlear-implant pro-
- 527 cessing on speech reception in fluctuating maskers. J. Acoust. Soc. Am., 114(1):446–
 528 454.

- 529 [34] Quilis, A. (1993). *Tratado de fonología y fonética españolas*. Gredos, Madrid,
 530 Spain.
- 531 [35] Rothauser, E. H., Chapman, W. D., Guttman, N., Hecker, M. H. L., Nordby, K. S.,
- 532 Silbiger, H. R., Urbanek, G. E., Weistock, M., McGee, V. E., Pachl, U. P., and Voi-
- 533 ers, W. D. (1969). IEEE Recommended practice for speech quality measurements.
- 534 *IEEE Trans. Audio Acoust.*, pages 225–246.
- 535 [36] Scott, S. K., Blank, C. C., Rosen, S., and Wise, R. J. S. (2000). Identification of
- a pathway for intelligible speechin the left temporal lobe. *Brain*, pages 2400–2406.
- 537 [37] Stajner, S., Ponzetto, S. P., and Stuckenschmidt, H. (2017). Automatic Assess538 ment of Absolute Sentence Complexity. In *Twenty-Sixth International Joint Con-*539 *ference on Artificial Intelligence*, pages 4096–4102.
- 540 [38] Vaillancourt, V., Laroche, C., Mayer, C., Basque, C., Nali, M., Eriks-Brophy, A.,
- 541 Soli, S. D., and Giguère, C. (2005). Adaptation of the HINT (hearing in noise test)
- for adult Canadian Francophone populations. *International Journal of Audiology*,
 44(6):358–361.
- 544 [39] Wioland, F. (1985). *Les structures syllabiques du français*. Slatkine Champion,
 545 Genève, Paris.
- 546 [40] Wolff, A. (2014). The French Language worldwide 2014. Nathan, Paris, France.
- 547 [41] Zychaluk, K. and Foster, D. H. (2009). Model-free estimation of the psychometric
- 548 function. Atten. Percept. Psycho., 71(6):1414–1425.

Sound class		IPA	Frequency (%)	Mergers
Consonant	Plosive	р	4.26	
		t	6.07	
		k	4.08	
		b	2.42	
		d	2.61	
		g	1.20	
	Fricative	f	2.28	
		\mathbf{S}	5.48	
		ſ	1.69	
		v	2.60	
		z	1.16	
		3	1.71	
	Nasal	m	3.07	
		n	2.42	(n: 2.39, ŋ: 0.03)
	Liquid	1	4.51	
	-	R	11.07	
	Glide	Ч	0.49	
		j	2.60	
		W	1.35	
Vowel	High	i	4.97	
	-	у	1.92	
		ů	2.58	
	Mid-High	e	4.02	
	C	ø	0.58	
		0	1.78	
	Mid	ə	1.20	
	Mid-Low	3	5.55	
		œ	0.63	
		Э	2.69	
	Low	а	6.93	
	Nasal	ĩ	1.21	(ẽ: 1.17, ẽ: 0.04)
		õ	1.69	. , , ,
		ã	3.17	

Table 1: Frequency distribution of phonemes-in-keywords (N = 14, 188) in the Fharvard corpus in International Phonetic Association (IPA) coding. Phonemes' sound class is given in the lefmost two columns. Rightmost column shows the least frequent phonemes, merged with their more frequent allophone or most similar phoneme category.

	F		Μ	М		
	mean	SD	mean	SD		
SRT (dB)	-4.65	0.74	-3.97	0.64		
slope (%/dB)	11.37	1.72	13.71	2.21		

Table 2: Mean and standard deviation of SRT and slope for 50 % correct keywords over participants (N=23), for the female (F) and male (M) talker.

N sentence per list	5	5		10		15		20	
	mean	SD	mean	SD	mean	SD	mean	SD	
list	.162	.024	.077	.023	.050	.015	.036	.015	
participant	.091	.001	.088	.001	.087	.001	.086	.001	

Table 3: Mean and standard deviation of the variance for random effects *list* and *participant*.

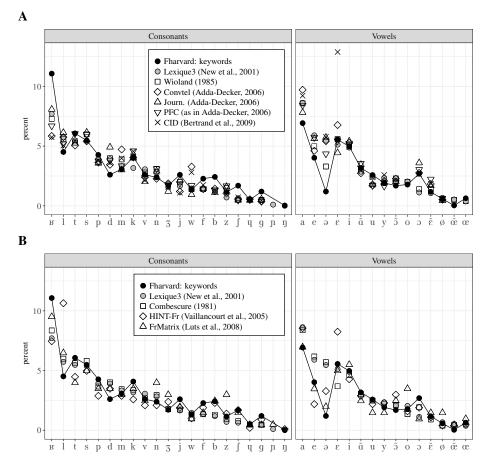


Figure 1: Phoneme frequency distribution in Fharvard keywords compared to that of corpora (**A**) and testing materials (**B**), ordered in decreasing values for the reference distribution Lexique3 and split across consonants (left panel) and vowels (right panel). Numerical values for the Fharvard corpus are found in Table 1. *Vowel mergers*: occurrences of /e/ and /ø/ are merged with $|\varepsilon|$ and $|\partial|$ respectively in CID. Occurrences of /o/, /œ/ and / \tilde{e} /, are merged with / ω / and / \tilde{e} / respectively in CID. Occurrences of /o/, /œ/ and / \tilde{e} /, are merged with / ω /, / ∂ / and / \tilde{e} / respectively in CID. Convtel, Journ. and PFC. *Consonant mergers*: No data is available for / η / in CID; for / η / in all corpora except in Fharvard keywords, Lexique3 and HINT-Fr; and for / η / except in Lexique3 and FrMat.

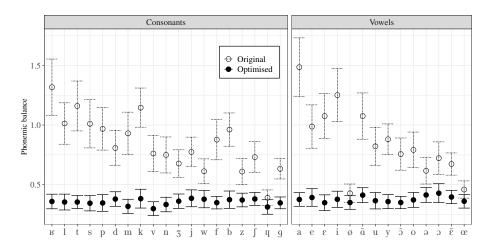


Figure 2: phonemic balance of the Fharvard corpus pre- (dashed lines) and post- (solid lines) optimisation.

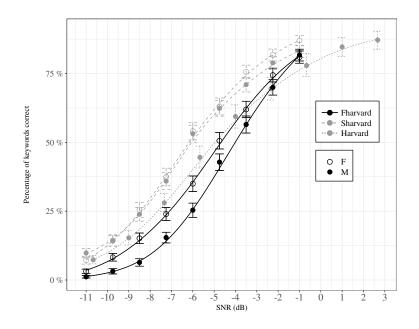


Figure 3: Speech reception thresholds with overlaid psychometric curves for the Female and Male talkers of the Fharvard corpus (solid black lines). Data for the Sharvard and Harvard corpus [4, Fig. 3] were added for comparison.