

Effect on compact-TiO2 by spray pyrolysis technique and its interface between TiO2/Si layer for tandem solar application

Methawee Nukunudompanich, Kazuma Suzuki, Kei Hasegawa, Erwann Fourmond, Alain Fave, Manabu Ihara

▶ To cite this version:

Methawee Nukunudompanich, Kazuma Suzuki, Kei Hasegawa, Erwann Fourmond, Alain Fave, et al.. Effect on compact-TiO2 by spray pyrolysis technique and its interface between TiO2/Si layer for tandem solar application. The 85th Electrochemical Society of Japan Spring Metting, Mar 2018, Tokyo, Japan. hal-02063845

HAL Id: hal-02063845 https://hal.science/hal-02063845

Submitted on 11 Mar 2019

HAL is a multi-disciplinary open access archive for the deposit and dissemination of scientific research documents, whether they are published or not. The documents may come from teaching and research institutions in France or abroad, or from public or private research centers.

L'archive ouverte pluridisciplinaire **HAL**, est destinée au dépôt et à la diffusion de documents scientifiques de niveau recherche, publiés ou non, émanant des établissements d'enseignement et de recherche français ou étrangers, des laboratoires publics ou privés.

3Q05

Effect on compact-TiO₂ by spray pyrolysis technique and its interface between perovskite/Si layer for tandem solar application

Nukunudompanich Methawee¹, Suzuki Kazuma¹, Hasegawa Kei¹, Fourmond Erwann², Fave Alain² and Ihara Manabu¹ (Tokyo Institute of Technology¹, INSA de Lyon²)

1. Introduction

Organic-inorganic hybrid halide perovskites have emerged as a promising material for photovoltaic technology, and the improved rate of the performance of the solar cells has accelerated, reaching a record value of more than 22% over the past few years (1). Here, we used a simple method of spray pyrolysis, which is low cost and effective for planar perovskite solar cells (PSCs) employing TiO₂ as electron selective layers (ESLs) (2).

However, this technique is applied at high temperature >300°C, which will influence to the performance of Si-solar cell in term of life time and decrease overall performance. The influence should be investigated.

2. Experiment

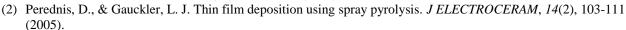
TiO₂ compact layer precursor were prepared from Titanium bis(acetylacetonate) (Tiacac) (0.15 M) in ethanol, propanol and 1-butanol for spray pyrolysis respectively. Spray pyrolysis temperature (Ts) was varied at 350, 420, 450°C, 10 min TiO₂ deposition for perovskite solar cell fabrication. After spray deposition, samples were annealed in furnace at 450°C for 1 hr. Perovskite solar cell was fabricated by using 1-step deposition method and used structures composed of ITO/compacted-TiO₂/Perovskite/Spiro-OmeTaD/Au as a planar perovskite solar cell. PCE vs Spray temperature (Ts) of Propanol as solvent

3. Results

Attempting to improve uniformity of Perovskite layer and to reduce the temperature effect of spray pyrolysis technique for Perovskite/Si tandem solar cell application, the spray temperature, post-annealing temperature and elapsed time after annealing were studied as a parameter for Perovskite/TiO₂, TiO₂ and TiO₂/Si layer. At spray temperature at 450 and 450 °C, the growth morphology of TiO₂ nano-grains showed in FESEM shows that relationship between spray temperature and solvent boiling temperature in precursor resulted in impurity level on surface effect on performance of perovskite solar cell as shown in Fig.2.

Meanwhile, it was clearly seen that roughness of TiO₂ could be adjusted by changing the conditions. However, at this high temperature, life time of Si-substrate was reduced without porous TiO₂. Here, in this research work the optimized perovskite solar cell showed PCE about 11% (J_{sc} = 16.4 mA/cm^2 , $V_{oc} = 1.08$ V and FF = 0.64) for an active area 0.54 cm² by using spray pyrolysis technique and solvent optimization as seen in Fig.3.

(1) Ahn, N., Son, D. Y., Jang, I. H., Kang, S. M., Choi, M., & Park, N. G. J. Am. Chem. Soc., 137(27), 8696-8699 (2015).



(3) Raut, N. C., Mathews, T., Chandramohan, P., Srinivasan, M. P., Dash, S., & Tyagi, A. K. Mater. Res. Bull., 46(11), 2057-2063 (2011).

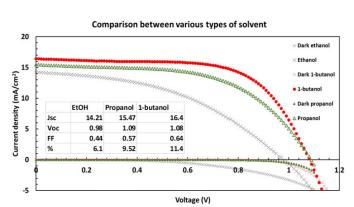


Fig.1 Comparison of J-V curve from various types of solvent.

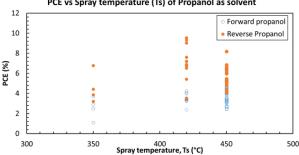
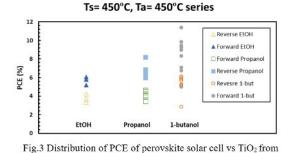


Fig.2 Distribution graph of variation of spray temperature (Ts) of TiO₂ layer prepared by using propanol as a solvent and PCE of perovskite solar cell.



various types of solvent.