







### Artificial intelligence tools in transportation

#### John Mbuli, Maroua Nouiri, Damien Trentesaux

Workshop SuferLab January 2019, LAMIH UMR CNRS 8201, Valenciennes







# Outline

- 1. Background and motivation
- 2. Artificial intelligence
- 3. Machine learning
- 4. Case studies
  - Unsupervised learning illustration
  - Supervised learning illustration
- 5. Conclusion and perspectives





surferlab@univ-valenciennes.fr www.surferlab.fr ¥





# Background and motivation

Master of system automation Université Polytechnique HAUTS-DE-FRANCE

Transportation systems are very complex (door, HVAC,
Big data context



Artificial Intelligence (AI) : is the ability of the machine to reproduce human tasks.

 $\succ$  It is based on the exploitation of the potential of the Data to :

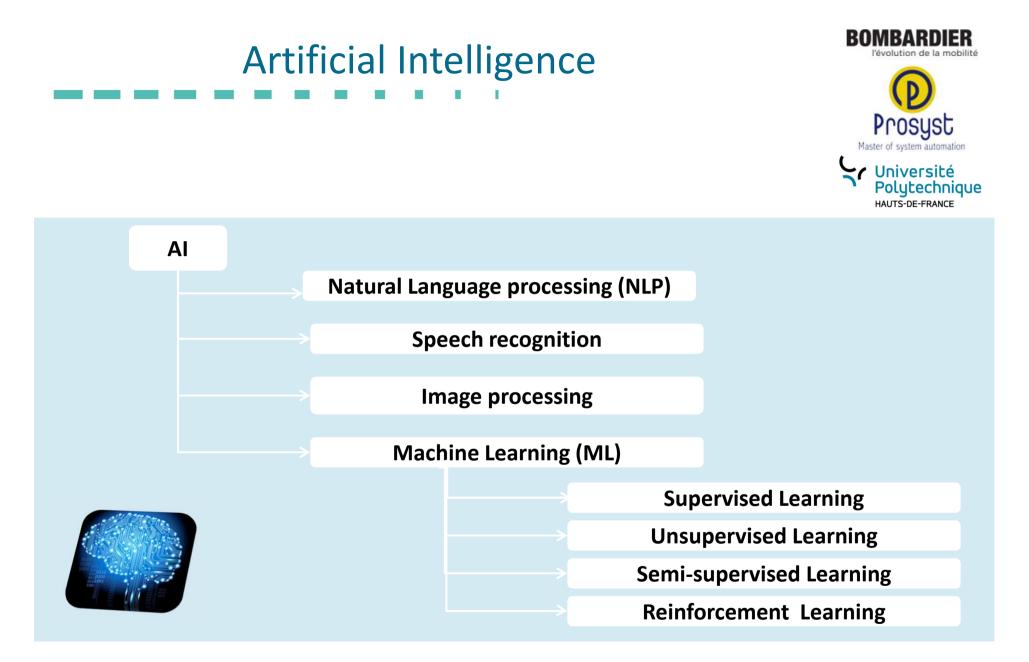
- Learn
- Adapt
- Be autonomous.













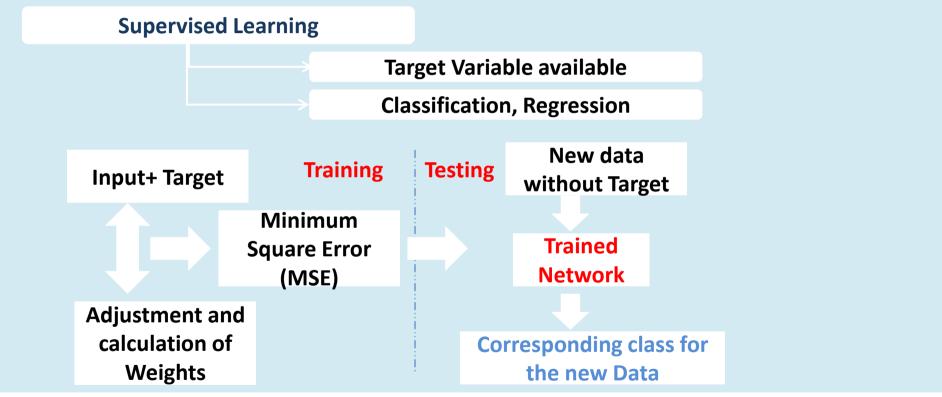
surferlab@univ-valenciennes.fr





# Machine Learning







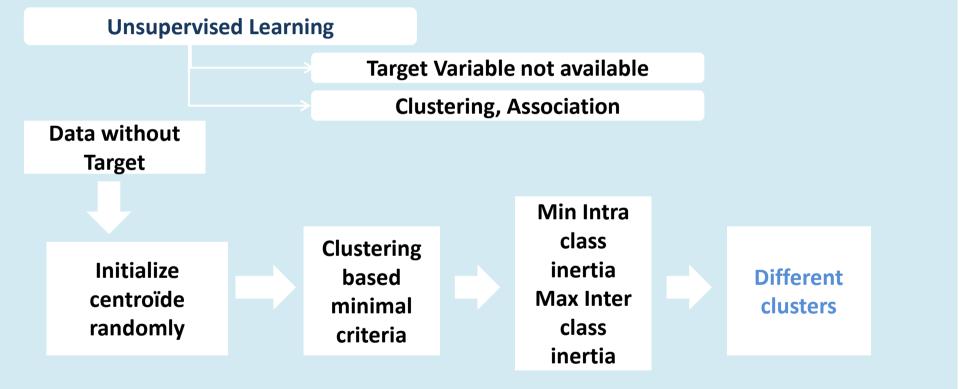
surferlab@univ-valenciennes.fr





# **Machine Learning**







surferlab@univ-valenciennes.fr www.surferlab.fr









> Creating machine learning models capable of:

- Predicting certain targeted faults in a door system (classification)
- Distinguishing different root causes for the same types of faults (clustering)







**Root cause identification model** 



- > Assumption:
  - The door event patterns (current, position, tension, etc...) from the occurrences of the same type of fault are not completely the same
- > Hypothesis:
  - The slight differences among the door event patterns when the same fault occurs might tell something on the root cause of the fault







#### **Clustering for root cause identification**

- K-means clustering should:
  - From the occurrences of the same fault, be able to distinguish the occurrences from different causes
- > Targeted fault: Obstacle detection
  - F\_Obstruc\_CS For closed cycle
  - F\_Obstruc\_OS For open cycle
- Data collection:
  - The file with event patterns is collected whenever there is a presence of the obstacle detection fault code

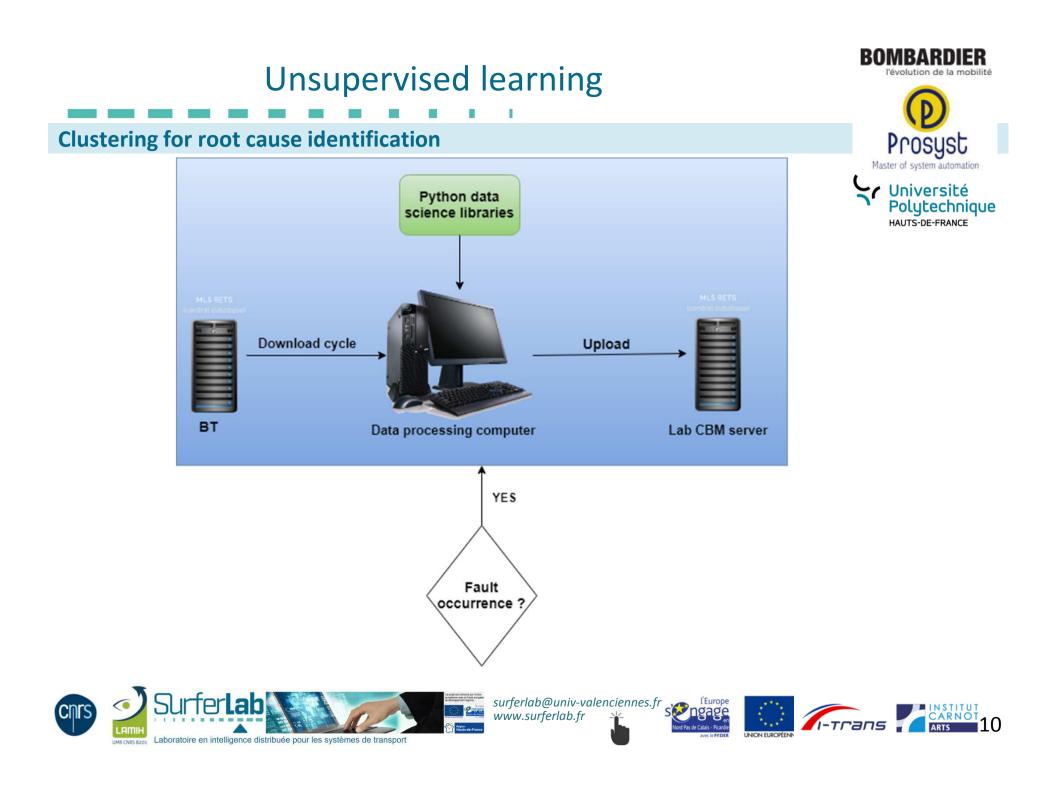












#### **Clustering for root cause identification**

Index	Courant_Valeur_DCU_	Tension_Valeur_DCU_	Position_Top_	Bp_Ext117	Bp_Int116	Cle_Ext_I11	Dever_002	ernal_digital_input	_the_LAN_control	FCC_1_122	FCC_1_127	FCC_1_132	FCC_2_123	FCC
2018-11-06-18	nan	nan	nan	0	0	0	0	1	1	1	1	0	1	1
2018-11-06-18	nan	nan	nan	0	1	0	1	1	1	1	1	0	1	1
2018-11-06-18	nan	nan	nan	0	1	0	1	1	1	1	1	0	1	1
2018-11-06-18	-0.50303	0	1	0	1	0	1	1	1	1	1	0	1	1

. . .











**Clustering for root cause identification** 



#### From the clustering results:

- o Each fault occurrence is associated with a cluster
- Once the root cause of the fault is identified, the cluster is labelled
- In the future, the root cause of the fault can be automatically identified as the occurrence will be clustered automatically,







#### **Predictive model**

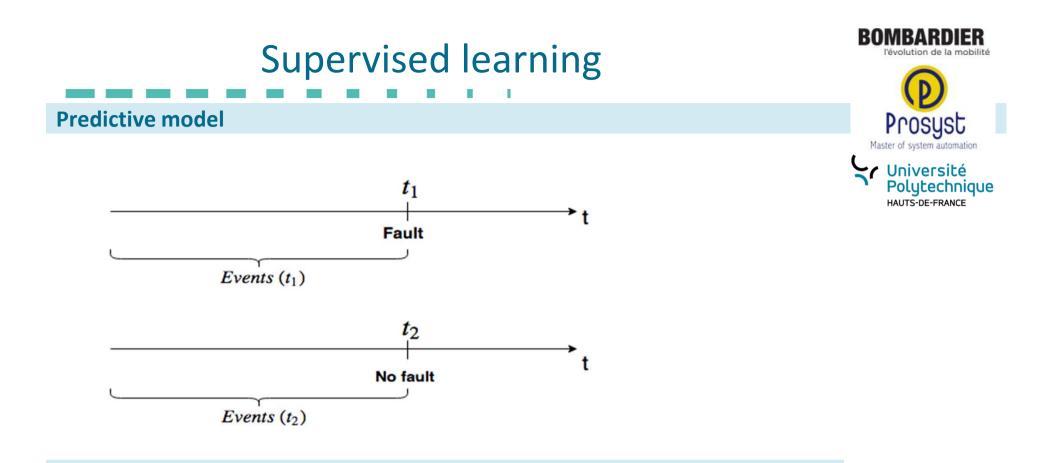


- > Assumption:
  - Door event patterns (current, position, tension, etc...) before the faults are highly different from the event patterns during healthy functioning
- > Hypothesis:
  - Before the fault happens, there will be symptoms on the event patterns some time before that fault. If these symptoms could be captured then prediction on the fault is possible









*Events*  $(t_1) \neq Events (t_2)$ 

> We need to distinguish these two events from each other – Classification problem







#### **Classification problem**

- RNN classifier should:
  - o Tell if a fault is about to happen when fed with current and historical data

#### Door faults targeted:

- Code 72 marche F\_SwitchLimit\_PMR
- Code 2 porte F\_Limit\_DC\_Fail
- Collected data:
  - 15 cycles of event patterns are collected before the occurrences of the targeted faults
  - o 15 cycles of event patterns are collected during normal/healthy functioning











**Classification problem - CBM server** 

- The CBM server used to store the collected data has a classification database with three tables:
  - Table 1 -> Corresponds to the data mined before Code 72 marche
    F\_SwitchLimit\_PMR faults
  - Table 2 -> Corresponds to the data mined before Code 2 porte -F\_Limit\_DC\_Fail
  - Table 3 -> corresponds to the data which is mined during normal/healthy conditions (i.e. Absence of the targeted faults)

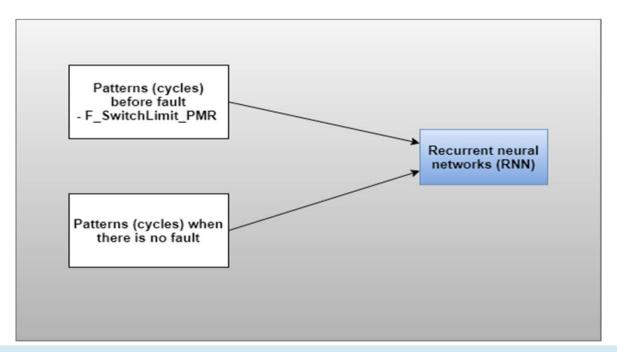








#### **Classification problem - Training phase**



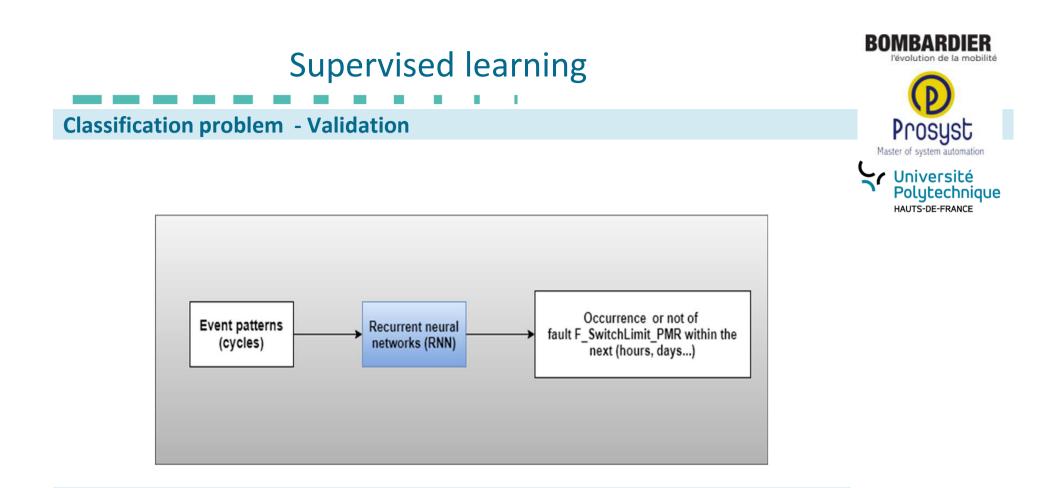












> After the model has been trained, it is fed with event patterns (preferably as they happen - real time) then the model should be able to tell if a fault will likely happen or not in the near future











#### Machining learning techniques:

- Clustering Root cause identification
- Classification Fault prediction

#### > Perspectives:

- Testing other unsupervised methods
- Parameters configuration in RNN











[1] Draa, I. C., Nouiri, M., Niar, S., & Bekrar, A. (2016). Device Context Classification for Mobile Power Consumption Reduction. In 2016 Euromicro Conference on Digital System Design (DSD) (pp. 682-685). IEEE.

[2] Grabot, B. (2018). Rule mining in maintenance: Analyzing large knowledge bases. Computers & Industrial Engineering.

[3] Mbuli, J., Trentesaux, D., Clarhaut, J., & Branger, G. (2017). Decision support in condition-based maintenance of a fleet of cyber-physical systems: a fuzzy logic approach. In 2017 Intelligent Systems Conference (IntelliSys) (pp. 82-89). IEEE.

[4] Mbuli, J., Trentesaux, D., & Dailly, T. (2018). Specifying a condition-based maintenance decision support system of a fleet of cyber-physical systems. In International Workshop on Service Orientation in Holonic and Multi-Agent Manufacturing (pp. 285-294). Springer, Cham.





