

Massive open star clusters using the VVV survey. IV. WR 62-2, a new very massive star in the core of the VVV CL041 cluster

A.-N. Chené, S. Ramírez Alegría, J. Borissova, E. O'leary, F. Martins, A. Hervé, M. Kuhn, R. Kurtev, P. Consuelo Amigo Fuentes, C. Bonatto, et al.

▶ To cite this version:

A.-N. Chené, S. Ramírez Alegría, J. Borissova, E. O'leary, F. Martins, et al.. Massive open star clusters using the VVV survey. IV. WR 62-2, a new very massive star in the core of the VVV CL041 cluster. Astronomy & Astrophysics - A&A, 2015, 584, pp.A31. 10.1051/0004-6361/201525958 . hal-01992974

HAL Id: hal-01992974 https://hal.science/hal-01992974v1

Submitted on 24 Jan 2019 $\,$

HAL is a multi-disciplinary open access archive for the deposit and dissemination of scientific research documents, whether they are published or not. The documents may come from teaching and research institutions in France or abroad, or from public or private research centers. L'archive ouverte pluridisciplinaire **HAL**, est destinée au dépôt et à la diffusion de documents scientifiques de niveau recherche, publiés ou non, émanant des établissements d'enseignement et de recherche français ou étrangers, des laboratoires publics ou privés. A&A 584, A31 (2015) DOI: 10.1051/0004-6361/201525958 © ESO 2015



Massive open star clusters using the VVV survey *,**

IV. WR 62-2, a new very massive star in the core of the VVV CL041 cluster

A.-N. Chené¹, S. Ramírez Alegría^{2,3}, J. Borissova^{2,3}, E. O'Leary¹, F. Martins⁴, A. Hervé^{5,4}, M. Kuhn^{2,3}, R. Kurtev^{2,3}, P. Consuelo Amigo Fuentes^{3,2}, C. Bonatto⁶, and D. Minniti^{3,7,8,9}

- ¹ Gemini Observatory, Northern Operations Center, 670 North A'ohoku Place, Hilo, HI 96720, USA e-mail: andrenicolas.chene@gmail.com
- ² Instituto de Física y Astronomía, Facultad de Ciencias, Universidad de Valparaíso, Av. Gran Bretaña 1111, Playa Ancha, Casilla 5030, Valparaíso, Chile
- ³ Millennium Institute of Astrophysics, MAS, Chile
- ⁴ LUPM-UMR 5299, CNRS & Université Montpellier, Place Eugène Bataillon, 34095 Montpellier Cedex 05, France
- ⁵ Astronomical Institute of the ASCR, Fričova 298, 251 65 Ondřejov, Czech Republic
- ⁶ Universidade Federal do Rio Grande do Sul, Departamento de Astronomia CP 15051, RS, 91501-970 Porto Alegre, Brazil
- ⁷ Pontificia Universidad Católica de Chile, Facultad de Física, Departamento de Astronomía y Astrofísica,
- Av. Vicuña Mackenna 4860, 782-0436 Macul, Santiago,
- ⁸ Vatican Observatory, V00120 Vatican City State
- ⁹ Departamento de Ciencias Fisicas, Universidad Andres Bello, Republica 220, Santiago, Chile

Received 24 February 2015 / Accepted 25 September 2015

ABSTRACT

Context. The ESO Public Survey VISTA Variables in the Vía Láctea (VVV) provides deep multi-epoch infrared observations for an unprecedented 562 sq. deg of the Galactic bulge and adjacent regions of the disk. Nearly 150 new open clusters and cluster candidates have been discovered in this survey.

Aims. We present the fourth article in a series of papers focussed on young and massive clusters discovered in the VVV survey. This article is dedicated to the cluster VVV CL041, which contains a new very massive star candidate, WR 62-2.

Methods. Following the methodology presented in the first paper of the series, wide-field, deep JHK_s VVV observations, combined with new infrared spectroscopy, are employed to constrain fundamental parameters (distance, reddening, mass, age) of VVV CL041. *Results.* We confirm that the cluster VVV CL041 is a young (less than 4 Myr) and massive $(3 \pm 2 \times 10^3 M_{\odot})$ cluster, and not a simple asterism. It is located at a distance of 4.2 ± 0.9 kpc, and its reddening is $A_V = 8.0 \pm 0.2$ mag, which is slightly lower than the average for the young clusters towards the centre of the Galaxy. Spectral analysis shows that the most luminous star of the cluster, of the WN8h spectral type, is a candidate to have an initial mass larger than 100 M_{\odot} .

Key words. open clusters and associations: individual: VVV CL041 - stars: massive - stars: Wolf-Rayet - infrared: stars - surveys

1. Introduction

Very massive stars (VMS) have masses in the range $\sim 100-300 M_{\odot}$ (Vink & Gräfener 2012; Vink et al. 2013; Vink 2015). As they start burning hydrogen on the zero age main sequence (ZAMS), their high luminosity brings them close to the Eddington limit. They therefore drive a hot and dense stellar wind and adopt a WNh, that is to say, H-rich Wolf-Rayet (WR) star, spectral type (Martins et al. 2008; Vink 2015). VMS are good candidates for the reionization of the Universe, as their formation seems to be favourable at low metallicity (Abel et al. 2002).

The current generation of VMS are usually found in and around young massive clusters. The most massive VMS stars are

associated with the Arches (Cotera et al. 1996; Figer et al. 1999; 2002; Martins et al. 2008), R 136 (Schnurr et al. 2009; Crowther et al. 2010), NGC 3603 (Crowther & Dessart 1998; Schnurr et al. 2004), and Westerlund 2 (Rauw et al. 2004; Bonanos et al. 2004) clusters. These VMS dominate dynamic, ionization, and chemical evolution of galaxies throughout their high luminosity and strong stellar wind. There are also half a dozen H-rich WN stars with luminosity greater than $2.0 \times 10^6 L_{\odot}$ (Hamann et al. 2006) that are good VMS candidates.

This work presents the discovery of a new WR star, WR 62-2, which is also a new VMS candidate found in the core of the young open cluster VVV CL041. This cluster is one of the ~735 clusters discovered in the Galactic disk and bulge area (Borissova et al. 2011; 2014; Solin et al. 2014; Barbá et al. 2015) covered by the near-infrared (NIR) VISTA Variables in the Vía Láctea (VVV) survey (Minniti et al. 2010; Saito et al. 2012; Hempel et al. 2014), one of six European Southern Observatory (ESO) Public Surveys carried out with the new 4 m Visible and Infrared Survey Telescope for Astronomy (VISTA).

We present the observational data in Sect. 2, determine the VVV CL041 cluster fundamental parameters in Sect. 3, describe

^{*} Based on observations taken within the ESO VISTA Public Survey VVV, Programme ID 179.B-2002, and on observations with VLT/ISAAC at ESO (programme 087.D.0341A) and Flamingos-2 at Gemini (programme GS-2014A-Q-72).

^{**} The photometric catalogue is only available at the CDS via anonymous ftp to cdsarc.u-strasbg.fr (130.79.128.5) or via http://cdsarc.u-strasbg.fr/viz-bin/qcat?J/A+A/584/A31

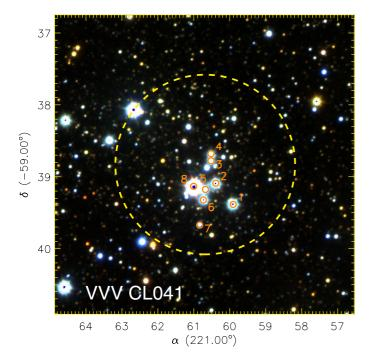


Fig. 1. JHK_s false-colour images of VVV CL041. Stars labelled with red circles were observed using NIR spectrographs. Yellow dashed circle indicates the angular sizes of the cluster (see Sect. 3). Coordinates are given in the J2000 system.

our spectral analysis of the cluster's most massive stars in Sect. 4, discuss the initial mass of VVV CL041 in Sect. 5, and summarize in Sect. 6.

2. Observations

2.1. Photometry

The photometric data we used are part of the ESO Public Survey VVV, which observes with the VISTA InfraRed CAMera (VIRCAM) at the VISTA 4 m telescope at Paranal Observatory (Emerson & Sutherland 2010) and reduced at CASU¹ using the VIRCAM pipeline v1.1 (Irwin et al. 2004). For a detailed description of the observing strategy, see Minniti et al. (2010). A JHK_s false-colour image of the cluster is shown in Fig. 1. Stellar photometry was performed by employing the VVV-SkZ_pipeline's (Mauro et al. 2012) automated software based on ALLFRAME (Stetson 1994), optimized for VISTA pointspread-function photometry, similar to Paper I. Extensive details about the many steps required to obtain photometric measurements are described in Sect. 2.2 of Moni-Bidin et al. (2011). 2MASS photometry was used for absolute flux calibration in the J, H, and K_s-bands, using stars with 12.5 < J < 14.5 mag, 11.5 < H < 13 mag, and $11 < K_s < 12.5 \text{ mag}$. For stars brighter than $K_s = 9.0$ mag, we simply adopted the 2MASS magnitudes. To calculate the completeness of our catalogue, we created luminosity functions for the clusters in bins of $0.5 K_s$ -band magnitudes. For each magnitude bin, we added artificial stars to each individual frame within certain magnitude ranges. The relevant completeness fraction was calculated by recording the recovered fraction of artificial stars per unit input magnitude. We performed stellar detection with DAOphot, following a similar approach as in the VVV-SkZ_pipeline. Statistical field-star decontamination was performed as described in Paper I via the algorithm of Bonatto & Bica (2010). The internal photometric uncertainty in our calibration on our scale reaches $\sigma = 0.05$ mag for the brightest (J = 9.0 mag and/or $K_s = 9.0$ mag) and the faintest (J = 20.0 mag and/or $K_s = 18.0$ mag) stars, and reaches $\sigma = 0.01$ mag for stars with intermediate brightness.

2.2. Spectroscopy

We collected spectra of the brightest stars within the cluster's radius using the InfraRed Spectrometer and Array Camera (ISAAC) at the Very Large Telescope at Paranal (ESO), and Flamingos-2 (F2) at the Gemini Observatory. These stars are marked with orange circles in Fig. 1. The resolution power is between 3000 and 4000. The F2 wavelength range covers the J and K-band, while the ISAAC spectrum only covers the K-band. For optimal subtraction of the atmospheric OH emission lines, we used nodding along the slit in an ABBA pattern, meaning that the star was observed before (A) and after (B) a first nod along the slit, then at position B a second time, before returning to position A for a final exposure. The average signal-to-noise ratio (S/N) per pixel ranges from 50 to 150. Bright stars of spectral type B8 to A2 were observed as a measure of the atmospheric absorption and selected to share the same airmass as the targeted cluster stars during the middle of their observation. All reduction steps were executed with standard IRAF² procedures. We extracted the F2 spectra via the Gemini IRAF package.

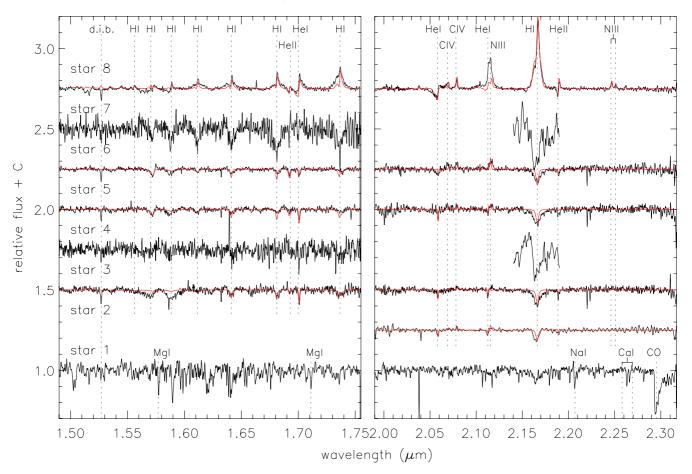
3. The VVV CL041 cluster and its stellar content

3.1. Cluster size and profile

To determine the fundamental parameters of VVV CL041, we follow the method described in Sect. 3 of Paper II. First, we obtain the cluster angular size from the radial density profile (RDP) based on our stellar catalogue. To increase the contrast between the density of the cluster and the background level, we exclude the stars with a $(J - K_s)$ colour lower than 1.2 from the catalogue, as they are more likely to be field stars. The result is presented in Fig. 3. The darker horizontal band marks the background level with its uncertainty. To better guide the determination of the cluster's angular size, we fit a two-parameter King profile adapted to star counts (as in King 1966, but using stars count instead of surface brightness). The fit, obtained using a weighted least-squares method, and its uncertainty, are plotted in lighter grey. The radius of the cluster, as given by the King profile, is 0.75 arcmin, and corresponds as well to where the RDP meets the level of the field stars. Since thecentral region of the cluster is occupied by bright stars, which are saturated in the VISTA images, many fainter stars are absent from the catalogue within the cluster. Therefore, the RDP has a large uncertainty in the star counts. We tried to determine the central coordinates of VVV CL041 by iteratively calculating the RDP at different centroid coordinates. However, we obtained very similar profiles at centroid coordinates within a radius of 0.25 arcmin, and could not improve the accuracy on the coordinates determined by Borissova et al. 2011. Fortunately, our result on the angular size of VVV CL041 varies mildly as a function of the central coordinates.

http://casu.ast.cam.ac.uk/

² IRAF is distributed by the National Optical Astronomy Observatories (NOAO), which is operated by the Association of Universities for Research in Astronomy, Inc. (AURA) under cooperative agreement with the US National Science Foundation (NSF).



A.-N. Chené et al.: A very massive star candidate in the VVV CL041 cluster

Fig. 2. Stellar spectra within the VVV CL041 cluster. Hydrogen and helium recombination lines, as well as CIV, NaI and CO lines, are indicated with vertical dotted lines. Star 2 was observed only in the *K*-band at the VLT. The S/N of stars 3 and 7 spectra were very low and we only plot a smoothed spectrum around the Br γ line.

ID	RA (J2000)	Dec (J2000)	J* (mag)	H* (mag)	$K_{\rm s}^{*}$ (mag)	Sp. Typ.	$\frac{E(J-K_{\rm s})}{({\rm mag})}$	$\frac{E(H-K_{\rm s})}{(\rm mag)}$	$A_{K_{\rm s}}$ (mag)	d (kpc)
1^{\dagger}	14:46:23.78	-59:23:37.89	10.17 [‡]	9.05 [‡]	8.77 [‡]	K3III	0.74	0.27	0.45	0.06
2	14:46:24.94	-59:23:27.27	10.29‡	9.32‡	8.95 [‡]	O7V/III	1.55	0.47	0.93	2.91
3	14:46:25.25	-59:23:12.45	11.40	10.41	9.99	O7V/III	1.62	0.52	0.97	4.61
4	14:46:25.25	-59:23:16.04	11.78	10.80	10.41	В				
5	14:46:25.63	-59:23:30.37	11.18	10.20	9.86	O6-7V/III	1.53	0.44	0.92	4.88
6	14:46:25.77	-59:23:35.66	10.62	9.73	9.27	O4-5V/III	1.56	0.56	0.94	4.23
7	14:46:26.01	-59:23:48.28	13.21	12.39	11.96	В				
8+	14:46:26.41	-59:23:28.83	8.41 [‡]	7.42‡	6.87^{\ddagger}	WN8-9h				

Table 1. Parameters of spectroscopic targets.

Notes. Columns include the name of the star, its position (RA and Dec), *J*, *H*, and K_s photometry (in mag), spectral type, $E(J - K_s)$ and $E(H - K_s)$ colour excesses (in mag), extinction (A_{K_s}) , and distance (*d*), respectively. The final column provides our diagnostic with regards to cluster membership (or otherwise). ^(*) Typical error is 0.01 mag. ^(†) Star 1 is likely a foreground star and not a member of the cluster. ^(‡) Magnitudes adopted from 2MASS. ⁽⁺⁾ Also named WR 62-2.

3.2. Spectral classification and cluster membership

We observed the spectrum of a total of eight stars within the angular radius of VVV CL041. The spectra are presented in Fig. 2 and the estimated spectral types and luminosity class of all spectral targets are listed in Table 1.

The spectrum of star 1 shows features characteristic of a late-type star. To classify this star, we used the NASA Infrared Telescope Facility (IRTF) spectral library (Rayner et al. 2009). Its 12 CO (6, 3), (2, 0), and (3, 1) bands are clear, and similar in depth to those of K3 III stars (for example, the K3 III HD 178208

and HD 221246 or K3.5 III HD 114960). The profile of the MgI 1.577 and $1.711 \,\mu$ m lines of star 1 also corresponds to what is found in early K-giants. We therefore classify star 1 as K3 III. Star 1 is the only one of the eight observed stars that does not show the diffuse interstellar band at $1.527 \,\mu$ m observed in the spectra of stars in the Galactic centre (Geballe et al. 2011). Therefore it is probably a foreground cool star and not a member of the VVV CL041 cluster.

The spectroscopic classification of the seven other stars relied on comparison with catalogues of infrared spectra of

Table 2. Stellar parameters derived from CMFGEN models.

ID	Sp. Typ.	$\log L/L_{\odot}$	T _{eff} (kK)	$\log g \\ {\rm cm \ s^{-2}}$	v_{∞} (km s ⁻¹)	$\log \dot{M} \ M_{\odot} \ { m yr}^{-1}$	He/H	C/H [10 ⁻⁴]	N/H [10 ⁻⁴]	O/H [10 ⁻⁴]
2	O7V/III	5.75	40	3.9	2000	-6.35	0.1	0.8	1.4	8.5
3	O7V/III	5.35	40	3.9	2000	-6.69	-	0.8	4.0	8.57
5	O6-7V/III	5.38	40	3.9	2000	-7.30	-	4.0	1.20	8.67
6	O4-5V/III	5.70	42.5	3.9	2000	-7.30	-	4.0	4.5	8.67
8^{+}	WN8-9h	6.37	34	_	1000	-5.00	0.1	0.8	9.0	_

Notes. Columns include the name of the star, its luminosity, temperature, gravity, terminal velocity, mass loss and He, C, N, and O abundances. The β value for the wind velocity law was fixed to 1 and filling factor *f* to 0.1. ⁽⁺⁾ Also named WR 62-2.

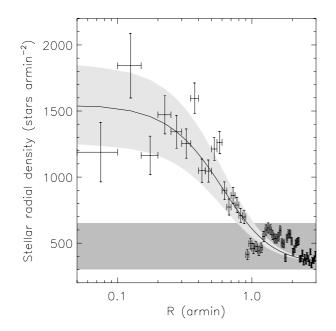


Fig. 3. Radial density profile of VVV CL041. The darker horizontal band represents the background level (the width is determined by the uncertainty on the value) and King profiles are given with uncertainties in light grey.

massive stars. For O stars, the compilation of Hanson et al. (1996, 2005) was used. For the most evolved object of the sample (star 8), the catalogues of Morris et al. (1996); Figer et al. (1997) contained the reference spectra.

Star 4 and 7 have a poor signal-to-noise ratio and show only hydrogen Brackett absorption lines. Since their *K*-band magnitudes are significantly larger than those of the other stars, they are likely B-type stars. A better classification is not possible given the data.

Stars 2, 3, 5, and 6 show features typical of O-type stars. He II lines are clearly detected $(1.693 \,\mu\text{m} \text{ and } 2.189 \,\mu\text{m})$. This indicates a spectral type earlier than O9.5. For stars 2, 3, and 5, the presence of an absorption component (due to He I) in the line complex between $2.112 \,\mu\text{m}$ and $2.115 \,\mu\text{m}$ (made of He I, C III, N III and O III) excludes spectral types earlier than O5. The morphology of Br γ argues against a supergiant luminosity class, since the line is seen as a relatively broad absorption feature. In early normal supergiants (i.e. excluding LBV and Of stars), Br γ is in emission, while in late-type supergiants it shows a narrow absorption profile next to which He I 2.161 is clearly seen. This is not the case for stars 2, 3, 5, and 6, which are thus dwarfs or giants with spectral type O5.5 to O9 (star 2, 3, 5) or earlier (star 6). The spectral classification can be refined for each O-type star as follows:

- star 2: He II 2.189 is weak compared to Br γ . In addition, the C IV features between 2.07 and 2.08 μ m display a weak emission. These kinds of characteristics are best seen in O7 dwarfs or giants. C IV lines are not seen in later spectral types while He II 2.189 and the C IV lines are stronger in O5-O6 stars. We thus assign a spectral O7V/III to star 2.
- star 3: the same spectroscopic characteristics as star 2 are observed. He II 1.693 is present in the *H*-band spectrum, with a weaker intensity than Br 11 and He I 1.700. This is also consistent with a classification as O7V/III.
- star 5: the spectrum is similar to that of stars 2 and 3 with the exception that the He II and C IV lines are slightly stronger. The 2.11 line complex still shows an absorption component. Thus, a spectral type O6-7V/III is preferred.
- star 6: there is no absorption component at 2.11 µm. The C IV lines are stronger than in stars 2, 3, and 5. He II 1.693 is as strong as He I 1.700. This is typical of early O stars (see Fig. 2 of Hanson et al. 2005). Consequently, we attribute a spectral type O4-5V/III to star 6.

Star 8 is the brightest of the cluster's members. Its spectrum shows strong emission lines in the Brackett series. C IV and N III lines are clearly detected (especially the N III doublet around $2.24 \,\mu$ m). Strong emission lines are typical of Wolf-Rayet stars. The presence of Brackett lines indicates that hydrogen is still present in large amounts. He II lines are visible but rather weak compared to Br γ . This is typical of late-type WN stars (see Figs. 2 and 3 of Figer et al. 1997). Carbon lines are narrow and weak, confirming that it is not a WC. We thus assign a spectral type WN8-9h to star 8.

3.3. Distance and total mass

Combining the spectroscopic classification and the IR photometry, we can directly evaluate the cluster's extinction, distance, and applicable reddening law. Intrinsic *JHK*_s colours and absolute magnitudes were adopted from the work of Martins et al. 2006 for O stars. Given the uncertainty in the luminosity class, we used the averaged value of Mk between dwarfs and giants. Dust extinction at K_s was evaluated using $A_{K_s} = C1 \times E(J - K_s)$, where C1 = 0.6. As a result of the relatively low extinction, the obtained results are independent of the actual uncertainty in the adopted coefficient C1. This coefficient may range from 0.66 to 0.42 (e.g. Messineo et al. 2005 and Wright et al. 2015). The distance moduli follow: $\mu_0 = K_s - M_{K_s} - A_{K_s}$. The standard deviation and standard error were computed. Using stars 2, 3, 5, and 6, we obtain average values of $A_{K_s} = 0.94 \pm 0.02$ mag $(A_V = 8.0 \pm 0.2$ mag) and a distance $d = 4.2 \pm 0.9$ kpc. The ratio

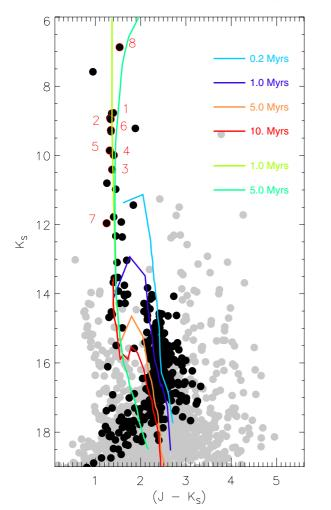


Fig. 4. $(J - K_s)$ vs. K_s colour magnitude diagram for VVV CL041. Spectroscopic targets are labelled with red circles. The PMS isochrones (Seiss et al. 2000) are shown in light blue (0.2 Myr), dark blue (1.0 Myr), orange (5.0 Myr), and red (10 Myr), while the two upper and lower limits of fitted MS isochrones (Ekström et al. 2012) are shown in light and dark green.

 $E(J - H)/E(H - K_s) = 2.17 \pm 0.30$ is in good agreement with the values for the inner Galaxy listed in Table 1 of Straižys & Lazauskaitè (2008).

To estimate the age of VVV CL041, we fit the observed colour-magnitude diagrams (see Fig. 4) with the non-rotating Geneva isochrones (Ekström et al. 2012), combined with premain sequence (PMS) isochrones (Seiss et al. 2000). A solar metallicity is assumed. The PMS isochrones suggest an age lower than 5 Myr and closer to 1 Myr. The most massive stars suggest an age between 1 and 5 Myr. The absence of evolved massive stars (WN and WC stars, red supergiants) is consistent with a relatively young age.

To estimate the total mass of VVV CL041, we integrate a Kroupa Initial mass function (IMF) to the cluster present mass function. To obtain the mass function, we project every star from the cluster's decontaminated CMD, following the reddening vector (defined by the Rieke et al. 1989) extinction law with R = 3.09), to a theoretical main sequence located at $d = 4.2 \pm 0.9$ kpc. This main sequence is defined by the magnitudes and colours from Martins et al. (2005) and Cox (2000), and is expressed analytically through two lines, one from O5 V to A0 V and the second from A0 V to M0 V. This K_s magnitude bins in the histogram

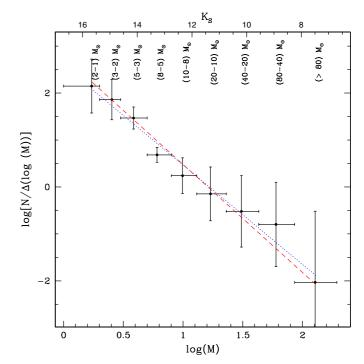


Fig. 5. Present day mass function of VVV CL041. The least-squares fitted slope is shown as a red dashed line.

are converted to mass bins with the values given by Cox (2000), finally obtaining the mass function. For magnitudes that were in between values from the catalogue, we interpolated between the two closest values. There seems to be a small deficit of stars with masses between 4 and $10.5 M_{\odot}$, however, our photometric catalogue may not be complete in these mass bins, since the cluster has many saturated stars. The photometry of the saturated stars themselves is recuperated from the 2MASS catalogue, but it is still impossible to detect any fainter source within their seeing patch. Nevertheless, this would have little effect on the determination of the mass function slope, therefore, on the total estimated current mass.

We integrate the mass function, shown in Fig. 5, in the range 0.10 to 63 M_{\odot} (equivalent to $\log(M) = -1.0$ dex to 1.8 dex), estimating an observed mass of $3.1 \times 10^3 M_{\odot}$. The formal statistical error on this measurement is $0.6 \times 10^3 M_{\odot}$. This statistical error considers the uncertainties associated with the IMF fitting and distance estimate³, but it does not take into account the errors from other systematic effects, such as uncertainty in membership or effects of binary. Since this kind of approach is rarely more accurate than a factor 2 (e.g. Fig. 4 in Kuhn et al. 2015), we adopt a total estimate mass of $(3 \pm 2) \times 10^3 M_{\odot}$.

Spectroscopic analysis of the cluster's most massive stars

We used the code CMFGEN (Hillier & Miller 1998) to perform a spectroscopic analysis and determine the main stellar parameters of the O and WNh stars. The code CMFGEN computes non-LTE models including winds and line blanketing. A detailed description of the code is presented in Hillier & Miller (1998). We used the ionization balance method to constrain the

³ The average uncertainty was estimated using the Java applet available in http://www.slac.stanford.edu/~barlow/statistics. html (Barlow 2004).

effective temperature, relying on He II 1.693μ m, He I 1.700μ m, and He II 2.189μ m lines. The He I 2.112μ m and He I 2.161μ m lines were used as secondary indicators. Surface gravity was adopted according to the spectral type. When possible, mass loss rate was constrained from the strength of emission lines. Surface abundances of He, C, N, and O could be obtained for a few targets.

For stars 2, 3, 5, and 6, we found that effective temperatures in the range 40 000 to 42 500 K (uncertainty ~2000 K) provided a good fit to the He I and He II lines. The surface gravity (log g) was adopted from the calibration of Martins et al. (2005) for O4 to O7 dwarfs/giants. We found Br γ to be somewhat broader than predicted by our models with this log g for reasons that are not presently clear. This difference may be due to uncertainties in the telluric correction process, or to unconstrained properties of the stellar wind (such as mass loss rate and terminal velocity) also affecting the line strength/shape. We studied the CNO abundances using the C III features between 2.06 and 2.08 μ m and the 2.11 μ m line complex. Some of our results give abundances that are non-solar. Considering the low S/N of our data, however, we prefer to wait for spectra of better quality before discussing CNO abundances of the O stars.

For star 8, we found that $T_{\rm eff} = 34\,000\,\rm K$ provided the best fit (with an uncertainty of about 2000 K). This translates into a luminosity equal to $10^{6.37 \pm 0.20} L_{\odot}$. Surface gravity is usually determined from the wings of hydrogen lines. In the case of star 8, emission due to the strong stellar wind completely blurs the photospheric signature of gravity. Hence, we simply adopted $\log g = 3.5$ as typical of this type of star (see e.g. Martins et al. 2008). Using the hydrogen emission lines, we constrained the mass loss rate to be of the order $1.5 \times 10^{-5} M_{\odot}/\text{yr}$. This assumes a terminal velocity of 1400 km s⁻¹ and a volume filling factor of 0.1 to account for clumping. The carbon and nitrogen surface abundance were determined from C IV $2.070-2.080-2.084 \mu m$ and NIII 2.246–2.251 μ m. The absence of prominent carbon lines placed an upper limit on C/H of 1.0×10^{-4} . The N III lines were best fitted with N/H = $8 \pm 2 \times 10^{-4}$. The high value of N/C indicates that the star is evolved and shows the products of CNO burning at its surface. Indeed, for non-enriched O dwarves, N/H takes solar values (Martins et al. 2015), that is to say, 0.24 (Grevesse et al. 2010). For O supergiants, N/C = 1-10, and for WNh, N/C = 3-100 (Martins et al. 2008). At the same time, the relative strength of Br γ and He I 2.161 μ m did not indicate a He/H ration higher than 0.1, showing that star 8 is still in the early phase of its evolution. The surface abundances are very similar to all late-type WNh stars analysed so far (Martins et al. 2008; Crowther et al. 2010; Bestenlehner et al. 2013). The resulting fit over our F2 observations is plotted in Fig. 2.

Our results are summarized in Table 2 and Fig. 6. In the latter, we compare our data points with various models of evolutionaty tracks and isochrones. In the top panel, we use the tracks from Ekström et al. (2012). However, we preferred not to use these tracks with rotation, since they do not seem to reproduce the properties of Galactic massive stars (e.g. Leitherer et al. 2014; Martins & Palacios 2013). In the bottom panel, we use the tracks from Chieffi & Limongi (2013) and show both models with and without rotation. The results do not depend significantly on the rotation or on the choice of the model. They are compatible with a young cluster with an age lower than 4 Myr. We do not plot the supergiant parts of the tracks for stars below 80 M_{\odot} , since the stellar properties of the O stars better correspond to a III to V luminosity class. Their initial masses are between 25 and 80 M_{\odot} (when considering error bars). Star 8, the most luminous star, is likely a VMS still burning hydrogen in

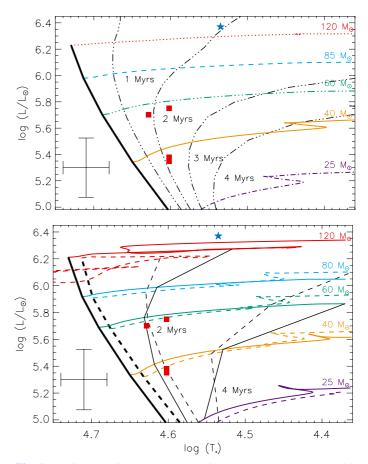


Fig. 6. HR diagram with O stars shown with squares and WNh stars with a star. Both the evolutionary tracks (in colour) and the isochrones (in black) are overplotted. The ZAMS is plotted with a thicker line. In the *top panel*, the tracks are taken from the models of Ekström et al. (2012) without rotation. In the *bottom panel*, both the models with (dashed lines) and without (solid lines) rotation from Chieffi & Limongi (2013) are plotted. The error bar in log(T_*) and log(L/L_{\odot}) is shown on the bottom left. Our determined cluster age and stars properties are not significantly affected by the choice of rotation speed or model.

its core. Its initial mass is higher than 80 M_{\odot} (and likely above 100 M_{\odot}). Of course, if Star 8 is a binary system, each component would have masses lower than 100 M_{\odot} , possible around 70–80 M_{\odot} . All stars are consistent with a burst of star formation 1 to 4 Myr ago, making VVV CL041 one of the youngest known massive clusters. This cluster appears to be an object very similar to the Arches cluster in the Galactic centre, albeit with a lower mass and thus a smaller number of massive stars. The population of both clusters is made of O stars on the main sequence as well as massive and luminous objects that look like WR stars, but are still in the core hydrogen burning phase (see Martins et al. 2008).

5. The initial mass of VVV CL041

VVV CL41 is less massive that the massive clusters usually associated with VMS. To study whether a moderately massive cluster can producestars more massive than $80 M_{\odot}$, we simulated the mass function of 1000 clusters using *Mcluster* (Küpper et al. 2011). We generated unevolved clusters, populated to a given total cluster mass limit with stars randomly picked from customized mass function. We explored two different models, leading to two different formation and evolution scenarios for VVV CL041.




Fig. 7. Three-colour K_s (blue), GLIMPSE $8 \mu m$ (green), and MIPS $24 \mu m$ (red) images of the region around VVV CL041. Blue lines are showing the 90, 170, and 250 MJy/sr contours in the MIPS image. The cluster is indicated with a yellow dashed circle.

For our first set of simulations, we used the default parameters for *Mcluster*. We assume a half-mass radius of 0.8 pc, a Plummer density distribution, and an upper stellar mass limit of 100 M_{\odot} for VVV CL041-8 (WR 62-2). We also assume that the cluster is located in a Milky-Way tidal field with LSR values, that none of the star members are binaries, and that a canonical Kroupa IMF (Kroupa 2001) can be used. The simulations show that in 35.5% of the cases, the clusters with the mass of VVV CL041 can form one star more massive than 80 M_{\odot} . Also, in 7.5% of the cases, the clusters can form two or three stars more massive than this limit.

On the second set of simulations, we modified Kroupa's IMF with an optimal sampling for our population synthesis, that is to say, following the (*the most massive star*)/(*cluster total mass*) relation of Weidner & Kroupa (2006). For all simulations, the clusters fail to form any star more massive than 60 M_{\odot} . This is to be expected when the optimal sampling constraint is imposed to the IMF, since the 3rd-order polynomial fit presented by Weidner et al. 2013 indicates that the most massive star to be formed in a cluster as massive as VVV CL041 cannot exceed $44 \pm 18 M_{\odot}$. VVV CL041 is very young (less than 4 Myr old), but the question is whether it had already time to lose mass after it was formed.

Interestingly, mid-infrared (MIR) imaging shows that the cluster contains a small amount of dust (see the $24 \,\mu m$ image shown in red in Fig. 7). The dynamic of the interstellar medium in this region seems complex, but it could not be excluded that the massive stars from the clusters have carved a hole in the dust with their strong stellar winds. There is an $8\,\mu m$ emission (usually associated with PAH molecules), which seems to run across the cluster as if it was an outflow coming from the massive stars in the core (see the green image in Fig. 7). On the other hand, it remains to be checked whether that structure is associated with the cluster. This could be accomplished with spectroscopy via investigating whether the MIR bands vary with the distance from the cluster, which would indicate that the gas is affected by stellar radiation. Until these observations are obtained, it cannot be excluded that VVV CL041 is simply located in hole in the interstellar medium. The reddening determine for VVV CL041 is relatively low compared to the other massive clusters towards the Galactic centre.

Our estimated lower mass limit for VVV CL041 is not strongly affected by the completeness of our photometric catalogue (see Sect. 3.3). Therefore, assuming Weidner & Kroupa (2006) relation, if VVV CL041-8 (WR 62-2) has a mass of 80 M_{\odot} , its cluster has already lost a minimum of about 2.5 × 10⁴ M_{\odot} .

Therefore, we conclude that depending on whether the *(the most massive star)/(cluster total mass)* relation from Weidner & Kroupa (2006) applies or not, VVV CL041 is either a moderately massive cluster, which could form a star as massive as VVV CL041 (WR 62-2), or it used to be at least ten times more massive, and has already had time to dissipate significantly.

6. Summary

We have presented spectroscopic data of the brightest stars in the field of view of the cluster VVV CL041. Spectral classification has shown the presence of four O stars and a WNh object. The presence of many massive stars in a fairly compact area is a good indication that VVV CL041 is a real cluster, and not a simple asterism. The colour-magnitude diagram indicates an age of $\sim 1-4$ Myr. A spectroscopic analysis of the most massive stars with atmosphere models confirms that the cluster is young, and its reddening is $A_V = 8.0 \pm 0.2$ mag. It contains very little dust and does not show sign of differential reddening. The cluster is located at a distance of 4.2 ± 0.9 kpc from us, towards the Galactic centre, and its current total mass is estimated to be $(3 \pm 2) \times 10^3 M_{\odot}$. VVV CL041 is thus a young massive cluster similar to the Arches cluster in the Galactic centre, albeit with a lower total mass. The brightest star of the cluster, object VVV CL041 - WR 62-2, is one of the most luminous stars known to date and a candidate for having an initial mass larger than 100 M_{\odot} .

Acknowledgements. Support for J.B., S.R.A., R.K., M.K., P.A., and D.M. is provided by the Ministry of Economy, Development, and Tourism's Millennium Science Initiative through grant IC120009, awarded to The Millennium Institute of Astrophysics, MAS. J.B. is supported by FONDECYT No.1120601, R.K. is supported by Fondecyt Reg. No. 1130140 and Cento de Astrofísica de Valparaíso, SRA by Fondecyt No. 3140605. P.A. acknowledges the support by ALMA-CONICYT project number No. 31110002, M.K. acknowledges the support by FONDECYT 1130196. We gratefully acknowledge use of data from the ESO Public Survey programme ID 179.B-2002 taken with the VISTA telescope, and data products from the Cambridge Astronomical Survey Unit. F.M. thanks the Agence Nationale de la Recherche for financial support (grant ANR-11-JS56-0007). A.H. is supported by the grant 14-02385S from Grantová agentura Českeé republiky.

References

Abel, T., Bryan, G. L., & Norman, M. L. 2002, Science, 295, 93

- Barbá, R. H., Roman-Lopes, A., Nilo Castellon, J. L., et al. 2015, A&A, 581, A120
- Baume, G., Vazquez, R. A., & Carraro, G. 2004, MNRAS, 355, 475
- Bestenlehner, J. M., Vink, J. S., Gräfener, G., et al. 2011, A&A., 530, L14
- Bibby, J. L., Crowther, P. A., Furness, J. P., & Clark, J. S. 2008, MNRAS, 386, L23

Bonatto, C., & Bica, E. 2010, A&A, 516, A81

- Bonanos, A. Z., Stanek, K. Z., Udalski, A., et al. 2004, ApJ, 611, L33
- Borissova, J., Ivanov, V. D., Hanson, M. M., et al. 2008, A&A, 488, 151
- Borissova, J., Bonatto, C., Kurtev, R., et al. 2011, A&A, 532, A131
- Borissova, J., Chené, A.-N., Ramírez Alegría, S., et al. 2014, A&A, 569, A24
- Chené, A.-N., Borissova, J., Clarke, J. R. A., et al. 2012, A&A, 545, A54
- Chené, A.-N., Borissova, J., Bonatto, C., et al. 2013, A&A, 549, A98
- Chieffi, A., & Limongi, M. 2013, ApJ, 764, 21
- Cotera, A. S., Erickson, E. F., Colgan, S. W. J., et al. 1996, ApJ, 461, 750 Cox, A. 2000, Allen's astrophysical quantities (Springer)

- Crowther, P. A., & Dessart, L. 1998, MNRAS, 296, 622
- Crowther, P. A., Hadfield, L., Clark, J. S., Negueruela, I., & Vacca, W. 2006, MNRAS, 372, 1407
- Crowther, P. A., Schnurr, O., Hirschi, R., et al. 2010, MNRAS, 408, 731
- Davies, B., Clark, J. S., Trombley, C., et al. 2012a, MNRAS, 419, 1871
- Davies, B., de La Fuente, D., Najarro, F., et al. 2012b, MNRAS, 419, 1860
- Emerson, J., & Sutherland, W. 2010, The Messenger, 139, 2
- Ekström, S., Georgy, C., Eggenberger, P., et al. 2012, A&A, 537, A146 Figer, D. F., McLean, I. S., & Najarro, F. 1997, ApJ, 486, 420
- Figer, D. F., Kim, S. S., Morris, M., et al. 1999, ApJ, 525, 750
- Figer, D. F., Najarro, F., Gilmore, D., et al. 2002, ApJ, 581, 258
- Geballe, T. R., Najarro, F., Figer, D. F., Schlegelmilch, B. W., & de la Fuente, D. 2011, Nature, 479, 200
- Gieles, M., & Portegies Zwart, S. F. 2011, MNRAS, 410, L6
- Goodwin, S. P., & Bastian, N. 2006, MNRAS, 373, 752
- Grevesse, N., Asplund, M., Sauval, A. J., & Scott, P. 2010, Ap&SS, 328, 179
- Hamann, W.-R., Gräfener, G., & Liermann, A. 2006, A&A, 457, 1015
- Hanson, M. M., Conti, P. S., & Rieke, M. J. 1996, ApJS, 107, 281
- Hanson, M. M., Kudritzki, R.-P., Kenworthy, M. A., Puls, J., & Tokunaga, A. T. 2005, ApJS, 161, 154
- Hanson, M. M., Kurtev, R., Borissova, J., et al. 2010, A&A, 516, A35
- Harayama, Y., & Eisenhauer, F. 2005, Astrophys. Space Sci. Lib., 327, 161
- Harayama, Y., Eisenhauer, F., & Martins, F. 2008, ApJ, 675, 1319

Hempel, M., Minniti, D. Dékány, I., et al. 2014, The Messenger, 155, 29

- Hillier, D. J., & Miller, D. L. 1998, ApJ, 496, 407
- Irwin, M. J., Lewis, J., Hodgkin, S., et al. 2004, in SPIE Conf. Ser. 5493, eds. P. J. Quinn, & A. Bridger, 411
- King, I. R. 1966, AJ, 71, 64
- Kroupa, P. 2001, MNRAS, 322, 231
- Kuhn, M. A., Getman, K. V., & Feigelson, E. D. 2015, ApJ, 802, 60
- Küpper, A. H. W., Maschberger, Th., Kroupa, P., & Baumgardt, H. 2011, MNRAS, 417, 2300
- Kurtev, R., Borissova, J., Georgiev, L., Ortolani, S., & Ivanov, V. D. 2007, A&A, 475, 209
- Leitherer, C., Ekström, S., Meynet, G., et al. 2014, ApJS, 212, 14
- Liermann, A., Hamann, W.-R., & Oskinova, L. M. 2009, A&A, 494, 1137
- Martins, F., & Palacios, A. 2013, A&A, 560, A16
- Martins, F., & Plez, B. 2006, A&A, 457, 637
- Martins, F., Schaerer, D., & Hillier, D. J. 2005, A&A, 436, 1049
- Martins, F., Genzel, R., Hillier, D. J., et al. 2007, A&A, 468, 233
- Martins, F., Hillier, D. J., Paumard, T., et al. 2008, A&A, 478, 219

- Martins, F., Hervé, A., Bouret, J.-C., et al. 2015, A&A, 575, A34
- Massey, P., Johnson, K. E., & Degioia-Eastwood, K. 1995, ApJ, 454, 151
- Mauerhan, J., Van Dyk, S., & Morris, P. 2011, AJ, 142, 40 Mauro, F., Moni Bidin, C., Chené, A.-N., et al. 2012, PASP, submitted
- Messineo, M., Habing, H. J., Menten, K. M., et al. 2005, A&A, 435, 575
- Minniti, D., Lucas, P. W., Emerson, J. P., et al. 2010, New Astron., 15, 433
- Moni Bidin, C., Mauro, F., Geisler, D., et al. 2011, A&A, 535, A33
- Morris, P. W., Eenens, P. R. J., Hanson, M. M., Conti, P. S., & Blum, R. D. 1996, ApJ, 470, 597
- Ortolani, S., Bonatto, C., Bica, E., Momany, Y., & Barbuy, B. 2008, New Astron., 13, 508
- Rauw, G., De Becker, M., Nazé, Y., et al. 2004, A&A, 420, L9
- Rayner, J. T., Cushing, M. C., & Vacca, W. D. 2009, ApJS, 185, 289
- Rieke, G. H., Rieke, M. J., & Paul, A. E. 1989, ApJ, 336, 752
- Sagar, R., Munari, U., & de Boer, K. S. 2001, MNRAS, 327, 23
- Saito, R. K., Hempel, M., Minniti, D., et al. 2012, A&A, 537, A107
- Schmidt-Kaler, T. 1982, in Landolt-Borstein, New Series, Group VI, 2, eds. K. Schaifers, & H. H. Voigt (Berlin: Springer-Verlag), 1
- Schnurr, O., Casoli, J., Chené, A.-N., Moffat, A. F. J., & St-Louis, N. 2008, MNRAS, 389, 38
- Schnurr, O., Chené, A.-N., Casoli, J., Moffat, A. F. J., & St-Louis, N. 2009, MNRAS, 397, 2049
- Shara, M. M., Moffat, A. F. J., Gerke, J., et al. 2009, AJ, 138, 402
- Shara, M. M., Faherty, J. K., Zurek, D., et al. 2012, AJ, 143, 149
- Shorlin, S. L., Turner, D. G., & Pederos M. H. 2004, PASP, 116, 170
- Solin, O., Haikala, L., & Ukkonen, E. 2014, A&A, 562, A115
- Straižys, V., & Lazauskaitė, R. 2008, Balt. Astron., 17, 253
- Siess, L., Dufour, E., & Forestini, M. 2000, A&A, 358, 593
- Stetson, P. B. 1994, PASP, 106, 250
- Tadross, A. L., Wernerb, P., Osmana, A., & Marie, M. 2002, New Astron., 7, 553
- Tutukov, A. V. 1978, A&A, 70, 57
- Vargas Álvarez, C. A., Kobulnicky, H. A., Bradley, D. R., et al. 2013, AJ, 145, 125
- Vink, J. S. 2015, Very Massive Stars in the Local Universe (Switzerland: Springer International Publishing), Astrophys. Space Sci. Lib., 412
- Vink, J. S., & Gräfener, Götz 2012, ApJ, 751, 34
- Vink, J. S., Heger, A., Krumholtz, M. R., et al. 2013 [arXiv:1302.2021]
- Weidner, C., & Kroupa, P. 2006, MNRAS, 365, 1333
- Weidner, C., Kroupa, P., & Pflamm-Altenburg, J. 2013, MNRAS, 434, 84
- Wolk, S, J., Broos, P. S., Getman, K. V., et al. 2011, ApJS, 194, 12
- Wright, N. J., Drew, J, E., & Mohr-Smith, M. 2015, 449, 741