

High-order compact finite difference schemes for option pricing in stochastic volatility models on non-uniform grids

Bertram Düring, Michel Fournié, Christof Heuer

▶ To cite this version:

Bertram Düring, Michel Fournié, Christof Heuer. High-order compact finite difference schemes for option pricing in stochastic volatility models on non-uniform grids. Journal of Computational and Applied Mathematics, 2014, 271, pp.247-266. 10.1016/j.cam.2014.04.016 . hal-01978090

HAL Id: hal-01978090

https://hal.science/hal-01978090

Submitted on 22 Jan 2019

HAL is a multi-disciplinary open access archive for the deposit and dissemination of scientific research documents, whether they are published or not. The documents may come from teaching and research institutions in France or abroad, or from public or private research centers.

L'archive ouverte pluridisciplinaire **HAL**, est destinée au dépôt et à la diffusion de documents scientifiques de niveau recherche, publiés ou non, émanant des établissements d'enseignement et de recherche français ou étrangers, des laboratoires publics ou privés.



Contents lists available at ScienceDirect

Journal of Computational and Applied Mathematics

journal homepage: www.elsevier.com/locate/cam



High-order compact finite difference schemes for option pricing in stochastic volatility models on non-uniform grids



Bertram Düring a,*, Michel Fournié b, Christof Heuer a

- ^a Department of Mathematics, University of Sussex, Pevensey II, Brighton, BN1 9QH, United Kingdom
- ^b Institut de Mathématiques de Toulouse, Université de Toulouse et CNRS (UMR 5219), France

ARTICLE INFO

Article history: Received 18 July 2013 Received in revised form 17 January 2014

Keywords:
High-order compact finite difference
method
Partial differential equation
Mixed derivatives
Option pricing

ABSTRACT

We derive high-order compact finite difference schemes for option pricing in stochastic volatility models on non-uniform grids. The schemes are fourth-order accurate in space and second-order accurate in time for vanishing correlation. In our numerical study we obtain high-order numerical convergence also for non-zero correlation and non-smooth payoffs which are typical in option pricing. In all numerical experiments a comparative standard second-order discretisation is significantly outperformed. We conduct a numerical stability study which indicates unconditional stability of the scheme.

© 2014 Elsevier B.V. All rights reserved.

1. Introduction

Efficient pricing of financial derivatives, in particular options, is one of the major topics in financial mathematics. To be able to explain important effects which are present in real financial markets, e.g. the volatility smile (or skew) in option prices, so-called *stochastic volatility* models have been introduced over the last two decades. In contrast to the seminal paper of Black and Scholes [1] the underlying asset's volatility is not assumed to be constant, but is itself modelled by a stochastic diffusion process. These stochastic volatility models are typically based on a two-dimensional stochastic diffusion process with two Brownian motions with correlation ρ , i.e. $dW^{(1)}(t)dW^{(2)}(t) = \rho dt$. On a given filtered probability space for the stock price S = S(t) and the stochastic volatility $\sigma = \sigma(t)$ one considers

$$dS(t) = \bar{\mu}S(t) dt + \sqrt{\sigma(t)}S(t) dW^{(1)}(t),$$

$$d\sigma(t) = a(\sigma(t)) dt + b(\sigma(t)) dW^{(2)}(t),$$

where $\bar{\mu}$ is the drift of the stock, $a(\sigma)$ and $b(\sigma)$ are the drift and the diffusion coefficient of the stochastic volatility.

Application of Itô's Lemma and standard arbitrage arguments show that any option price $V = V(S, \sigma, t)$ solves the following partial differential equation,

$$V_t + \frac{1}{2}\sigma S^2 \sigma V_{SS} + \rho b(\sigma) \sqrt{\sigma} S V_{S\sigma} + \frac{1}{2} b^2(\sigma) V_{\sigma\sigma} + (a(\sigma) - \lambda(S, \sigma, t)) V_{\sigma} + r S V_S - r V = 0, \tag{1}$$

where r is the (constant) riskless interest rate and $\lambda(S, \sigma, t)$ denotes the market price of volatility risk. Eq. (1) has to be solved for $S, \sigma > 0, \ 0 \le t \le T$, and subject to final and boundary conditions which depend on the specific option that is to be priced.

E-mail addresses: b.during@sussex.ac.uk (B. Düring), michel.fournie@math.univ-toulouse.fr (M. Fournié), c.heuer@sussex.ac.uk (C. Heuer).

^{*} Corresponding author. Tel.: +44 1273873591.

There are different stochastic volatility models with different choices of the model for the evolution of the volatility for t > 0, starting from an initial volatility $\sigma(0) > 0$. The most prominent work in this direction is the Heston model [2], where

$$d\sigma(t) = \kappa^* (\theta^* - \sigma(t)) dt + v \sqrt{\sigma(t)} dW^{(2)}(t). \tag{2}$$

Other stochastic volatility models are, e.g., the GARCH diffusion model [3],

$$d\sigma(t) = \kappa^* (\theta^* - \sigma(t)) dt + v\sigma(t) dW^{(2)}(t), \tag{3}$$

or the so-called 3/2-model (see, e.g. [4]),

$$d\sigma(t) = \kappa^* \sigma(t) \left(\theta^* - \sigma(t) \right) dt + v \sigma(t)^{3/2} dW^{(2)}(t). \tag{4}$$

In (2)–(4), κ^* , v, and θ^* denote the mean reversion speed, the volatility of volatility, and the long-run mean of σ , respectively. For some models and under additional restrictions, closed form solutions to (1) can be obtained by Fourier methods (see, e.g. [2,5]). Another approach is to derive approximate analytic expressions, see, e.g. [6] and the literature cited therein. In general, however—even in the Heston model when the parameters are non constant—Eq. (1) has to be solved numerically. Moreover, many (so-called American) options feature an additional early exercise right. Then one has to solve a free boundary problem which consists of (1) and an early exercise constraint for the option price. Also for this problem one typically has to resort to numerical approximations.

In the mathematical literature, there are a number of papers considering numerical methods for option pricing in stochastic volatility models, i.e. for two spatial dimensions. Finite difference approaches that are used are often standard, low order methods (second order in space). Other approaches include finite element-finite volume [7], multigrid [8], sparse wavelet [9], or spectral methods [10].

Let us review some of the related finite difference literature. Different efficient methods for solving the American option pricing problem for the Heston model are compared in [11]. The article focusses on the treatment of the early exercise free boundary and uses a second order finite difference discretisation. In [12] different, low order ADI (alternating direction implicit) schemes are adapted to the Heston model to include the mixed spatial derivative term. While most of [13] focusses on high-order compact scheme for the standard (one-dimensional) case, in a short remark [13, Section 5] also the stochastic volatility (two-dimensional) case is considered. However, the final scheme is of second order only due to the low order approximation of the cross diffusion term.

High-order finite difference schemes (fourth order in space) were proposed for option pricing with deterministic (or constant) volatility, i.e. in one spatial dimension, that use a compact stencil (three points in space), see, e.g., [13] for linear and [14–16] for fully nonlinear problems.

More recently, a high-order compact finite difference scheme for (two-dimensional) option pricing models with *stochastic volatility* has been presented in [17]. This scheme uses a uniform mesh and is fourth order accurate in space and second order accurate in time. Unconditional (von Neumann) stability of the scheme is proved for vanishing correlation. A further study of its stability, indicating unconditional stability also for non-zero correlation, is performed in [18].

In general, the accuracy of a numerical discretisation of (1) for a given number of grid points can be greatly improved by considering a *non-uniform mesh*. This is particular true for option pricing problems as (1), as typical initial conditions have a discontinuity in their first derivative at S = K, which is the centre of the area of interest ('at-the-money').

Our aim in the present paper is to consider extensions of the high-order compact methodology for stochastic volatility models (1) to non-uniform grids. The basic idea of our approach is to introduce a transformation of the partial differential equation from a non-uniform grid to a uniform grid (as, e.g. in [19]). Then, the high-order compact methodology can be applied to this transformed partial differential equation. It turns out, however, that this process is not straight-forward as the derivatives of the transformation appear in the truncation error and due to the presence of the cross-derivative terms, one cannot proceed to cancel terms in the truncation error in a similar fashion as in [17] and the derivation of a high-order compact scheme becomes much more involved. Nonetheless, we are able to derive a compact scheme which shows high-order convergence for typical European option pricing problems. Up to the knowledge of the authors, this is the first high-order compact scheme for option pricing in stochastic volatility models on non-uniform grids.

The rest of this paper is organised as follows. In the next section, we transform (1) into a more convenient form. We then derive four new variants of a compact scheme in Section 3. Numerical experiments confirming the high-order convergence for different initial conditions (we consider the case of a European Put option and a European Power Put option) are presented in Section 5. Section 6 concludes.

2. Transformation of the partial differential equation and final condition

We focus our attention on the Heston model (1)–(2), although our methodology adapts also to other stochastic volatility models in a natural way (see Remark 2 at the end of Section 3). As usual, we restrict ourselves to the case where the market price of volatility risk $\lambda(S, \sigma, t)$ is proportional to σ and choose $\lambda(S, \sigma, t) = \lambda_0 \sigma$ for some constant λ_0 . This allows to study

the problem using the modified parameters

$$\kappa = \kappa^* + \lambda_0, \qquad \theta = \frac{\kappa^* \theta^*}{\kappa^* + \lambda_0},$$

which is both convenient and standard practice. For similar reasons, some authors set the market price of volatility risk to zero.

The partial differential equation of the Heston-model is then given by

$$V_t + \frac{1}{2}\sigma S^2 \sigma V_{SS} + \rho v \sigma S V_{S\sigma} + \frac{1}{2}v^2 \sigma V_{\sigma\sigma} + r S V_S + \kappa (\theta - \sigma) V_{\sigma} - r V = 0$$

$$\tag{5}$$

where $S \in [0, S_{\text{max}}]$ with a chosen $S_{\text{max}} > 0$, $\sigma \in [\sigma_{\text{min}}, \sigma_{\text{max}}]$ with $0 \le \sigma_{\text{min}} < \sigma_{\text{max}}$ and $t \in [0, T[\text{ with } T > 0, \text{ imposing an approximative artificial boundary condition at } S_{\text{max}}$. The error caused by approximative boundary conditions imposed on an artificial boundary for a class of Black–Scholes equations has been studied rigorously in [20].

The final condition as well as the boundary conditions, which we will discuss separately, depend on the chosen option. In the case of a European Power Put Option we have the final condition

$$V(S, v, T) = \max(K - S, 0)^p \tag{6}$$

with power $p \in \mathbb{N}$.

For high-order finite difference schemes as proposed in this article, the low regularity of the final condition (6) at the strike S = K may reduce the numerical convergence order in practice. To retain high-order convergence, one can smooth the initial condition carefully (cf. [21]) or shift the numerical grid to avoid the strike falling on a grid point as suggested, for example, in [22,17]. In our numerical experiments reported in Section 5 we use the latter approach.

We apply the following transformations to (5) as in [17],

$$\hat{S} = \ln\left(\frac{S}{K}\right), \quad \tau = T - t, \quad y = \frac{\sigma}{v}, \quad u = e^{r\tau}\frac{V}{K},$$

where $\hat{S} \in \left[\hat{S}_{min}, \hat{S}_{max}\right]$ with a chosen $\hat{S}_{min} < 0$ and

$$\hat{S}_{\text{max}} = \ln\left(\frac{S_{\text{max}}}{K}\right).$$

We then introduce a (sufficiently smooth) zoom function

$$\hat{S} = \varphi(x)$$
.

zooming around $\hat{S} = 0$, with

$$x \in \left[\varphi^{-1}\left(\hat{S}_{\min}\right), \varphi^{-1}\left(\hat{S}_{\max}\right)\right],$$

and setting $f = -u_{\tau}$ we obtain from (5) the following two-dimensional elliptic problem,

$$\varphi_{x}^{3}f = \frac{-vy}{2} \left[\varphi_{x}u_{xx} + \varphi_{x}^{3}u_{yy} \right] - \rho vy\varphi_{x}^{2}u_{xy} - \kappa \frac{\theta - vy}{v}\varphi_{x}^{3}u_{y} + \left[\frac{vy\varphi_{xx}}{2} + \left(\frac{vy}{2} - r \right)\varphi_{x}^{2} \right] u_{x}, \tag{7}$$

where $(x, y) \in \Omega := [x_{\min}, x_{\max}] \times [y_{\min}, y_{\max}], x_{\min} < x_{\max} \text{ and } y_{\min} < y_{\max}.$

3. Derivation of the high-order compact schemes for the elliptic problem

We start by defining a uniform grid in the x- and in the y-direction,

$$G := \left\{ (x_i, y_j) \in \Omega \mid x_i = x_{\min} + i(\Delta x), \ y_i = y_{\min} + j(\Delta y), \ 0 \le i \le N, \ 0 \le j \le M \right\},\tag{8}$$

where $\Delta x = (x_{\max} - x_{\min})/N$ and $\Delta y = (y_{\max} - y_{\min})/M$ are the step sizes in each direction. With $\overset{\circ}{G}$ we identify the inner points of the grid G. On this grid we denote by U_{ij} the discrete approximation of the continuous solution u in $(x_i, y_j) \in G$. Using the standard central difference operator D_x^c in the x-direction and D_y^c in the y-direction, and the standard second-order central difference operator D_x^2 in the x-direction and D_y^c in the y-direction, for k = x, y we have

$$u_k = D_k^c U_{ij} - \frac{(\Delta k)^2}{6} u_{kkk} + \mathcal{O}\left((\Delta k)^4\right),\tag{9}$$

$$u_{kk} = D_k^2 U_{ij} - \frac{(\Delta k)^2}{12} u_{kkkk} + \mathcal{O}\left((\Delta k)^4\right),$$

$$u_{xy} = D_x^c D_y^c U_{ij} - \frac{(\Delta x)^2}{6} u_{xxxy} - \frac{(\Delta y)^2}{6} u_{xyyy} + \mathcal{O}\left((\Delta x)^4\right) + \mathcal{O}\left((\Delta x)^2 (\Delta y)^2\right) + \mathcal{O}\left((\Delta y)^4\right) + \mathcal{O}\left(\frac{(\Delta x)^6}{\Delta y}\right),$$
(10)

at the grid points (x_i, y_j) for i = 0, ..., N and j = 0, ..., M. We call a scheme of high order, if its consistency error is of order $\mathcal{O}\left((\Delta x)^4\right)$ for $\Delta y \in \mathcal{O}(\Delta x)$. If we discretise the higher derivatives u_{xxxx} , u_{yyyy} , u_{xxxy} , u_{xyyy} , u_{xxx} , and u_{yyy} appearing in (9) and (10) with second order accuracy, we obtain a scheme with consistency of order four, since they are all multiplied by factors of order two. If this can be achieved using the compact nine-point computational stencil,

$$\begin{pmatrix} U_{i-1,j+1} & U_{i,j+1} & U_{i+1,j+1} \\ U_{i-1,j} & U_{i,j} & U_{i+1,j} \\ U_{i-1,j-1} & U_{i,j-1} & U_{i+1,j-1} \end{pmatrix},$$

the scheme is called high-order compact (HOC).

3.1. Auxiliary relations for higher derivatives

We proceed by giving auxiliary relations for the third and fourth order derivatives appearing in (9) and (10). Expressions for the higher derivatives can be obtained by differentiating the partial differential equation (7) in a formal manner without introducing additional error. Differentiating Eq. (7) with respect to x and then solving for u_{xxx} leads to

$$u_{xxx} = -\frac{6\varphi_{x}\varphi_{xx}}{vy}f - \frac{2\varphi_{x}^{2}}{vy}f_{x} + \left[\frac{\varphi_{xxx}}{\varphi_{x}} + \frac{4\left(\frac{vy}{2} - r\right)\varphi_{xx}}{vy}\right]u_{x} + \frac{2\left(\frac{vy}{2} - r\right)\varphi_{x}}{vy}u_{xx} - \varphi_{x}^{2}u_{xyy}$$

$$-6\kappa\frac{\theta - vy}{v^{2}y}\varphi_{x}\varphi_{xx}u_{y} - \left[4\rho\varphi_{xx} + 2\kappa\frac{\theta - vy}{v^{2}y}\varphi_{x}^{2}\right]u_{xy} - 2\rho\varphi_{x}u_{xxy} - 3\varphi_{x}\varphi_{xx}u_{yy}$$

$$=: A_{xxx}.$$
(11)

Using this equation we can calculate a discretisation of A_{xxx} using only points of the nine-point stencil with consistency error of order two using the central difference operators.

Differentiating the partial differential equation (7) twice with respect to x and then solving for u_{xxxx} we have

$$u_{xxxx} = \frac{vy\varphi_{xxxx} + 4\left(\frac{vy}{2} - r\right)\left[\varphi_{x}\varphi_{xxx} + \varphi_{xx}^{2}\right]}{vy\varphi_{x}} u_{x} + \left[\frac{\varphi_{xxx}}{\varphi_{x}} + \frac{8\left(\frac{vy}{2} - r\right)\varphi_{xx}}{vy}\right] u_{xx}$$

$$+ \left[\frac{2\left(\frac{vy}{2} - r\right)\varphi_{x}}{vy} - \frac{\varphi_{xx}}{\varphi_{x}}\right] u_{xxx} - 6\varphi_{x}\varphi_{xx}u_{xyy} - \varphi_{x}^{2}u_{xxyy}$$

$$- \frac{6\kappa\left(\theta - vy\right)\left[2\varphi_{xx}^{2} + \varphi_{x}\varphi_{xxx}\right]}{v^{2}y} u_{y} - \left[4\rho\left(\varphi_{xxx} + \frac{\varphi_{xx}^{2}}{\varphi_{x}}\right) + \frac{12\kappa\left(\theta - vy\right)\varphi_{x}\varphi_{xx}}{v^{2}y}\right] u_{xy}$$

$$- \left[8\rho\varphi_{xx} + \frac{2\kappa\left(\theta - vy\right)\varphi_{x}^{2}}{v^{2}y}\right] u_{xxy} - 2\rho\varphi_{x}u_{xxxy} - \left[3\varphi_{x}\varphi_{xxx} + 6\varphi_{xx}^{2}\right] u_{yy}$$

$$- \frac{12\varphi_{xx}^{2} + 6\varphi_{x}\varphi_{xxx}}{vy} f_{x} - \frac{12\varphi_{x}\varphi_{xx}}{vy} f_{x} - \frac{2\varphi_{x}^{2}}{vy} f_{xx} =: A_{xxxx} - 2\rho\varphi_{x}u_{xxxy}.$$

$$(12)$$

The term A_{xxxx} can be discretised at the order two on the compact stencil if Eq. (11) and the central difference operator are used. Solving Eq. (12) for u_{xxxy} we obtain

$$u_{\text{xxxy}} = \frac{1}{2\rho\omega_{\text{x}}} A_{\text{xxxx}} - \frac{1}{2\rho\omega_{\text{x}}} u_{\text{xxxx}}.$$
 (13)

In order to find an equation for u_{yyy} we first differentiate the partial differential equation (7) once with respect to y and then solve for u_{yyy} , which leads to

$$u_{yyy} = -\frac{1}{\varphi_x^2} u_{xxy} - \frac{1}{y\varphi_x^2} u_{xx} - \frac{2\rho}{\varphi_x} u_{xyy} - \frac{2\kappa(\theta - vy) + v^2}{v^2 y} u_{yy} + \frac{2\kappa}{vy} u_y + \left[\frac{\varphi_{xx}}{\varphi_x^3} + \frac{2(\frac{vy}{2} - r) - 2\rho v}{vy\varphi_x} \right] u_{xy} + \frac{\varphi_{xx} + \varphi_x^2}{y\varphi_x^3} u_x - \frac{2}{vy} f_y =: A_{yyy}.$$
(14)

The term A_{yyy} can be discretised in a compact manner at the order two using the central difference operators.

Differentiating Eq. (7) twice with respect to y and then solving for u_{yyyy} leads to

$$u_{yyyy} = -\frac{1}{\varphi_x^2} u_{xxyy} - \frac{2}{y\varphi_x^2} u_{xxy} - \left(\frac{2v^2 + 2\kappa(\theta - vy)}{v^2y}\right) u_{yyy} - \frac{2\rho}{\varphi_x} u_{xyyy} + \frac{4\kappa}{vy} u_{yy}$$

$$+ \frac{2\varphi_{xx} + 2\varphi_x^2}{y\varphi_x^3} u_{xy} + \left(\frac{\varphi_{xx}}{\varphi_x^3} + \frac{2\left(\frac{yv}{2} - r\right) - 4\rho v}{yv\varphi_x}\right) u_{xyy} - \frac{2}{vy} f_{yy}$$

$$=: A_{yyyy} - \frac{2\rho}{\varphi_x} u_{xyyy}. \tag{15}$$

The term A_{yyyy} can be discretised at the order two on the compact stencil using Eq. (14) and the central difference operator. Eq. (15) is equivalent to

$$u_{xyyy} = \frac{\varphi_x}{2\rho} A_{yyyy} - \frac{\varphi_x}{2\rho} u_{yyyy}. \tag{16}$$

Differentiating the partial differential equation (7) once with respect to x and once with respect to y and then solving for u_{xxxy} leads to

$$u_{xxxy} = \left[\frac{\varphi_{xxx}}{y\varphi_x} + \frac{2\varphi_{xx}}{y}\right] u_x + \frac{\varphi_x}{y} u_{xx} - \frac{1}{y} u_{xxx} - \left[\frac{6\kappa(\theta - vy)\varphi_x\varphi_{xx}}{v^2y} + \frac{3\varphi_x\varphi_{xx}}{y}\right] u_{yy}$$

$$+ \frac{6\kappa\varphi_x\varphi_{xx}}{vy} u_y - 3\varphi_x\varphi_{xx}u_{yyy} + \left[\frac{\varphi_{xxx}}{\varphi_x} - \frac{4\rho\varphi_{xx}}{y} + \frac{4\left(\frac{vy}{2} - r\right)\varphi_{xx}}{vy} + \frac{2\kappa\varphi_x^2}{vy}\right] u_{xy}$$

$$- 2\rho\varphi_x u_{xxyy} - \left[\frac{2\kappa(\theta - vy)\varphi_x^2}{v^2y} + 4\rho\varphi_{xx} + \frac{\varphi_x^2}{y}\right] u_{xyy} - \varphi_x^2 u_{xyyy}$$

$$+ \left[\frac{2\left(\frac{vy}{2} - r\right)\varphi_x}{vy} - \frac{2\rho\varphi_x}{y}\right] u_{xxy} - \frac{6\varphi_x\varphi_{xx}}{vy} f_y - \frac{2\varphi_x^2}{vy} f_{xy}$$

$$=: A_{xxxy} - \varphi_x^2 u_{xyyy}. \tag{17}$$

Using Eqs. (11) and (14) as well as the central difference operators in the x- and the y-direction it is possible to discretise A_{xxxy} at the order two on the compact stencil. Solving Eq. (17) for u_{xyyy} gives

$$u_{xyyy} = \frac{A_{xxxy}}{\varphi_x^2} - \frac{1}{\varphi_x^2} u_{xxxy} =: A_{xyyy} - \frac{1}{\varphi_x^2} u_{xxxy}. \tag{18}$$

Finally, the expression A_{xyyy} can be discretised at the order two on the compact stencil as well.

3.2. Derivation of the discrete schemes

In order to derive a discrete scheme we employ Eqs. (9) and (10) in the partial differential equation (7), which gives

$$\varphi_{x}^{3}f = A_{0} + \varepsilon + \frac{vy(\Delta x)^{2}\varphi_{x}}{24}u_{xxxx} + \frac{vy(\Delta y)^{2}\varphi_{x}^{3}}{24}u_{yyyy} + \frac{\rho vy(\Delta x)^{2}\varphi_{x}^{2}}{6}u_{xxxy} + \frac{\rho vy(\Delta y)^{2}\varphi_{x}^{2}}{6}u_{xyyy} + \frac{\kappa(\theta - vy)(\Delta y)^{2}\varphi_{x}^{3}}{6v}u_{yyy} - \frac{\left[vy\varphi_{xx} + 2\left(\frac{vy}{2} - r\right)\varphi_{x}^{2}\right](\Delta x)^{2}}{12}u_{xxx}, \tag{19}$$

where

$$A_0 := -\frac{vy}{2} \left[\varphi_x D_x^2 U_{ij} + \varphi_x^3 D_y^2 U_{ij} \right] - \rho vy \varphi_x^2 D_x^c D_y^c U_{ij} - \kappa \frac{\theta - vy}{v} \varphi_x^3 D_y^c U_{ij} + \left[\frac{vy \varphi_{xx}}{2} + \left(\frac{vy}{2} - r \right) \varphi_x^2 \right] D_x^c U_{ij}$$

and the error-term $\varepsilon \in \mathcal{O}\left((\Delta x)^4\right)$ if $\Delta y \in \mathcal{O}\left(\Delta x\right)$ is used. Eq. (19) is the basis for the derivation of our different discretisation schemes. A_0 is only using the compact stencil.

We have four fourth-order derivatives, namely u_{xxxx} , u_{yyyy} , u_{xxxy} and u_{xyyy} appearing in Eq. (19), interacting with each other, but only three auxiliary relations to replace these higher derivatives. These relations are given by (12), (15) and (17), which were derived in Section 3.1. This leads to four different versions of the discrete scheme.

For the *Version 1 scheme* Eqs. (11), (14) and (15) are used in Eq. (19), then Eq. (18) is employed and finally Eq. (13) is applied, which gives

$$\varphi_{x}^{3}f = A_{0} + \frac{vy\left[2(\Delta x)^{2}\varphi_{x}^{2} - (\Delta y)^{2}\right]}{24\varphi_{x}}A_{xxxx} + \frac{vy(\Delta y)^{2}\varphi_{x}^{3}}{24}A_{yyyy} + \frac{\rho vy(\Delta y)^{2}\varphi_{x}^{2}}{12}A_{xyyy}
+ \frac{\kappa(\theta - vy)(\Delta y)^{2}\varphi_{x}^{3}}{6v}A_{yyy} - \frac{\left[vy\varphi_{xx} + 2\left(\frac{vy}{2} - r\right)\varphi_{x}^{2}\right](\Delta x)^{2}}{12}A_{xxx} + \frac{vy\left[(\Delta y)^{2} - (\Delta x)^{2}\varphi_{x}^{2}\right]}{24\varphi_{x}}u_{xxxx} + \varepsilon.$$
(20)

For the Version 2 scheme Eqs. (11), (14) and (12) are used in Eq. (19), then (17) is employed and finally (16) is applied, which gives

$$\begin{split} \varphi_{x}^{3}f &= A_{0} + \frac{vy(\Delta x)^{2}\varphi_{x}}{24}A_{xxxx} + \frac{vy\varphi_{x}^{3}[2(\Delta y)^{2} - (\Delta x)^{2}\varphi_{x}^{2}]}{24}A_{yyyy} + \frac{\rho vy(\Delta x)^{2}\varphi_{x}^{2}}{12}A_{xxxy} \\ &+ \frac{\kappa(\theta - vy)(\Delta y)^{2}\varphi_{x}^{3}}{6v}A_{yyy} - \frac{\left[vy\varphi_{xx} + 2\left(\frac{vy}{2} - r\right)\varphi_{x}^{2}\right](\Delta x)^{2}}{12}A_{xxx} + \frac{vy\varphi_{x}^{3}[(\Delta x)^{2}\varphi_{x}^{2} - (\Delta y)^{2}]}{24}u_{yyyy} + \varepsilon. \end{split}$$
(21)

For the Version 3 scheme Eqs. (11), (14), (12) and (15) are used in Eq. (19) and then (18) is applied, which gives

$$\varphi_{x}^{3}f = A_{0} + \frac{vy(\Delta x)^{2}\varphi_{x}}{24}A_{xxxx} + \frac{vy(\Delta y)^{2}\varphi_{x}^{3}}{24}A_{yyyy} + \frac{\rho vy(\Delta y)^{2}\varphi_{x}^{2}}{12}A_{xyyy}
+ \frac{\kappa(\theta - vy)(\Delta y)^{2}\varphi_{x}^{3}}{6v}A_{yyy} - \frac{\left[vy\varphi_{xx} + 2\left(\frac{vy}{2} - r\right)\varphi_{x}^{2}\right](\Delta x)^{2}}{12}A_{xxx} + \frac{\rho vy[(\Delta x)^{2}\varphi_{x}^{2} - (\Delta y)^{2}]}{12}u_{xxxy} + \varepsilon.$$
(22)

For the Version 4 scheme Eqs. (11), (14), (12) and (15) are used in Eq. (19) and then (17) is applied, which gives

$$\varphi_{x}^{3}f = A_{0} + \frac{vy(\Delta x)^{2}\varphi_{x}}{24}A_{xxxx} + \frac{vy(\Delta y)^{2}\varphi_{x}^{3}}{24}A_{yyyy} + \frac{\rho vy(\Delta x)^{2}\varphi_{x}^{2}}{12}A_{xxxy} + \frac{\kappa(\theta - vy)(\Delta y)^{2}\varphi_{x}^{3}}{6v}A_{yyy} - \frac{\left[vy\varphi_{xx} + 2\left(\frac{vy}{2} - r\right)\varphi_{x}^{2}\right](\Delta x)^{2}}{12}A_{xxx} + \frac{\rho vy\varphi_{x}^{2}[(\Delta y)^{2} - (\Delta x)^{2}\varphi_{x}^{2}]}{12}u_{xyyy} + \varepsilon.$$
(23)

Remark 1. Eqs. (20)–(23) show that we can achieve a *HOC* scheme when either $\rho = 0$, v = 0, or $(\Delta y)^2 \equiv (\Delta x)^2 \varphi_x^2$. The constraint $(\Delta y)^2 \equiv (\Delta x)^2 \varphi_x^2$, however, implies that the function φ is affine linear and would not qualify as a zoom function. In particular, the choice $\varphi(x) = x$ would yield the scheme discussed in [17] (on a uniform grid), hence we will focus on a zoom which is not affine linear.

In Eqs. (20)–(23) we observe that all these schemes have a formal general consistency error of order two. But on the other hand each version only has one remaining second order term, which is multiplied with either u_{xxxx} , u_{yyyy} , u_{xxxy} , or u_{xyyy} . All other terms are discretised with fourth order accuracy. We call this an *essentially high-order compact* discretisation. To gauge the overall potential of the four discrete schemes we obtain by neglecting the remaining second-order terms, it is pivotal to understand the behaviour of these terms better. To this end we compute a numerical solution using the (second-order) central difference operator in the x- and the y-direction directly in Eq. (7), and obtain by numerical differentiation (approximations of) the higher derivatives u_{xxxx} , u_{yyyy} , u_{xxxyy} , and u_{xyyy} appearing in the remaining second order terms.

Fig. 1 shows the remainder terms of second order appearing in Eqs. (20)–(23) without the $\mathcal{O}((\Delta x)^2)$ factor, where $\rho=-0.1$, $\zeta=2.5$, p=1, and $S_{\min}=49.6694$. The values of these remainder terms determine if we can achieve a fourth-order consistency, at least until a given minimal step size. Hence, low values for the remainder terms are favourable. We observe that all plots have in common that the highest values of the remainder terms occur near the boundary x=0. On the upper left plot in Fig. 1 we see the remainder term for Version 1. This term has by far the highest absolute values. The l^2 -norm of this remainder term is 8.8×10^{-1} . This indicates that a numerical study of this scheme may not lead to a fourth-order consistency error. On the upper right plot we have the remainder term for Version 2, again without the $\mathcal{O}((\Delta x)^2)$ factor. The highest absolute value for this is only about 4×10^{-3} , so very low when comparing it with the remainder term of Version 1. The l^2 -norm for this plot is 3.1×10^{-4} , which shows that Version 2 has a significantly higher chance of producing a fourth order consistency error in the numerical study than Version 1. The plot on the lower left side is showing the remainder term of Version 3. This plot has higher values than Version 2, but lower values than Version 1. With a l^2 -norm of 6.6×10^{-3} it has still a chance to produce a good consistency error. The plot on the lower right shows the remainder term of Version 4. This plot has again very low absolute values which are only up to about 5×10^{-3} . The l^2 -norm for this remainder term is 3.1×10^{-4} . This indicates that we have a good chance that Version 4 produces a scheme with fourth-order accuracy.

 3.1×10^{-4} . This indicates that we have a good chance that Version 4 produces a scheme with fourth-order accuracy. In the special case that $\varphi(x) = x$ and $\Delta x = \Delta y = h$ we have $(\Delta y)^2 \equiv (\Delta x)^2 \varphi_x^2$, and all four versions lead to exactly the same *HOC* scheme,

$$f = A_0 + \frac{vyh^2}{24}A_{xxxx} + \frac{vyh^2}{24}A_{yyyy} + \frac{\rho vyh^2}{12}A_{xxxy} + \frac{\kappa(\theta - vy)h^2}{6v}A_{yyy} - \frac{\left(\frac{vy}{2} - r\right)h^2}{6}A_{xxx} + \varepsilon,$$

as in this case $A_{xxxy} = A_{xyyy}$ holds. This specific HOC scheme without zoom is discussed in [17].

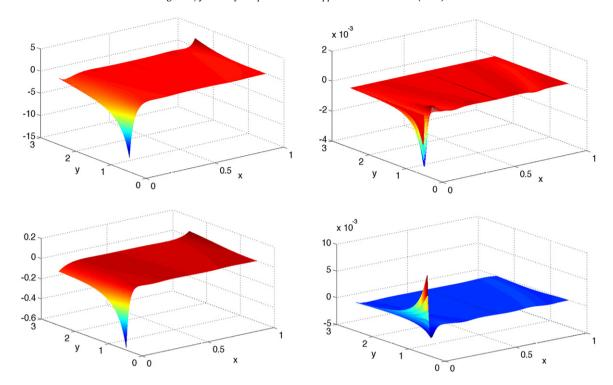


Fig. 1. Remainder terms without $\mathcal{O}((\Delta x)^2)$ factor for Version 1 (upper left), Version 2 (upper right), Version 3 (lower left), and Version 4 (lower right).

Remark 2. The derivation of the schemes in this section can be modified to accommodate other stochastic volatility models as, e.g. the GARCH diffusion model (3) or the 3/2-model (4). Using these models the structure of the partial differential equation (1) remains the same, only the coefficients of the derivatives have to be modified accordingly. Similarly, the coefficients of the derivatives in (11)–(18) have to be modified. Substituting these in the modified expression for the truncation error one obtains equivalent approximations as above.

Our conclusion from the results in Fig. 1 is that Version 2 and Version 4 seem to be the best choices to obtain small errors. The remainder term for Version 3 still has low values, while Version 1 seems only to be able to produce a second-order scheme. Numerical experiments which we have carried out with all four versions of the scheme indicate that actually Version 3 is leading to the best results in terms of accuracy and stability. Hence, in the remainder of this paper we focus on this particular scheme.

4. High-order compact schemes for the parabolic problem

We now consider the parabolic equation (7) with $f = -u_{\tau}$ and we denote by $U_{i,j}(\tau)$ the semi-discrete approximation of its solution $u(x_i, y_i, \tau)$ at time τ .

4.1. Semi-discrete schemes

In this section we define the semi-discrete scheme of the form

$$\sum_{\hat{z} \in G} \left[M_z(\hat{z}) \partial_{\tau} U_{i,j}(\tau) + K_z(\hat{z}) U_{i,j}(\tau) \right] = 0, \tag{24}$$

at time τ for each point $z \in \overset{\circ}{G}$, where $\overset{\circ}{G}$ denotes the inner points of the grid G. We use $\Delta x = \Delta y = h$ for some h > 0 in the definition of G, which is given in (8). We have that $K_z(\hat{z})$ and $M_z(\hat{z})$ are operators with nine values defined on the compact stencil around $z \in \overset{\circ}{G}$.

Using the central difference operator in (22) at the point $z \in G$ leads to

$$\begin{split} \hat{K}_{i+1,j\pm 1} &= \frac{\varphi_x^4 \left(\frac{\upsilon y}{2} - r\right)}{24h} - \frac{\upsilon y \varphi_x^2 \varphi_{xx}}{16h} + \frac{\left(\frac{\upsilon y}{2} - r\right) \varphi_x^2}{24h} + \frac{\upsilon y \varphi_{xx}}{48h} - \frac{\upsilon y \varphi_x}{24h^2} - \frac{\upsilon y \varphi_x^3}{24h^2} \mp \frac{\varphi_x \kappa \left(\theta - \upsilon y\right)}{24\upsilon h} \\ &\mp \frac{\kappa \left(\varphi_x^3 \left(\theta - \upsilon y\right)\right) \left(\frac{\upsilon y}{2} - r\right) \varphi_x^2}{24\upsilon h} \pm \frac{\kappa \left(\theta - \upsilon y\right) \left(\frac{\upsilon y}{2} - r\right) \varphi_x^2}{24\upsilon^2 y} \pm \frac{\kappa \left(\theta - \upsilon y\right) \varphi_{xx}}{48\upsilon} \mp \frac{\left(\frac{\upsilon y}{2} - r\right) \varphi_x^2}{24y} \pm \frac{\upsilon \varphi_x^2}{48\upsilon} \end{split}$$

$$\pm \frac{\varphi_{x}^{4} \kappa (\theta - vy) \left(\frac{vy}{2} - r\right)}{24v^{2} y} \mp \frac{\kappa (\theta - vy) \varphi_{x}^{2} \varphi_{xx}}{16v} + \rho^{2} \left[\frac{vy \varphi_{xx}}{12h} \pm \frac{v \varphi_{xx}}{8} - \frac{vy \varphi_{x}}{6h^{2}}\right]
+ \rho \left[\pm \frac{\varphi_{x}^{2} \varphi_{xx} \left(\frac{vy}{2} - r\right)}{12} \pm \frac{vy \varphi_{xx}^{2}}{12} \mp \frac{\left(\frac{vy}{2} - r\right) \varphi_{xx}}{24} \pm \frac{vy \varphi_{xxx}}{48 \varphi_{x}} \pm \frac{\varphi_{x} \left(\frac{vy}{2} - r\right)}{12h} \pm \frac{\varphi_{x}^{3} \left(\frac{vy}{2} - r\right)}{12h} \right]
\pm \frac{vy \varphi_{xx}}{8h \varphi_{x}} \pm \frac{\varphi_{x}^{2} \kappa}{24} \mp \frac{vy \varphi_{x} \varphi_{xx}}{24h} - \frac{\varphi_{x}^{2} \kappa (\theta - vy)}{6hv} \mp \frac{vy \varphi_{xx}^{2}}{16\varphi_{x}^{2}} \mp \frac{vy \varphi_{x}^{2}}{4h^{2}} \pm \frac{v\varphi_{x}^{2}}{24y} \mp \frac{vy \varphi_{x} \varphi_{xxx}}{24} \right]$$
(25)

$$\hat{K}_{i-1,j\pm 1} = -\hat{K}_{i+1,j\pm 1} - \frac{vy\varphi_{x}}{12h^{2}} - \frac{vy\varphi_{x}^{3}}{12h^{2}} \mp \frac{\varphi_{x}\kappa (\theta - vy)}{12vh} \mp \frac{\varphi_{x}^{3}\kappa (\theta - vy)}{12vh} - \rho^{2} \frac{vy\varphi_{x}}{3h^{2}} + \rho \left[\pm \frac{\varphi_{x} \left(\frac{vy}{2} - r \right)}{6h} \pm \frac{vy\varphi_{xx}}{4h\varphi_{x}} \pm \frac{\varphi_{x}^{3} \left(\frac{vy}{2} - r \right)}{6h} \mp \frac{vy\varphi_{x}\varphi_{xx}}{12h} \right], \tag{26}$$

$$\hat{K}_{i\pm 1,j} = \frac{vy\varphi_{x}^{3}}{12h^{2}} \mp \frac{h\varphi_{xx}^{2}\left(\frac{vy}{2} - r\right)}{6} \mp \frac{\varphi_{x}^{4}\left(\frac{vy}{2} - r\right)}{12h} \pm \frac{5\left(\frac{vy}{2} - r\right)\varphi_{x}^{2}}{12h} \pm \frac{yhv\varphi_{xxxx}}{48} \mp \frac{h\varphi_{xx}v}{24y} \\
-\frac{\varphi_{x}\kappa}{12vy} - \frac{5vy\varphi_{x}}{12h^{2}} \pm \frac{5vy\varphi_{xx}}{24h} + \frac{v\varphi_{x}}{12y} \mp \frac{\varphi_{x}^{2}hv}{24y} - \frac{\varphi_{x}^{3}\left(\frac{vy}{2} - r\right)^{2}}{6vy} + \frac{vy\varphi_{xxx}}{24} \\
\pm \frac{\varphi_{x}h\left(\frac{vy}{2} - r\right)\varphi_{xxx}}{24} \pm \frac{vy\varphi_{x}^{2}\varphi_{xx}}{8h} + \frac{\left(\frac{vy}{2} - r\right)\varphi_{x}\varphi_{xx}}{12} \mp \frac{vyh\varphi_{xx}\varphi_{xxx}}{16\varphi_{x}} \pm \frac{h\kappa}{24vy} + \frac{(\theta - vy)\varphi_{xx}}{24vy} \\
\mp \frac{\varphi_{x}^{2}h\left(\frac{vy}{2} - r\right)^{2}\varphi_{xx}}{6vy} \pm \frac{\varphi_{x}^{2}h\kappa}{24vy} + \rho^{2}\left[\frac{vy\varphi_{x}}{3h^{2}} \mp \frac{vy\varphi_{xx}}{6h}\right] \\
+\rho\left[\frac{v\varphi_{xx}}{4\varphi_{x}} \mp \frac{h\varphi_{xx}v}{24} \mp \frac{hv\varphi_{xx}^{2}}{8\varphi_{x}^{2}} + \frac{v\varphi_{x}}{12} - \frac{\varphi_{x}\left(\frac{vy}{2} - r\right)}{6y} \mp \frac{h\left(\frac{vy}{2} - r\right)\varphi_{xx}}{6y} \pm \frac{\varphi_{x}^{2}\kappa}{3hv} + \frac{(\theta - vy)}{3hv}\right], \tag{27}$$

$$\hat{K}_{i,j\pm 1} = \frac{\varphi_{x}^{3}\varphi_{xx}\left(\frac{vy}{2} - r\right)}{4} \pm \frac{\varphi_{x}^{3}h\left(\frac{vy}{2} - r\right)\kappa\left(\theta - vy\right)\varphi_{xx}}{4v^{2}y} \mp \frac{\varphi_{x}^{2}h\kappa\left(\theta - vy\right)\varphi_{xxx}}{8v} - \frac{5vy\varphi_{x}^{3}}{12h^{2}} + \frac{\varphi_{x}^{3}v}{12y} - \frac{\varphi_{x}^{3}\kappa^{2}\left(\theta - vy\right)^{2}}{6yv^{3}} + \frac{vy\varphi_{x}}{12h^{2}} \mp \frac{\varphi_{x}^{3}h\kappa}{12y} \pm \frac{\varphi_{x}^{3}h\kappa^{2}\left(\theta - vy\right)}{12v^{2}y} \mp \frac{5\kappa\varphi_{x}^{3}\left(\theta - vy\right)}{12vh} + \frac{vy\varphi_{x}\varphi_{xx}^{2}}{8} + \frac{\kappa\varphi_{x}^{3}\left(\theta - vy\right)}{12vy} + \frac{\kappa\varphi_{x}^{3}}{6} \pm \frac{\varphi_{x}\kappa\left(\theta - vy\right)}{12vh} \pm \frac{\varphi_{x}h\varphi_{xx}^{2}\kappa\left(\theta - vy\right)}{8v} - \frac{vy\varphi_{x}^{2}\varphi_{xxx}}{8} + \rho^{2}\frac{vy\varphi_{x}}{3h^{2}} + \rho\left[\pm \frac{vy\varphi_{x}\varphi_{xx}}{12h} \mp \frac{\varphi_{x}^{3}\left(\frac{vy}{2} - r\right)}{6h} \pm \frac{h\varphi_{x}\kappa\left(\theta - vy\right)\varphi_{xx}}{4vy} \mp \frac{vy\varphi_{xx}}{4h\varphi_{x}} + \frac{v\varphi_{x}\varphi_{xx}}{4} \mp \frac{\varphi_{x}\left(\frac{vy}{2} - r\right)}{6h}\right]$$
(28)

$$\hat{K}_{i,j} = \frac{vy\varphi_{x}^{2}\varphi_{xxx}}{4} - \frac{\varphi_{x}^{3}\varphi_{xx}\left(\frac{vy}{2} - r\right)}{2} - \frac{vy\varphi_{x}\varphi_{xx}^{2}}{4} - \frac{\varphi_{x}^{3}v}{6y} - \frac{\varphi_{x}^{3}\kappa}{6vy} - \frac{\varphi_{x}^{3}\kappa}{6vy} - \frac{\kappa}{3}\frac{\varphi_{x}^{3}}{3} + \frac{\varphi_{x}^{3}(\frac{vy}{2} - r)^{2}}{3yv^{3}} + \frac{5vy\varphi_{x}}{6h^{2}} + \frac{5vy\varphi_{x}^{3}}{6h^{2}} - \frac{\left(\frac{vy}{2} - r\right)\varphi_{x}\varphi_{xx}}{6} - \frac{vy\varphi_{xxx}}{12} + \frac{\varphi_{x}^{3}\left(\frac{vy}{2} - r\right)^{2}}{3vy} - \frac{v\varphi_{xx}}{6y} + \frac{\varphi_{x}\kappa}{6vy} - \frac{\varphi_{xx}^{2}(\frac{vy}{2} - r)}{3v^{2}} - \frac{\varphi_{xx}^{2}(\frac{vy}{2} - r)}{2} - \frac{\varphi_{xx}^$$

where $\hat{K}_{i,j}$ is the coefficient of $U_{i,j}(\tau)$. For the sake of readability we drop the subindex i on the derivatives of φ and the subindex j on y, respectively. Analogously we have

$$\begin{split} \hat{M}_{i+1,j\pm 1} &= \hat{M}_{i-1,j\mp 1} = \pm \rho \frac{\varphi_{x}^{2}}{24}, \\ \hat{M}_{i,j\pm 1} &= \frac{\varphi_{x}^{3}}{12} \mp \frac{\varphi_{x}^{3}h}{12y} \pm \frac{\varphi_{x}^{3}h\kappa \ (\theta - vy)}{12v^{2}y}, \\ \hat{M}_{i\pm 1,j} &= \frac{\varphi_{x}^{3}}{12} \mp \frac{\varphi_{x}^{4}h \left(\frac{vy}{2} - r\right)}{12vy} \pm \frac{\varphi_{x}^{2}h\varphi_{xx}}{8} \mp \rho \frac{\varphi_{x}^{2}h}{12y} \text{ and} \\ \hat{M}_{i,j} &= \frac{2\varphi_{x}^{3}}{3} - \frac{\varphi_{x}^{3}h^{2}\varphi_{xx} \left(\frac{vy}{2} - r\right)}{2vy} - \frac{\varphi_{x}h^{2}\varphi_{xx}^{2}}{4} + \frac{\varphi_{x}^{2}\varphi_{xxx}h^{2}}{4} - \rho \frac{\varphi_{x}\varphi_{xx}h^{2}}{2y}, \end{split}$$

as coefficients of $\partial_{\tau}U_{i,j}(\tau)$. With the usage of $z \in \overset{\circ}{G}$ we have

$$K_z(\hat{z}) = \hat{K}_{n_1, n_2}$$
 as well as $M_z(\hat{z}) = \hat{M}_{n_1, n_2}$ (31)

for

$$\hat{z} = (x_{n_1}, y_{n_2})$$

with $n_1 \in \{i-1, i, i+1\}$ and $n_2 \in \{j-1, j, j+1\}$. Thus (24) corresponds to a linear system on G.

4.2. Treatment of the boundary conditions

The first boundary is the *boundary* $x = x_{\min}$, which corresponds to the boundary at S = 0 of the original problem. For this boundary we have to discount the option price at time T to the appropriate time. Taking into account the transformations $\tau = T - t$ and $u = e^{r\tau}V/K$ this leads to the Dirichlet boundary condition

$$u(x_{\min}, y, \tau) = u(x_{\min}, y, 0)$$
 for all $\tau \in [0, \tau_{\max}]$ and all $y \in [y_{\min}, y_{\max}]$.

The next boundary we discuss is the *boundary* $x = x_{\text{max}}$, which corresponds to the boundary at $S = S_{\text{max}}$ of the original problem. For a Power Put with power p we have

$$\lim_{S\to\infty}V(S,\sigma,t)=0,$$

which we approximate at the artificial boundary S_{max} by $V_S(S_{\text{max}}, \sigma, t) = 0$, $V_{SS}(S_{\text{max}}, \sigma, t) = 0$, $V_{S\sigma}(S_{\text{max}}, \sigma, t) = 0$,

$$V_t - rV = 0$$
.

Using $\tau = T - t$ and $u = e^{r\tau}V/K$ yields $u_{\tau} = 0$ and thus the Dirichlet boundary condition

$$u(x_{\text{max}}, y, \tau) = u(x_{\text{max}}, y, 0) \quad \text{for all } \tau \in [0, \tau_{\text{max}}] \text{ and all } y \in [y_{\text{min}}, y_{\text{max}}].$$
 (32)

The third boundary to discuss is the boundary $y = y_{\min}$ with $x \notin \{x_{\min}, x_{\max}\}$, which corresponds to the boundary $\sigma = \sigma_{\min}$ with $S \notin \{S_{\min}, S_{\max}\}$. We will treat this boundary just like the inner of the computational domain, using Eqs. (25)–(29). This requires the usage of ghost-points $U_{i-1,-1}$, $U_{i,-1}$ and $U_{i+1,-1}$ when discretising at the points $(x_i, y_0) \in G$ for $i = 1, \ldots, N-1$. So we need a fourth order accurate expression for the ghost-points $U_{i,-1}$ for $i = 0, \ldots, N$. We use the following extrapolation formula

$$U_{i,-1} = 4U_{i,0} - 6U_{i,1} + 4U_{i,2} - U_{i,3} + \mathcal{O}\left((\Delta y)^4\right)$$

for i = 0, ..., N. The same procedure is used for the ghost-points for the matrix M_h when using the equations in (30).

The last boundary we discuss is the boundary at boundary $y = y_{\text{max}}$ with $x \notin \{x_{\text{min}}, x_{\text{max}}\}$, which is corresponding to the boundary $\sigma = \sigma_{\text{max}}$ with $S \notin \{S_{\text{min}}, S_{\text{max}}\}$ of the untransformed problem. We treat this boundary similar as the boundary at y_{min} and use Eqs. (25)–(29). The scheme then uses, when discretising at the points $(x_i, y_M) \in G$ for $i = 1, \dots, N-1$, the ghost-points $U_{i-1,M+1}$, $U_{i,M+1}$ and $U_{i+1,M+1}$ for $i = 1, \dots, N-1$. This means that we have to find an expression for the ghost-points $U_{i,M+1}$, $i = 0, \dots, N$. We approximate the values at these ghost-points again using extrapolation,

$$U_{i,M+1} = 4U_{i,M} - 6U_{i,M-1} + 4U_{i,M-2} - U_{i,M-3} + \mathcal{O}\left((\Delta y)^4\right)$$

for $i = 0, \dots, N$. Again, the same procedure is used for the ghost-points for the matrix M_h while using the equations in (30).

4.3. Time discretisation

With the results from the previous sections we obtain a semi-discrete system of the form

$$\sum_{\hat{z} \in G} \left[M_z(\hat{z}) \partial_{\tau} U_{i,j}(\tau) + K_z(\hat{z}) U_{i,j}(\tau) \right] = g(z) \tag{33}$$

for each point z of the grid G, which is defined in (8) and $\Delta x = \Delta y = h$ for some h > 0 is used. The function g(z) has only non-zero values at the boundaries x_{\min} and x_{\max} .

We use a time grid of the form

$$\left\{\frac{\varDelta\tau}{4},\frac{\varDelta\tau}{2},\frac{3\varDelta\tau}{4},\varDelta\tau,2\varDelta\tau,3\varDelta\tau,\ldots\right\},$$

where the first time steps have step size $\frac{\Delta \tau}{4}$ and the following have $\Delta \tau$. For these first four time steps, we use the implicit Euler scheme, and obtain

$$\sum_{\hat{z} \in G} \left[M_z(\hat{z}) + \frac{\Delta \tau}{4} K_z(\hat{z}) \right] U_{i,j}^{n+1} = \sum_{\hat{z} \in G} M_z(\hat{z}) U_{i,j}^n + \frac{\Delta \tau}{4} g(z)$$

with n=0,1,2,3 for each grid-point $z\in G$. This approach is suggested in [23] when dealing with non-smooth initial conditions. For the following time steps we use a Crank–Nicolson-type time discretisation, leading to

$$\sum_{\hat{z} \in G} \left[M_z(\hat{z}) + \frac{\Delta \tau}{2} K_z(\hat{z}) \right] U_{i,j}^{n+1} = \sum_{\hat{z} \in G} \left[M_z(\hat{z}) - \frac{\Delta \tau}{2} K_z(\hat{z}) \right] U_{i,j}^{n+1} + (\Delta \tau) g(z)$$

with $n \ge 4$ on each point z of the grid G. We observe that we have only non-zero values on the compact computational stencil as $M_x(\hat{x})$ and $K_x(\hat{x})$ have this property. For the Crank–Nicolson time discretisation this compact scheme has consistency order two in time and four in space for $\varphi(x) = x$ and $\rho = 0$ or is essentially high-order compact in space otherwise.

5. Numerical experiments

In this section we present the results of our numerical experiments for the compact scheme using (25)–(30), whose boundary conditions were derived in Section 4.2. If not stated otherwise, we will use the following default model parameters

$$\kappa = 1.1, \quad \theta = 0.15, \quad v = 0.1, \quad r = \ln(1.05), \quad K = 100, \quad T = 0.25.$$

The initial condition for the European (Power) Put after transformation as in Section 2 is given by

$$u(x, y, 0) = K^{p-1} \max \left(1 - e^{\varphi(x)}, 0\right)^{p}, \tag{34}$$

where the non-differentiable point of the initial condition is at $x_K = \varphi^{-1}(0)$.

5.1. Choice of the zoom function

In our numerical experiments we use the zoom function

$$\hat{S} = \varphi(x) = \frac{\sinh(c_2 x + c_1(1 - x))}{\zeta},\tag{35}$$

proposed in [13], with $c_1 = \operatorname{asinh}(\zeta \hat{S}_{\min})$, $c_2 = \operatorname{asinh}(\zeta \hat{S}_{\max})$ and $\zeta > 0$. The non-differentiable point of the initial condition hence is at

$$x_K = \varphi^{-1}(0) = \frac{\operatorname{asinh}(0) - c_1}{c_2 - c_1} = \frac{-\operatorname{asinh}(\zeta \, \hat{S}_{\min})}{\operatorname{asinh}(\zeta \, \hat{S}_{\max}) - \operatorname{asinh}(\zeta \, \hat{S}_{\min})}.$$

Using the definitions of c_1 and c_2 this can be rearranged to

$$\hat{S}_{\min} = \frac{\sinh\left(\frac{x_K}{x_K - 1} \operatorname{asinh}(\zeta \hat{S}_{\max})\right)}{\zeta}.$$
(36)

Hence, \hat{S}_{min} can be set by choosing x_K in reasonable bounds as well as choosing S_{max} , which gives \hat{S}_{max} , for a given ζ . The fact that x_K can be chosen is very helpful, since if the non-differentiable point is on the grid the numerical convergence order may be reduced to two in practice. Hence, we choose the grid such that the point x_K in the middle of two consecutive grid points on the finest grid. This procedure of shifting the grid has been suggested, for example, in [22].

In the numerical experiments reported below we choose

$$S_{\min} = Ke^{\hat{S}_{\min}}, \qquad S_{\max} = 2K, \qquad \sigma_{\min} = 0.05, \quad \sigma_{\max} = 0.25.$$

Fig. 2 shows the influence of the parameter ζ on the zoom in Eq. (35), taking into account both transformations, $\hat{S} = \ln{(S/K)}$ and $x = \varphi^{-1}(\hat{S})$. The different values for x_K , which depends on ζ , are chosen in such a way that the focus on the values around S = 0 is not too pronounced, compare Eq. (36). We observe that for smaller values of $\zeta > 0$ there is less zoom. So with $\zeta \to 0$ the zoom function is approaching the linear transformation $\varphi(x) = (\hat{S}_{\text{max}} - \hat{S}_{\text{min}})x + \hat{S}_{\text{min}}$ with $x \in [0, 1]$. With a larger value of ζ there is a stronger focus on our area of interest around the exercise price K.

The aim is to find an 'optimal' value for ζ to be used in practical computations. The larger ζ , the smaller the error around K, but on the other hand the error in other parts of the domain increases when having a stronger zoom, because an increasing number of grid points in the area around K automatically results into a decreasing amount of grid points in other areas and vice versa. There has to be a balance between the error in the area around K and the error in other parts of the domain. The overall order of convergence should be looked at to achieve this balance and thus to get a good value for ζ . We expect the numerical convergence order to increase at first with rising ζ and then decrease again after a certain 'optimal' strength of zoom is reached.

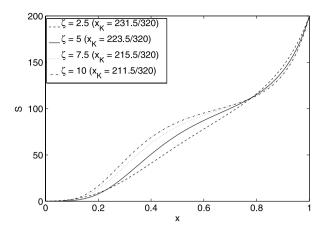


Fig. 2. Different zoom examples with K = 100.

5.2. Numerical convergence

We now study the numerical errors of the discretisation as $h \to 0$ for fixed parabolic mesh ratio $\Delta \tau/h^2$, using different values for ζ and ρ . We compute an approximation of the solution of the transformed problem, which is given by Eq. (7), and then transform it back into the original variables. For the relative l^2 - and l^∞ -error plots a reference solution is computed on a fine grid with $h_{\rm ref}=0.003125$. For the relative l^2 -errors we use

$$\frac{\|U_{\text{ref}} - U\|_{l^2}}{\|U_{\text{ref}}\|_{l^2}}$$

and for the l^{∞} -error we use

$$||U_{\text{ref}} - U||_{l^{\infty}}$$
,

where $U_{\rm ref}$ denotes the reference solution and U is the approximation. We expect the error to behave like $\mathcal{O}\left(h^k\right)$ for some k. If we plot the logarithm of the error against the logarithm of the number of grid points, the slope of this log-log plot gives the numerical convergence order of the scheme. Due to the initial condition of the transformed problem not being smooth everywhere, we observe that the log-log plots do not always produce a straight line, e.g. for a plain vanilla Put option. For a smooth initial condition the log-log plots of the errors give an almost straight line, e.g. for the Power Put option. The numerical convergence order indicated in the figures below is always computed as the slope of the linear least square fit of the error points. For comparison we additionally plot the results for a standard discretisation (SD), which means that the standard central difference operator is used in (7) as well as

$$\varphi(x) = \left(\hat{S}_{\text{max}} - \hat{S}_{\text{max}}\right)x + \hat{S}_{\text{min}}.$$

In this way all discretisations considered here operate on the same spatial grid and a meaningful comparison can occur. We use $\Delta \tau = 0.4h^2$ for all convergence plots, although we note that the dependence of the numerical convergence order on the choice of the parabolic mesh ratio is marginal. This is in line with the results of our numerical stability study reported below in Section 5.3.

Figs. 3 and 4 show log–log plots of the relative l^2 - and l^∞ -error of the approximations with respect to the reference solution in the Heston–Hull–White model ($\rho=0$) for a European Put option for different values for the number of grid points and with different zooms. In this way the influence of the zoom can be observed. The theoretical consistency order in this case is four. Looking at the relative l^2 -error we observe that the numerical convergence orders vary from 3.75 to 4.29, which agrees very well with the theoretical order for all zooms. We can also see that the convergence order rises until $\zeta=5$ and then declines again, so $\zeta\approx 5$ seems to be the best choice. The lowest relative l^2 -error is always obtained when using $\zeta=10$.

The more useful error in practice is probably the l^{∞} -error, as it shows the highest difference between the reference solution and the approximation. When looking at Fig. 4 we see that the l^{∞} -error and the l^2 -error have a very similar behaviour. The convergence orders vary from 3.00 to 4.20, again having the best order for $\zeta \approx 5$. When using the finest grid the errors for $\zeta = 5$ and $\zeta = 10$ are almost identical, but with rougher grids the error with $\zeta = 10$ is again clearly the lowest. For both error plots we observe that the zoom has its biggest impact when looking at a rough grid, because the error then decreases significantly with an increasing zoom. The HOC discretisations have significantly lower error values and higher convergence orders when comparing them to the standard discretisation. Overall, choosing $\zeta \approx 5$ for the Heston–Hull–White model ($\rho = 0$) seems to be the best choice with respect to the convergence order.

In Figs. 5 and 6 we plot the relative l^2 - and l^∞ -error for a European Put option in the Heston model with $\rho = -0.1$. This means that the theoretical consistency order is only two, see Eq. (22). We observe in Fig. 5 that the relative l^2 -error varies

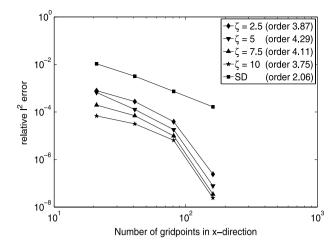


Fig. 3. Relative l^2 -error Heston model $\rho = 0$.

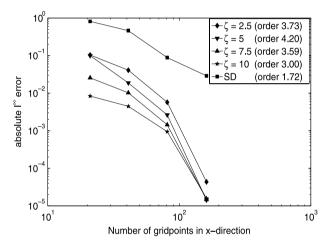


Fig. 4. Absolute l^{∞} -error Heston model $\rho = 0$.

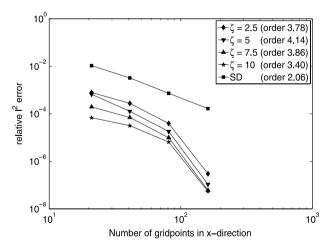


Fig. 5. Relative l^2 -error Heston model $\rho = -0.1$.

from 3.40 to 4.14. These values are far above the theoretical consistency order. In fact, using the Version 3 discretisation scheme we obtain a convergence order close to the order using the Heston–Hull–White model. The order of the relative l^2 -error is again rising until $\zeta = 5$ and declining afterwards, but has its lowest values when using $\zeta = 10$. The l^∞ -error in

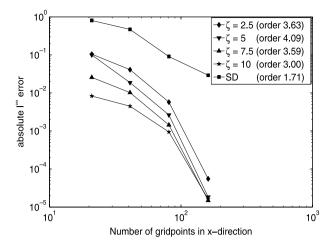


Fig. 6. Absolute l^{∞} -error Heston model $\rho = -0.1$.

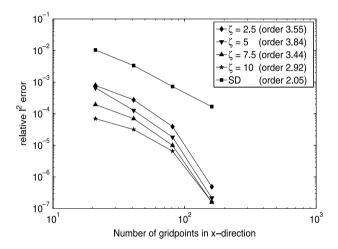


Fig. 7. Relative l^2 -error Heston model $\rho = -0.4$.

Fig. 6 behaves similar to the l^{∞} -error in the Heston–Hull–White model. Here the convergence order values vary from 3.00 to 4.09, having its highest value for $\zeta=5$. With the finest grid the difference of the error when using $\zeta=10$ and using $\zeta=5$ is again very slim. The biggest impact of increasing the zoom in either error plot can be again seen when having a rough grid, because then increasing the zooming leads to significantly lower errors. Similar as in the Heston–Hull–White model the convergence order results are the best when choosing $\zeta=5$. For both errors we can again see that the essentially high-order compact discretisations have significantly lower error values and higher convergence orders than the standard discretisation.

Figs. 7 and 8 show the relative l^2 - and l^∞ -error for an European Put option in the Heston model with $\rho=-0.4$. The theoretical consistency orders of the errors are again two. In Fig. 7 we can see that the convergence order for the relative l^2 -error varies from 2.92 to 3.84, which is again significantly higher than the theoretical order. The convergence order deteriorates slightly for smaller values of ρ but is still an order better than for the standard discretisation. As expected the best convergence order, which is still very close to four, will be achieved when using $\zeta=5$. From Fig. 8 we find that for the l^∞ -error the convergence order gets lower with lowering the value of ρ . The convergence orders vary from 2.98 to 3.86, where $\zeta=5$ leads again to the highest value, which is still close to four and thus highly above the theoretical value of the consistency error order. As in the two previous cases the zoom has his highest strengths for the relative l^2 -error as well as for the l^∞ -error when using a very rough grid. For both the relative l^2 -error and the l^∞ -error we can again see that the essentially high-order compact schemes have significantly lower error values and higher convergence orders than the standard discretisation.

With Figs. 3–8 we recover the numerical observation given in Section 3.2 and can confirm that Version 3 leads to a high-order compact scheme.

For all the discussed European Put options the best results for the convergence order is obtained when using $\zeta = 5$. This value seems to give a good balance between the error around K and the other regions for the zoom. Even though the scheme

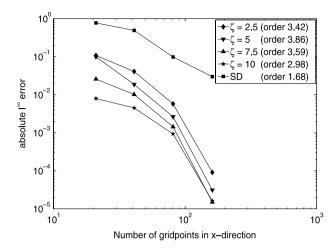


Fig. 8. Absolute l^{∞} -error Heston model $\rho = -0.4$.

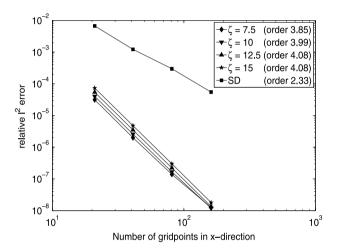


Fig. 9. Relative l^2 -error Power Option Heston model $\rho=0$, p=2.

has a theoretical consistency order equal to four only for the Heston–Hull–White model ($\rho=0$), the application showed, that we achieve a numerical convergence order close to four for the Heston model with $\rho \neq 0$ as well.

We now consider the case of European Power Put options in the Heston model. The only difference to a plain vanilla European Put is, that the final condition is taken to the power p, see (6), which yields to (34) after transformation. The grid was shifted in a similar manner as above, avoiding x_k as a grid point.

It can be clearly seen that in Figs. 9 and 10, denoted to the relative l^2 -error in the cases $\rho=0$ and $\rho=-0.4$ when p=2, the lines in the log-log plots are much closer to straight lines than in the cases of the vanilla Put options with p=1, which can be explained with the initial condition of the transformed problem being smoother. The convergence orders of the relative l^2 -errors range from 3.85 to 4.08 for the Heston-Hull-White ($\rho=0$) Power Put with power p=2 and from 3.22 to 3.40 for the Power Put in the Heston model with $\rho=-0.4$, where the orders are increasing with increasing zoom strength. The differences of about 0.6 between the orders in the Heston model with $\rho=0$ and $\rho=-0.4$ is not very large considering the difference of the theoretical orders. So we can again see that the convergence order for $\rho=-0.4$ is far beyond its theoretical order of two. We can see that the HOC schemes for $\rho=0$ as well as the essentially high-order compact discretisations for $\rho=-0.4$ outperform the standard discretisation in terms of error values and convergence orders significantly.

In Figs. 11 and 12 we can see the convergence orders in the Heston–Hull–White model ($\rho=0$) and the Heston model with $\rho=-0.4$ when p=3. The differences between the plots are not as big as the theoretical consistency error order may indicate. Even though in the Heston model with $\rho=-0.4$ the scheme has a theoretical consistency error of order two, it produces a convergence order from 3.50 to 3.69 depending on the zoom strength ζ , whereas the orders in the Heston–Hull–White model with $\rho=0$, where we have a theoretical consistency order of four, vary from 4.04 to 4.10. In both situations the standard discretisation is outperformed on behalf of convergence order and error values.

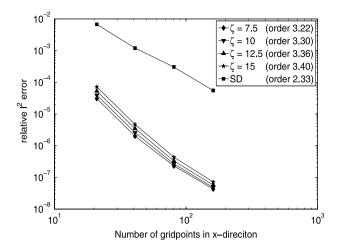


Fig. 10. Relative l^2 -error Power Option Heston model $\rho = -0.4$, p = 2.

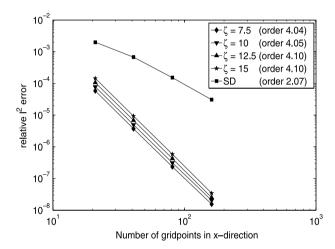


Fig. 11. Relative l^2 -error Power Option Heston model $\rho = 0$, p = 3.

5.3. Numerical stability study

In the particular case of a uniform grid, i.e. $\varphi(x) = x$, the scheme developed here reduces to the high-order compact scheme presented in [17], where unconditional (von Neumann) stability is proved for $\rho = 0$. An additional stability analysis performed in [18] suggests that the scheme is also unconditionally stable for general choice of parameters. For the present scheme on a non-uniform grid, a similar von Neumann analysis, analytical or numerical, appears to be out of reach as the expression for the amplification factor is formidable and consists of high-order polynomials in a two-digit number of variables. To validate the stability of the scheme for general parameters, we therefore perform additional numerical stability tests. We remark that in our numerical experiments we observe a stable behaviour throughout.

We compute numerical solutions for varying values of the parabolic mesh ratio $c = \Delta \tau / h^2$ and the mesh width h. Plotting the associated relative l^2 -norm errors in the plane should allow us to detect stability restrictions depending on c or oscillations that occur for high cell Reynolds number (large h). This approach for a numerical stability study was also used in [17,14].

We show results for the European Put option in the Heston Model only, since the Power Puts only differ in the initial conditions and give similar results. For our stability plots we use c = k/10 with k = 1, ..., 10, and a descending sequence of grid points in the x-direction, starting with six grid points (since $x \in [0, 1]$ it follows $h \le 0.2$), and doubling the number of points (halving h) in each step. The zoom parameter $\zeta = 5$ is used.

Figs. 13 and 14 show the stability plots for the Heston-Hull-White model ($\rho=0$) and for the Heston model with $\rho=-0.4$. We observe that the influence of the parabolic mesh ratio c on the relative l^2 -error is only marginal and the relative error does not exceed 8×10^{-4} as a value for both stability plots. We can infer that there does not seem to be a stability condition on c for either situation. For increasing values of b, which also result in a higher cell Reynolds number,

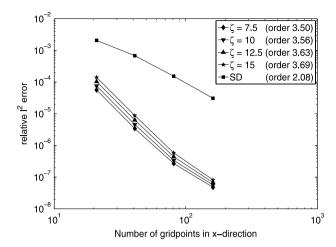


Fig. 12. Relative l^2 -error Power Option Heston model $\rho = -0.4$, p = 3.

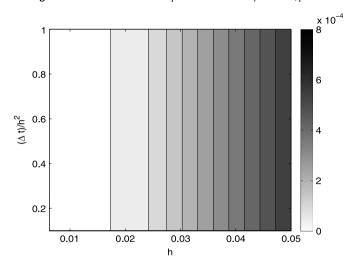


Fig. 13. Stability plot of the relative l^2 -error for $\rho = 0$.

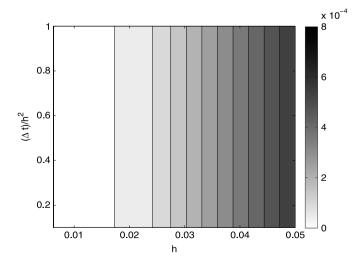


Fig. 14. Stability plot of the relative l^2 -error for $\rho = -0.4$.

the error grows gradually, and no oscillations in the numerical solutions occur. The stability plot for the Heston model with $\rho = -0.1$ looks similar (not shown here) and does not indicate any conditions on c or h either.

6. Conclusion

We have presented new high-order compact finite difference schemes for option pricing under stochastic volatility on non-uniform grids. The resulting schemes are fourth-order accurate in space and second-order accurate in time for vanishing correlation. In our numerical convergence study we obtain high-order numerical convergence also for non-zero correlation and non-smooth payoffs which are typical in option pricing. In all numerical experiments a comparative standard second-order discretisation is significantly outperformed. We have conducted a numerical stability study which seems to indicate unconditional stability of the scheme. In our numerical experiments we observe a stable behaviour for all choices of parameters.

It would be interesting to consider extensions of this scheme to the American option pricing problem, where early exercise of the option is possible. In this case, one has to solve a free boundary problem. It can be written as a linear complementarity problem which could be discretised using the schemes given here. To retain the high-order convergence one would need to combine the high-order discretisation with a high-order resolution of the free boundary. This extension is beyond the scope of the present paper, and we leave it for future research.

Appendix. Coefficients for Version 2 and Version 4

In this section we give the coefficients of the semi-discrete schemes for Version 2 and Version 4. We do not include the coefficients for Version 1 as this version always resulted into a second-order numerical convergence error in the numerical study.

A.1. Coefficients for Version 2

When discretising Eq. (21) with the central difference operator in the x- and in the y-direction, we get the following coefficients for the Version 2 scheme

$$\begin{split} \hat{K}_{i-1,j\pm 1} &= \frac{vy\varphi_{x}^{2}\varphi_{xxx}}{12h} \pm \frac{y\varphi_{x}^{3}\kappa}{12h} \pm \frac{\varphi_{x}^{4}\kappa}{12v^{2}} - \frac{vy\varphi_{x}}{12h^{2}} - \frac{vy\varphi_{xx}}{24h} \pm \frac{y\varphi_{x}^{4}\kappa}{24} + \frac{\varphi_{x}^{2}r}{12h} \pm \frac{\varphi_{xx}\kappa\varphi_{x}^{2}\theta}{24v} - \frac{vy\varphi_{x}^{2}}{24h} \\ &\pm \frac{\varphi_{x}^{4}r}{24y} \mp \frac{\varphi_{x}^{2}r}{12y} \mp \frac{y\varphi_{xx}\kappa}{24} \pm \frac{\kappa\varphi_{x}^{2}\theta}{12hv} \mp \frac{\varphi_{x}^{4}\kappa}{24v} \mp \frac{\varphi_{x}^{4}\kappa}{12v} \\ &+ \rho \left[\mp \frac{\varphi_{x}^{2}\left(\frac{vy}{2} - r\right)\varphi_{xx}}{24} \pm \frac{vy\varphi_{x}\varphi_{xxx}}{48} \mp \frac{v\varphi_{x}^{2}}{12y} \mp \frac{vy\varphi_{xx}^{2}}{48} \pm \frac{v\varphi_{x}^{4}}{24y} \mp \frac{\varphi_{x}^{4}\kappa}{24} \pm \frac{vy\varphi_{x}^{2}}{4h^{2}} \pm \frac{\varphi_{x}^{3}\left(\frac{vy}{2} - r\right)}{6h} \right] \\ &\pm \frac{vy\varphi_{x}\varphi_{xx}}{12h} + \frac{\varphi_{x}^{4}\kappa}{6hv} + \frac{(\theta - vy)}{6h^{2}} \right] + \rho^{2} \left[-\frac{vy\varphi_{x}^{3}}{6h^{2}} \mp \frac{v\varphi_{x}^{2}\varphi_{xx}}{8} - \frac{vy\varphi_{x}^{2}\varphi_{xx}}{12h} \right], \\ \hat{K}_{i+1,j\pm 1} &= -\hat{K}_{i-1,j\pm 1} \pm \frac{y\varphi_{x}^{3}\kappa}{6h} - \frac{vy\varphi_{x}}{6h^{2}} \mp \frac{\kappa\varphi_{x}^{3}\theta}{6hv} \pm \frac{\rho\varphi_{x}^{3}\left(\frac{vy}{2} - r\right)}{3h} \pm \frac{\rho vy\varphi_{x}\varphi_{xx}}{6h} - \frac{\rho^{2}vy\varphi_{x}^{3}}{3h^{2}}, \\ \hat{K}_{i,j\pm 1} &= -\frac{vy\varphi_{x}^{3}}{2h^{2}} \pm \frac{y\varphi_{x}^{3}\kappa}{3h} \mp \frac{\kappa\varphi_{x}^{3}\theta}{3hv} + \frac{v\varphi_{x}^{3}}{6y} \mp \frac{y\varphi_{x}h\varphi_{xx}^{2}\kappa}{8} \mp \frac{y\varphi_{x}^{3}h\kappa}{8x} + \frac{\rho\psi_{x}^{3}\kappa}{4vv} - \frac{\varphi_{x}^{5}\kappa^{2}\theta^{2}}{6v^{3}y} \\ - \frac{vy\varphi_{x}^{2}\varphi_{xxx}}{3h} \mp \frac{h\varphi_{x}^{3}\kappa}{3hv} + \frac{v\varphi_{x}^{3}}{6y} \mp \frac{y\varphi_{x}h\varphi_{xx}^{2}\kappa}{8} \mp \frac{y\varphi_{x}^{3}h\kappa}{8x} + \frac{\varphi_{x}^{5}\kappa\theta}{4vv} - \frac{\varphi_{x}^{5}\kappa^{2}\theta^{2}}{6v^{3}y} \\ + \frac{vy\varphi_{x}\varphi_{xx}}{8} \pm \frac{\varphi_{x}^{5}h\kappa}{4v^{2}} + \frac{\varphi_{x}^{5}\kappa^{2}\varphi_{xx}}{4v^{2}} - \frac{v\varphi_{x}^{5}\kappa}{8v} + \frac{\psi_{x}^{5}\kappa}{4vv} + \frac{\psi_{x}^{5}\kappa}{8v} + \frac{\psi_{x}^{5}\kappa}{8v} + \frac{\psi_{x}^{5}\kappa}{3v} + \frac{\psi_{x}^{5}\kappa}{8v} + \frac{\psi_{x}^{5}\kappa}{4vv} + \frac{\psi_{x}^{5}\kappa}{8v} + \frac{\psi_{x}^{5}$$

$$\mp \frac{\varphi_x^2 h \varphi_{xx} r^2}{6vy} - \frac{\kappa \varphi_x^3 \theta}{12vy} \pm \frac{h v y \varphi_x \varphi_{xxx}}{48} \mp \frac{\varphi_x^2 r}{3h} \mp \frac{h v y \varphi_{xx} \varphi_{xxx}}{16\varphi_x} - \frac{v y \varphi_x}{3h^2} + \rho^2 \left[\frac{v y \varphi_x^3}{3h^2} \mp \frac{v y \varphi_x^2 \varphi_{xx}}{6h} \right]$$

$$+ \rho \left[\frac{v \varphi_x^3}{12} + \frac{v \varphi_x \varphi_{xx}}{4} \mp \frac{h \varphi_{xx} v \varphi_x^2}{24} \mp \frac{h v \varphi_{xx}^2}{8} \mp \frac{h \varphi_x^2 \left(\frac{v y}{2} - r \right) \varphi_{xx}}{6y} - \frac{\varphi_x^3 \left(\frac{v y}{2} - r \right)}{6y} \pm \frac{\varphi_x^4 \kappa (\theta - v y)}{3hv} \right]$$

$$\begin{split} \hat{K}_{i,j} &= -\frac{\kappa}{6} \frac{\varphi_x^3}{6} + \frac{vy\varphi_x^2\varphi_{xxx}}{4} - \frac{vy\varphi_x\varphi_{xx}^2}{4} - \frac{\varphi_x^5\kappa}{6} + \frac{v\varphi_x^5}{6y} - \frac{v\varphi_x^3}{6y} - \frac{vy\varphi_{xxx}}{12} + \frac{2vy\varphi_x}{3h^2} + \frac{vy\varphi_x^3}{h^2} - \frac{2\varphi_x^5\kappa^2\theta}{3v^2} \\ &+ \frac{\varphi_x^3\varphi_{xx}r}{2} + \frac{\varphi_x\varphi_{xx}r}{6} + \frac{\varphi_x^5\kappa\theta}{2vy} + \frac{y\varphi_x^5\kappa^2}{3v} - \frac{\varphi_x^3r}{3} - \frac{vy\varphi_x^3\varphi_{xx}}{4} - \frac{vy\varphi_x\varphi_{xx}}{12} - \frac{\kappa}{2vy} - \frac{v\varphi_x^3\theta}{3y} - \frac{v\varphi_x}{3y} \\ &+ \frac{\varphi_x^5\kappa^2\theta^2}{3v^3y} + \frac{vy\varphi_x^3}{12} + \frac{\varphi_x^3r^2}{3vy} + \rho \left[-\frac{v\varphi_x^3\varphi_{xx}}{2} - \frac{v\varphi_x^3}{6} - \frac{v\varphi_x\varphi_{xx}}{2} + \frac{\varphi_x^3\left(\frac{vy}{2} - r\right)}{3y} \right] - \rho^2\frac{2vy\varphi_x^3}{3h^2}, \end{split}$$

where $\hat{K}_{i,j}$ is the coefficient of $U_{i,j}(\tau)$. Defining $\hat{M}_{i,j}$ as the coefficient of $\partial_{\tau}U_{i,j}(\tau)$ we get

$$\begin{split} \hat{M}_{i+1,j\pm 1} &= \hat{M}_{i-1,j\mp 1} = \pm \frac{\rho \, \varphi_x^4}{24}, \\ \hat{M}_{i,j\pm 1} &= -\frac{\varphi_x^5}{12} + \frac{\varphi_x^3}{6} \mp \frac{\varphi_x^3 h}{6y} \pm \frac{\varphi_x^5 h}{12y} \pm \frac{\varphi_x^5 h \kappa \, \left(\theta - v y\right)}{12 v^2 y}, \\ \hat{M}_{i\pm 1,j} &= \frac{\varphi_x^3}{12} \mp \frac{\varphi_x^4 h \left(\frac{v y}{2} - r\right)}{12 v y} \pm \frac{\varphi_x^2 h \varphi_{xx}}{8} \mp \frac{\varphi_x^4 h \rho}{12y} \text{ and} \\ \hat{M}_{i,j} &= -\frac{\varphi_x^3 \varphi_{xx} h^2 \left(\frac{v y}{2} - r\right)}{2 v y} - \frac{\varphi_x \varphi_{xx}^2 h^2}{4} + \frac{\varphi_x^5}{6} + \frac{\varphi_x^3}{2} + \frac{\varphi_x^2 h^2 \varphi_{xxx}}{4} - \frac{\rho \varphi_x^3 \varphi_{xx} h^2}{2 y}. \end{split}$$

Using these coefficients instead of the ones given in (25) to (30) in the derivation in Section 4 for the interior of the grid G as well as the boundaries y_{\min} and y_{\max} yields the Version 2 scheme.

A.2. Coefficients for Version 4

In this part of the Appendix we give the coefficients of the Version 4 scheme. When discretising Eq. (21) with the central difference operator in the x- and in the y-direction, we get

$$\begin{split} \hat{K}_{i\pm 1,j} &= \frac{vy\varphi_{x}^{3}}{12h^{2}} \mp \frac{h\varphi_{xx}^{2}\left(\frac{vy}{2} - r\right)}{6} \mp \frac{\varphi_{x}^{4}\left(\frac{vy}{2} - r\right)}{12h} \pm \frac{5\left(\frac{vy}{2} - r\right)\varphi_{x}^{2}}{12h} \pm \frac{yhv\varphi_{xxxx}}{48} \mp \frac{h\varphi_{xx}v}{24y} \\ &- \frac{\varphi_{x}\kappa\left(\theta - vy\right)}{12vy} - \frac{5vy\varphi_{x}}{12h^{2}} \pm \frac{5vy\varphi_{xx}}{24h} + \frac{v\varphi_{x}}{12y} \mp \frac{\varphi_{x}^{2}hv}{24y} - \frac{\varphi_{x}^{3}\left(\frac{vy}{2} - r\right)^{2}}{6vy} + \frac{vy\varphi_{xxx}}{24} \\ &\pm \frac{\varphi_{x}h\left(\frac{vy}{2} - r\right)\varphi_{xxx}}{24} \pm \frac{vy\varphi_{x}^{2}\varphi_{xx}}{8h} + \frac{\left(\frac{vy}{2} - r\right)\varphi_{x}\varphi_{xx}}{12} \mp \frac{vyh\varphi_{xx}\varphi_{xxx}}{16\varphi_{x}} \pm \frac{h\kappa\left(\theta - vy\right)\varphi_{xx}}{24vy} \\ &\mp \frac{\varphi_{x}^{2}h\left(\frac{vy}{2} - r\right)^{2}\varphi_{xx}}{6vy} \pm \frac{\varphi_{x}^{2}h\kappa\left(\theta - vy\right)}{24vy} + \rho^{2}\left[\frac{vy\varphi_{x}^{3}}{3h^{2}} \mp \frac{vy\varphi_{x}^{2}\varphi_{xx}}{6h}\right] + \rho\left[\frac{v\varphi_{x}\varphi_{xx}}{4} + \frac{v\varphi_{x}^{3}}{12} + \frac{v\varphi_{x}^{3}}{24vy} + \frac{v\varphi_{x}^{3}}{24vy} + \frac{v\varphi_{x}^{3}}{24vy} + \frac{v\varphi_{x}^{3}\varphi_{xx}}{24vy} + \frac{v\varphi_{x}^{3}\varphi_{xx}}{24vy} + \frac{v\varphi_{x}^{3}\varphi_{xx}}{24vy} + \frac{v\varphi_{x}^{3}\varphi_{xx}}{24vy} \\ &\pm \frac{\varphi_{x}^{4}\kappa\left(\theta - vy\right)}{6hv} - \frac{\varphi_{x}^{3}\left(\frac{vy}{2} - r\right)}{6y} \mp \frac{\varphi_{x}^{2}h\left(\frac{vy}{2} - r\right)\varphi_{xx}}{6y} \mp \frac{h\varphi_{xx}v\varphi_{x}^{2}}{24} \mp \frac{hv\varphi_{xx}^{2}\varphi_{xx}}{8} \pm \frac{\varphi_{x}^{2}\kappa\left(\theta - vy\right)}{6hv} \right], \\ \hat{K}_{i,j\pm 1} &= \frac{\varphi_{x}^{3}\varphi_{xx}\left(\frac{vy}{2} - r\right)}{4} \pm \frac{\varphi_{x}^{3}h\left(\frac{vy}{2} - r\right)\kappa\left(\theta - vy\right)\varphi_{xx}}{4v^{2}y} \mp \frac{\varphi_{x}^{2}h\kappa\left(\theta - vy\right)\varphi_{xx}}{8v} - \frac{5v\varphi_{x}^{3}}{12h^{2}} + \frac{\varphi_{x}^{3}v}{12y} + \frac{\varphi_{x}^{3}h\kappa^{2}\left(\theta - vy\right)}{12v^{2}} \mp \frac{5\kappa\varphi_{x}^{3}\left(\theta - vy\right)}{12vh} + \frac{vy\varphi_{x}\varphi_{xx}^{2}}{8} + \frac{\varphi_{x}^{3}h\kappa\left(\theta - vy\right)}{12vh} + \frac{\psi_{x}\varphi_{x}^{3}\varphi_{xx}}{8v} + \frac{\varphi_{x}\varphi_{x}^{3}\left(\theta - vy\right)}{12vh} + \frac{\varphi_{x}\varphi_{x}^{3}\left(\theta - vy\right)}{4vy} \mp \frac{\varphi_{x}\varphi_{x}^{3}\left(\theta - vy\right)}{3h^{2}} + \rho\left[\frac{v\varphi_{x}^{3}\varphi_{xx}}{4} \pm \frac{h\varphi_{x}^{3}\kappa\left(\theta - vy\right)\varphi_{xx}}{4vy} \mp \frac{\varphi_{x}^{3}h\varphi_{xx}}{3h} + \frac{\psi_{x}\varphi_{x}^{3}\left(\theta - vy\right)}{3h} \mp \frac{\psi_{x}\varphi_{x}^{3}\left(\theta - vy\right)}{3h} \mp \frac{\psi_{x}\varphi_{x}^{3}\left(\theta - vy\right)}{3h} + \frac{\psi_{x}\varphi_{x}^{3}\left(\theta - vy\right)}{4vy} + \frac{\psi_{x}\varphi_{x}^{3}\left(\theta - vy\right)}{4vy} \mp \frac{\psi_{x}\varphi_{x}^{3}\left(\theta - vy\right)}{3h} \mp \frac{\psi_{x}\varphi_{x}^{3}\left(\theta - vy\right)}{3h} + \frac{\psi_{x}\varphi_{x}^{3}\left(\theta - vy\right)}{4vy} + \frac{\psi_{x}\varphi_{x}^{3}\left(\theta - vy\right)}{4vy} + \frac{\psi_{x}\varphi_{x}^{3}\left(\theta - vy\right)}{4vy} + \frac{\psi_{x}\varphi_{x}^{3}\left(\theta - vy\right)}{4vy} + \frac{\psi$$

$$\begin{split} \hat{K}_{i+1,j\pm 1} &= \frac{\varphi_x^4 \left(\frac{vy}{2} - r\right)}{24h} - \frac{vy\varphi_x^2\varphi_{xx}}{16h} + \frac{\left(\frac{vy}{2} - r\right)\varphi_x^2}{24h} + \frac{vy\varphi_{xx}}{48h} - \frac{vy\varphi_x}{24h^2} - \frac{vy\varphi_x^3}{24h^2} \mp \frac{\varphi_x\kappa \left(\theta - vy\right)}{24vh} \\ &\mp \frac{\kappa \varphi_x^3 \left(\theta - vy\right)}{24vh} \pm \frac{\kappa \left(\theta - vy\right)\left(\frac{vy}{2} - r\right)\varphi_x^2}{24v^2y} \pm \frac{\kappa \left(\theta - vy\right)\varphi_{xx}}{48v} \mp \frac{\left(\frac{vy}{2} - r\right)\varphi_x^2}{24y} \pm \frac{v\varphi_x^2}{48} \\ &\pm \frac{\varphi_x^4\kappa \left(\theta - vy\right)\left(\frac{vy}{2} - r\right)}{24v^2y} \mp \frac{\kappa \left(\theta - vy\right)\varphi_x^2\varphi_{xx}}{16v} + \rho^2 \left[\pm \frac{v\varphi_x^2\varphi_{xx}}{8} + \frac{vy\varphi_x^2\varphi_{xx}}{12h} - \frac{vy\varphi_x^3}{6h^2} \right] \\ &+ \rho \left[\mp \frac{vy\varphi_x^2}{4h^2} \pm \frac{v\varphi_x^2}{24y} \pm \frac{\varphi_x^4\kappa \left(\theta - vy\right)}{24vy} \pm \frac{vy\varphi_{xx}^2}{48} \pm \frac{\varphi_x^4\kappa}{24} - \frac{\varphi_x^2\kappa \left(\theta - vy\right)}{12hv} \mp \frac{\varphi_x^2\kappa \left(\theta - vy\right)}{24vy} \right] \\ &\mp \frac{vy\varphi_x\varphi_{xxx}}{48} \pm \frac{\varphi_x^3\left(\frac{vy}{2} - r\right)}{6h} \pm \frac{vy\varphi_x\varphi_{xx}}{12h} \pm \frac{\varphi_x^2\left(\frac{vy}{2} - r\right)\varphi_{xx}}{24} - \frac{\varphi_x^4\kappa \left(\theta - vy\right)}{12hv} \right], \\ \hat{K}_{i-1,j\pm 1} &= -\hat{K}_{i+1,j\pm 1} - \frac{vy\varphi_x}{12h^2} - \frac{vy\varphi_x^3}{12h^2} \mp \frac{\varphi_x\kappa \left(\theta - vy\right)}{12vh} \mp \frac{\kappa \varphi_x^3\left(\theta - vy\right)}{12vh} \\ &- \rho^2 \frac{vy\varphi_x^3}{3h^2} \pm \rho \left[\frac{\varphi_x^3\left(\frac{vy}{2} - r\right)}{3h} \pm \frac{vy\varphi_x\varphi_{xx}}{6h} \right] \end{split}$$

$$\begin{split} \hat{K}_{i,j} &= \frac{vy\varphi_{x}^{2}\varphi_{xxx}}{4} - \frac{\varphi_{x}^{3}\varphi_{xx}\left(\frac{vy}{2} - r\right)}{2} - \frac{vy\varphi_{x}\varphi_{xx}^{2}}{4} - \frac{\varphi_{x}^{3}v}{6y} - \frac{\varphi_{x}^{3}\kappa}{6vy} - \frac{\kappa}{3}\frac{\varphi_{x}^{3}}{3} - \frac{v\varphi_{x}}{6y} \\ &+ \frac{\varphi_{x}^{3}\kappa^{2}\left(\theta - vy\right)^{2}}{3yv^{3}} + \frac{5vy\varphi_{x}}{6h^{2}} + \frac{5vy\varphi_{x}^{3}}{6h^{2}} - \frac{\left(\frac{vy}{2} - r\right)\varphi_{x}\varphi_{xx}}{6} - \frac{vy\varphi_{xxx}}{12} + \frac{\varphi_{x}^{3}\left(\frac{vy}{2} - r\right)^{2}}{3vy} \\ &+ \frac{\varphi_{x}\kappa}{6vy} - \rho^{2}\frac{2vy\varphi_{x}^{3}}{3h^{2}} + \rho\left[-\frac{v\varphi_{x}\varphi_{xx}}{2} + \frac{\varphi_{x}^{3}\left(1/2\,vy - r\right)}{3y} - \frac{v\varphi_{x}^{3}}{6} - \frac{v\varphi_{x}^{3}\varphi_{xx}}{2} \right] \end{split}$$

where $\hat{K}_{i,j}$ is the coefficient of $U_{i,j}(\tau)$. Defining $\hat{M}_{i,j}$ as the coefficient of $\partial_{\tau}U_{i,j}(\tau)$ we get

$$\begin{split} \hat{M}_{i+1,j\pm 1} &= \hat{M}_{i-1,j\mp 1} = \pm \, \rho \frac{\varphi_x^4}{24}, \\ \hat{M}_{i\pm 1,j} &= \frac{\varphi_x^3}{12} \mp \, \frac{\varphi_x^4 h \left(\frac{vy}{2} - r\right)}{12 v y} \pm \frac{\varphi_x^2 h \varphi_{xx}}{8} \mp \rho \, \frac{\varphi_x^4 h}{12 y}, \\ \hat{M}_{i,j\pm 1} &= \frac{\varphi_x^3}{12} \pm \, \frac{\varphi_x^3 h \kappa \, \left(\theta - v y\right)}{12 v^2 y} \mp \, \frac{\varphi_x^3 h}{12 y} \quad \text{and} \\ \hat{M}_{i,j} &= \frac{2\varphi_x^3}{3} - \, \frac{\varphi_x^3 \varphi_{xx} h^2 \left(\frac{vy}{2} - r\right)}{2 v y} - \frac{\varphi_x \varphi_{xx}^2 h^2}{4} + \frac{\varphi_x^2 h^2 \varphi_{xxx}}{4} - \rho \, \frac{\varphi_x^3 \varphi_{xx} h^2}{2 v}. \end{split}$$

Using these coefficients instead of the ones given in (25) to (30) in the derivation in Section 4 for the interior of the grid G as well as the boundaries y_{\min} and y_{\max} yields the Version 4 scheme.

References

- [1] F. Black, M. Scholes, The pricing of options and corporate liabilities, J. Polit. Econ. 81 (1973) 637-659.
- [2] S.L. Heston, A closed-form solution for options with stochastic volatility with applications to bond and currency options, Rev. Financ. Stud. 6 (2) (1993) 327–343.
- [3] J. Duan, The GARCH option pricing model, Math. Finance 5 (1) (1995) 13–32.
- [4] A.L. Lewis, Option Valuation Under Stochastic Volatility, Finance Press, Newport Beach, CA, 2000.
- [5] B. Düring, Asset pricing under information with stochastic volatility, Rev. Deriv. Res. 12 (2) (2009) 141-167.
- [6] E. Benhamou, E. Gobet, M. Miri, Time dependent Heston model, SIAM J. Financial Math. 1 (2010) 289-325.
- [7] R. Zvan, P.A. Forsyth, K.R. Vetzal, Penalty methods for American options with stochastic volatility, J. Comput. Appl. Math. 91 (2) (1998) 199–218.
- [8] N. Clarke, K. Parrott, Multigrid for American option pricing with stochastic volatility, Appl. Math. Finance 6 (3) (1999) 177–195.
- [9] N. Hilber, A. Matache, C. Schwab, Sparse wavelet methods for option pricing under stochastic volatility, J. Comput. Financ. 8 (4) (2005) 1–42.
- [10] W. Zhu, D.A. Kopriva, A spectral element approximation to price European options with one asset and stochastic volatility, J. Sci. Comput. 42 (3) (2010) 426–446.
- [11] S. Ikonen, J. Toivanen, Efficient numerical methods for pricing American options under stochastic volatility, Numer. Methods Partial Differential Equations 24 (1) (2008) 104–126.
- [12] K.J. In't Hout, S. Foulon, ADI finite difference schemes for option pricing in the Heston model with correlation, Int. J. Numer. Anal. Model 7 (2010) 303–320.
- [13] D.Y. Tangman, A. Gopaul, M. Bhuruth, Numerical pricing of options using high-order compact finite difference schemes, J. Comput. Appl. Math. 218 (2) (2008) 270–280.
- [14] B. Düring, M. Fournié, A. Jüngel, High-order compact finite difference schemes for a nonlinear Black–Scholes equation, Int. J. Theor. Appl. Finance 6 (7) (2003) 767–789.

- [15] B. Düring, M. Fournié, A. Jüngel, Convergence of a high-order compact finite difference scheme for a nonlinear Black-Scholes equation, Math. Model Numer. Anal. 38 (2) (2004) 359–369.
- [16] W. Liao, A.Q.M. Khaliq, High-order compact scheme for solving nonlinear Black-Scholes equation with transaction cost, Int. J. Comput. Math. 86 (6) (2009) 1009–1023.
- [17] B. Düring, M. Fournié, High-order compact finite difference scheme for option pricing in stochastic volatility models, J. Comput. Appl. Math. 236 (17) (2012) 4462–4473.
- [18] B. Düring, M. Fournié, On the stability of a compact finite difference scheme for option pricing, in: M. Günther, et al. (Eds.), Progress in Industrial Mathematics at ECMI 2010, Springer, Berlin, Heidelberg, 2012, pp. 215–221.
- [19] M. Fournié, High order conservative difference methods for 2D drift-diffusion model on non-uniform grid, Appl. Numer. Math. 33 (1–4) (2000) 381–392.
- [20] P. Kangro, R. Nicolaides, Far field boundary conditions for Black-Scholes equations, SIAM J. Numer. Anal. 38 (4) (2000) 1357-1368.
- [21] H.O. Kreiss, V. Thomee, O. Widlund, Smoothing of initial data and rates of convergence for parabolic difference equations, Commun. Pure Appl. Math. 23 (1970) 241–259.
- [22] D. Tavella, C. Randall, Pricing Financial Instruments: Finite Difference Method, John Wiley & Sons, Inc., Third Avenue, NY, 2000.
- [23] R. Rannacher, Finite element solution of diffusion problems with irregular data, Numer. Math. 43 (2) (1984) 309–327.