

Kernel nonnegative matrix factorization without the curse of the pre-image

Fei Zhu, Paul Honeine, Maya Kallas

▶ To cite this version:

Fei Zhu, Paul Honeine, Maya Kallas. Kernel nonnegative matrix factorization without the curse of the pre-image. [Research Report] ArXiv. 2014, pp.1-14. hal-01966118

HAL Id: hal-01966118 https://hal.science/hal-01966118

Submitted on 27 Dec 2018 $\,$

HAL is a multi-disciplinary open access archive for the deposit and dissemination of scientific research documents, whether they are published or not. The documents may come from teaching and research institutions in France or abroad, or from public or private research centers. L'archive ouverte pluridisciplinaire **HAL**, est destinée au dépôt et à la diffusion de documents scientifiques de niveau recherche, publiés ou non, émanant des établissements d'enseignement et de recherche français ou étrangers, des laboratoires publics ou privés.

Kernel nonnegative matrix factorization without the curse of the pre-image

Fei Zhu, Paul Honeine, Member, IEEE, Maya Kallas

Abstract—The nonnegative matrix factorization (NMF) is widely used in signal and image processing, including bio-informatics, blind source separation and hyperspectral image analysis in remote sensing. A great challenge arises when dealing with a nonlinear formulation of the NMF. Within the framework of kernel machines, the models suggested in the literature do not allow the representation of the factorization matrices, which is a fallout of the curse of the pre-image. In this paper, we propose a novel kernel-based model for the NMF that does not suffer from the pre-image problem, by investigating the estimation of the factorization matrices directly in the input space. For different kernel functions, we describe two schemes for iterative algorithms: an additive update rule based on a gradient descent scheme and a multiplicative update rule in the same spirit as in the Lee and Seung algorithm. Within the proposed framework, we develop several extensions to incorporate constraints, including sparseness, smoothness, and spatial regularization with a total-variation-like penalty. The effectiveness of the proposed method is demonstrated with the problem of unmixing hyperspectral images, using well-known real images and results with state-of-the-art techniques.

Index Terms—Kernel machines, nonnegative matrix factorization, reproducing kernel Hilbert space, pre-image problem, hyperspectral image, unmixing problem

1 INTRODUCTION

THE NONNEGATIVE matrix factorization (NMF) has L become a prominent analysis technique in many fields, owing to its power to extract sparse and tractable interpretable representations from a given data matrix. The scope of application spans feature extraction, compression and visualization, within pattern recognition, machine learning, and signal and image processing [6], [7]. It has been popularized since Lee and Seung discovered that, when applied to an image, "NMF is able to learn the parts of objects" [8]. Since then, NMF has been successfully applied in image classification [9], [10], face expression recognition [11], [12], audio analysis [13], [14], objet recognition [15], [16], computational biology [17], gene expression data [18], [19], and clustering [20]. Moreover, the NMF is tightly connected to spectral clustering [21], [22], [23]. See also [24] for a review.

The NMF consists in approximating a nonnegative matrix with two low-rank nonnegative ones. It allows a sparse representation with nonnegativity constraints, which often provides a physical interpretation to the

- F. Zhu and P. Honeine are with the Institut Charles Delaunay (CNRS), Université de Technologie de Troyes, Troyes, France. Email : fei.zhu@utt.fr and paul.honeine@utt.fr
- M. Kallas is with the Centre de Recherche en Automatique de Nancy (CNRS), Université de Lorraine, Nancy, France. Email : maya.kallas@univ-lorraine.fr
- This paper is an extended version of the conference paper [1]. Improvements over the conference paper include a clearer explanation of the contribution with respect to the pre-image problem (e.g., [2], [3], [4], [5]), additional technical details on the derivations of different kernels and several extensions, an updated state-of-the-art, as well as extensive experimental results on real hyperspectral images. Moreover, all 12 figures in this paper are original, while [1] did not have any figure.

factorization thanks to the resulting part-based representation, as opposed to conventional subtractive models. Typically, this idea is described with the issue of spectral unmixing in hyperspectral imagery, as illustrated next. A hyperspectral image details the scene under scrutiny with spectral observations of electromagnetic waves emitted/reflected from it. Typically, it corresponds to the acquisition of a ground scene from which sunlight is reflected. A hyperspectral image consists of a threedimensional data cube, two of the dimensions being spatial, and the third one being the reflectance. In other words, a spectral characteristic is available at each pixel. For example, the AVIRIS sensors have 224 contiguous spectral bands, covering from 0.4 to 2.5 μ m, with a ground resolution that varies from 4 to 20 m (depending on the distance of the airborne to the ground). Due to such spatial resolution, any acquired spectrum is a superposition of spectra of several underlying materials. The (spectral) unmixing of a given hyperspectral image aims to extract the spectra of these single "pure" materials, called endmembers, and to estimate the abundance of each endmember in every pixel, i.e., every position of the area under scrutiny. It is obvious that both abundances and spectra of endmembers are nonnegative. The NMF provides a decomposition suitable for such physical interpretation.

The physical interpretation of the NMF is however not for free. To illustrate this, consider the well-known singular-value-decomposition (SVD), which allows to solve efficiently the unconstrained matrix factorization problem, under the risk of losing the physical meaning. It is known that the SVD has polynomial-time complexity and has a unique solution. As opposed to the SVD, the NMF is unfortunately a NP-hard and an ill-posed problem, in general. In fact, it is proven in [25] that the NMF is NP-hard; see also [26]. NMF is ill-posed, as illustrated by the fact that the decomposition is not unique; see [27] and references therein. In practice, the non-uniqueness issue is alleviated by including priors other than the nonnegativity, the most known being sparseness and smoothness constraints.

First studied in the 1977 in [28], the NMF problem was reinvented several times, scilicet with the work of Paatero and Tapper in [29]. It has gained popularity thanks to the work of Lee and Seung published in Nature [8]. Many optimization algorithms have been proposed for NMF, such as the multiple update rules [30] and nonnegative least squares [31]. Sparseness, which allows the uniqueness and enhances interpretation, is often imposed either with projections [32] or with ℓ_1 norm regularization [33]. Smoothness also reduces the degrees of freedom, typically in the spectral unmixing problem, either by using piecewise smoothness of the estimated endmembers [34], [35], [36], or by favoring spatial coherence with a regularization similar to the total-variation (TV) penalty [37]. Additional constraints are the orthogonality [38], [39], the minimum-volume [40], and the sum-to-one constraint which is often imposed on the abundances [41]. As illustrated in all these developments, the NMF and most of its variants are based on a linear mixing assumption. Providing nonlinear models for NMF is a challenging issue [42].

Kernel machines have been offering an elegant framework to derive nonlinear techniques based on linear ones, by mapping the data using some nonlinear function to a feature space, and applying the linear algorithm on the mapped data [43]. The key idea is the kernel trick, where a kernel function allows to evaluate the inner product between transformed data without the need of an explicit knowledge of the mapping function. This trick allows to easily extend the mapping to functional spaces, i.e., reproducing kernel Hilbert space, and infinite dimensional spaces, namely when using the prominent Gaussian kernel. Kernel machines have been widely used for decisional tasks, initially with the so-called support vector machines for classification and regression [44]. Unsupervised learning has been tackled in [45] with the kernel principal component analysis (KPCA), and more recently in [46] with the kernel entropy component analysis. It is worth noting that an attractive property of kernel machines is that the use of the linear inner product kernel should lead to the underlying conventional linear technique, e.g., classical PCA when the linear kernel is employed in KPCA.

Recently, a few attempts have been made to derive a kernel-NMF, for the sake of a nonlinear variant of the conventional NMF [2], [4], [5]. To this end, the linear model in the latter is defined by writing each column of the matrix under scrutiny as the linear combination of the columns of the first matrix to be determined, the second matrix being defined by the weights of the linear combination. By defining the input space with




Fig. 1: The linear NMF model: $X \approx EA$, under the constraints $E \ge 0$ and $A \ge 0$. Throughout this paper, t = 1, 2, ..., T and n = 1, 2, ..., N, where the factorization rank N is assumed to be known or estimated using any off-shelf technique [50].

the columns of the studied matrix, these columns are mapped with a nonlinear transformation to some feature space where the linear model is applied. Unfortunately, the obtained results cannot be exploited, since the columns of the first unknown matrix lie in the feature space. One needs to get back from the (often infinite dimensional) feature space to the input space. This is the curse of the pre-image problem, a major drawback inherited from kernel machines [47]. It was first revealed in denoising with KPCA, where the denoised feature should be mapped back to the input space [48]. This ill-posed problem yields an even more difficult problem when dealing with the nonnegativity of the result [49].

In this paper, we propose an original kernel-based framework for nonlinear NMF that does not suffer from the curse of the pre-image problem, as opposed to other techniques derived within kernel machines (see Fig. 2 and Fig. 3 for a snapshot of this difference). To this end, we explore a novel model defined by the mapping of the columns of the matrices (the investigated matrix and the first unknown one), these columns lying in the input space. It turns out that the corresponding optimization problem can be efficiently tackled directly in the input space, thanks to the nature of the underlying kernel function. We derive two iterative algorithms: an additive update rule based on a gradient descent scheme, and a multiplicative update rule in the same spirit of [8]. We investigate expressions associated to the polynomial and Gaussian kernels, as well as the linear one which yields the conventional linear NMF. Based on the proposed framework, we describe several extensions to incorporate constraints, including sparseness and smoothness, as well as a TV-like spatial regularization. The relevance of the proposed approach with its extensions is shown on well-known hyperspectral images.

The rest of the paper is organized as follows: First, we introduce the NMF in its ubiquitous form, and demonstrate the trouble of applying the NMF in the feature space as it is defined in literature. In Section 3, we describe the proposed framework for the kernel-NMF. Several extensions of the kernel-NMF are developed in Section 4 for incorporating constraints. Section 5 illustrates the relevance of the proposed techniques for unmixing two real hyperspectral images Cuprite and Moffett. Section 6 concludes this paper.

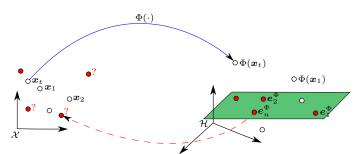


Fig. 2: Illustration of the straightforward application of the NMF in the feature space, as studied in [2], [3], [4], [5]. All elements e_n^{Φ} for n = 1, 2, ..., N belong to the feature space \mathcal{H} spanned by the images $\Phi(\boldsymbol{x}_t)$ for t = 1, 2, ..., T. One has no access to these elements, nor to their pre-images (shown with ?) in the input space \mathcal{X} .

2 THE NMF, FROM LINEAR TO KERNEL

2.1 A primer on the NMF

The conventional NMF consists in approximating a nonnegative matrix X with a product of two low-rank nonnegative matrices E and A, namely

$$X \approx EA$$
 (1)

subject to $E \ge 0$ and $A \ge 0$; See Figure 1 for notations. The former nonnegativity constraint is relaxed in the socalled semi-NMF. The optimization problem is written in terms of the nonnegative least squares optimization, with $\arg \min_{A,E \ge 0} \frac{1}{2} ||X - EA||_F^2$, where $\|\cdot\|_F$ is the Frobenius norm.

Under the nonnegativity constraints, the estimation of the entries of both matrices E and A is not convex. Luckily, the estimation of each matrix, separately, is a convex optimization problem. Most NMF algorithms take advantage of this property, with an iterative technique that alternates the optimization over each matrix while keeping the other one fixed. The most commonly used algorithms are the gradient descent rule and the multiplicative update rule (expressions are given in Section 3.2.1). See [51, Chapter 13] for a recent survey of several standard algorithms. See also [7] and references therein.

It is easy to notice that the matrix model (1) can be considered vector-wise, by dealing separately with each column of the matrix X. Let $X = [x_1 \ x_2 \ \cdots \ x_T]$, $E = [e_1 \ e_2 \ \cdots \ e_N]$, and a_{nt} be the (n, t)-th entry in A. Then the NMF consists in estimating the nonnegative vectors e_n and scalars a_{nt} , for all $n = 1, 2, \ldots, N$ and $t = 1, 2, \ldots, T$, such that

$$\boldsymbol{x}_t \approx \sum_{n=1}^N a_{nt} \, \boldsymbol{e}_n. \tag{2}$$

Following this model, the resulting optimization problem is $\arg\min_{a_{nt}, e_n \ge 0} \frac{1}{2} \sum_{t=1}^{T} \|\boldsymbol{x}_t - \sum_{n=1}^{N} a_{nt} \boldsymbol{e}_n\|^2$. It is this vector-wise model that is investigated in deriving kernel-based NMF.

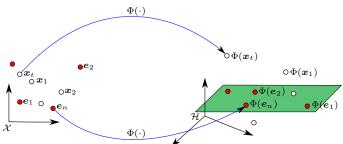


Fig. 3: Illustration of the kernel-NMF proposed in this paper. As opposed to the one shown in Fig. 2, the proposed approach estimates the elements e_n for n = 1, 2, ..., N directly in the input space \mathcal{X} , which is the input space of observations. This strategy allows us to overcome the curse of the pre-image problem, by estimating directly the spectra.

Without loss of generality, we illustrate the NMF with the problem of unmixing in hyperspectral imagery. In this case, following the notation in $(2)^1$, each spectral x_t of the image is decomposed into a set of spectra e_1, e_2, \ldots, e_N (*i.e.*, endmembers), while $a_{1t}, a_{2t}, \ldots, a_{Nt}$ denote their respective abundances. Such physical problem allows us to incorporate additional constraints and impose structural regularity of the solution, as detailed in Section 4.

2.2 On the NMF applied in the feature space: the preimage problem

Recently, a few attempts have been made to derive nonlinear, kernel-based, NMF. These methods originate in mapping the columns of X with a nonlinear function $\Phi(\cdot)$, namely transforming x_t into $\Phi(x_t)$ for t =1, 2, ..., T. Let \mathcal{H} be the resulting feature space, with the associated norm $\|\Phi(x_t)\|_{\mathcal{H}}$ and the corresponding inner product $\langle \Phi(x_t), \Phi(x_{t'}) \rangle_{\mathcal{H}}$. The latter defines the so-called kernel function $\kappa(x_t, x_{t'})$ in kernel machines.

Written in the feature space, the NMF model is

$$\Phi(\boldsymbol{x}_t) \approx \sum_{n=1}^{N} a_{nt} \, \boldsymbol{e}_n^{\Phi}, \tag{3}$$

written in matrix form as $X^{\Phi} \approx \begin{bmatrix} e_1^{\Phi} & e_2^{\Phi} & \cdots & e_N^{\Phi} \end{bmatrix} A$, where $X^{\Phi} = \begin{bmatrix} \Phi(x_1) & \Phi(x_2) & \cdots & \Phi(x_T) \end{bmatrix}$. Here, the elements e_n^{Φ} lie in the feature space \mathcal{H} , since $\Phi(x_t)$ belongs to the span of all e_n^{Φ} . Essentially, all kernel-based NMF proposed so far have been considering this model [2], [4], [5]. Unfortunately, the model (3) suffers from an important weakness, inherited from kernel machines: one has no access to the elements in the feature space, but only to their inner products with the kernel function. The fact that the elements e_n^{Φ} lie in the feature space \mathcal{H} leads to several drawbacks in NMF, as shown next.

^{1.} It is worth noting that the NMF model is symmetric, that is (1) is equivalent to $\mathbf{X}^{\top} \approx \mathbf{A}^{\top} \mathbf{E}^{\top}$. In other words, the meaning of abundance matrix and endmember matrix is somewhat arbitrary in the definition (1).

Back to the model (3), one has for all t, t' = 1, 2, ..., T:

$$\langle \Phi(\boldsymbol{x}_{t'}), \Phi(\boldsymbol{x}_{t}) \rangle_{\mathcal{H}} \approx \sum_{n=1}^{N} a_{nt} \langle \Phi(\boldsymbol{x}_{t'}), \boldsymbol{e}_{n}^{\Phi} \rangle_{\mathcal{H}}$$

Here, the left-hand-side is equivalent to $\kappa(\boldsymbol{x}_{t'}, \boldsymbol{x}_t)$. Unfortunately, the inner product $\langle \Phi(\boldsymbol{x}_{t'}), \boldsymbol{e}_n^{\Phi} \rangle_{\mathcal{H}}$ cannot be evaluated using the kernel function. To circumvent this difficulty, one should restrict the form of \boldsymbol{e}_n^{Φ} , as investigated in [4] where the authors write them in terms of a linear combination of $\Phi(\boldsymbol{x}_t)$. By rearranging the coefficients of the linear combination in a matrix \boldsymbol{W} , the problem takes the form $\boldsymbol{X}^{\Phi} \approx \boldsymbol{X}^{\Phi} \boldsymbol{W} \boldsymbol{A}$. While this simplifies the optimization problem, it is however quiet different from the conventional NMF problem (1).

Another downside of the model (3) is that one cannot impose the nonnegativity of the elements in the feature space, and in particular e_n^{Φ} . Therefore, the constraint $e_n^{\Phi} \ge 0$ should be dropped. Only the coefficients a_{nt} can be set to nonnegative values. In this case, one can no longer tackle the NMF problem, but the relaxed semi-NMF problem, where only the constraint $A \ge 0$ is imposed [5].

The most important drawback is that one has no access to the elements e_n^{Φ} . Having a given matrix X, only the matrix A is determined. To estimate a matrix E, one needs to solve the so-called pre-image problem. This illposed problem consists of estimating an input vector whose image, defined by the nonlinear map $\Phi(\cdot)$, is as close as possible to a given element in the feature space [47]. In other words, one determines each column e_n of E by solving $\Phi(e_n) \approx e_n^{\Phi}$, for all $n = 1, 2, \ldots, N$, which is a non-convex, non-linear, ill-posed problem. This issue is obvious in all previous work on kernel-based NMF; see for instance [52]. Including the nonnegativity constraint to the pre-image problem is a challenging problem, as investigated in our recent work [53], [49].

Few attempts were conducted to circumvent some of these difficulties. The homogeneous kernel is considered in [3], restricting the derivation to this kernel as argued by the authors. The authors of [52] approximate the kernel by one associated to a *nonnegative map*, which requires to solve another optimization problem prior to processing the one associated to the NMF. Moreover, the pre-image problem needs to be solved subsequently.

For all these reasons, applying the nonnegative matrix factorization in the feature space has been limited so far to the kernel matrix factorization, with application to classification problems as a dimensionality reduction technique. Still, one has no access to the bases in the resulting relevant representation. Next, we propose a framework where both matrices can be exhibited, without suffering from the curse of the pre-image problem. The core of the difference between these two approaches is illustrated in Fig. 2 and Fig. 3.

3 A NOVEL FRAMEWORK FOR KERNEL-NMF

In this section, we propose a novel framework to derive kernel-NMF, where the underlying model is defined by entries in the input space, and therefore without the pain of solving the pre-image problem. To this end, we explore the the characteristics of the investigated kernel.

We consider the following matrix factorization model:

$$oldsymbol{X}^{\Phi}pproxoldsymbol{E}^{\Phi}oldsymbol{A}.$$

where $E^{\Phi} = [\Phi(e_1) \ \Phi(e_2) \cdots \Phi(e_N)]$. The nonnegativity constraint is imposed to $A \ge 0$ and $e_n \ge 0$ for all $n = 1, 2, \ldots, N$. One can also consider the semi-NMF variant. Therefore, we have the following model:

$$\Phi(\boldsymbol{x}_t) \approx \sum_{n=1}^{N} a_{nt} \, \Phi(\boldsymbol{e}_n). \tag{4}$$

This means that we are estimating the elements e_n directly in the input space, as opposed to the model given in (3) where the elements e_n^{Φ} lie in the feature space.

To estimate all e_n and a_{nt} , we consider a simple alternating technique to minimize the cost function

$$J = \frac{1}{2} \sum_{t=1}^{T} \left\| \Phi(\boldsymbol{x}_t) - \sum_{n=1}^{N} a_{nt} \Phi(\boldsymbol{e}_n) \right\|_{\mathcal{H}}^2.$$
(5)

By expanding the above expression, the optimization problem becomes:

$$\min_{a_{nt},\boldsymbol{e}_n} \sum_{t=1}^T \left(-\sum_{n=1}^N a_{nt} \kappa(\boldsymbol{e}_n, \boldsymbol{x}_t) + \frac{1}{2} \sum_{n=1}^N \sum_{m=1}^N a_{nt} a_{mt} \kappa(\boldsymbol{e}_n, \boldsymbol{e}_m) \right)$$

where $\kappa(\boldsymbol{x}_t, \boldsymbol{x}_t)$ is removed from the expression since it is independent of a_{nt} and \boldsymbol{e}_n . By taking its derivative with respect to a_{nt} , we obtain the following expression:

$$abla_{a_{nt}}J = -\kappa(\boldsymbol{e}_n, \boldsymbol{x}_t) + \sum_{m=1}^N a_{mt}\,\kappa(\boldsymbol{e}_n, \boldsymbol{e}_m).$$

By taking the gradient of J with respect to the vector e_n , we obtain:

$$\nabla_{\boldsymbol{e}_n} J = \sum_{t=1}^T a_{nt} \Big(-\nabla_{\boldsymbol{e}_n} \kappa(\boldsymbol{e}_n, \boldsymbol{x}_t) + \sum_{m=1}^N a_{mt} \nabla_{\boldsymbol{e}_n} \kappa(\boldsymbol{e}_n, \boldsymbol{e}_m) \Big).$$
(6)

Here, $\nabla_{e_n} \kappa(e_n, \cdot)$, which denotes the gradient of the kernel with respect to its argument e_n , can be easily derived for most valid kernels, as given in [53], [49] for a problem different from the NMF. See Section 3.2 for the case of the linear, polynomial and Gaussian kernels. But before, we derive two iterative algorithms for solving the above kernel-NMF, by alternating the estimation of a_{nt} and e_n .

3.1 Algorithms

3.1.1 Additive update rule

In the first iterative algorithm, an additive update rule is presented to solve the optimization problem. It is based on a gradient descent scheme, alternating over both a_{nt} and e_n , and is followed by a rectification function to impose their nonnegativities.

By using a gradient descent scheme, we update a_{nt} according to $a_{nt} = a_{nt} - \eta_{nt} \nabla_{a_{nt}} J$, where the stepsize η_{nt} can take different values for each pair (n, t). Replacing $\nabla_{a_{nt}} J$ with its expression, we get the following update rule:

$$a_{nt} = a_{nt} - \eta_{nt} \Big(\sum_{m=1}^{N} a_{mt} \,\kappa(\boldsymbol{e}_n, \boldsymbol{e}_m) - \kappa(\boldsymbol{e}_n, \boldsymbol{x}_t) \Big).$$
(7)

A similar procedure is applied to estimate the elements e_n . The obtained update rule is given by

$$\boldsymbol{e}_n = \boldsymbol{e}_n - \eta_n \nabla_{\boldsymbol{e}_n} \boldsymbol{J},\tag{8}$$

where the stepsize η_n can depend on n, and the expression of $\nabla_{e_n} J$ is given in (6). To impose the nonnegativity of the matrices, the negative values obtained by the above update are set to zero. This is done by using the rectification function $x = \max(x, 0)$ over all a_{nt} and the entries in all the vectors e_n .

3.1.2 Multiplicative update rule

The additive update rule is a simple procedure, however, the convergence is generally slow, and is directly related to the stepsize value used. In order to overcome these issues, we propose a multiplicative update rule, in the same spirit as in the conventional NMF [30].

To derive a multiplicative update rule for a_{nt} , the stepsize η_{nt} in (7) is chosen such that the first and the third terms in its right-hand-side cancel, that is

$$\eta_{nt} = \frac{a_{nt}}{\sum_{m=1}^{N} a_{mt} \,\kappa(\boldsymbol{e}_n, \boldsymbol{e}_m)}.$$

Therefore, by substituting this expression into (7), we get the following update rule:

$$a_{nt} = a_{nt} \times \frac{\kappa(\boldsymbol{e}_n, \boldsymbol{x}_t)}{\sum_{m=1}^N a_{mt} \,\kappa(\boldsymbol{e}_n, \boldsymbol{e}_m)}.$$
(9)

Compared with the additive rule, the above multiplicative rule has several interesting properties, such as the absence of any tunable stepsize parameter and the nonexistence of any rectification function. The latter property is due to the multiplicative nature which ensures that elements cannot become negative when one initializes with a nonnegative right-hand-side of (9).

A similar procedure is applied to estimate the elements e_n , for n = 1, 2, ..., N. The trick is that the expression of the gradient (6) can always be decomposed as $\nabla_{e_n} J = P - Q$, where P and Q have nonnegative entries. This is called the split gradient method [54]. It is obvious that this decomposition is not unique. Still, one can provide a multiplicative update for a given kernel function, as shown next.

3.2 Kernels

All kernels studied in the literature about kernel machines can be investigated in our framework. In the following, we derive expressions of the update rules for the most known kernel functions.

3.2.1 Back to the conventional linear NMF

A key property of the proposed kernel-NMF framework is that the conventional NMF is a special case, when the linear kernel is used with $\kappa(e_n, z) = z^{\top} e_n$, for any vector z from the input space. The gradient of the kernel is $\nabla_{e_n} \kappa(e_n, z) = z$ in this case. By substituting this result in the above expressions, we get the additive update rules

$$\begin{cases} a_{nt} = a_{nt} - \eta_{nt} \Big(\sum_{m=1}^{N} a_{mt} \, \boldsymbol{e}_{m}^{\top} \boldsymbol{e}_{n} - \boldsymbol{x}_{t}^{\top} \boldsymbol{e}_{n} \Big); \\ \boldsymbol{e}_{n} = \boldsymbol{e}_{n} - \eta_{n} \sum_{t=1}^{T} a_{nt} \Big(- \boldsymbol{x}_{t} + \sum_{m=1}^{N} a_{mt} \, \boldsymbol{e}_{m} \Big), \end{cases}$$

as well as the multiplicative update rules

$$\begin{cases} a_{nt} = a_{nt} \times \frac{\boldsymbol{x}_{t}^{\top} \boldsymbol{e}_{n}}{\sum_{m=1}^{N} a_{mt} \boldsymbol{e}_{m}^{\top} \boldsymbol{e}_{n}}; \\ \boldsymbol{e}_{n} = \boldsymbol{e}_{n} \otimes \frac{\sum_{t=1}^{T} a_{nt} \boldsymbol{x}_{t}}{\sum_{t=1}^{T} a_{nt} \sum_{m=1}^{N} a_{mt} \boldsymbol{e}_{m}}. \end{cases}$$
(10)

In the latter expression for updating e_n , the element-wise operations are used, with the division and multiplication, the latter being the Hadamard product given by \otimes . These expressions yield the well-known classical NMF. It is worth noting that in the case of the linear kernel, namely when the map $\Phi(\cdot)$ is the identity operator, the optimization problem (5) is equivalent to the minimization of the (half) Frobenius norm between the matrices X and EA.

3.2.2 The polynomial kernel

The polynomial kernel is defined as $\kappa(\boldsymbol{e}_n, \boldsymbol{z}) = (\boldsymbol{z}^\top \boldsymbol{e}_n + c)^d$. Here, c is a nonnegative constant balancing the impact of high-order to low-order terms in the kernel. The kernel's gradient is given by:

$$\nabla_{\boldsymbol{e}_n} \kappa(\boldsymbol{e}_n, \boldsymbol{z}) = d \left(\boldsymbol{z}^\top \boldsymbol{e}_n + \mathbf{c} \right)^{(d-1)} \boldsymbol{z}.$$

We consider the most common quadratic polynomial kernel with d = 2. Replacing $\nabla_{e_n} \kappa(e_n, z)$ with this result, we obtain the additive update rules

$$\begin{aligned} a_{nt} &= a_{nt} - \eta_{nt} \Big(\sum_{m=1}^{N} a_{mt} (\boldsymbol{e}_{m}^{\top} \boldsymbol{e}_{n} + \mathbf{c})^{2} - (\boldsymbol{x}_{t}^{\top} \boldsymbol{e}_{n} + \mathbf{c})^{2} \Big); \\ \boldsymbol{e}_{n} &= \boldsymbol{e}_{n} - \eta_{n} \sum_{t=1}^{T} a_{nt} \Big(-2(\boldsymbol{x}_{t}^{\top} \boldsymbol{e}_{n} + \mathbf{c}) \, \boldsymbol{x}_{t} \\ &+ 2 \sum_{m=1}^{N} a_{mt} (\boldsymbol{e}_{m}^{\top} \boldsymbol{e}_{n} + \mathbf{c}) \, \boldsymbol{e}_{m} \Big), \end{aligned}$$

and the multiplicative update rules

$$\begin{cases} a_{nt} = a_{nt} \times \frac{(\boldsymbol{x}_t^{\top} \boldsymbol{e}_n + \mathbf{c})^2}{\sum_{m=1}^{N} a_{mt} (\boldsymbol{e}_m^{\top} \boldsymbol{e}_n + \mathbf{c})^2}; \\ \boldsymbol{e}_n = \boldsymbol{e}_n \otimes \frac{\sum_{t=1}^{T} a_{nt} (\boldsymbol{x}_t^{\top} \boldsymbol{e}_n + \mathbf{c}) \boldsymbol{x}_t}{\sum_{t=1}^{T} a_{nt} \sum_{m=1}^{N} a_{mt} (\boldsymbol{e}_m^{\top} \boldsymbol{e}_n + \mathbf{c}) \boldsymbol{e}_m}. \end{cases}$$
(11)

3.2.3 The Gaussian kernel

The Gaussian kernel is defined by $\kappa(\boldsymbol{e}_n, \boldsymbol{z}) = \exp(\frac{-1}{2\sigma^2} \|\boldsymbol{e}_n - \boldsymbol{z}\|^2)$. In this case, its gradient is

$$abla_{\boldsymbol{e}_n}\kappa(\boldsymbol{e}_n,\boldsymbol{z}) = -rac{1}{\sigma^2}\kappa(\boldsymbol{e}_n,\boldsymbol{z})(\boldsymbol{e}_n-\boldsymbol{z}).$$

The update rules of a_{nt} can be easily derived, in both additive and multiplicative cases. For the estimation of e_n , the additive rule is

$$\boldsymbol{e}_{n} = \boldsymbol{e}_{n} - \eta_{n} \Big(+ \frac{1}{\sigma^{2}} \sum_{t=1}^{T} a_{nt} \,\kappa(\boldsymbol{e}_{n}, \boldsymbol{x}_{t})(\boldsymbol{e}_{n} - \boldsymbol{x}_{t}) \\ - \frac{1}{\sigma^{2}} \sum_{t=1}^{T} \sum_{m=1}^{N} a_{nt} a_{mt} \,\kappa(\boldsymbol{e}_{n}, \boldsymbol{e}_{m})(\boldsymbol{e}_{n} - \boldsymbol{e}_{m}) \Big).$$

As for the multiplicative algorithm, we split the corresponding gradient into the subtraction of two terms with nonnegative entries. This is possible since all the matrices are nonnegative, as well as the kernel values. We get the update rule:

$$\boldsymbol{e}_{n} = \boldsymbol{e}_{n} \otimes \frac{\sum_{t=1}^{T} a_{nt} \left(\boldsymbol{x}_{t} \kappa(\boldsymbol{e}_{n}, \boldsymbol{x}_{t}) + \sum_{m=1}^{N} a_{mt} \boldsymbol{e}_{n} \kappa(\boldsymbol{e}_{n}, \boldsymbol{e}_{m}) \right)}{\sum_{t=1}^{T} a_{nt} \left(\boldsymbol{e}_{n} \kappa(\boldsymbol{e}_{n}, \boldsymbol{x}_{t}) + \sum_{m=1}^{N} a_{mt} \boldsymbol{e}_{m} \kappa(\boldsymbol{e}_{n}, \boldsymbol{e}_{m}) \right)}$$
(12)

where the division is component-wise.

4 EXTENSIONS OF KERNEL-NMF

The above work provides a framework to derive extensions of the kernel-NMF by including some constraints and incorporating structural information. Several extensions are described in the following with constraints imposed on the endmembers and the abundances, typically motivated by the unmixing problem in hyperspectral imagery defined by the model in (4).

4.1 Constraints on the endmembers

Different constraints can be imposed on the endmembers, essentially to improve the smoothness of the estimates. It turns out that the derivatives, with respect to the abundances, of the unconstrained cost function J in (5) and the upcoming constrained cost functions are identical. Thus, the resulting update rules for the estimation of the abundances remain unchanged, as detailed in (7) for the additive scheme and (9) for the multiplicative scheme.

4.1.1 Smoothness with 2-norm regularization

In the estimation of e_n , one is interested in regular solutions, namely with less variations, *e.g.*, less spiky [55]. This property is exploited by the so-called smoothness constraint, by minimizing $\frac{1}{2}\sum_{n=1}^{N} ||e_n||^2$ in the input space. By combining this penalty term with the cost function (5), we get

$$J_{2\text{-norm}} = \frac{1}{2} \sum_{t=1}^{T} \|\Phi(\boldsymbol{x}_t) - \sum_{n=1}^{N} a_{nt} \Phi(\boldsymbol{e}_n)\|_{\mathcal{H}}^2 + \frac{\lambda}{2} \sum_{n=1}^{N} \|\boldsymbol{e}_n\|^2.$$

The parameter λ controls the balance between the reconstruction accuracy (first term in the above expression) and the smoothness of all e_n (second term).

To estimate the endmember e_n , we consider the gradient of $J_{2-\text{norm}}$ with respect to it, which yields the following additive update rule:

$$\boldsymbol{e}_{n} = \boldsymbol{e}_{n} - \eta_{n} \Big(\sum_{t=1}^{T} a_{nt} \Big(\sum_{m=1}^{N} a_{mt} \nabla_{\boldsymbol{e}_{n}} \kappa(\boldsymbol{e}_{n}, \boldsymbol{e}_{m}) - \nabla_{\boldsymbol{e}_{n}} \kappa(\boldsymbol{e}_{n}, \boldsymbol{x}_{t}) \Big) + \lambda \boldsymbol{e}_{n} \Big).$$

Using the split gradient method [54], we get the corresponding multiplicative update rule. It turns out that one gets the same expressions as in the unconstrained case, with (10), (11) or (12), where the term λe_n is added to the denominator.

We can also consider a similar constraint in the feature space within the kernel-NMF framework. The cost function becomes

$$J_{2\text{-norm}}^{\mathcal{H}} = \frac{1}{2} \sum_{t=1}^{T} \|\Phi(\boldsymbol{x}_{t}) - \sum_{n=1}^{N} a_{nt} \Phi(\boldsymbol{e}_{n})\|_{\mathcal{H}}^{2} + \frac{\lambda_{\mathcal{H}}}{2} \sum_{n=1}^{N} \|\boldsymbol{e}_{n}\|_{\mathcal{H}}^{2}.$$

From the gradient with respect to e_n , we obtain the additive update rule

$$\boldsymbol{e}_{n} = \boldsymbol{e}_{n} - \eta_{n} \Big(\sum_{t=1}^{T} a_{nt} \Big(\sum_{m=1}^{N} a_{mt} \nabla_{\boldsymbol{e}_{n}} \kappa(\boldsymbol{e}_{n}, \boldsymbol{e}_{m}) - \nabla_{\boldsymbol{e}_{n}} \kappa(\boldsymbol{e}_{n}, \boldsymbol{x}_{t}) \Big) \\ + \lambda_{\mathcal{H}} \nabla_{\boldsymbol{e}_{n}} \kappa(\boldsymbol{e}_{n}, \boldsymbol{e}_{n}) \Big).$$

Depending on the used kernel, the expression of the multiplicative update rule is similar to the one given in the unconstrained case, with (10), (11) or (12), by adding the term $\lambda_H \nabla_{e_n} \kappa(e_n, e_n)$ to the denominator.

It is easy to see that, when dealing with the linear kernel where $\nabla_{e_n}\kappa(e_n, e_n) = e_n$, the corresponding update rules are equivalent to the ones given with the constraint in the input space. Moreover, it turns out that smoothing in the feature space associated to the Gaussian kernel makes no sense, since $\nabla_{e_n}\kappa(e_n, e_n) = 0$.

4.1.2 Smoothness with fluctuation regularization

In [56], Virtanen imposes smoothness on every endmember, in a sense that the fluctuations between neighboring values within e_i is small. The cost function of the kernel-NMF with a similar constraint is expressed as:

$$J_{\text{fluct}} = \frac{1}{2} \sum_{t=1}^{T} \|\Phi(\boldsymbol{x}_t) - \sum_{n=1}^{N} a_{nt} \Phi(\boldsymbol{e}_n)\|_{\mathcal{H}}^2 + \frac{\gamma}{2} \sum_{n=1}^{N} \sum_{l=2}^{L-1} |e_{ln} - e_{(l-1)n}|,$$

where γ is a tradeoff parameter. The derivative of the penalizing term with respect to e_{ln} equals to:

$$\begin{cases} +\gamma & \text{when } e_{ln} < e_{(l-1)n} \text{ and } e_{ln} < e_{(l+1)n}; \\ -\gamma & \text{when } e_{ln} > e_{(l-1)n} \text{ and } e_{ln} > e_{(l+1)n}; \\ 0 & \text{otherwise.} \end{cases}$$

Adopting the descent gradient scheme (8) and incorporating the above expression into $\nabla_{e_n} J$ given in (6), we can easily get the modified additive and multiplicative update rules for the endmembers estimation. The corresponding expressions are omitted due to space limitation.

4.1.3 Smoothness with weighted-average regularization

Another smoothness regularization raised by Chen and Cichocki in [57] aims to reduce the difference between e_{ln} and a weighted average $\overline{e}_{ln} = \alpha \overline{e}_{(l-1)n} + \beta e_{ln}$, where $\beta = 1 - \alpha$. For each endmember e_n , this can be written in a matrix form as:

 $\overline{e}_n = \mathbf{T} e_n,$

where

$$\mathbf{T} = \begin{pmatrix} \beta & 0 & \cdots & 0\\ \alpha \beta & \beta & \cdots & 0\\ \vdots & \ddots & \vdots\\ \alpha^{L-1}\beta & \cdots & \alpha \beta & \beta \end{pmatrix}.$$

For each e_n , the cost function is defined as:

$$R_n = \frac{1}{L} \|\boldsymbol{e}_n - \overline{\boldsymbol{e}}_n\|^2 = \frac{1}{L} \|(\mathbf{I} - \mathbf{T})\boldsymbol{e}_n\|^2$$

By considering all endmembers, for n = 1, 2, ..., N, and introducing a regularization parameter ρ that controls the smoothing process, we get the cost function:

$$J_{av} = \frac{1}{2} \sum_{t=1}^{T} \|\Phi(\boldsymbol{x}_t) - \sum_{n=1}^{N} a_{nt} \Phi(\boldsymbol{e}_n)\|_{\mathcal{H}}^2 + \frac{\rho}{2L} \sum_{n=1}^{N} \|(\mathbf{I} - \mathbf{T})\boldsymbol{e}_n\|^2$$

The gradient of the penalty term with respect of e_n takes the form $\rho \mathbf{Q} e_n$, where $\mathbf{Q} = \frac{1}{L} (\mathbf{I} - \mathbf{T})^\top (\mathbf{I} - \mathbf{T})$. The additive update rule of the endmembers is easy to derive using the descent gradient method. The multiplicative update rule depends on the used kernel, with expressions similar to (10), (11) and (12), by adding the term $\rho \mathbf{Q} e_n$ to the denominator.

4.2 Constraints on the abundances

To satisfy a physical interpretation, two types of constraints are often imposed on the abundances, the sparseness and the spatial regularity. It turns out that the these constraints have no influence on the update rules for the endmembers estimation as given in Section 3. As a consequence, we shall study in detail the estimation of the abundances.

4.2.1 Sparseness regularization

Sparseness has been proved to be very attractive in many disciplines, namely by penalizing the ℓ_1 -norm of the weight coefficients [32]. Typically in the hyperspectral unmixing problem, each spectrum x_t can be represented by using a few endmembers, namely only a few abundances a_{nt} are non-zero. Since the latter are nonnegative, the ℓ_1 -norm of their corresponding vector is $\sum_{n=1}^{N} a_{nt}$. This leads to the following sparsity-promoting cost function

$$J_{\text{sparse}} = \frac{1}{2} \sum_{t=1}^{T} \left\| \Phi(\boldsymbol{x}_{t}) - \sum_{n=1}^{N} a_{nt} \Phi(\boldsymbol{e}_{n}) \right\|_{\mathcal{H}}^{2} + \mu \sum_{t=1}^{T} \sum_{n=1}^{N} a_{nt},$$

where the parameter μ controls the tradeoff between the reconstruction accuracy and the sparseness level. By

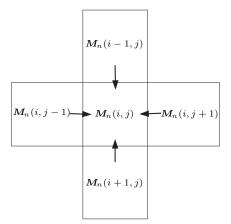


Fig. 4: Schematic illustration of the spatial regularization. $M_n(i, j)$ represents the abundance of the *n*-th endmember for the (i, j)-th pixel. Each of the four neighbors imposes a spatial regularization effect on the center pixel.

considering the derivative of J_{sparse} with respect to a_{nt} , the additive update rule is obtained as follows:

$$a_{nt} = a_{nt} - \eta_{nt} \Big(\sum_{m=1}^{N} a_{mt} \kappa(\boldsymbol{e}_n, \boldsymbol{e}_m) - \kappa(\boldsymbol{e}_n, \boldsymbol{x}_t) + \mu \Big).$$

To get the multiplicative update rule, we set the stepsize to $\eta_{nt} = a_{nt}/(\sum_{m=1}^{N} a_{mt} \kappa(\boldsymbol{e}_n, \boldsymbol{e}_m) + \mu)$, which leads to

$$a_{nt} = a_{nt} \times \frac{\kappa(\boldsymbol{e}_n, \boldsymbol{x}_t)}{\sum_{m=1}^N a_{mt} \,\kappa(\boldsymbol{e}_n, \boldsymbol{e}_m) + \mu}$$

4.2.2 Spatial regularization

Spatial regularization that favors spatial coherence is essential in many image processing techniques, as often considered in the literature with the total-variation (TV) penalty. This penalty was recently studied in [37] for the linear unmixing problem in hyperspectral imagery. Motivated by this work, we derive in the following a TVlike penalty for incorporating spatial regularity within the proposed framework. It is worth noting that the derivations of the spatial regularization can be viewed as the application on the abundances of the method given in Section 4.1.3, by extending the one-direction smoothness (of e_{ln}) into the two-dimensional spatial regularization (of a_{nk}).

When transforming (*i.e.*, folding) a hyperspectral image of size $T = a \times b$ pixels into a matrix X, the *t*-th column of X is filled with the (i, j)-th spectrum from the original image, with $i = \lceil \frac{t}{b} \rceil$ and j = t - (i - 1)b. In the following, we denote by M_n the matrix of the *n*-th abundance defined by the entries $M_n(i, j) = a_{nk}$, with k = (i - 1)b + j for i = 1, 2, ..., a and j = 1, 2, ..., b. For any inner element $M_n(i, j)$ belonging to the *n*-th abundance map, we shall use for spatial regularization the four geographical neighboring directions, as illustrated in Fig. 4.

The four spatial weighted averages of $M_n(i, j)$ from its left, right, up and down sides are denoted as $\overline{M_n}(i, j)_{\rightarrow}$,

 $\overline{M_n}(i, j)_{\leftarrow}$, $\overline{M_n}(i, j)_{\downarrow}$ and $\overline{M_n}(i, j)_{\uparrow}$. They are expressed as follows:

$$\begin{cases} \overline{M_n}(i,j)_{\rightarrow} = \alpha \overline{M_n}(i,j-1)_{\rightarrow} + \beta M_n(i,j) \\ \overline{M_n}(i,j)_{\leftarrow} = \alpha \overline{M_n}(i,j+1)_{\leftarrow} + \beta M_n(i,j) \\ \overline{M_n}(i,j)_{\downarrow} = \alpha \overline{M_n}(i-1,j)_{\downarrow} + \beta M_n(i,j) \\ \overline{M_n}(i,j)_{\uparrow} = \alpha \overline{M_n}(i+1,j)_{\uparrow} + \beta M_n(i,j) \end{cases}$$

Rewriting in matrix form, we get

$$\begin{cases} \overline{\boldsymbol{M}}_{n}^{\top}(i,:)_{\rightarrow} = \boldsymbol{T}_{\rightarrow}\boldsymbol{M}_{n}^{\top}(i,:) \\ \overline{\boldsymbol{M}}_{n}^{\top}(i,:)_{\leftarrow} = \boldsymbol{T}_{\leftarrow}\boldsymbol{M}_{n}^{\top}(i,:) \\ \overline{\boldsymbol{M}}_{n}(:,j)_{\downarrow} = \boldsymbol{T}_{\downarrow}\boldsymbol{M}_{n}(:,j) \\ \overline{\boldsymbol{M}}_{n}(:,j)_{\uparrow} = \boldsymbol{T}_{\uparrow}\boldsymbol{M}_{n}(:,j) , \end{cases}$$

where

$$egin{aligned} T_{
ightarrow} &= \left(egin{array}{cccc} eta & 0 & \cdots & 0 \ lpha eta & eta & \cdots & 0 \ dots & dots & \ddots & dots \ lpha eta^{b-1} eta & \cdots & lpha eta & eta & \ddots \ lpha eta & eta & \cdots & 0 \ lpha eta & eta & \cdots & 0 \ dots & eta & dots & \cdots & 0 \ dots & dots & dots & dots & dots & dots \ dots & dots & dots & dots \ dots & dots & dots & dots \ dots & dots & dots \ dots & dots & dots \ dots & dots \ dots & dots \ dots & dots \ dots \$$

For each abundance a_n , the associated cost function is:

$$R_{n} = \frac{1}{2} \sum_{i=1}^{a} \sum_{j=1}^{b} \frac{\omega_{l}}{b} \| (\mathbf{I} - \mathbf{T}_{\rightarrow}) \mathbf{M}_{n}^{\top}(i, :) \|^{2} + \frac{\omega_{r}}{b} \| (\mathbf{I} - \mathbf{T}_{\leftarrow}) \mathbf{M}_{n}^{\top}(i, :) \|$$
$$+ \frac{\omega_{u}}{a} \| (\mathbf{I} - \mathbf{T}_{\downarrow}) \mathbf{M}_{n}(:, j) \|^{2} + \frac{\omega_{d}}{a} \| (\mathbf{I} - \mathbf{T}_{\uparrow}) \mathbf{M}_{n}(:, j) \|^{2}.$$

Here, $\omega_l, \omega_r, \omega_u$ and ω_d control spatial effect ratios of left, right, up and down direction. In particular, $\omega_l = \omega_r = \omega_u = \omega_d$ signifies an average allocation of spatial effects. Considering the spatial regularization term $\sum_{n=1}^{N} R_n$ for all *N* abundance maps, the cost function of the spatiallyregularized kernel-NMF is

$$J_{\text{spatial}} = \frac{1}{2} \sum_{t=1}^{T} \|\Phi(\boldsymbol{x}_t) - \sum_{n=1}^{N} a_{nt} \Phi(\boldsymbol{e}_n)\|^2 + \sum_{n=1}^{N} R_n. \quad (13)$$

To get the update rule of the abundances for this cost function, only the derivative with respect to a_{nt} is required. By locating a_{nt} in M_n using $a_{nt} = M_n(i, j)$, with $i = \lfloor \frac{t}{b} \rfloor$ and j = t - (i - 1)b, we obtain:

$$\nabla_{a_{nt}}\left(\sum_{n=1}^{N} R_n\right) = \nabla_{\boldsymbol{M}_n(i,j)} R_n = \boldsymbol{G}(i,j),$$

where

$$\boldsymbol{G} = \omega_l \boldsymbol{M}_n \boldsymbol{\mathsf{Q}}_{\rightarrow} + \omega_r \boldsymbol{M}_n \boldsymbol{\mathsf{Q}}_{\leftarrow} + \omega_u \boldsymbol{M}_n^\top \boldsymbol{\mathsf{Q}}_{\downarrow} + \omega_d \boldsymbol{M}_n^\top \boldsymbol{\mathsf{Q}}_{\uparrow}$$

with

$$\begin{aligned} \mathbf{Q}_{\rightarrow} &= \frac{1}{b} (\mathbf{I} - \mathbf{T}_{\rightarrow})^{\top} (\mathbf{I} - \mathbf{T}_{\rightarrow}) \\ \mathbf{Q}_{\leftarrow} &= \frac{1}{b} (\mathbf{I} - \mathbf{T}_{\leftarrow})^{\top} (\mathbf{I} - \mathbf{T}_{\leftarrow}) \\ \mathbf{Q}_{\downarrow} &= \frac{1}{a} (\mathbf{I} - \mathbf{T}_{\downarrow})^{\top} (\mathbf{I} - \mathbf{T}_{\downarrow}) \\ \mathbf{Q}_{\uparrow} &= \frac{1}{a} (\mathbf{I} - \mathbf{T}_{\uparrow})^{\top} (\mathbf{I} - \mathbf{T}_{\uparrow}). \end{aligned}$$

By computing $\nabla_{a_{nt}} J_{\text{spatial}}$ with the above expression, we get the additive update rule for a_{nt} :

$$a_{nt} = a_{nt} - \eta_{nt} \Big(\sum_{m=1}^{N} a_{mt} \kappa(\boldsymbol{e}_n, \boldsymbol{e}_m) - \kappa(\boldsymbol{e}_n, \boldsymbol{x}_t) + \boldsymbol{G}(i, j) \Big),$$

as well as the multiplicative update rule, where we use $\eta_{nt} = a_{nt} / \left(\sum_{m=1}^{N} a_{mt} \kappa(\boldsymbol{e}_n, \boldsymbol{e}_m) + \boldsymbol{G}(i, j) \right)$:

$$a_{nt} = a_{nt} \times \frac{\kappa(\boldsymbol{e}_n, \boldsymbol{x}_t)}{\sum_{m=1}^N a_{mt} \,\kappa(\boldsymbol{e}_n, \boldsymbol{e}_m) + \boldsymbol{G}(i, j)}$$

5 EXPERIMENTS

In this section, the relevance of the derived kernel-NMF and its extensions is studied on real hyperspectral images. The studied images are well-known [58], acquired by the Airborne Visible/Infrared Imaging Spectrometer (AVIRIS). The raw images consists of 244 spectral bands, with the wavelength ranging from $0.4\mu m$ to $2.5\mu m$. The first image is a sub-image of 50×50 pixels taken from the well-known Cuprite image, where L = 189spectral bands (out of 244) are of interest. The geographic composition of this area is known to be dominated by muscovite, alunite and cuprite, as investigated in [59]. The second image is from the Moffett Field image, with a studied sub-image of 50×50 pixels. This scene is known to consist of three materials: vegetation, soil and water. Before analysis, the noisy and water absorption bands were removed, yielding L = 186 spectral bands as recommended in [60].

We introduce two criteria to evaluate the unmixing performance. Reconstruction error in the input space (RE) measures the mean distance between any spectrum and its reconstruction using the estimated endmembers and abundances, with

$$\operatorname{RE} = \sqrt{\frac{1}{TL} \sum_{t=1}^{T} \|\boldsymbol{x}_t - \sum_{n=1}^{N} a_{nt} \boldsymbol{e}_t\|^2}$$

Similarly, we define the reconstruction error in the feature space (RE^{Φ}) as

$$\operatorname{RE}^{\Phi} = \sqrt{\frac{1}{TL} \sum_{t=1}^{T} \|\Phi(\boldsymbol{x}_t) - \sum_{n=1}^{N} a_{nt} \Phi(\boldsymbol{e}_t)\|_{\mathcal{H}}^2}.$$

5.1 State-of-the-art methods

Most state-of-the-art unmixing algorithms either extract the endmembers (such as with VCA and N-Findr) or estimate the abundances (such as with FCLS, and nonlinear K-Hype and GBM-sNMF). In this case, the solving the unmixing problem requires the join use of two algorithms, one for endmember extraction and one for abundance estimation. The proposed kernel-NMF estimates simultaneously the endmembers and the abundances, in the same spirit as some recently developed algorithms (such as MinDisCo and ConvexNMF). In the following, we succinctly present all the comparing algorithms. The endmember extraction is often operated separately of the abundance estimation. The commonly used techniques are the N-Findr [61] and the vertex component analysis (VCA) [62]. These techniques rely on the linear unmixing model and assume the existence of endmembers in the image. They are convex-geometry-based techniques that inflate the simplex formed by the spectra, where the endmembers correspond to the vertices of the largest simplex englobing the spectra. Since they provide comparable results, they are used whenever needed by the abundance estimation techniques.

The most known abundance estimation technique is the fully constrained least squares algorithm (FCLS) [63]. By considering the linear mixing model, it is a least square technique that estimates the abundances under the nonnegativity and sum-to-one constraints. Nonlinear unmixing with the estimation of the abundances has been recently investigated, with a model that has two terms, a conventional linear mixing model and an additive nonlinear one. In [64], the nonlinearity is defined using a kernel-based formulation, yielding the linearmixture/nonlinear-fluctuation model (K-Hype). More recently, the generalized bilinear model is considered in [65], and solved using a semi-nonnegative matrix factorization (GBM-sNMF). All these techniques require a complete knowledge of the endmembers, identified with either N-Findr or VCA.

We also considered two non-kernel techniques that jointly extract the endmembers and estimate the abundances. The minimum dispersion constrained NMF (MinDisCo) [66] integrates the dispersion regularity into the NMF, by minimizing the variance of each endmember and imposing the sum of abundance fractions for every pixel to converge to 1. The resulting problem is solved with an alternate projected gradient scheme. In terms of convex optimization, the convex NMF (ConvexNMF) proposed in [4] restricts the basic matrix (endmember matrix in our problem) by nonnegative linear combinations of samples, thus facilitating the interpretation.

Furthermore, we compared to other kernel-based NMF approaches. Kernel convex-NMF (KconvexNMF) and kernel semi-NMF based on nonnegative least squares (KsNMF), are the kernelized methods corresponding respectively to the ConvexNMF in [4] and the alternating nonnegativity constrained least squares with the active set method in [31], as proposed in [5]. Due to the curse of the pre-image in the methods studied in [2], [5], neither the endmembers can be represented explicitly nor the reconstruction error can be evaluated. As opposed to these methods, the Mercer-based NMF introduced in [52] (MercerNMF) provides comparable results. It is based on constructing a Mercer kernel that has a kernel map close to the one from the Gaussian kernel, under the nonnegative constraint on the embedded data. Conventional NMF is finally performed on these mapped data. It is noteworthy that learning the nonnegative embedding is computationally expensive.

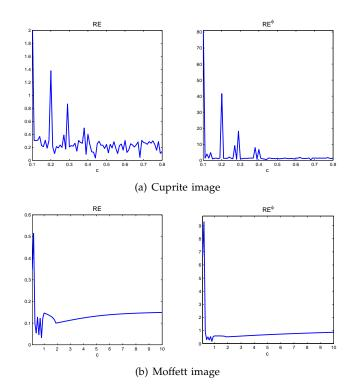


Fig. 5: Influence on the reconstruction errors of the parameter c of the polynomial kernel for the unconstrained kernel-NMF with the multiplicative update rules.

5.2 Search for the appropriate parameters

To provide comparable results, we estimated the optimal values of the parameters by conducting experiments on the unconstrained kernel-NMF with the multiplicative scheme (denoted by Poly \otimes and Gauss \otimes), since the latter does not depend on the stepsize parameter as in the case of the additive scheme (denoted by Poly \oplus and Gauss \oplus). In order to explore the influence brought by the different regularizations to the unmixing performance, we used the same parameter values in the case of the constrained extensions of the kernel-NMF. Note that the number of iterations was set to 200 for all experiments.

In the case of the polynomial kernel, we used the quadratic kernel with d = 2 since it is related to the generalized bilinear model as suggested in [64]. The influence of the additive constant c is illustrated in Fig. 5, yielding c = 0.44 for the Cuprite and c = 0.72 for the Moffett scene. A similar process was taken to determine the bandwidth parameter σ of the Gaussian kernel, employing the same candidate values set $\{0.2, 0.3, \ldots, 9.9, 10, 15, 20, \ldots, 50\}$ for both images. The reconstruction errors are shown in Fig. 6. We fixed $\sigma = 2.5$ and $\sigma = 3.3$ for the Cuprite and the Moffett images, respectively.

Concerning the stepsize parameter in the additive scheme, it is not only image-wise, but also involves a tradeoff between the estimation accuracy and the convergence rate.

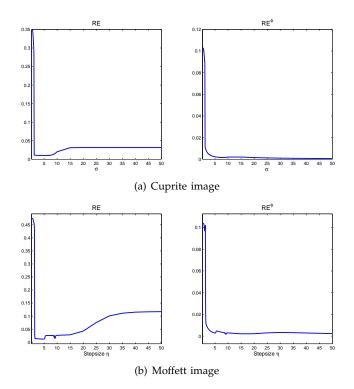


Fig. 6: Influence on the reconstruction errors of the Gaussian bandwidth parameter σ for the unconstrained kernel-NMF with the multiplicative update rules.

TABLE 1: U	Unmixing	performance
------------	----------	-------------

		Cuprite		Moffett	
		${ m RE}$ $ imes 10^{-2}$	$RE^{\Phi} \times 10^{-2}$	${ m RE}$ $ imes 10^{-2}$	$RE^{\Phi} \times 10^{-2}$
	FCLS	3.20	-	15.61	-
	K-Hype	2.12	-	5.27	-
	GBM-sNMF	0.98	-	2.09	-
	MinDisCo	1.65	-	2.92	-
	ConvexNMF	1.61	-	2.58	
	KconvexNMF	-	20.80	-	35.95
	KsNMF	-	1.38	-	2.30
	MercerNMF	-	2.74	-	2.77
this paper	Lin⊕	0.96	0.96	2.90	2.90
	Lin⊗	0.93	0.93	0.73	0.73
	Poly⊕	5.61	31.80	7.53	33.52
	Poly⊗	3.60	30.59	2.68	14.85
	Gauss⊕	2.16	0.94	2.12	0.98
	Gauss⊗	1.05	0.50	1.24	0.45

5.3 Performance of the kernel-NMF

Experiments were conducted on the linear $(Lin\oplus/Lin\otimes)$, the polynomial $(Poly\oplus/Poly\otimes)$ and the Gaussian $(Gauss\oplus/Gauss\otimes)$ kernels. The endmembers and the corresponding abundance maps estimated using these algorithms are shown in Fig. 7 for the Cuprite image and in Fig. 8 for the Moffett image. The efficiency of the kernel-NMF is compared to the aforementioned wellknown unmixing techniques, as presented in TABLE 1.

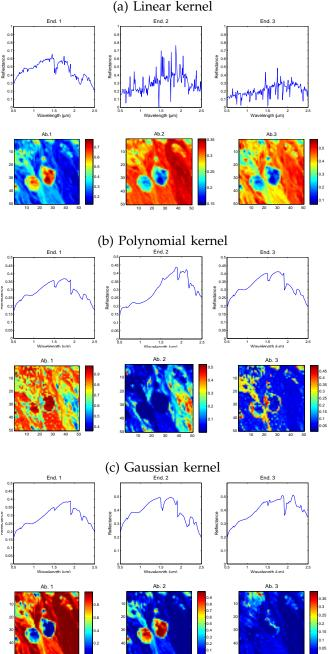


Fig. 7: Cuprite image: Endmembers and corresponding abundance maps, estimated by the unconstrained kernel-NMF with $Lin\otimes$, Poly \otimes and Gauss \otimes update rules.

Despite the fact that the linear kernel leaded to small reconstruction error in the input space, it does not outperform the Gaussian kernel in the feature space. As reflected in Fig. 7, the inherent nonlinear correlation of the Cuprite image is revealed using the Gaussian kernel, which recognizes the three regions in the abundance maps; whereas linear kernel is only capable to distinguish two regions. Considering the reconstruction error in the feature space, the unconstrained kernel-NMF with

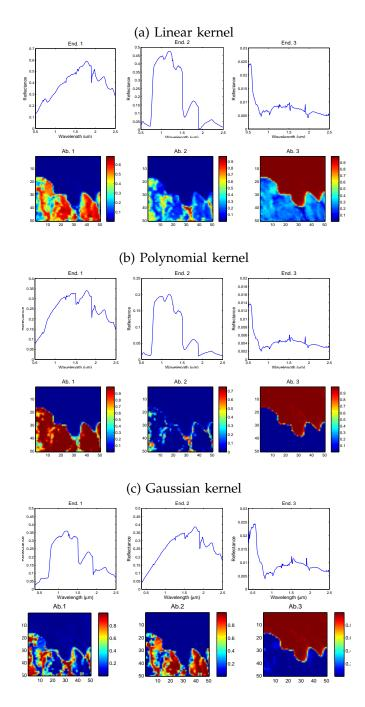


Fig. 8: Moffett image: Endmembers and corresponding abundance maps, estimated by the unconstrained kernel-NMF with $Lin\otimes$, Poly \otimes and Gauss \otimes updates rules.

the Gaussian kernel surpasses not only its counterparts with the linear and the polynomial kernels, but also all other methods including the kernel-based ones.

We also conducted an analysis on the different extensions. The results corresponding to the proposed regularizations are detailed in Fig. 9 and Fig. 10 for the smoothness of the endmembers, while constraints on the abundance maps are shown in Fig. 11 for the sparseness regularization and Fig. 12 for the spatial regularization.

6 CONCLUSION

In this paper, we presented a new kernel-based NMF, where the matrices are estimated in the input space. By exploring the nature of the used kernel functions, this approach circumvents the curse of the pre-image problem. Additive and multiplicative update rules were proposed, and several extensions were derived in order to incorporate constraints such as sparseness, smoothness and spatial regularity. The efficiency of these techniques was illustrated on well-known real hyperspectral images. As for future work, we are extending this approach for dimensionality reduction such as the principal component analysis. Other kernel functions are investigated, as well as the choice of the parameters.

ACKNOWLEDGMENT

This work was supported by the French ANR, grant HYPANEMA: ANR-12-BS03-0003.

REFERENCES

- F. Zhu, P. Honeine, and M. Kallas, "Kernel non-negative matrix factorization without the pre-image problem," in *Proc. 24th IEEE* workshop on Machine Learning for Signal Processing, Reims, France, 21–24 September 2014.
- [2] D. Zhang, Z. Zhou, and S. Chen, "Non-negative matrix factorization on kernels," in *Lecture Notes in Computer Science*, vol. 4099. Springer, 2006, pp. 404–412.
- [3] I. Buciu, N. Nikolaidis, and I. Pitas, "Nonnegative matrix factorization in polynomial feature space," *IEEE Transactions on Neural Networks*, vol. 19, no. 6, pp. 1090–1100, 2008.
- [4] C. Ding, T. Li, and M. I. Jordan, "Convex and Semi-Nonnegative Matrix Factorizations," *IEEE Transactions on Pattern Analysis and Machine Intelligence*, vol. 32, no. 1, pp. 45–55, Nov. 2010.
- [5] Y. Li and A. Ngom, "A new kernel non-negative matrix factorization and its application in microarray data analysis," in *IEEE Symposium on Computational Intelligence in Bioinformatics and Computational Biology, CIBCB*, San Diego, CA, USA, 9-12 May 2012, pp. 371–378.
- [6] P. Comon and C. Jutten, Handbook of Blind Source Separation: Independent Component Analysis and Applications, 1st ed. Academic Press, 2010.
- [7] N. Gillis, "The why and how of nonnegative matrix factorization," *ArXiv e-prints*, Jan. 2014.
- [8] D. D. Lee and H. S. Seung, "Learning the parts of objects by non-negative matrix factorization." *Nature*, vol. 401, no. 6755, pp. 788–791, Oct. 1999.
- [9] G. Buchsbaum and O. Bloch, "Color categories revealed by nonnegative matrix factorization of munsell color spectra." Vision Research, vol. 42, no. 5, pp. 559–63, 2002.
- [10] D. Guillamet, M. Bressan, and J. Vitria, "A weighted non-negative matrix factorization for local representations," in *Computer Vision* and Pattern Recognition, Proceedings of the 2001 IEEE Computer Society Conference on, vol. 1, 2001, pp. I–942–I–947.
- [11] S. Li, X. Hou, H. Zhang, and Q. Cheng, "Learning spatially localized, parts-based representation," in *Computer Vision and Pattern Recognition, Proceedings of the 2001 IEEE Computer Society Conference on*, vol. 1, 2001, pp. I–207–I–212.
- [12] I. Buciu and I. Pitas, "Application of non-negative and local non negative matrix factorization to facial expression recognition," in 17th International Conference on Pattern Recognition, vol. 1, Cambridge, UK, 2004, pp. 288–291.
- [13] P. Smaragdis, "Non-negative Matrix Factor Deconvolution; Extraction of Multiple Sound Sources from Monophonic Inputs," in Proceedings of the Fifth International Conference, on Independent Component Analysis and Blind Signal Separation, ICA 2004, Granada, Spain, 22-24 Sep. 2004, pp. 494–499.

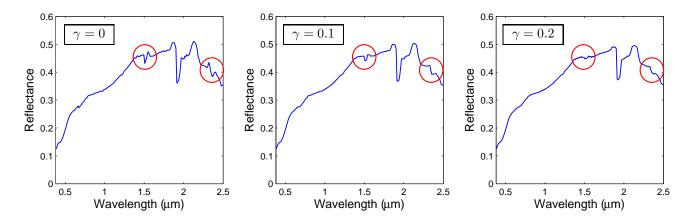


Fig. 9: Influence of the smoothness with fluctuation regularization, illustrated on an endmember estimated from the Cuprite image, with different values of the regularization parameter γ .

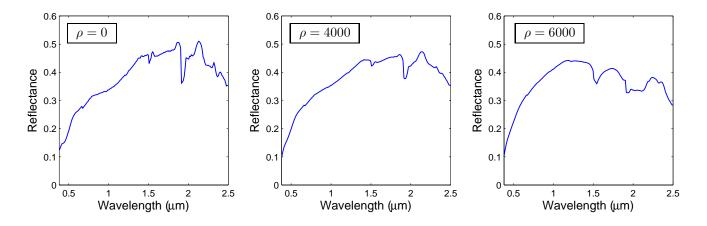


Fig. 10: Influence of the weighted-average regularization, illustrated on an endmember estimated from the Cuprite image, with different values of the regularization parameter ρ .

- [14] C. Févotte, N. Bertin, and J.-L. Durrieu, "Nonnegative Matrix Factorization with the Itakura-Saito Divergence: With Application to Music Analysis," *Neural Computation*, vol. 21, no. 3, pp. 793– 830, Sep. 2008.
- [15] W. Liu and N. Zheng, "Non-negative matrix factorization based methods for object recognition," *Pattern Recognition Letters*, vol. 25, no. 8, pp. 893–897, 2004.
- [16] S. Wild, J. Curry, and A. Dougherty, "Improving non-negative matrix factorizations through structured initialization," *Pattern Recognition*, vol. 37, no. 11, pp. 2217–2232, Nov. 2004.
- [17] K. Devarajan, "Nonnegative Matrix Factorization: An Analytical and Interpretive Tool in Computational Biology," *PLoS Comput Biol*, vol. 4, no. 7, Jul. 2008.
- [18] J.-P. Brunet, P. Tamayo, T. R. Golub, and J. P. Mesirov, "Metagenes and molecular pattern discovery using matrix factorization," *Proceedings of the National Academy of Sciences of the United States of America*, vol. 101, no. 12, pp. 4164–4169, 2004.
- [19] P. M. Kim and B. Tidor, "Subsystem identification through dimensionality reduction of large-scale gene expression data." *Genome Research*, vol. 13, no. 7, pp. 1706–1718, 2003.
- [20] S. Young, P. Fogel, and D. Hawkins, "Clustering scotch whiskies

using non-negative matrix factorization," Q&SPES News, vol. 14, pp. 11–13, 2006.

- [21] W. Xu, X. Liu, and Y. Gong, "Document clustering based on nonnegative matrix factorization," in *Proceedings of the 26th annual international ACM SIGIR conference on Research and development in informaion retrieval*, ser. SIGIR '03. New York, NY, USA: ACM, 2003, pp. 267–273.
- [22] C. Ding, X. He, and H. D. Simon, "On the equivalence of nonnegative matrix factorization and spectral clustering," in *Proc. SIAM Data Mining Conf*, 2005, pp. 606–610.
- [23] T. Li and C. Ding, "The relationships among various nonnegative matrix factorization methods for clustering," in *Proceedings of the Sixth International Conference on Data Mining*, ser. ICDM '06. Washington, DC, USA: IEEE Computer Society, 2006, pp. 362–371.
- [24] A. Cichocki, R. Zdunek, A. H. Phan, and S.-i. Amari, Nonnegative matrix and tensor factorizations: applications to exploratory multi-way data analysis and blind source separation. Wiley Publishing, 2009.
- [25] S. A. Vavasis, "On the complexity of nonnegative matrix factorization," SIAM Journal on Optimization, vol. 20, no. 3, pp. 1364–1377, Oct. 2009.
- [26] N. Gillis, "Nonnegative matrix factorization: Complexity, al-

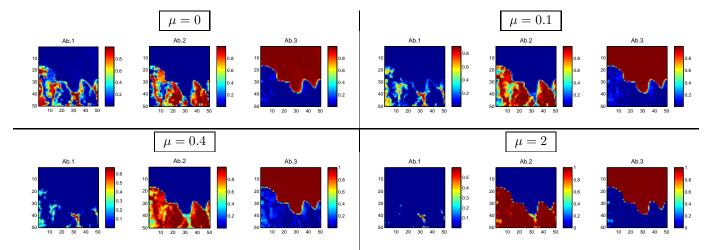


Fig. 11: Influence of the sparseness regularization of the abundance maps for the Moffett image.

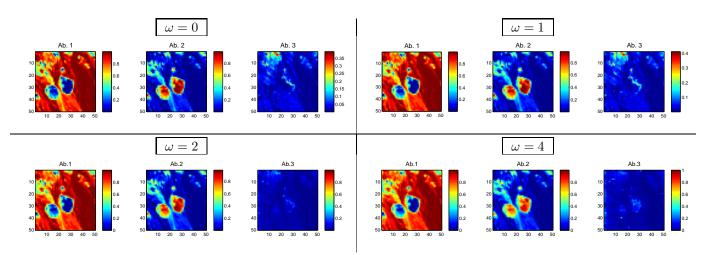


Fig. 12: Influence of the spatial regularization of the abundance maps for the Cuprite image, with $\alpha = 0.5$.

gorithms and applications," Ph.D. dissertation, Université catholique de Louvain, Feb. 2011.

- [27] K. Huang, N. Sidiropoulos, and A. Swami, "Non-negative matrix factorization revisited: Uniqueness and algorithm for symmetric decomposition," *IEEE Transactions on Signal Processing*, vol. 62, no. 1, pp. 211–224, Jan. 2014.
- [28] D. Leggett, "Numerical analysis of multicomponent spectra," Analytical Chemistry, vol. 49, pp. 276–281, 1977.
- [29] P. Paatero and U. Tapper, "Positive matrix factorization: A nonnegative factor model with optimal utilization of error estimates of data values," *Environmetrics*, vol. 5, no. 2, pp. 111–126, 1994.
- [30] D. D. Lee and H. S. Seung, "Algorithms for Non-negative Matrix Factorization," in *Advances in Neural Information Processing Systems* 13. MIT Press, Apr. 2001, pp. 556–562.
- [31] H. Kim and H. Park, "Nonnegative matrix factorization based on alternating nonnegativity constrained least squares and active set method," SIAM Journal on Matrix Analysis and Applications, vol. 30, no. 2, pp. 713–730, Jul. 2008.
- [32] P. O. Hoyer, "Non-negative matrix factorization with sparseness constraints," *Journal Machine Learning Research*, vol. 5, pp. 1457– 1469, Dec. 2004.
- [33] H. Kim and H. Park, "Sparse non-negative matrix factorizations via alternating non-negativity-constrained least squares for microarray data analysis," *Bioinformatics*, vol. 23, no. 12, pp. 1495– 1502, Jun. 2007.
- [34] V. P. Pauca, J. Piper, and R. J. Plemmons, "Nonnegative matrix

factorization for spectral data analysis," *Linear Algebra and its Applications*, vol. 416, no. 1, pp. 29 – 47, 2006.

- [35] S. Jia and Y. Qian, "Constrained nonnegative matrix factorization for hyperspectral unmixing," *IEEE Transactions on Geoscience and Remote Sensing*, vol. 47, no. 1, pp. 161–173, Jan. 2009.
- [36] Y. Qian, S. Jia, J. Zhou, and A. Robles-Kelly, "Hyperspectral unmixing via $l_{1/2}$ sparsity-constrained nonnegative matrix factorization," *IEEE Transactions on Geoscience and Remote Sensing*, vol. 49, no. 11, pp. 4282–4297, Nov. 2011.
- [37] M.-D. Iordache, J. Bioucas-Dias, and A. Plaza, "Total variation spatial regularization for sparse hyperspectral unmixing," *IEEE Transactions on Geoscience and Remote Sensing*, vol. 50, no. 11, pp. 4484–4502, Nov. 2012.
- [38] C. Ding, T. Li, W. Peng, and H. Park, "Orthogonal nonnegative matrix t-factorizations for clustering," in *Proceedings of the 12th* ACM SIGKDD international conference on Knowledge discovery and data mining, ser. KDD '06. New York, NY, USA: ACM, 2006, pp. 126–135.
- [39] H. Li, T. Adal, W. Wang, D. Emge, A. Cichocki, and A. Cichocki, "Non-negative matrix factorization with orthogonality constraints and its application to raman spectroscopy," *The Journal of VLSI Signal Processing Systems for Signal, Image, and Video Technology*, vol. 48, no. 1-2, pp. 83–97, 2007.
- [40] G. Zhou, S. Xie, Z. Yang, J.-M. Yang, and Z. He, "Minimumvolume-constrained nonnegative matrix factorization: Enhanced ability of learning parts," *IEEE Transactions on Neural Networks*, vol. 22, no. 10, pp. 1626–1637, Oct. 2011.

- [41] Y. M. Masalmah and M. Veléz-Reyes, "A full algorithm to compute the constrained positive matrix factorization and its application in unsupervised unmixing of hyperspectral imagery," in *SPIE Defense and Security Symposium*. International Society for Optics and Photonics, 2008, pp. 69 661C–69 661C.
- [42] Z. Yang and E. Oja, "Quadratic nonnegative matrix factorization," Pattern Recognition, vol. 45, no. 4, pp. 1500 – 1510, 2012.
- [43] J. Shawe-Taylor and N. Cristianini, Kernel Methods for Pattern Analysis. Cambridge, UK: Cambridge University Press, 2004.
- [44] V. Vapnik, The Nature of Statistical Learning Theory. New York, NY, USA: Springer-Verlag, 1995.
- [45] B. Schölkopf, A. Smola, and K.-R. Müller, "Nonlinear component analysis as a kernel eigenvalue problem," *Neural computation*, vol. 10, no. 5, pp. 1299–1319, Jul. 1998.
- [46] R. Jenssen, "Kernel entropy component analysis," IEEE Transactions on Pattern Analysis and Machine Intelligence, vol. 32, no. 5, pp. 847–860, 2010.
- [47] P. Honeine and C. Richard, "Preimage problem in kernel-based machine learning," *IEEE Signal Processing Magazine*, vol. 28, no. 2, pp. 77–88, 2011.
- [48] S. Mika, B. Schölkopf, A. Smola, K.-R. Müller, M. Scholz, and G. Rätsch, "Kernel PCA and de-noising in feature spaces," in *Proc.* of the 1998 conference on advances in neural information processing systems II. Cambridge, MA, USA: MIT Press, 1999, pp. 536–542.
- [49] M. Kallas, P. Honeine, C. Richard, C. Francis, and H. Amoud, "Non-negativity constraints on the pre-image for pattern recognition with kernel machines," *Pattern Recognition*, vol. 46, no. 11, pp. 3066 – 3080, 2013.
- [50] B. Kanagal and V. Sindhwani, "Rank selection in low-rank matrix approximations: A study of cross-validation for nmfs," in *Low-rank Methods for Large-scale Machine Learning, in NIPS Workshop*, Whistler, Canada, December 2010.
- [51] P. Comon and C. Jutten, Eds., Handbook of Blind Source Separation: Independent Component Analysis and Applications. Academic Press, Mar. 2010.
- [52] B. Pan, J. Lai, and W.-S. Chen, "Nonlinear nonnegative matrix factorizatio based on Mercer kernel construction," *Pattern Recognition*, vol. 44, no. 10-11, pp. 2800 – 2810, 2011.
- [53] M. Kallas, P. Honeine, C. Richard, C. Francis, and H. Amoud, "Non-negative pre-image in machine learning for pattern recognition," in 19th European Signal Processing Conference, Barcelona, Spain, 29 Aug. - 2 Sep. 2011.
- [54] H. Lantéri, C. Theys, C. Richard, and D. Mary, "Regularized split gradient method for nonnegative matrix factorization," in 2011 IEEE International Conference on Acoustics, Speech and Signal Processing (ICASSP), 2011, pp. 1133–1136.
- [55] J. Piper, V. P. Pauca, R. J. Plemmons, and M. Giffin, "Object characterization from spectral data using nonnegative factorization and information theory," in *Proceedings of AMOS Technical Conference*, 2004.
- [56] T. Virtanen, "Sound source separation using sparse coding with temporal continuity objective," vol. 3, 2003, pp. 231–234.
- [57] Z. Chen and A. Cichocki, "Nonnegative matrix factorization with temporal smoothness and/or spatial decorrelation constraints," in *Laboratory for Advanced Brain Signal Processing*, RIKEN, Tech. Rep, vol. 68, 2005.
- [58] A. Halimi, Y. Altmann, N. Dobigeon, and J.-Y. Tourneret, "Nonlinear unmixing of hyperspectral images using a generalized bilinear model," *IEEE Transactions on Geoscience and Remote Sensing*, vol. 49, no. 11, pp. 4153–4162, Nov. 2011.
- [59] R. Clark, G. Swayze, and A. Gallagher, "Mapping minerals with imaging spectroscopy," US Geological Survey, Office of Mineral Resources Bulletin, vol. 2039, pp. 141–150, 1993.
- [60] N. Dobigeon, J.-Y. Tourneret, and C.-I. Chang, "Semi-supervised linear spectral unmixing using a hierarchical bayesian model for hyperspectral imagery," *IEEE Transactions on Signal Processing*, vol. 56, no. 7, pp. 2684–2695, Jul. 2008.
- [61] M. Winter, "N-FINDR: an algorithm for fast autonomous spectral end-member determination in hyperspectral data: an algorithm for fast autonomous spectral end-member determination in hyperspectral data," *Proc. of SPIE: Imaging Spectrometry V*, vol. 3753, no. 10, 1999.
- [62] J. Nascimento and J. Bioucas Dias, "Vertex component analysis: a fast algorithm to unmix hyperspectral data," *IEEE Transactions* on Geoscience and Remote Sensing, vol. 43, no. 4, pp. 898–910, Apr. 2005.

- [63] D. Heinz and C.-I. Chang, "Fully constrained least squares linear spectral mixture analysis method for material quantification in hyperspectral imagery," *IEEE Transactions on Geoscience and Remote Sensing*, vol. 39, no. 3, pp. 529–545, Mar. 2001.
- [64] J. Chen, C. Richard, and P. Honeine, "Nonlinear unmixing of hyperspectral data based on a linear-mixture/nonlinear-fluctuation model," *IEEE Transactions on Signal Processing*, vol. 61, no. 2, pp. 480–492, Jan. 2013.
- [65] N. Yokoya, J. Chanussot, and A. Iwasaki, "Nonlinear unmixing of hyperspectral data using semi-nonnegative matrix factorization," *IEEE Transactions on Geoscience and Remote Sensing*, vol. 52, no. 2, pp. 1430–1437, Feb. 2014.
- [66] A. Huck, M. Guillaume, and J. Blanc-Talon, "Minimum dispersion constrained nonnegative matrix factorization to unmix hyperspectral data," *IEEE Transactions on Geoscience and Remote Sensing*, vol. 48, no. 6, pp. 2590–2602, Jun. 2010.

PLACE PHOTO	
HERE	

Fei Zhu was born in Liaoning, China, in 1988. She received the B.S degrees in mathematics and applied mathematics and in economics in 2011 from the Xi'an Jiaotong University, Xi'an, and M.S degree in systems optimization and security in 2013 from the University of Technology of Troyes (UTT), Troyes, France. She is currently working toward the Ph.D. degree with the University of Technology of Troyes (UTT). Her research interests include hyperspectral image analysis.



Paul Honeine (M'07) received the Dipl.-Ing. degree in mechanical engineering in 2002 and the M.Sc. degree in industrial control in 2003, both from the Faculty of Engineering, the Lebanese University, Lebanon. In 2007, he received the Ph.D. degree in Systems Optimisation and Security from the University of Technology of Troyes, France, and was a Postdoctoral Research associate with the Systems Modeling and Dependability Laboratory, from 2007 to 2008. Since September 2008, he has been an

assistant Professor at the University of Technology of Troyes, France. His research interests include nonstationary signal analysis and classification, nonlinear and statistical signal processing, sparse representations, machine learning. Of particular interest are applications to (wireless) sensor networks, biomedical signal processing, hyperspectral imagery and nonlinear adaptive system identification. He is the coauthor (with C. Richard) of the 2009 Best Paper Award at the IEEE Workshop on Machine Learning for Signal Processing. Over the past 5 years, he has published more than 100 peer-reviewed papers.



Maya Kallas received the Diploma in Computer and Communication Engineering in 2008 at Holy Spirit University of Kaslik, Lebanon, the Master's degree of industrial control in 2009, from the Lebanese University (UL), Lebanon and the Master's of research in Science, Technology and Health in 2009 from the University of Technology of Compiègne, France. In 2012, she received the Ph.D. in Optimization and Security Systems at the University of Technology of Troyes (UTT), France, and the Ph.D. in Sciences Engineering

from the UL, Lebanon. She was a Temporary Lecturer and Researcher at UTT from September 2012 till August 2013. Since September 2013, she has been an assistant professor at the Center for Automation Research Nancy, Lorraine University. Her research focuses on kernel methods, statistical learning, pattern recognition, feature extraction, classification, prediction, and diagnosis of nonlinear systems.