

Novel AChE Inhibitors for Sustainable Insecticide Resistance Management

Haoues Alout, Pierrick Labbe, Arnaud Berthomieu, Luc Djogbénou,

Jean-Paul Leonetti, Philippe Fort, Mylène Weill

► To cite this version:

Haoues Alout, Pierrick Labbe, Arnaud Berthomieu, Luc Djogbénou, Jean-Paul Leonetti, et al.. Novel AChE Inhibitors for Sustainable Insecticide Resistance Management. PLoS ONE, 2012, 7 (10), pp.e47125. 10.1371/journal.pone.0047125 . hal-01938151

HAL Id: hal-01938151 https://hal.science/hal-01938151

Submitted on 28 Nov 2018

HAL is a multi-disciplinary open access archive for the deposit and dissemination of scientific research documents, whether they are published or not. The documents may come from teaching and research institutions in France or abroad, or from public or private research centers. L'archive ouverte pluridisciplinaire **HAL**, est destinée au dépôt et à la diffusion de documents scientifiques de niveau recherche, publiés ou non, émanant des établissements d'enseignement et de recherche français ou étrangers, des laboratoires publics ou privés.

Novel AChE Inhibitors for Sustainable Insecticide Resistance Management

Haoues Alout^{1,2¤}, Pierrick Labbé^{1,2}, Arnaud Berthomieu^{1,2}, Luc Djogbénou³, Jean-Paul Leonetti^{1,4}, Philippe Fort^{1,5}, Mylène Weill^{1,2}*

1 Universités Montpellier 2 et 1, Montpellier, France, 2 CNRS UMR 5554, Institut des Sciences de l'Evolution, Montpellier, France, 3 Institut Régional de Santé Publique/ Université d'Abomey-Calavi, Cotonou, Benin, 4 CNRS UMR 5236, Centre d'étude d'agents Pathogènes et Biotechnologies pour la Santé, Montpellier, France, 5 CNRS UMR 5237, Centre de Recherche en Biochimie Macromoléculaire, Montpellier, France

Abstract

Resistance to insecticides has become a critical issue in pest management and it is particularly chronic in the control of human disease vectors. The gravity of this situation is being exacerbated since there has not been a new insecticide class produced for over twenty years. Reasoned strategies have been developed to limit resistance spread but have proven difficult to implement in the field. Here we propose a new conceptual strategy based on inhibitors that preferentially target mosquitoes already resistant to a currently used insecticide. Application of such inhibitors in rotation with the insecticide against which resistance has been selected initially is expected to restore vector control efficacy and reduce the odds of neo-resistance. We validated this strategy by screening for inhibitors of the G119S mutated acetylcholinesterase-1 (AChE1), which mediates insensitivity to the widely used organophosphates (OP) and carbamates (CX) insecticides. PyrimidineTrione Furan-substituted (PTF) compounds came out as best hits, acting biochemically as reversible and competitive inhibitors of mosquito AChE1 and preferentially inhibiting the mutated form, insensitive to OP and CX. PTF application in bioassays preferentially killed OP-resistant *Culex pipiens* and *Anopheles gambiae* larvae as a consequence of AChE1 inhibition. Modeling the evolution of frequencies of wild type and OP-insensitive AChE1 alleles in PTF-treated populations using the selectivity parameters estimated from bioassays predicts a rapid rise in the wild type allele frequency. This study identifies the first compound class that preferentially targets OP-resistant mosquitoes, thus restoring OP-susceptibility, which validates a new prospect of sustainable insecticide resistance management.

Citation: Alout H, Labbé P, Berthomieu A, Djogbénou L, Leonetti J-P, et al. (2012) Novel AChE Inhibitors for Sustainable Insecticide Resistance Management. PLoS ONE 7(10): e47125. doi:10.1371/journal.pone.0047125

Editor: Basil Brooke, National Institute for Communicable Diseases/NHLS, South Africa

Received May 14, 2012; Accepted September 10, 2012; Published October 8, 2012

Copyright: © 2012 Alout et al. This is an open-access article distributed under the terms of the Creative Commons Attribution License, which permits unrestricted use, distribution, and reproduction in any medium, provided the original author and source are credited.

Funding: This work received financial support by the ANR (Agence Nationale pour la Recherche), Morevol Santé-Environnement (Ministère Délégué à la Recherche) and Contribution 2012-XXX of the Institut des Sciences de L'Evolution de Montpellier (UMR (Unité Mixte de Recherche) CNRS (Centre National de la Recherche Scientifique) - UM2 5554). HA was supported by ANR (3- year grant) and CNRS (one-year SPV grant). The funders had no role in study design, data collection and analysis, decision to publish, or preparation of the manuscript.

Competing Interests: Pending is an international patent entitled "Use of compounds derived pyrimidinetrione as acetylcholinesterase inhibitors, composition containing said derivatives, and the uses thereof", registered 10 February 2006 under the number 11/816,032. This does not alter the authors' adherence to all the PLOS ONE policies on sharing data and materials.

* E-mail: mylene.weill@univ-montp2.fr

¤ Current address: Institut de Recherche pour le Développement, UR016, Institut de Recherche en Sciences de la Santé, Bobo Dioulasso, Burkina Faso

Introduction

Organophosphates (OP), carbamates (CX) and pyrethroids represent, by number, 80% of insecticides used in the field (reviewed in [1]). These molecules act on the nervous system through inhibition of acetylcholinesterase (OP and CX) or voltage-gated sodium channels (pyrethroids and DDT). The major setback of insecticide use is the selection for resistance, observed not only in the targeted pests but also in many other sympatric species [2,3]. At the physiological level, resistance is a consequence of either increased detoxication or modification of the insecticide target, the latter often resulting in very high insensitivity [4,5]. However both mechanisms may be responsible for vector control failure and have to be addressed by insecticide resistance management strategies. Resistance has spread to such an extent, particularly in mosquito vector populations, that it now represents a critical issue for the control of the diseases they transmit, e.g. malaria, dengue, filariasis, West Nile fever or Japanese encephalitis [6].

Sustainable strategies to counter resistance spread aim at maintaining resistant alleles at frequencies low enough so that current insecticides remain efficient even at moderate doses. As an example, the reasoned use of insecticides through rotations or mosaic applications takes advantage of the pleiotropic cost (i.e. the reduced fitness of resistant vs. wild type individuals in an insecticide-free environment) to maintain resistant alleles at low frequencies (reviewed in [7]). Essentially used for malaria control, fungi also represent promising tools because they kill mosquitoes at slower rate than insecticides thus reducing the risk of resistance selection [8,9,10]. Here we propose an alternative approach based on the development of "resistant killer" compounds, capable of preferentially inhibiting targets already insensitive to a given insecticide class. Combined with the fitness cost already associated with resistance, populations treated with such "resistant killers" are thus expected to regain a high frequency of susceptible wild type

alleles, a "hit where it already hurts" strategy. Ideally, the targeted protein should be highly constrained structurally to minimize its capacity to evolve through the selection of new mutations that would confer resistance to both the insecticide and the "resistant killer" compound.

A good candidate is acetylcholinesterase (AChE, EC 3.1.1.7), which in Coelomates acts as a synaptic terminator of nerve impulses through hydrolysis of the neurotransmitter acetylcholine. Mosquitoes contain two AChE genes (ace-1 and ace-2), ace-1 encoding the synaptic enzyme [11,12]. So far, only three substitutions on residues lining the catalytic site confer OP and CX insensitivity to AChE1: the F331W substitution (amino-acid numbering according to the Torpedo californica AChE nomenclature [14]), found only in Culex tritaeniorhynchus [13,14], the F290V substitution, found only in C. pipiens species [13], and the universally found G119S substitution, which confers the highest level of insensitivity to a broad range of insecticides and was selected independently in several Culex and Anopheles species (C. pipiens pipiens, C. pipiens quinquefasciatus, C. vishnui, A. gambiae and A. albimanus, [15,16,17,18]). The G119S-substituted AChE1 appeared as a suitable candidate for the development of reverser compounds because AChE are highly structurally constrained [19] and the G119S mutation is widely distributed worldwide in mosquitoes and associated with a substantial fitness cost in insecticide-free areas [20,21,22,23,24]. This AChE1 constraint constitutes a weakness in its adaptive capacity that might be used to develop innovative resistance management strategies: an insecticide targeting specifically the G119S AChE1 should efficiently reduce the frequency of the resistance allele, while the probability of OP-resistant mosquitoes developing a secondary resistance to the new insecticide is predicted to be quite low. To address the feasibility of this approach, compounds were screened for their capacity to inhibit more efficiently the G119S-substituted (OP-insensitive) AChE1 than the wild type (WT) AChE1. Further biochemical analysis, bioassays on mosquito larvae from susceptible and resistant A. gambiae and C. pipiens strains sharing the same genetic background, as well as gene population modeling show that application of compounds with such properties is predicted to rapidly restore OP susceptibility in field populations.

Results

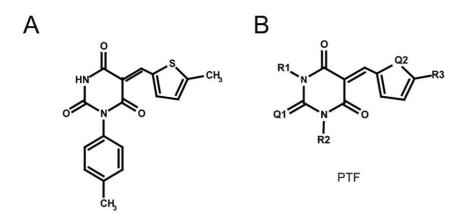
Identification of Inhibitors of the OP-insensitive G119S AChE1

To identify inhibitors of G119S AChE1, we screened a 3,000compound chemical library using an assay adapted to a microplate format [25,26]. Nine compounds reduced the apparent hydrolysis of the acetylthiocholine substrate, of which one gave an 80-87% inhibition. The core structure of this compound is made of a heterocyclic 2,4,6-pyrimidinetrione (barbituric acid) substituted by a furan cycle (Figure 1A). To improve the efficacy, 71 commercial analogs sharing the core structure with various substitutions on \mathbf{R}_1 , R_2 , R_3 , Q_1 and Q_2 positions were assayed (Figure 1B). For simplification, these compounds will be termed from now as PTF (PyrimidineTrione Furan-substituted) and were classified depending on the substituted positions (Table S1). PTFs exhibited a broad IC₅₀ range on WT and G119S AChE1 (Table S1), from 0.23 µM to 4.5 mM. When sorted by their relative efficacy toward the G1198 AChE1 (Table 1), 31 analogs had a R_{IC50} (ratio of the mean IC_{50} on WT over the mean IC_{50} on G119S AChE1) above that of the hit compound (PTF-24, $R_{IC50} = 0.7$). Seven analogs had a R_{IC50} above 10, indicating a much higher efficacy toward G119S AChE1 than OP-sensitive AChE1. Six among the most efficient and specific PTFs (in bold, Table 1) also showed preferential inhibition on other types of OP-insensitive AChE1 (F290V and F331W substitutions) (Table S2). Last, PTFs behaved as reversible and competitive inhibitors; Loss of inhibition after dilution of the enzyme-inhibitor complex indicates that PTFs do not bind covalently to AChE1 (Figure S1); Plotting 1/v (Dixon plots) and [S]/v (Cornish-Bowden plots) against inhibitor concentration (Figure S2) indicates that inhibition is competitive since for various substrate concentrations, the enzyme maximal velocity V_{max} did not vary (panels A and B) and [S]/v lines were parallel (panels C and D). Comparison of dissociation constants of the enzyme inhibitor complexes (Kic) confirmed the preferential binding to the OP-insensitive AChE1 (Table S3).

PTF insecticide activity on OP-susceptible and resistant strains. The 71 analogs were screened for their toxicity on OPsusceptible (Slab strain) or OP-resistant (SR stain) C. pipiens larvae. As a first approach, each PTF was applied at 300 μ M for 24 hours (Table S1). Sixteen PTFs were at least 50% more efficient on OPresistant larvae (ratio R_{m300} of mortality of SR larvae over mortality of Slab larvae above 1.5 in Table 1), among which thirteen were also selective as biochemical inhibitors (R_{IC50} ratios above 1.5, Table 1). We ensured that the mortality induced by PTFs was associated with AChE1 inhibition by measuring the residual AChE1 activity in killed C. pipiens SR larvae (Figure 2). Exposure to PTFs elicited a 55 to 70% reduction in AChE1 activity, within the range of that elicited by exposure to chlorpyrifos (75%), at a dose where it kills OP-resistant larvae through AChE1 inhibition. This demonstrates that PTF larvicidal activity is a consequence of in vivo AChE1 inhibition. To investigate further the larvicidal activities of PTFs, bioassays were performed on OP-resistant and OP-susceptible C. pipiens and A. gambiae larvae (Table 2). PTF-3, -10, -20, -25, -29 and -39 had LD₅₀ ranging from 70.1 to 398.8 µM on OP-resistant C. pipiens larvae (SR strain) and from 160.7 to 964 µM on susceptible ones (Slab strain), with R_{LD50} (ratio of the mean LD_{50} on susceptible strain over the mean LD_{50} on resistant strain) ranging from 1.5 to 3.9. Anopheles gambiae had a similar pattern of susceptibility: PTFs preferentially killed OP-resistant larvae (Acerkis strain), with R_{LD50} values ranging from 1.3 to 7.7. Each PTF showed species-specific toxicity, but to our knowledge, PTFs are the only molecules that display a higher toxicity on OP-resistant G119S strains than on susceptible strains, both in C. pipiens and in A. gambiae.

To determine the dominance of the larvicidal activity of PTFs against *ace-1* alleles, six PTFs were tested on heterozygous (*ace-1^R*/*ace-1^S*) larvae produced by a cross between Slab and SR strains, and also on the *C. pipiens* Ducos strain, harboring the duplicated *ace-1* allele in which one *ace-1^S* and one *ace-1^R* copy are arranged in tandem at the homozygous state [27]). Although the Ducos strain showed slightly less susceptibility, all PTFs tested showed a similar efficacy on [R/S] heterozygotes phenotypes compared to [R/R] homozygotes larvae, indicating dominance of the OP-insensitive *ace-1^R* allele (Table 2).

PTFs as predicted to restore OP-susceptibility. To examine what would be the impact of PTFs or compounds of similar properties on the evolution of the frequency of resistant alleles in natural populations, we ran a simulation in which the initial infinite and panmictic population contained 10% of OP-sensitive allele (*ace-1*^S), a situation already observed in several OP-treated areas [28,29,30], and in which there was no migration. PTF doses were fixed at LD₅₀ for SR larvae and used a *r* ratio (mortality of resistant *ace-1*^R over that of susceptible *ace-1*^S homozygotes) ranging from 1.2 to 6.0 (*i.e.* within the range of R_{m300} or R_{LD50} measured for the six PTFs in Tables 1 and 2), and up to 100. We also examined the extreme situations where the *ace-*



1-(4-methylphenyl)-5-[(5-methyl-2-thienyl) methylene]-2,4,6-pyrimidinetrione

Figure 1. Structures of the hit compound (A) and active analogs (B). R_1 is a hydrogen atom or a methyl group, R_2 , a methyl group or a substituted aryl group, R_3 , mostly oxygen or sulfur atoms, except for two compounds having a N atom or a substituted nitrogen group. Q_1 is oxygen or sulfur atoms and Q_2 is a variable chemical group. doi:10.1371/journal.pone.0047125.q001

 I^{R} allele is recessive (*i.e.* heterozygotes have the same susceptibility to the inhibitor as *ace-I^S* homozygotes) or dominant (*ace-I^R* dominant, *i.e.* heterozygotes have the same susceptibility to the inhibitor as *ace-I^R* homozygotes).

Under the recessive model (d = 0, Figure 3A), *ace-1^R* frequency (p) decreases rapidly even at r = 1.2 (p = 0.4 after 27 generations). Increasing r up to 6 accelerates the process (p = 0.4 after only 10 generations), while higher values do not improve it significantly further: the *ace-1^R* allele is indeed rapidly restricted to heterozygotes, weakly susceptible to inhibitors with high r-values. Under this scenario, the OP-resistant allele remains in the population, albeit at low frequency, even after 50 generations. Under the dominant model $(d = 1, \text{ Figure 3B}), ace I^R$ frequency p is more sensitive to r, as it is not silent in heterozygotes: p decreases at a slow rate for r below 1.5 and at a much faster rate for r above 2. As for recessivity, increasing r beyond 6 has minor effects on the decrease rate of *ace-1^R*, but in contrast, *ace-1^R* is eliminated from the population in less than 50 generations if $r \ge 1.5$. As shown in the insets of panels A and B, the percentage of individuals killed at each generation (i.e. the efficacy of vector control) is only significantly reduced for toxicity ratios r above 2. This occurs after 10 to 30 generations depending on the dominance type, since global mortality during the first generations is mostly driven by the initial *ace-1*^R frequency ($p_0 = 0.9$) and the mortality rate of *ace-1*^R homozygotes (m = 0.5, i.e. at LD₅₀ dose).

In conclusion, this model shows that treating populations with PTF compounds allows to regain OP-susceptibility; PTF application to populations with high OP-resistance allele frequency should lead in a few generations to both significant mortality and decrease in OP-resistant alleles frequency.

Discussion

We show here that PTFs qualify as a new class of reversible and competitive AChE1 inhibitors, with preferential efficacy toward OP-insensitive AChE1 *in vitro* and OP-resistant *C. pipiens* or *A. gambiae* mosquito larvae *in vivo*.

The fact that PTFs behave as reversible and competitive AChE1 inhibitors strongly suggests that they target the docking sites for acetylcholine, *i.e.* the peripheral (P-) or the active (A-) sites [31]. Furthermore, PTFs preferentially inhibit all OP-insensitive

mutants (G119S, F290V, F331W), whose substituted positions line the A-site and are thought to confer OP-insensitivity by steric hindrance [17,31]. It is therefore unlikely that PTFs can freely enter the A-site of OP-insensitive enzymes and a more likely hypothesis is that PTFs bind on top of the A- or the P-site, thereby blocking access to the substrate to either site. This agrees with the absence of correlation between PTF efficacy and specific chemical groups at the R_1 , R_2 or R_3 positions, suggesting that docking of the core PTF structure to its target might be stabilized through multiple interactions with neighboring residues. Availability of AChE1 three-dimensional structure, alone or in complex with PTFs, should help understand the structural basis of the interaction.

PTFs proved to be efficient *in vivo* on *C. pipiens* and *A. gambiae* larvae and showed similar selectivity toward OP-resistant larvae, although with different R_{LD50} values. Behavioral or physiological differences might account for this difference; *Anopheles gambiae* larvae are surface filter-feeders while *C. pipiens* are deeper filter-feeders that regularly swim up to breathe [32]. Previous work also demonstrated that the dominance of resistance in *C. pipiens* varies with environment, such as food, water quality and shape of the cups used in bioassays [33]. All these parameters might impact on insecticide uptake or induced mortality.

Since PTFs inhibit all types of OP-insensitive AChE1 *in vitro*, i.e. G119S-, F290V- or F331W-substituted, this strongly suggests that PTF molecules might exhibit a broad larvicidal spectrum toward most OP-resistant field populations. Availability of PTFs as a new insecticide class directed against OP-insensitive AChE1 represents a major advance for the development of sustainable insecticide resistance management strategies for three main reasons:

 PTF-like compounds are expected to efficiently control populations with high OP-resistant allele frequencies while reducing the risk of selecting resistance alleles other than the wild type. Indeed, AChE1 is a structurally highly constrained protein and the G119S substitution conferring OP-resistance has substantially reduced its enzymatic activity [34]. Occurrence of an additional substitution on the OPinsensitive backbone is thus likely to further decrease AChE1 activity below the required physiological levels. Table 1. Biochemical and larvicidal properties of the most potent PTFs.

PTFª	Group ^a	IC50 (μΝ	И) ^ь	Mortality at 300 μ M ^c			
		wт	G119S	R _{IC50} b	Slab	SR	R _{m300}
33 ^f	В	490.0	22.0	22.3	16%	77%	4.8
52	С	860.0	52.0	16.5	0%	0%	-
8 ^f	А	312.0	19.0	16.4	60%	100%	1.7
25 ^{d,f}	В	442.0	28.6	15.5	32%	68%	2.1
37	В	2121.0	142.0	14.9	0%	35%	-
7	А	424.0	35.0	12.1	100%	100%	1.0
20 ^{d,f}	Α	330.0	27.5	12.0	43%	94%	2.2
39 ^{d,f}	c	74.3	7.6	9.8	29 %	81%	2.8
69	F	43.9	4.6	9.5	0%	0%	-
12	А	54.0	6.0	9.0	46%	88%	1.9
4	А	111.0	14.0	7.9	78%	100%	1.3
10 ^{d,f}	Α	592.0	81.4	7.3	14%	87%	6.2
16	А	260.0	37.0	7.0	80%	100%	1.3
60	D	7.7	1.1	6.8	50%	50%	1.0
9 ^f	А	132.0	21.5	6.1	19%	39%	2.1
3 ^{d,f}	A,D	29.4	6.2	4.7	43%	78%	1.8
29 ^{d,f}	В	118.0	33.5	3.5	27%	63%	2.3
38	С	1189.0	357.0	3.3	70%	90%	1.3
45	С	3.4	1.1	3.1	0%	0%	-
18	А	5.3	1.8	2.9	0%	0%	-
70	F	18.0	6.2	2.9	0%	0%	-
13 ^f	А	236.0	89.0	2.7	64%	96%	1.5
56	D	4.9	1.9	2.6	0%	0%	-
59	D	45.7	18.5	2.5	0%	0%	-
47	С	3.0	1.3	2.3	0%	0%	-
2 ^f	А	12.6	5.5	2.3	12%	53%	4.4
30	В	2.8	1.3	2.2	25%	25%	1.0
57	D	11.3	5.4	2.1	0%	0%	-
66 ^f	F	91.6	51.0	1.8	63%	100%	1.6
35	В	8.7	8.7	1.0	5%	49%	9.8
23	В	12.1	15.5	0.8	24%	60%	2.5
24 ^e	В	1.3	1.9	0.7	0%	0%	-
17	А	5.0	8.0	0.6	15%	90%	6.0

^anumbers and groups refer to Table S1.

^bIC₅₀ values were determined from regression analysis of log-concentrations versus percentage inhibitions. R_{IC50} = IC₅₀ WT/IC₅₀ G119S. Compounds were sorted by their RIC50 ratio.

^cMortality was measured from bioassays on Slab (OP-sensitive) and SR (OPinsensitive) strains exposed for 24 hours to 300 μ M PTF. R_{m300} = SR mortality/

Slab mortality.

^dPTFs biochemically characterized are in bold.

^eHit compound from the primary screen.

^fCompounds with R_{IC50} and R_{m300} above 1.5.

doi:10.1371/journal.pone.0047125.t001

Modeling the impact of PTFs on an OP-resistant population ii) indicates that even moderate selectivity (r=1.5 to 3) is sufficient to significantly decrease the frequency of OPresistant alleles (i.e. effective resistance control) in just a few generations. PTF-treated populations might therefore rapidly regain OP-susceptibility and be subsequently controlled by OPs at much lower doses. Used in rotation, PTFs and OPs would thus be complementary tools for controlling mosquito populations and managing resistance in a more sustainable wav.

Compounds that target OP-sensitive and insensitive AChE1 iii) might also prove very effective on populations that have selected for *ace-1* duplication, associating a wild type and a resistant G119S allele, like in C. pipiens and A. gambiae populations heavily controlled by insecticides [25,28,35]. This duplication was shown to partially compensate for the fitness cost associated with mutated AChE1, probably by restoring cholinergic activity close to physiological levels [27]. Interestingly, the *ace-1^R* allele appeared mostly dominant toward PTF in a context where both G119S and WT AChE1 forms are present [i.e. Ducos strain (ace- 1^D) or (ace- 1^R /ace- 1^S) heterozygotes, Table 2]. According to the model predictions, this further supports the use of PTFs for rapidly decreasing the frequency of *ace-1^R* in OP-resistant populations.

In conclusion, this study validates an innovative approach for resistance management of mosquito vectors, based on the development of molecules targeting preferentially enzymes already insensitive to currently used insecticides. PTFs identified here behave as preferential inhibitors of AChE1 mutants insensitive to OP and CX and as preferential killers of OPresistant C. pipiens and A. gambiae larvae in bioassays. This approach should allow both efficient vector and resistance control management: The preferential killing of resistant mosquitoes mimics a situation of negative cross-resistance, in which frequency of resistance alleles decreases much faster than when insecticides acting on other targets are used. Furthermore, since wild type OP-susceptible alleles are, by construction, PTFresistant alleles, odds are against the selection of other resistance events. Wild type alleles are indeed more frequent than any spontaneous mutant and are associated with the highest fitness. Although not easily amenable to high throughput screening, voltage-gated sodium channels represent other interesting candidates for developing a similar strategy; they are targets of pyrethroids, the major insecticide class currently used in malaria control; resistance to pyrethroids is spreading in many species through the selection of a very small number of insensitive alleles (particularly kdr-west, kdr-east), affecting the same amino acid 1014 (house fly numbering) [36,37]. This strategy could also be applied to any pest that acquired resistance through one or a few mutations in a structurally constrained target for which resistance is associated with a fitness cost.

Developing new approaches to maintain vector control and maximize the effective lifespan of current and future insecticides is one of the objectives of the Global Plan for Insecticide Resistance Management (WHO 2012). This aim is paramount in a context where more than 500 arthropod species (either medical or agricultural pests) have become resistant to most if not all currently used insecticides [38]. The present study demonstrates that a "hit where it already hurts" strategy could fit the bill.

Materials and Methods

Chemicals

All chemical compounds were purchased from ChemBridge (San Diego, CA, USA), except eserine, from Sigma-Aldrich, (Saint-Louis, USA), propoxur, from Bayer (Leverkusen, Germany), chlorpyrifos, from CIL Luzeau (France) and tacrine, from ICN Biomedicals, Inc (Eschwege, Germany).

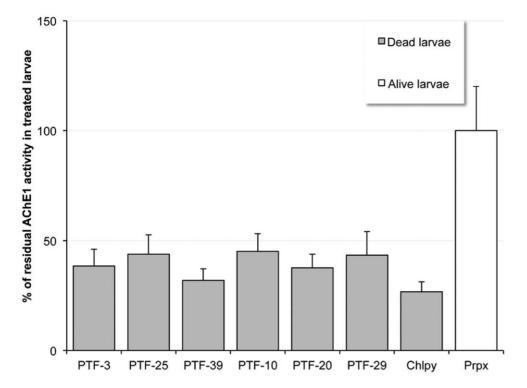


Figure 2. Relative AChE1 activity in OP-resistant SR larvae killed by PTF treatment. C. pipiens larvae from the OP-resistant SR strain were exposed to 300 µM PTF until death and then AChE1 residual activity was measured. Chlorpyrifos (Chlpy) and propoxur (Prpx) were used as positive and negative control inhibitors, respectively. Means and standard errors for three independent experiments are shown. doi:10.1371/journal.pone.0047125.g002

PTF	LD _{s0} ^a							R _{LD50} ^b		
	Slab ^c	SR ^c	Ducos ^c	F ₁ (SR×Slab)	Kisumu ^d	Acerkis ^d	Slab/SR	Slab/ Ducos	Acerkis	
3	310.0	143.0	162.1	151.3	109.7	86.6	2.17	1.90	1.27	
	(238.8–512.3)	(109.8–192.1)	(140.3–188.8)	(135.1–169.6)	(100.3–121.9)	(76.2–98.3)				
10	300.0	206.0	232.8	207.1	388.3	50.6	1.46	1.30	7.67	
	(227.9–608.3)	(162.8–280.7)	(186.8–320.2)	(175.4–254.1)	(278.5–748.9)	(29.0–71.4)				
20	762.0	194.0	NA ^e	NA ^e	NA ^e	NA ^e	3.93	-	-	
	(305.7–1.1×10 ⁷)	(132.2–405.2)								
25	160.8	70.1	130.8	60.0	46.1	12.6	2.29	1.20	3.64	
	(130.2–208.3)	(60.6–79.7)	(114.3–150.3)	(53.3–67.5)	(14.4–73.0)	(0.0–32.4)				
29	946.0	398.8	409.0	105.1	164.4	67.7	2.37	2.30	2.43	
	(517.2–4.3×10 ⁷)	(315.4–616.3)	(301.8–722.3)	(91.9–119.6)	(137.1–200.3)	(41.1–93.8)				
39	576.0	200.0	201.9	110.0	NA ^e	NA ^e	2.88	2.90	-	
	(350.1-3.7×10 ⁶)	(156.8–261.6)	(174.2–236.7)	(97.3–124.3)						
Propoxur	1.6	2.1×10 ³	56.7	2.3	0.1	689.6	7.5×10^{-4}	2.8×10 ⁻²	² 1.9×10 ⁻⁴	
	(0.2–13.4)	(1.9–2.7×10 ³)	(18.2–205.5)	(5.8×10 ⁻² -9.4×10 ³)	(0.08–0.36)	(577.3–781.4)				
Chlorpyrifos	1.9×10 ⁻⁴	2.1×10 ⁻²	2.2×10 ⁻³	1.5×10 ⁻³	9.5×10 ⁻⁴	0.6	9×10 ⁻³	8.6×10 ⁻²	² 1.6×10 ⁻¹	
	(0.6-8.9)×10 ⁻⁴	(0.6–7.2) ×10 ⁻²	(1.9–2.5) ×10 ⁻³	(0.8–2.2) ×10 ⁻³	(0.7–3.3) ×10 ⁻³	(2.9–0.2)				

Table 2 PTF toxicity (| D_{so}) on C niniens and A *aamhiae* larvae from OP-suscentible and OP-resistant strains

^aFour to five replicates were performed for each bioassay. LD₅₀ is expressed in μ M. 95% confidence intervals are indicated into parentheses. ^bRatio of LD₅₀ for OP-susceptible to LD₅₀ for OP-resistant strains. ^cCulex pipiens strains: Slab, OP-susceptible *ace*-1^{5/5}; SR, OP-resistant *ace*-1^{*R/R*}; Ducos, OP-resistant *ace*-1^{*D*} (duplication).

^dAnopheles gambiae strains: Kisumu, OP-susceptible ace-1^{5/5}; Acerkis, OP-resistant ace-1^{R/R}.

^eNA: not analyzed.

doi:10.1371/journal.pone.0047125.t002

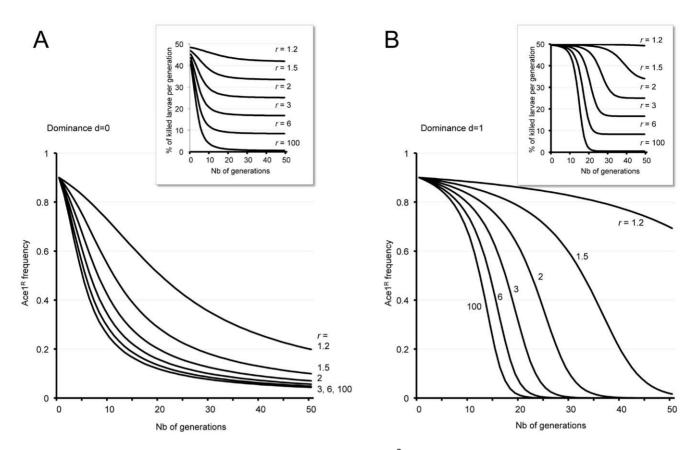


Figure 3. Modeling the impact of PTF treatment on frequency of the *ace-1^R* **allele and on larvae survival.** Evolution of an OP-resistant, infinite and panmictic population treated with PTFs was computed as described in Material and Methods. The *ace-1^R* initial frequency was 0.9 and PTF compounds were applied at LD₅₀ for *ace-1^R* homozygotes (i.e. m = 0.5). r represents the mortality ratio of *ace-1^R* vs. *ace-1^S* homozygotes. Panel **A** represents the evolution of *ace-1^R* frequency when this allele is recessive (d = 0) and panel **B**, when it is dominant (d = 1). Curves represent the evolution of *ace-1^R* frequency across generations for various PTF mortality r ratios between 1.2 and 100. Insets represent the proportion of individuals killed at each generation. doi:10.1371/journal.pone.0047125.g003

Strains

Three *C. pipiens* strains were used: the susceptible reference Slab strain, homozygous for *ace-1*^S [39], the resistant reference SR strain, carrying the genetical background of Slab but homozygous for the G119S mutation, allele *ace-1*^R [21] and the Ducos strain, carrying the genetical background of Slab but homozygous for an *ace-1* duplication, with one *ace-1*^S and *ace-1*^R copy in tandem [27]. *Culex pipiens* heterozygous larvae (Slab×SR) were obtained by crossing Slab males and SR females. Two *A. gambiae* reference strains (S molecular form) were used: the susceptible strain Kisumu, homozygous for *ace-1*^S, collected in Kenya in 1953 and maintained since then under laboratory conditions [40] and the resistant Acerkis strain, carrying the genetical background of Kisumu but homozygous for an *ace-1*^R allele from a population collected in Bobo-Dioulasso, Burkina Faso [41].

AChE Assays and Screening Procedures

Production of *C. pipiens* WT and mutated AChE1s in *Drosophila* S_2 cells was already described [17]. The chemical library (ChemBridge, 3,000 compounds) screening was performed in duplicate on G119S recombinant AChE1. Chemicals were made soluble in ethanol or dimethylsulphoxide (DMSO), and then diluted at 300 μ M in ethanol for storage. Compounds (30 μ M final concentration) were incubated for 15 min at room temperature with 100 μ l of G119S recombinant AChE1 then 100 μ l of substrate (acetylthiocholine, 1.6 mM, Sigma-Aldrich) was added

and the residual activity was quantified by measuring the optical density at 412 nm, as described by Ellman et al. [26]. PTF analogs were analyzed in dose-response experiments (10-fold serial dilutions from 3 mM to 30 nM), using recombinant WT and G119S AChE1 or mosquito head extracts (heads cut from frozen mosquitoes, homogenized in 400 μ l PB containing 1% Triton X-100 and cleared by centrifugation at 9,000×g for 3 min). Depending on compound availability, two to five replicates were performed with distinct batches of enzyme. Concentrations producing 50% enzyme inhibition (IC₅₀) were determined using regression analysis of log-concentrations *versus* percentage inhibitions. IC₅₀ was estimated by nonlinear least square regression. IC₅₀ was also measured on AChE1 from susceptible and resistant mosquito larvae extracts.

To address the residual AChE1 activity after exposure to 300 μ M PTF, larvae were collected as soon as mortality was reached to avoid AChE1 degradation. Larvae were rinsed twice with distilled water and homogenized individually in 400 μ l PB containing 1% Triton X-100. Homogenates were centrifuged at 9,000×g for 3 min and assayed for AChE1 activity as described above.

Toxicological Assays

Insecticidal activity was determined by performing bioassays on fourth-instar larvae as described in [42]. Each compound was dissolved in ethanol. Propoxur (CX) and chlorpyrifos (OP) were used as references. For each compound, we first tested mortality after a 24-hour exposure at 300 μ M. For the most selective compounds and depending on their availability, three to five replicates at four different concentrations were performed on *C. pipiens* and *A. gambiae* strains. Mortality data were analyzed by the log-probit program [43]. This program takes into account natural mortality and provides lethal doses (LD) and slopes for each mortality line; it also computes resistance ratios (RR) for each LD, with 95% confidence intervals.

Modeling PTF Treatment of OP-resistant Populations

The evolution at each generation *i* of p_i the frequency of the OP-resistant allele (named *ace-1^R*), and N_i the proportion of the population killed by insecticide, were modeled in an infinite population under panmixia (Hardy-Weinberg equilibrium). Let *m* be the mortality rate for the *ace-1^R* homozygotes and *m/r* the mortality for the *ace-1^S* homozygotes, *r* being the toxicity ratio specific for each PTF (i.e. the ratio of the mortality of *ace-1^R* homozygotes for a given dose of a given PTF). Let *d* be the dominance of *ace-1^R* over *ace-1^S* in heterozygotes treated with PTF: d=1 and d=0 indicate, respectively, that the mortality of the heterozygotes is equal to that of the *ace-1^R* homozygotes; dominance is intermediate when 0 < d < 1. At generation *i*, PTF treatment kills a proportion.

$$mp_i^2$$
 of $ace - 1^R$ homozygotes

$$\frac{m}{r}(1-p_i)^2$$
 of *ace*-1^Shomozygotes and

$$2\frac{m}{r}p_i(1-p_i)[1+(r-1)d] \quad \text{of heterozygotes.}$$

At generation i+1, this leads to:

 $p_{i+1} =$

$$\frac{p_i^2(1-m) + p_i(1-p_i)\left\{1 - \frac{m}{r}\left[1 + (r-1)d\right]\right\}}{p_i^2(1-m) + 2p_i(1-p_i)\left\{1 - \frac{m}{r}\left[1 + (r-1)d\right]\right\} + \left(1 - \frac{m}{r}\right)(1-p_i)^2}$$

And

$$\frac{N_{i+1}}{N_i} = 1 - \left\{ mp_i^2 + \frac{m}{r}(1-p_i)^2 + 2\frac{m}{r}p_i(1-p_i)[1+(r-1)d] \right\},\$$

where $\frac{N_{i+1}}{N_i}$ is the proportion of surviving mosquitoes between

References

- Casida JE, Quistad GB (2004) Organophosphate toxicology: safety aspects of nonacetylcholinesterase secondary targets. Chem Res Toxicol 17: 983–998.
- Rodcharoen J, Mulla MS (1996) Cross-resistance to Bacillus sphaericus strains in Culex quinquefasciatus. J Am Mosq Control Assoc 12: 247–250.
- Li AY, Guerrero FD, Almazan Garcia C, George JE (2003) Survey of resistance to permethrin and diazinon and the use of a multiplex polymerase chain reaction assay to detect resistance alleles in the horn fly, Haematobia irritans irritans (L.). J Med Entomol 40: 942–949.
- Li X, Schuler MA, Berenbaum MR (2007) Molecular mechanisms of metabolic resistance to synthetic and natural xenobiotics. Annu Rev Entomol 52: 231–253.
- Brogdon WG, McAllister JC (2004) Insecticide resistance and vector control. J Agromedicine 9: 329–345.

two generations. The recursions were computed and plotted using the Microsoft Office Excel software.

Supporting Information

Figure S1 Reversibility of PTF inhibition. Reversibility was tested using a rapid dilution procedure. Residual activity of WT (white bars) and G119S (grey bars) AChE1 were measured after 15 min incubation in presence of inhibitors (striped bars) and are expressed as percentages of control activity. Tacrine and chlorpyrifos-oxon were used as references for reversible and irreversible inhibition, respectively. Inhibitor concentrations were 150 μ M of PTF-29 for both WT and G119S AChE1, 5 and 100 μ M of chlorpyrifos-oxon respectively for WT and G119S AChE1, and 5 and 50 μ M tacrine respectively for WT and G119S AChE1. Assays were then diluted ten times and residual activity was measured (open bars). Means and standard errors for three independent experiments are shown. (PDF)

Figure S2 PTF inhibition is competitive. WT and G119S recombinant AChE1s were incubated with 0.25 mM, 0.5 mM or 1 mM inhibitor. Residual activity of G119S (A and C) and WT (B and D) AChE1 was measured in the presence of various concentrations of PTF-20 and substrates. Enzymatic activity was analyzed using the graphical method developed by Dixon [44], representing reciprocal rates (1/v) (A and B) or reciprocal rates multiplied by substrate concentrations ([S]/v) (C and D) as a function of inhibitor concentration. (PDF)

D1)

Table S1Properties of PTF analogs.

(PDF)

Table S2 Activities of PTFs on G119S, F290V and F331W OP-insensitive AChE1. (PDF)

 Table S3 Dissociation constant (Kic) of the enzymeinhibitor complex.

(PDF)

Acknowledgments

We thank Nicole Pasteur for valuable comments and discussions during manuscript preparation, and Julian Venables for critical reading of the manuscript. We are very grateful to C. Bernard, S. Unal and P. Makoundou for technical assistance and F. Chandre for providing *A. gambiae* larvae.

Author Contributions

Conceived and designed the experiments: HA J-PL PF MW. Performed the experiments: HA PL AB MW. Analyzed the data: HA PL J-PL PF MW. Contributed reagents/materials/analysis tools: J-PL LD MW. Wrote the paper: HA PL PF MW.

- Enayati A, Hemingway J (2010) Malaria management: past, present, and future. Annu Rev Entomol 55: 569–591.
- Gassmann AJ, Onstad DW, Pittendrigh BR (2009) Evolutionary analysis of herbivorous insects in natural and agricultural environments. Pest Manag Sci 65: 1174–1181.
- Farenhorst M, Mouatcho JC, Kikankie CK, Brooke BD, Hunt RH, et al. (2009) Fungal infection counters insecticide resistance in African malaria mosquitoes. Proc Natl Acad Sci U S A 106: 17443–17447.
- Michalakis Y, Renaud F (2009) Malaria: Evolution in vector control. Nature 462: 298–300.
- Read AF, Lynch PA, Thomas MB (2009) How to make evolution-proof insecticides for malaria control. PLoS Biol 7: e1000058.

- Huchard E, Martinez M, Alout H, Douzery EJ, Lutfalla G, et al. (2006) Acetylcholinesterase genes within the Diptera: takeover and loss in true flies. Proc Biol Sci 273: 2595–2604.
- Weill M, Fort P, Berthomieu A, Dubois MP, Pasteur N, et al. (2002) A novel acetylcholinesterase gene in mosquitoes codes for the insecticide target and is non-homologous to the ace gene in Drosophila. Proc Biol Sci 269: 2007–2016.
- Alout H, Berthomieu A, Hadjivassilis A, Weill M (2007) A new amino-acid substitution in acetylcholinesterase 1 confers insecticide resistance to Culex pipiens mosquitoes from Cyprus. Insect Biochem Mol Biol 37: 41–47.
- Nabeshima T, Mori A, Kozaki T, Iwata Y, Hidoh O, et al. (2004) An amino acid substitution attributable to insecticide-insensitivity of acetylcholinesterase in a Japanese encephalitis vector mosquito, Culex tritaeniorhynchus. Biochem Biophys Res Commun 313: 794–801.
- Alout H, Berthomieu A, Cui F, Tan Y, Berticat C, et al. (2007) Different aminoacid substitutions confer insecticide resistance through acetylcholinesterase 1 insensitivity in Culex vishnui and Culex tritaeniorhynchus (Diptera: Culicidae) from China. J Med Entomol 44: 463–469.
- Cui F, Raymond M, Berthomieu A, Alout H, Weill M, et al. (2006) Recent emergence of insensitive acetylcholinesterase in Chinese populations of the mosquito Culex pipiens (Diptera: Culicidae). J Med Entomol 43: 878–883.
- eill M, Lutfalla G, Mogensen K, Chandre F, Berthomieu A, et al. (2003) Comparative genomics: Insecticide resistance in mosquito vectors. Nature 423: 136–137.
- Weill M, Malcolm C, Chandre F, Mogensen K, Berthomieu A, et al. (2004) The unique mutation in ace-1 giving high insecticide resistance is easily detectable in mosquito vectors. Insect Mol Biol 13: 1–7.
- Oakeshott JG, Devonshire AL, Claudianos C, Sutherland TD, Horne I, et al. (2005) Comparing the organophosphorus and carbamate insecticide resistance mutations in cholin- and carboxyl-esterases. Chem Biol Interact 157–158: 269– 275.
- Berticat C, Boquien G, Raymond M, Chevillon C (2002) Insecticide resistance genes induce a mating competition cost in Culex pipiens mosquitoes. Genet Res 79: 41–47.
- Berticat C, Duron O, Heyse D, Raymond M (2004) Insecticide resistance genes confer a predation cost on mosquitoes, Culex pipiens. Genet Res 83: 189–196.
- Berticat C, Rousset F, Raymond M, Berthomieu A, Weill M (2002) High Wolbachia density in insecticide-resistant mosquitoes. Proc Biol Sci 269: 1413– 1416.
- Duron O, Labbe P, Berticat C, Rousset F, Guillot S, et al. (2006) High Wolbachia density correlates with cost of infection for insecticide resistant Culex pipiens mosquitoes. Evolution 60: 303–314.
- Raymond M, Berticat C, Weill M, Pasteur N, Chevillon C (2001) Insecticide resistance in the mosquito culex pipiens: what have we learned about adaptation? Genetica 112–113: 287–296.
- Bourguet D, Pasteur N, Bisset J, Raymond M (1996) Determination of Ace.1 Genotypes in Single Mosquitoes: Toward an Ecumenical Biochemical Test. Pestic Biochem Physiol 55: 122–128.
- Ellman GL, Courtney KD, Andres V Jr, Feather-Stone RM (1961) A new and rapid colorimetric determination of acetylcholinesterase activity. Biochem Pharmacol 7: 88–95.
- Labbe P, Berthomieu A, Berticat C, Alout H, Raymond M, et al. (2007) Independent duplications of the acetylcholinesterase gene conferring insecticide resistance in the mosquito Culex pipiens. Mol Biol Evol 24: 1056–1067.

- Labbe P, Berticat C, Berthomieu A, Unal S, Bernard C, et al. (2007) Forty years of erratic insecticide resistance evolution in the mosquito Culex pipiens. PLoS Genet 3: e205.
- Yebakima A, Marquine M, Rosine J, Yp-Tcha MM, Pasteur N (2004) Evolution of resistance under insecticide selection pressure in Culex pipiens quinquefasciatus (Diptera, Culicidae) from Martinique. J Med Entomol 41: 718–725.
- Ben Cheikh R, Berticat C, Berthomieu A, Pasteur N, Ben Cheikh H, et al. (2009) Genes conferring resistance to organophosphorus insecticides in Culex pipiens (Diptera: Culicidae) from Tunisia. J Med Entomol 46: 523–530.
- Alout H, Djogbenou L, Berticat C, Chandre F, Weill M (2008) Comparison of Anopheles gambiae and Culex pipiens acetycholinesterase 1 biochemical properties. Comp Biochem Physiol B Biochem Mol Biol 150: 271–277.
- Merritt RW, Dadd RH, Walker ED (1992) Feeding behavior, natural food, and nutritional relationships of larval mosquitoes. Annu Rev Entomol 37: 349–376.
- Bourguet D, Capela R, Raymond M (1996) An insensitive acetylcholinesterase in Culex pipiens (Diptera:Culicidae) from Portugal. J Econ Entomol 89: 1060– 1066.
- lout H, Weill M (2008) Amino-acid substitutions in acetylcholinesterase 1 involved in insecticide resistance in mosquitoes. Chem Biol Interact 175: 138– 141.
- 35. Djogbenou L, Chandre F, Berthomieu A, Dabire R, Koffi A, et al. (2008) Evidence of introgression of the ace-1(R) mutation and of the ace-1 duplication in West African Anopheles gambiae s. s. PLoS One 3: e2172.
- Martinez-Torres D, Chandre F, Williamson MS, Darriet F, Berge JB, et al. (1998) Molecular characterization of pyrethroid knockdown resistance (kdr) in the major malaria vector Anopheles gambiae s.s. Insect Mol Biol 7: 179–184.
- Ranson H, Jensen B, Vulule JM, Wang X, Hemingway J, et al. (2000) Identification of a point mutation in the voltage-gated sodium channel gene of Kenyan Anopheles gambiae associated with resistance to DDT and pyrethroids. Insect Mol Biol 9: 491–497.
- Kelly-Hope L, Ranson H, Hemingway J (2008) Lessons from the past: managing insecticide resistance in malaria control and eradication programmes. Lancet Infect Dis 8: 387–389.
- Georghiou GP, Metcalf RL, Gidden FE (1966) Carbamate-resistance in mosquitos. Selection of Culex pipiens fatigans Wiedemann (= C. quinquefasciatus Say) for resistance to Baygon. Bull World Health Organ 35: 691–708.
- Shute D (1956) A method of maintaining colonies of East African strains of Anopheles gambiae. Annals of Tropical Medecine and Parasitology 50: 92–94.
- Djogbenou L, Weill M, Hougard JM, Raymond M, Akogbeto M, et al. (2007) Characterization of insensitive acetylcholinesterase (ace-1R) in Anopheles gambiae (Diptera: Culicidae): resistance levels and dominance. J Med Entomol 44: 805–810.
- Rivet Y, Raymond M, Rioux JA, Delalbre A, Pasteur N (1994) Resistance monitoring in Culex pipiens (Diptera: Culicidae) from central-eastern France. J Med Entomol 31: 231–239.
- Raymond M, Prato G, Ratsira D (1997) Probit analysis of mortality assays displaying quantal responses. Licence CNRS-UM2, L93019. 2.0 ed. St. Georges d'Orques, France: Praxème.
- Dixon M (1953) The determination of enzyme inhibitor constants. Biochem J 55: 170–171.